

# Global Oil-Soluble Annatto Market Growth 2023-2029

https://marketpublishers.com/r/G92AB4A3261AEN.html

Date: October 2023

Pages: 101

Price: US\$ 3,660.00 (Single User License)

ID: G92AB4A3261AEN

# **Abstracts**

The report requires updating with new data and is sent in 48 hours after order is placed.

According to our LPI (LP Information) latest study, the global Oil-Soluble Annatto market size was valued at US\$ million in 2022. With growing demand in downstream market, the Oil-Soluble Annatto is forecast to a readjusted size of US\$ million by 2029 with a CAGR of % during review period.

The research report highlights the growth potential of the global Oil-Soluble Annatto market. Oil-Soluble Annatto are expected to show stable growth in the future market. However, product differentiation, reducing costs, and supply chain optimization remain crucial for the widespread adoption of Oil-Soluble Annatto. Market players need to invest in research and development, forge strategic partnerships, and align their offerings with evolving consumer preferences to capitalize on the immense opportunities presented by the Oil-Soluble Annatto market.

Oil-Soluble Annatto refers to a form of saffron (Annatto) that has the property of being dissolved in oils and fats. Saffron is a natural pigment extracted from the seeds of the saffron tree (Bixa orellana) and has an orange-red to yellow color. Oil-soluble saffron is specially treated to allow it to dissolve evenly in fats and oils and is used in food processing, cooking and seasoning.

# Key Features:

The report on Oil-Soluble Annatto market reflects various aspects and provide valuable insights into the industry.

Market Size and Growth: The research report provide an overview of the current size and growth of the Oil-Soluble Annatto market. It may include historical data, market



segmentation by Type (e.g., 0.5% Bixin, 1.5% Bixin), and regional breakdowns.

Market Drivers and Challenges: The report can identify and analyse the factors driving the growth of the Oil-Soluble Annatto market, such as government regulations, environmental concerns, technological advancements, and changing consumer preferences. It can also highlight the challenges faced by the industry, including infrastructure limitations, range anxiety, and high upfront costs.

Competitive Landscape: The research report provides analysis of the competitive landscape within the Oil-Soluble Annatto market. It includes profiles of key players, their market share, strategies, and product offerings. The report can also highlight emerging players and their potential impact on the market.

Technological Developments: The research report can delve into the latest technological developments in the Oil-Soluble Annatto industry. This include advancements in Oil-Soluble Annatto technology, Oil-Soluble Annatto new entrants, Oil-Soluble Annatto new investment, and other innovations that are shaping the future of Oil-Soluble Annatto.

Downstream Procumbent Preference: The report can shed light on customer procumbent behaviour and adoption trends in the Oil-Soluble Annatto market. It includes factors influencing customer 'purchasing decisions, preferences for Oil-Soluble Annatto product.

Government Policies and Incentives: The research report analyse the impact of government policies and incentives on the Oil-Soluble Annatto market. This may include an assessment of regulatory frameworks, subsidies, tax incentives, and other measures aimed at promoting Oil-Soluble Annatto market. The report also evaluates the effectiveness of these policies in driving market growth.

Environmental Impact and Sustainability: The research report assess the environmental impact and sustainability aspects of the Oil-Soluble Annatto market.

Market Forecasts and Future Outlook: Based on the analysis conducted, the research report provide market forecasts and outlook for the Oil-Soluble Annatto industry. This includes projections of market size, growth rates, regional trends, and predictions on technological advancements and policy developments.

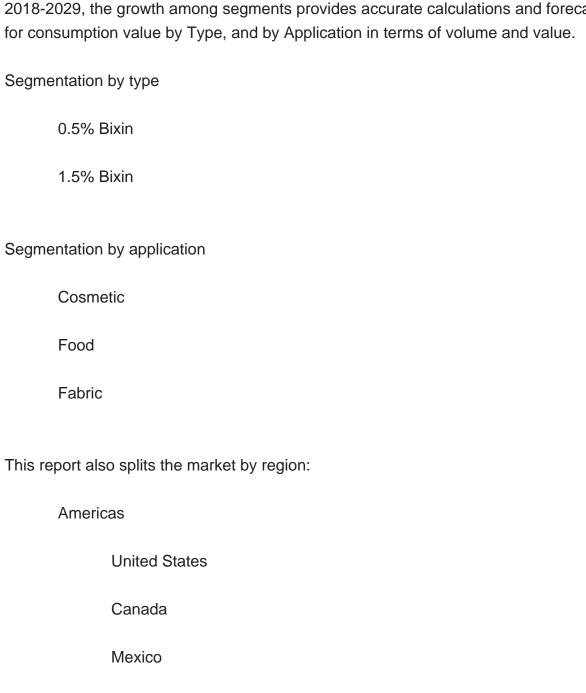
Recommendations and Opportunities: The report conclude with recommendations for



industry stakeholders, policymakers, and investors. It highlights potential opportunities for market players to capitalize on emerging trends, overcome challenges, and contribute to the growth and development of the Oil-Soluble Annatto market.

## Market Segmentation:

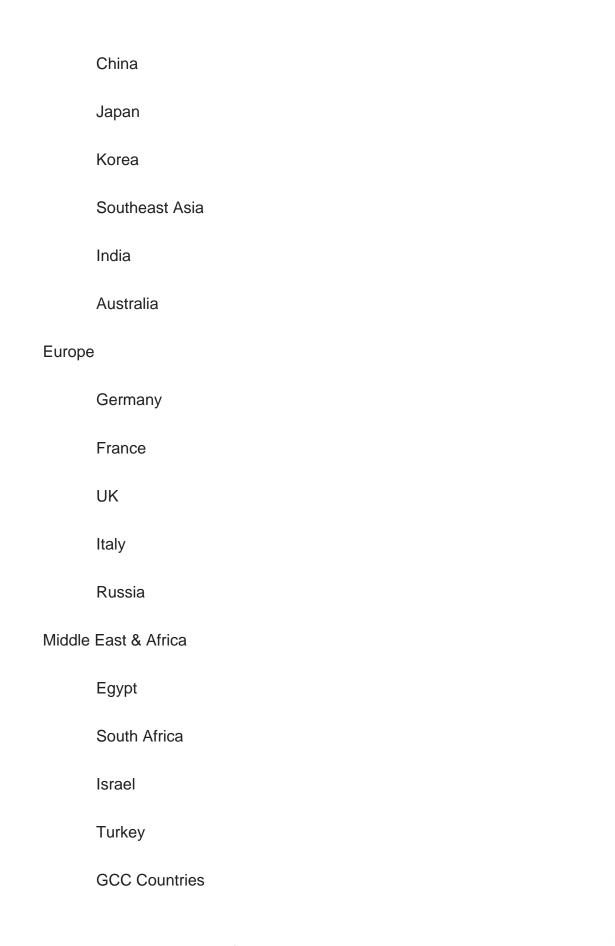
Oil-Soluble Annatto market is split by Type and by Application. For the period 2018-2029, the growth among segments provides accurate calculations and forecasts



**APAC** 

Brazil



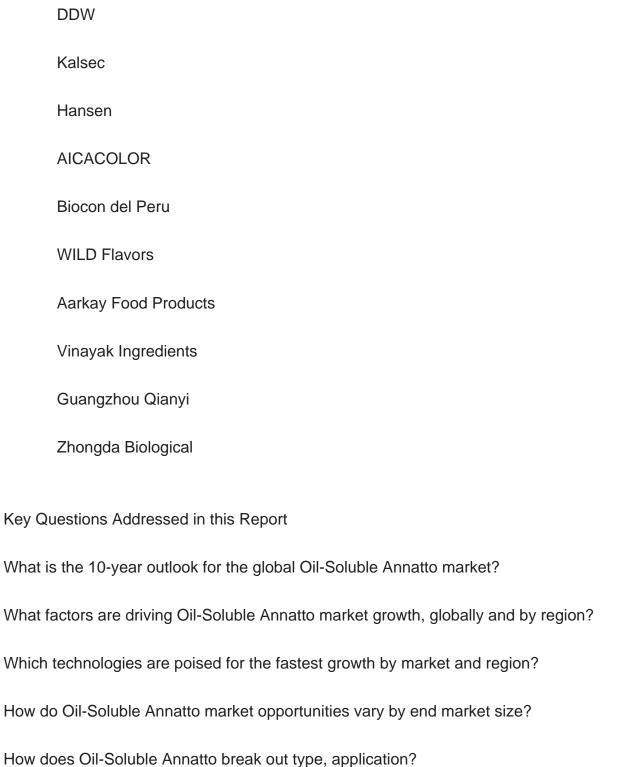


The below companies that are profiled have been selected based on inputs gathered



**FMC** 

from primary experts and analyzing the company's coverage, product portfolio, its market penetration.





# **Contents**

#### 1 SCOPE OF THE REPORT

- 1.1 Market Introduction
- 1.2 Years Considered
- 1.3 Research Objectives
- 1.4 Market Research Methodology
- 1.5 Research Process and Data Source
- 1.6 Economic Indicators
- 1.7 Currency Considered
- 1.8 Market Estimation Caveats

#### **2 EXECUTIVE SUMMARY**

- 2.1 World Market Overview
  - 2.1.1 Global Oil-Soluble Annatto Annual Sales 2018-2029
- 2.1.2 World Current & Future Analysis for Oil-Soluble Annatto by Geographic Region, 2018, 2022 & 2029
- 2.1.3 World Current & Future Analysis for Oil-Soluble Annatto by Country/Region, 2018, 2022 & 2029
- 2.2 Oil-Soluble Annatto Segment by Type
  - 2.2.1 0.5% Bixin
  - 2.2.2 1.5% Bixin
- 2.3 Oil-Soluble Annatto Sales by Type
  - 2.3.1 Global Oil-Soluble Annatto Sales Market Share by Type (2018-2023)
  - 2.3.2 Global Oil-Soluble Annatto Revenue and Market Share by Type (2018-2023)
  - 2.3.3 Global Oil-Soluble Annatto Sale Price by Type (2018-2023)
- 2.4 Oil-Soluble Annatto Segment by Application
  - 2.4.1 Cosmetic
  - 2.4.2 Food
  - 2.4.3 Fabric
- 2.5 Oil-Soluble Annatto Sales by Application
  - 2.5.1 Global Oil-Soluble Annatto Sale Market Share by Application (2018-2023)
- 2.5.2 Global Oil-Soluble Annatto Revenue and Market Share by Application (2018-2023)
  - 2.5.3 Global Oil-Soluble Annatto Sale Price by Application (2018-2023)

## 3 GLOBAL OIL-SOLUBLE ANNATTO BY COMPANY



- 3.1 Global Oil-Soluble Annatto Breakdown Data by Company
- 3.1.1 Global Oil-Soluble Annatto Annual Sales by Company (2018-2023)
- 3.1.2 Global Oil-Soluble Annatto Sales Market Share by Company (2018-2023)
- 3.2 Global Oil-Soluble Annatto Annual Revenue by Company (2018-2023)
  - 3.2.1 Global Oil-Soluble Annatto Revenue by Company (2018-2023)
- 3.2.2 Global Oil-Soluble Annatto Revenue Market Share by Company (2018-2023)
- 3.3 Global Oil-Soluble Annatto Sale Price by Company
- 3.4 Key Manufacturers Oil-Soluble Annatto Producing Area Distribution, Sales Area, Product Type
  - 3.4.1 Key Manufacturers Oil-Soluble Annatto Product Location Distribution
  - 3.4.2 Players Oil-Soluble Annatto Products Offered
- 3.5 Market Concentration Rate Analysis
  - 3.5.1 Competition Landscape Analysis
  - 3.5.2 Concentration Ratio (CR3, CR5 and CR10) & (2018-2023)
- 3.6 New Products and Potential Entrants
- 3.7 Mergers & Acquisitions, Expansion

# 4 WORLD HISTORIC REVIEW FOR OIL-SOLUBLE ANNATTO BY GEOGRAPHIC REGION

- 4.1 World Historic Oil-Soluble Annatto Market Size by Geographic Region (2018-2023)
- 4.1.1 Global Oil-Soluble Annatto Annual Sales by Geographic Region (2018-2023)
- 4.1.2 Global Oil-Soluble Annatto Annual Revenue by Geographic Region (2018-2023)
- 4.2 World Historic Oil-Soluble Annatto Market Size by Country/Region (2018-2023)
  - 4.2.1 Global Oil-Soluble Annatto Annual Sales by Country/Region (2018-2023)
  - 4.2.2 Global Oil-Soluble Annatto Annual Revenue by Country/Region (2018-2023)
- 4.3 Americas Oil-Soluble Annatto Sales Growth
- 4.4 APAC Oil-Soluble Annatto Sales Growth
- 4.5 Europe Oil-Soluble Annatto Sales Growth
- 4.6 Middle East & Africa Oil-Soluble Annatto Sales Growth

#### **5 AMERICAS**

- 5.1 Americas Oil-Soluble Annatto Sales by Country
  - 5.1.1 Americas Oil-Soluble Annatto Sales by Country (2018-2023)
  - 5.1.2 Americas Oil-Soluble Annatto Revenue by Country (2018-2023)
- 5.2 Americas Oil-Soluble Annatto Sales by Type
- 5.3 Americas Oil-Soluble Annatto Sales by Application



- 5.4 United States
- 5.5 Canada
- 5.6 Mexico
- 5.7 Brazil

#### 6 APAC

- 6.1 APAC Oil-Soluble Annatto Sales by Region
  - 6.1.1 APAC Oil-Soluble Annatto Sales by Region (2018-2023)
  - 6.1.2 APAC Oil-Soluble Annatto Revenue by Region (2018-2023)
- 6.2 APAC Oil-Soluble Annatto Sales by Type
- 6.3 APAC Oil-Soluble Annatto Sales by Application
- 6.4 China
- 6.5 Japan
- 6.6 South Korea
- 6.7 Southeast Asia
- 6.8 India
- 6.9 Australia
- 6.10 China Taiwan

#### **7 EUROPE**

- 7.1 Europe Oil-Soluble Annatto by Country
  - 7.1.1 Europe Oil-Soluble Annatto Sales by Country (2018-2023)
  - 7.1.2 Europe Oil-Soluble Annatto Revenue by Country (2018-2023)
- 7.2 Europe Oil-Soluble Annatto Sales by Type
- 7.3 Europe Oil-Soluble Annatto Sales by Application
- 7.4 Germany
- 7.5 France
- 7.6 UK
- 7.7 Italy
- 7.8 Russia

#### **8 MIDDLE EAST & AFRICA**

- 8.1 Middle East & Africa Oil-Soluble Annatto by Country
  - 8.1.1 Middle East & Africa Oil-Soluble Annatto Sales by Country (2018-2023)
  - 8.1.2 Middle East & Africa Oil-Soluble Annatto Revenue by Country (2018-2023)
- 8.2 Middle East & Africa Oil-Soluble Annatto Sales by Type



- 8.3 Middle East & Africa Oil-Soluble Annatto Sales by Application
- 8.4 Egypt
- 8.5 South Africa
- 8.6 Israel
- 8.7 Turkey
- 8.8 GCC Countries

## 9 MARKET DRIVERS, CHALLENGES AND TRENDS

- 9.1 Market Drivers & Growth Opportunities
- 9.2 Market Challenges & Risks
- 9.3 Industry Trends

#### 10 MANUFACTURING COST STRUCTURE ANALYSIS

- 10.1 Raw Material and Suppliers
- 10.2 Manufacturing Cost Structure Analysis of Oil-Soluble Annatto
- 10.3 Manufacturing Process Analysis of Oil-Soluble Annatto
- 10.4 Industry Chain Structure of Oil-Soluble Annatto

### 11 MARKETING, DISTRIBUTORS AND CUSTOMER

- 11.1 Sales Channel
  - 11.1.1 Direct Channels
  - 11.1.2 Indirect Channels
- 11.2 Oil-Soluble Annatto Distributors
- 11.3 Oil-Soluble Annatto Customer

# 12 WORLD FORECAST REVIEW FOR OIL-SOLUBLE ANNATTO BY GEOGRAPHIC REGION

- 12.1 Global Oil-Soluble Annatto Market Size Forecast by Region
  - 12.1.1 Global Oil-Soluble Annatto Forecast by Region (2024-2029)
  - 12.1.2 Global Oil-Soluble Annatto Annual Revenue Forecast by Region (2024-2029)
- 12.2 Americas Forecast by Country
- 12.3 APAC Forecast by Region
- 12.4 Europe Forecast by Country
- 12.5 Middle East & Africa Forecast by Country
- 12.6 Global Oil-Soluble Annatto Forecast by Type



# 12.7 Global Oil-Soluble Annatto Forecast by Application

#### 13 KEY PLAYERS ANALYSIS

4	_					-
1	1:3	1	ы	W	l(	ì

- 13.1.1 FMC Company Information
- 13.1.2 FMC Oil-Soluble Annatto Product Portfolios and Specifications
- 13.1.3 FMC Oil-Soluble Annatto Sales, Revenue, Price and Gross Margin (2018-2023)
- 13.1.4 FMC Main Business Overview
- 13.1.5 FMC Latest Developments

#### 13.2 DDW

- 13.2.1 DDW Company Information
- 13.2.2 DDW Oil-Soluble Annatto Product Portfolios and Specifications
- 13.2.3 DDW Oil-Soluble Annatto Sales, Revenue, Price and Gross Margin

## (2018-2023)

- 13.2.4 DDW Main Business Overview
- 13.2.5 DDW Latest Developments

#### 13.3 Kalsec

- 13.3.1 Kalsec Company Information
- 13.3.2 Kalsec Oil-Soluble Annatto Product Portfolios and Specifications
- 13.3.3 Kalsec Oil-Soluble Annatto Sales, Revenue, Price and Gross Margin (2018-2023)
  - 13.3.4 Kalsec Main Business Overview
  - 13.3.5 Kalsec Latest Developments

#### 13.4 Hansen

- 13.4.1 Hansen Company Information
- 13.4.2 Hansen Oil-Soluble Annatto Product Portfolios and Specifications
- 13.4.3 Hansen Oil-Soluble Annatto Sales, Revenue, Price and Gross Margin

# (2018-2023)

- 13.4.4 Hansen Main Business Overview
- 13.4.5 Hansen Latest Developments

#### 13.5 AICACOLOR

- 13.5.1 AICACOLOR Company Information
- 13.5.2 AICACOLOR Oil-Soluble Annatto Product Portfolios and Specifications
- 13.5.3 AICACOLOR Oil-Soluble Annatto Sales, Revenue, Price and Gross Margin (2018-2023)
  - 13.5.4 AICACOLOR Main Business Overview
  - 13.5.5 AICACOLOR Latest Developments
- 13.6 Biocon del Peru



- 13.6.1 Biocon del Peru Company Information
- 13.6.2 Biocon del Peru Oil-Soluble Annatto Product Portfolios and Specifications
- 13.6.3 Biocon del Peru Oil-Soluble Annatto Sales, Revenue, Price and Gross Margin (2018-2023)
  - 13.6.4 Biocon del Peru Main Business Overview
  - 13.6.5 Biocon del Peru Latest Developments
- 13.7 WILD Flavors
  - 13.7.1 WILD Flavors Company Information
  - 13.7.2 WILD Flavors Oil-Soluble Annatto Product Portfolios and Specifications
- 13.7.3 WILD Flavors Oil-Soluble Annatto Sales, Revenue, Price and Gross Margin (2018-2023)
  - 13.7.4 WILD Flavors Main Business Overview
  - 13.7.5 WILD Flavors Latest Developments
- 13.8 Aarkay Food Products
  - 13.8.1 Aarkay Food Products Company Information
  - 13.8.2 Aarkay Food Products Oil-Soluble Annatto Product Portfolios and Specifications
- 13.8.3 Aarkay Food Products Oil-Soluble Annatto Sales, Revenue, Price and Gross Margin (2018-2023)
  - 13.8.4 Aarkay Food Products Main Business Overview
  - 13.8.5 Aarkay Food Products Latest Developments
- 13.9 Vinayak Ingredients
  - 13.9.1 Vinayak Ingredients Company Information
  - 13.9.2 Vinayak Ingredients Oil-Soluble Annatto Product Portfolios and Specifications
- 13.9.3 Vinayak Ingredients Oil-Soluble Annatto Sales, Revenue, Price and Gross Margin (2018-2023)
  - 13.9.4 Vinayak Ingredients Main Business Overview
  - 13.9.5 Vinayak Ingredients Latest Developments
- 13.10 Guangzhou Qianyi
  - 13.10.1 Guangzhou Qianyi Company Information
  - 13.10.2 Guangzhou Qianyi Oil-Soluble Annatto Product Portfolios and Specifications
- 13.10.3 Guangzhou Qianyi Oil-Soluble Annatto Sales, Revenue, Price and Gross Margin (2018-2023)
  - 13.10.4 Guangzhou Qianyi Main Business Overview
  - 13.10.5 Guangzhou Qianyi Latest Developments
- 13.11 Zhongda Biological
  - 13.11.1 Zhongda Biological Company Information
  - 13.11.2 Zhongda Biological Oil-Soluble Annatto Product Portfolios and Specifications
- 13.11.3 Zhongda Biological Oil-Soluble Annatto Sales, Revenue, Price and Gross Margin (2018-2023)



13.11.4 Zhongda Biological Main Business Overview13.11.5 Zhongda Biological Latest Developments

# 14 RESEARCH FINDINGS AND CONCLUSION



# **List Of Tables**

#### LIST OF TABLES

- Table 1. Oil-Soluble Annatto Annual Sales CAGR by Geographic Region (2018, 2022 &
- 2029) & (\$ millions)
- Table 2. Oil-Soluble Annatto Annual Sales CAGR by Country/Region (2018, 2022 &
- 2029) & (\$ millions)
- Table 3. Major Players of 0.5% Bixin
- Table 4. Major Players of 1.5% Bixin
- Table 5. Global Oil-Soluble Annatto Sales by Type (2018-2023) & (Tons)
- Table 6. Global Oil-Soluble Annatto Sales Market Share by Type (2018-2023)
- Table 7. Global Oil-Soluble Annatto Revenue by Type (2018-2023) & (\$ million)
- Table 8. Global Oil-Soluble Annatto Revenue Market Share by Type (2018-2023)
- Table 9. Global Oil-Soluble Annatto Sale Price by Type (2018-2023) & (US\$/Ton)
- Table 10. Global Oil-Soluble Annatto Sales by Application (2018-2023) & (Tons)
- Table 11. Global Oil-Soluble Annatto Sales Market Share by Application (2018-2023)
- Table 12. Global Oil-Soluble Annatto Revenue by Application (2018-2023)
- Table 13. Global Oil-Soluble Annatto Revenue Market Share by Application (2018-2023)
- Table 14. Global Oil-Soluble Annatto Sale Price by Application (2018-2023) & (US\$/Ton)
- Table 15. Global Oil-Soluble Annatto Sales by Company (2018-2023) & (Tons)
- Table 16. Global Oil-Soluble Annatto Sales Market Share by Company (2018-2023)
- Table 17. Global Oil-Soluble Annatto Revenue by Company (2018-2023) (\$ Millions)
- Table 18. Global Oil-Soluble Annatto Revenue Market Share by Company (2018-2023)
- Table 19. Global Oil-Soluble Annatto Sale Price by Company (2018-2023) & (US\$/Ton)
- Table 20. Key Manufacturers Oil-Soluble Annatto Producing Area Distribution and Sales Area
- Table 21. Players Oil-Soluble Annatto Products Offered
- Table 22. Oil-Soluble Annatto Concentration Ratio (CR3, CR5 and CR10) & (2018-2023)
- Table 23. New Products and Potential Entrants
- Table 24. Mergers & Acquisitions, Expansion
- Table 25. Global Oil-Soluble Annatto Sales by Geographic Region (2018-2023) & (Tons)
- Table 26. Global Oil-Soluble Annatto Sales Market Share Geographic Region (2018-2023)
- Table 27. Global Oil-Soluble Annatto Revenue by Geographic Region (2018-2023) & (\$



# millions)

- Table 28. Global Oil-Soluble Annatto Revenue Market Share by Geographic Region (2018-2023)
- Table 29. Global Oil-Soluble Annatto Sales by Country/Region (2018-2023) & (Tons)
- Table 30. Global Oil-Soluble Annatto Sales Market Share by Country/Region (2018-2023)
- Table 31. Global Oil-Soluble Annatto Revenue by Country/Region (2018-2023) & (\$ millions)
- Table 32. Global Oil-Soluble Annatto Revenue Market Share by Country/Region (2018-2023)
- Table 33. Americas Oil-Soluble Annatto Sales by Country (2018-2023) & (Tons)
- Table 34. Americas Oil-Soluble Annatto Sales Market Share by Country (2018-2023)
- Table 35. Americas Oil-Soluble Annatto Revenue by Country (2018-2023) & (\$ Millions)
- Table 36. Americas Oil-Soluble Annatto Revenue Market Share by Country (2018-2023)
- Table 37. Americas Oil-Soluble Annatto Sales by Type (2018-2023) & (Tons)
- Table 38. Americas Oil-Soluble Annatto Sales by Application (2018-2023) & (Tons)
- Table 39. APAC Oil-Soluble Annatto Sales by Region (2018-2023) & (Tons)
- Table 40. APAC Oil-Soluble Annatto Sales Market Share by Region (2018-2023)
- Table 41. APAC Oil-Soluble Annatto Revenue by Region (2018-2023) & (\$ Millions)
- Table 42. APAC Oil-Soluble Annatto Revenue Market Share by Region (2018-2023)
- Table 43. APAC Oil-Soluble Annatto Sales by Type (2018-2023) & (Tons)
- Table 44. APAC Oil-Soluble Annatto Sales by Application (2018-2023) & (Tons)
- Table 45. Europe Oil-Soluble Annatto Sales by Country (2018-2023) & (Tons)
- Table 46. Europe Oil-Soluble Annatto Sales Market Share by Country (2018-2023)
- Table 47. Europe Oil-Soluble Annatto Revenue by Country (2018-2023) & (\$ Millions)
- Table 48. Europe Oil-Soluble Annatto Revenue Market Share by Country (2018-2023)
- Table 49. Europe Oil-Soluble Annatto Sales by Type (2018-2023) & (Tons)
- Table 50. Europe Oil-Soluble Annatto Sales by Application (2018-2023) & (Tons)
- Table 51. Middle East & Africa Oil-Soluble Annatto Sales by Country (2018-2023) & (Tons)
- Table 52. Middle East & Africa Oil-Soluble Annatto Sales Market Share by Country (2018-2023)
- Table 53. Middle East & Africa Oil-Soluble Annatto Revenue by Country (2018-2023) & (\$ Millions)
- Table 54. Middle East & Africa Oil-Soluble Annatto Revenue Market Share by Country (2018-2023)
- Table 55. Middle East & Africa Oil-Soluble Annatto Sales by Type (2018-2023) & (Tons)
- Table 56. Middle East & Africa Oil-Soluble Annatto Sales by Application (2018-2023) & (Tons)



- Table 57. Key Market Drivers & Growth Opportunities of Oil-Soluble Annatto
- Table 58. Key Market Challenges & Risks of Oil-Soluble Annatto
- Table 59. Key Industry Trends of Oil-Soluble Annatto
- Table 60. Oil-Soluble Annatto Raw Material
- Table 61. Key Suppliers of Raw Materials
- Table 62. Oil-Soluble Annatto Distributors List
- Table 63. Oil-Soluble Annatto Customer List
- Table 64. Global Oil-Soluble Annatto Sales Forecast by Region (2024-2029) & (Tons)
- Table 65. Global Oil-Soluble Annatto Revenue Forecast by Region (2024-2029) & (\$ millions)
- Table 66. Americas Oil-Soluble Annatto Sales Forecast by Country (2024-2029) & (Tons)
- Table 67. Americas Oil-Soluble Annatto Revenue Forecast by Country (2024-2029) & (\$ millions)
- Table 68. APAC Oil-Soluble Annatto Sales Forecast by Region (2024-2029) & (Tons)
- Table 69. APAC Oil-Soluble Annatto Revenue Forecast by Region (2024-2029) & (\$ millions)
- Table 70. Europe Oil-Soluble Annatto Sales Forecast by Country (2024-2029) & (Tons)
- Table 71. Europe Oil-Soluble Annatto Revenue Forecast by Country (2024-2029) & (\$ millions)
- Table 72. Middle East & Africa Oil-Soluble Annatto Sales Forecast by Country (2024-2029) & (Tons)
- Table 73. Middle East & Africa Oil-Soluble Annatto Revenue Forecast by Country (2024-2029) & (\$ millions)
- Table 74. Global Oil-Soluble Annatto Sales Forecast by Type (2024-2029) & (Tons)
- Table 75. Global Oil-Soluble Annatto Revenue Forecast by Type (2024-2029) & (\$ Millions)
- Table 76. Global Oil-Soluble Annatto Sales Forecast by Application (2024-2029) & (Tons)
- Table 77. Global Oil-Soluble Annatto Revenue Forecast by Application (2024-2029) & (\$ Millions)
- Table 78. FMC Basic Information, Oil-Soluble Annatto Manufacturing Base, Sales Area and Its Competitors
- Table 79. FMC Oil-Soluble Annatto Product Portfolios and Specifications
- Table 80. FMC Oil-Soluble Annatto Sales (Tons), Revenue (\$ Million), Price (US\$/Ton) and Gross Margin (2018-2023)
- Table 81. FMC Main Business
- Table 82. FMC Latest Developments
- Table 83. DDW Basic Information, Oil-Soluble Annatto Manufacturing Base, Sales Area



and Its Competitors

Table 84. DDW Oil-Soluble Annatto Product Portfolios and Specifications

Table 85. DDW Oil-Soluble Annatto Sales (Tons), Revenue (\$ Million), Price (US\$/Ton)

and Gross Margin (2018-2023)

Table 86. DDW Main Business

Table 87. DDW Latest Developments

Table 88. Kalsec Basic Information, Oil-Soluble Annatto Manufacturing Base, Sales

Area and Its Competitors

Table 89. Kalsec Oil-Soluble Annatto Product Portfolios and Specifications

Table 90. Kalsec Oil-Soluble Annatto Sales (Tons), Revenue (\$ Million), Price

(US\$/Ton) and Gross Margin (2018-2023)

Table 91. Kalsec Main Business

Table 92. Kalsec Latest Developments

Table 93. Hansen Basic Information, Oil-Soluble Annatto Manufacturing Base, Sales

Area and Its Competitors

Table 94. Hansen Oil-Soluble Annatto Product Portfolios and Specifications

Table 95. Hansen Oil-Soluble Annatto Sales (Tons), Revenue (\$ Million), Price

(US\$/Ton) and Gross Margin (2018-2023)

Table 96. Hansen Main Business

Table 97. Hansen Latest Developments

Table 98. AICACOLOR Basic Information, Oil-Soluble Annatto Manufacturing Base,

Sales Area and Its Competitors

Table 99. AICACOLOR Oil-Soluble Annatto Product Portfolios and Specifications

Table 100. AICACOLOR Oil-Soluble Annatto Sales (Tons), Revenue (\$ Million), Price

(US\$/Ton) and Gross Margin (2018-2023)

Table 101. AICACOLOR Main Business

Table 102. AICACOLOR Latest Developments

Table 103. Biocon del Peru Basic Information, Oil-Soluble Annatto Manufacturing Base,

Sales Area and Its Competitors

Table 104. Biocon del Peru Oil-Soluble Annatto Product Portfolios and Specifications

Table 105. Biocon del Peru Oil-Soluble Annatto Sales (Tons), Revenue (\$ Million), Price

(US\$/Ton) and Gross Margin (2018-2023)

Table 106. Biocon del Peru Main Business

Table 107. Biocon del Peru Latest Developments

Table 108. WILD Flavors Basic Information, Oil-Soluble Annatto Manufacturing Base,

Sales Area and Its Competitors

Table 109. WILD Flavors Oil-Soluble Annatto Product Portfolios and Specifications

Table 110. WILD Flavors Oil-Soluble Annatto Sales (Tons), Revenue (\$ Million), Price

(US\$/Ton) and Gross Margin (2018-2023)



Table 111. WILD Flavors Main Business

Table 112. WILD Flavors Latest Developments

Table 113. Aarkay Food Products Basic Information, Oil-Soluble Annatto Manufacturing

Base, Sales Area and Its Competitors

Table 114. Aarkay Food Products Oil-Soluble Annatto Product Portfolios and Specifications

Table 115. Aarkay Food Products Oil-Soluble Annatto Sales (Tons), Revenue (\$

Million), Price (US\$/Ton) and Gross Margin (2018-2023)

Table 116. Aarkay Food Products Main Business

Table 117. Aarkay Food Products Latest Developments

Table 118. Vinayak Ingredients Basic Information, Oil-Soluble Annatto Manufacturing

Base, Sales Area and Its Competitors

Table 119. Vinayak Ingredients Oil-Soluble Annatto Product Portfolios and Specifications

Table 400 Miss all leave livets Oil Oal He Assetts Oalse /Table

Table 120. Vinayak Ingredients Oil-Soluble Annatto Sales (Tons), Revenue (\$ Million),

Price (US\$/Ton) and Gross Margin (2018-2023)

Table 121. Vinayak Ingredients Main Business

Table 122. Vinayak Ingredients Latest Developments

Table 123. Guangzhou Qianyi Basic Information, Oil-Soluble Annatto Manufacturing

Base, Sales Area and Its Competitors

Table 124. Guangzhou Qianyi Oil-Soluble Annatto Product Portfolios and Specifications

Table 125. Guangzhou Qianyi Oil-Soluble Annatto Sales (Tons), Revenue (\$ Million),

Price (US\$/Ton) and Gross Margin (2018-2023)

Table 126. Guangzhou Qianyi Main Business

Table 127. Guangzhou Qianyi Latest Developments

Table 128. Zhongda Biological Basic Information, Oil-Soluble Annatto Manufacturing

Base, Sales Area and Its Competitors

Table 129. Zhongda Biological Oil-Soluble Annatto Product Portfolios and Specifications

Table 130. Zhongda Biological Oil-Soluble Annatto Sales (Tons), Revenue (\$ Million),

Price (US\$/Ton) and Gross Margin (2018-2023)

Table 131. Zhongda Biological Main Business

Table 132. Zhongda Biological Latest Developments



# **List Of Figures**

#### **LIST OF FIGURES**

- Figure 1. Picture of Oil-Soluble Annatto
- Figure 2. Oil-Soluble Annatto Report Years Considered
- Figure 3. Research Objectives
- Figure 4. Research Methodology
- Figure 5. Research Process and Data Source
- Figure 6. Global Oil-Soluble Annatto Sales Growth Rate 2018-2029 (Tons)
- Figure 7. Global Oil-Soluble Annatto Revenue Growth Rate 2018-2029 (\$ Millions)
- Figure 8. Oil-Soluble Annatto Sales by Region (2018, 2022 & 2029) & (\$ Millions)
- Figure 9. Product Picture of 0.5% Bixin
- Figure 10. Product Picture of 1.5% Bixin
- Figure 11. Global Oil-Soluble Annatto Sales Market Share by Type in 2022
- Figure 12. Global Oil-Soluble Annatto Revenue Market Share by Type (2018-2023)
- Figure 13. Oil-Soluble Annatto Consumed in Cosmetic
- Figure 14. Global Oil-Soluble Annatto Market: Cosmetic (2018-2023) & (Tons)
- Figure 15. Oil-Soluble Annatto Consumed in Food
- Figure 16. Global Oil-Soluble Annatto Market: Food (2018-2023) & (Tons)
- Figure 17. Oil-Soluble Annatto Consumed in Fabric
- Figure 18. Global Oil-Soluble Annatto Market: Fabric (2018-2023) & (Tons)
- Figure 19. Global Oil-Soluble Annatto Sales Market Share by Application (2022)
- Figure 20. Global Oil-Soluble Annatto Revenue Market Share by Application in 2022
- Figure 21. Oil-Soluble Annatto Sales Market by Company in 2022 (Tons)
- Figure 22. Global Oil-Soluble Annatto Sales Market Share by Company in 2022
- Figure 23. Oil-Soluble Annatto Revenue Market by Company in 2022 (\$ Million)
- Figure 24. Global Oil-Soluble Annatto Revenue Market Share by Company in 2022
- Figure 25. Global Oil-Soluble Annatto Sales Market Share by Geographic Region (2018-2023)
- Figure 26. Global Oil-Soluble Annatto Revenue Market Share by Geographic Region in 2022
- Figure 27. Americas Oil-Soluble Annatto Sales 2018-2023 (Tons)
- Figure 28. Americas Oil-Soluble Annatto Revenue 2018-2023 (\$ Millions)
- Figure 29. APAC Oil-Soluble Annatto Sales 2018-2023 (Tons)
- Figure 30. APAC Oil-Soluble Annatto Revenue 2018-2023 (\$ Millions)
- Figure 31. Europe Oil-Soluble Annatto Sales 2018-2023 (Tons)
- Figure 32. Europe Oil-Soluble Annatto Revenue 2018-2023 (\$ Millions)
- Figure 33. Middle East & Africa Oil-Soluble Annatto Sales 2018-2023 (Tons)



- Figure 34. Middle East & Africa Oil-Soluble Annatto Revenue 2018-2023 (\$ Millions)
- Figure 35. Americas Oil-Soluble Annatto Sales Market Share by Country in 2022
- Figure 36. Americas Oil-Soluble Annatto Revenue Market Share by Country in 2022
- Figure 37. Americas Oil-Soluble Annatto Sales Market Share by Type (2018-2023)
- Figure 38. Americas Oil-Soluble Annatto Sales Market Share by Application (2018-2023)
- Figure 39. United States Oil-Soluble Annatto Revenue Growth 2018-2023 (\$ Millions)
- Figure 40. Canada Oil-Soluble Annatto Revenue Growth 2018-2023 (\$ Millions)
- Figure 41. Mexico Oil-Soluble Annatto Revenue Growth 2018-2023 (\$ Millions)
- Figure 42. Brazil Oil-Soluble Annatto Revenue Growth 2018-2023 (\$ Millions)
- Figure 43. APAC Oil-Soluble Annatto Sales Market Share by Region in 2022
- Figure 44. APAC Oil-Soluble Annatto Revenue Market Share by Regions in 2022
- Figure 45. APAC Oil-Soluble Annatto Sales Market Share by Type (2018-2023)
- Figure 46. APAC Oil-Soluble Annatto Sales Market Share by Application (2018-2023)
- Figure 47. China Oil-Soluble Annatto Revenue Growth 2018-2023 (\$ Millions)
- Figure 48. Japan Oil-Soluble Annatto Revenue Growth 2018-2023 (\$ Millions)
- Figure 49. South Korea Oil-Soluble Annatto Revenue Growth 2018-2023 (\$ Millions)
- Figure 50. Southeast Asia Oil-Soluble Annatto Revenue Growth 2018-2023 (\$ Millions)
- Figure 51. India Oil-Soluble Annatto Revenue Growth 2018-2023 (\$ Millions)
- Figure 52. Australia Oil-Soluble Annatto Revenue Growth 2018-2023 (\$ Millions)
- Figure 53. China Taiwan Oil-Soluble Annatto Revenue Growth 2018-2023 (\$ Millions)
- Figure 54. Europe Oil-Soluble Annatto Sales Market Share by Country in 2022
- Figure 55. Europe Oil-Soluble Annatto Revenue Market Share by Country in 2022
- Figure 56. Europe Oil-Soluble Annatto Sales Market Share by Type (2018-2023)
- Figure 57. Europe Oil-Soluble Annatto Sales Market Share by Application (2018-2023)
- Figure 58. Germany Oil-Soluble Annatto Revenue Growth 2018-2023 (\$ Millions)
- Figure 59. France Oil-Soluble Annatto Revenue Growth 2018-2023 (\$ Millions)
- Figure 60. UK Oil-Soluble Annatto Revenue Growth 2018-2023 (\$ Millions)
- Figure 61. Italy Oil-Soluble Annatto Revenue Growth 2018-2023 (\$ Millions)
- Figure 62. Russia Oil-Soluble Annatto Revenue Growth 2018-2023 (\$ Millions)
- Figure 63. Middle East & Africa Oil-Soluble Annatto Sales Market Share by Country in 2022
- Figure 64. Middle East & Africa Oil-Soluble Annatto Revenue Market Share by Country in 2022
- Figure 65. Middle East & Africa Oil-Soluble Annatto Sales Market Share by Type (2018-2023)
- Figure 66. Middle East & Africa Oil-Soluble Annatto Sales Market Share by Application (2018-2023)
- Figure 67. Egypt Oil-Soluble Annatto Revenue Growth 2018-2023 (\$ Millions)



- Figure 68. South Africa Oil-Soluble Annatto Revenue Growth 2018-2023 (\$ Millions)
- Figure 69. Israel Oil-Soluble Annatto Revenue Growth 2018-2023 (\$ Millions)
- Figure 70. Turkey Oil-Soluble Annatto Revenue Growth 2018-2023 (\$ Millions)
- Figure 71. GCC Country Oil-Soluble Annatto Revenue Growth 2018-2023 (\$ Millions)
- Figure 72. Manufacturing Cost Structure Analysis of Oil-Soluble Annatto in 2022
- Figure 73. Manufacturing Process Analysis of Oil-Soluble Annatto
- Figure 74. Industry Chain Structure of Oil-Soluble Annatto
- Figure 75. Channels of Distribution
- Figure 76. Global Oil-Soluble Annatto Sales Market Forecast by Region (2024-2029)
- Figure 77. Global Oil-Soluble Annatto Revenue Market Share Forecast by Region (2024-2029)
- Figure 78. Global Oil-Soluble Annatto Sales Market Share Forecast by Type (2024-2029)
- Figure 79. Global Oil-Soluble Annatto Revenue Market Share Forecast by Type (2024-2029)
- Figure 80. Global Oil-Soluble Annatto Sales Market Share Forecast by Application (2024-2029)
- Figure 81. Global Oil-Soluble Annatto Revenue Market Share Forecast by Application (2024-2029)



### I would like to order

Product name: Global Oil-Soluble Annatto Market Growth 2023-2029
Product link: <a href="https://marketpublishers.com/r/G92AB4A3261AEN.html">https://marketpublishers.com/r/G92AB4A3261AEN.html</a>

Price: US\$ 3,660.00 (Single User License / Electronic Delivery)

If you want to order Corporate License or Hard Copy, please, contact our Customer

Service:

info@marketpublishers.com

# **Payment**

To pay by Credit Card (Visa, MasterCard, American Express, PayPal), please, click button on product page <a href="https://marketpublishers.com/r/G92AB4A3261AEN.html">https://marketpublishers.com/r/G92AB4A3261AEN.html</a>

To pay by Wire Transfer, please, fill in your contact details in the form below:

First name:	
Last name:	
Email:	
Company:	
Address:	
City:	
Zip code:	
Country:	
Tel:	
Fax:	
Your message:	
	**All fields are required
	Custumer signature

Please, note that by ordering from marketpublishers.com you are agreeing to our Terms & Conditions at <a href="https://marketpublishers.com/docs/terms.html">https://marketpublishers.com/docs/terms.html</a>

To place an order via fax simply print this form, fill in the information below and fax the completed form to +44 20 7900 3970