

Global Oden Cooking Packet Market Growth 2023-2029

https://marketpublishers.com/r/G724FE331A9AEN.html

Date: December 2023

Pages: 115

Price: US\$ 3,660.00 (Single User License)

ID: G724FE331A9AEN

Abstracts

The report requires updating with new data and is sent in 48 hours after order is placed.

According to our LPI (LP Information) latest study, the global Oden Cooking Packet market size was valued at US\$ million in 2022. With growing demand in downstream market, the Oden Cooking Packet is forecast to a readjusted size of US\$ million by 2029 with a CAGR of % during review period.

The research report highlights the growth potential of the global Oden Cooking Packet market. Oden Cooking Packet are expected to show stable growth in the future market. However, product differentiation, reducing costs, and supply chain optimization remain crucial for the widespread adoption of Oden Cooking Packet. Market players need to invest in research and development, forge strategic partnerships, and align their offerings with evolving consumer preferences to capitalize on the immense opportunities presented by the Oden Cooking Packet market.

Key Features:

The report on Oden Cooking Packet market reflects various aspects and provide valuable insights into the industry.

Market Size and Growth: The research report provide an overview of the current size and growth of the Oden Cooking Packet market. It may include historical data, market segmentation by Type (e.g., Oden Soup, Oden Stew), and regional breakdowns.

Market Drivers and Challenges: The report can identify and analyse the factors driving the growth of the Oden Cooking Packet market, such as government regulations,



environmental concerns, technological advancements, and changing consumer preferences. It can also highlight the challenges faced by the industry, including infrastructure limitations, range anxiety, and high upfront costs.

Competitive Landscape: The research report provides analysis of the competitive landscape within the Oden Cooking Packet market. It includes profiles of key players, their market share, strategies, and product offerings. The report can also highlight emerging players and their potential impact on the market.

Technological Developments: The research report can delve into the latest technological developments in the Oden Cooking Packet industry. This include advancements in Oden Cooking Packet technology, Oden Cooking Packet new entrants, Oden Cooking Packet new investment, and other innovations that are shaping the future of Oden Cooking Packet.

Downstream Procumbent Preference: The report can shed light on customer procumbent behaviour and adoption trends in the Oden Cooking Packet market. It includes factors influencing customer 'purchasing decisions, preferences for Oden Cooking Packet product.

Government Policies and Incentives: The research report analyse the impact of government policies and incentives on the Oden Cooking Packet market. This may include an assessment of regulatory frameworks, subsidies, tax incentives, and other measures aimed at promoting Oden Cooking Packet market. The report also evaluates the effectiveness of these policies in driving market growth.

Environmental Impact and Sustainability: The research report assess the environmental impact and sustainability aspects of the Oden Cooking Packet market.

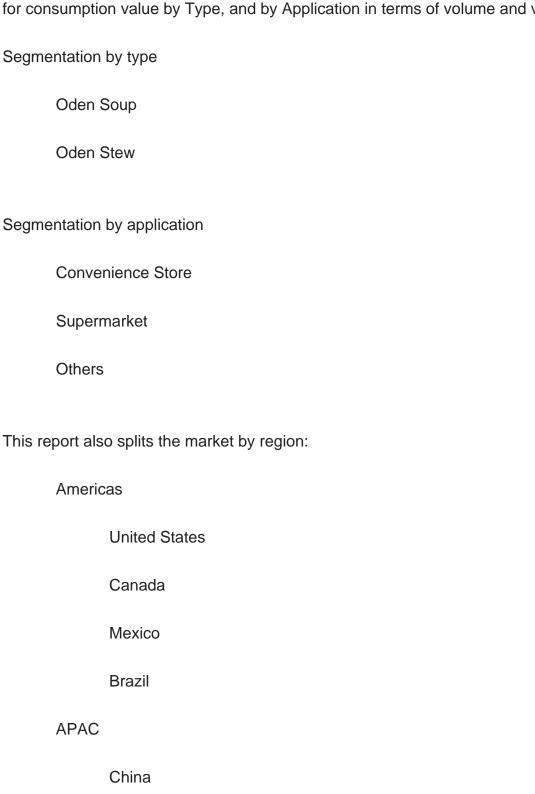
Market Forecasts and Future Outlook: Based on the analysis conducted, the research report provide market forecasts and outlook for the Oden Cooking Packet industry. This includes projections of market size, growth rates, regional trends, and predictions on technological advancements and policy developments.

Recommendations and Opportunities: The report conclude with recommendations for industry stakeholders, policymakers, and investors. It highlights potential opportunities for market players to capitalize on emerging trends, overcome challenges, and contribute to the growth and development of the Oden Cooking Packet market.



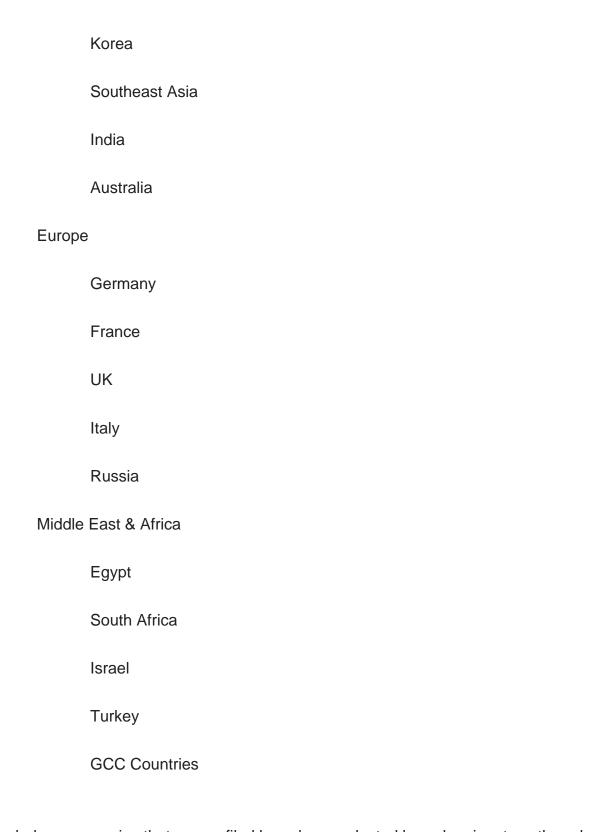
Market Segmentation:

Oden Cooking Packet market is split by Type and by Application. For the period 2018-2029, the growth among segments provides accurate calculations and forecasts for consumption value by Type, and by Application in terms of volume and value.



Japan

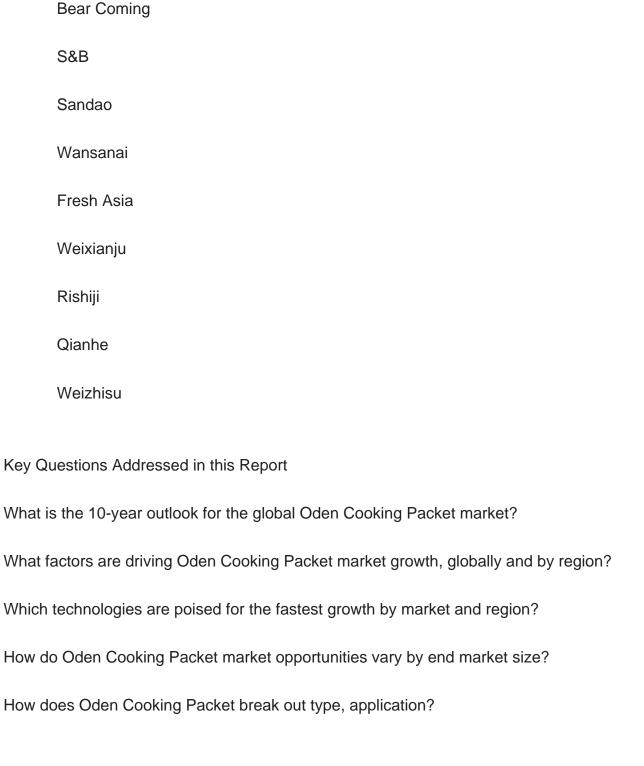




The below companies that are profiled have been selected based on inputs gathered from primary experts and analyzing the company's coverage, product portfolio, its market penetration.

House







Contents

1 SCOPE OF THE REPORT

- 1.1 Market Introduction
- 1.2 Years Considered
- 1.3 Research Objectives
- 1.4 Market Research Methodology
- 1.5 Research Process and Data Source
- 1.6 Economic Indicators
- 1.7 Currency Considered
- 1.8 Market Estimation Caveats

2 EXECUTIVE SUMMARY

- 2.1 World Market Overview
 - 2.1.1 Global Oden Cooking Packet Annual Sales 2018-2029
- 2.1.2 World Current & Future Analysis for Oden Cooking Packet by Geographic Region, 2018, 2022 & 2029
- 2.1.3 World Current & Future Analysis for Oden Cooking Packet by Country/Region, 2018, 2022 & 2029
- 2.2 Oden Cooking Packet Segment by Type
 - 2.2.1 Oden Soup
 - 2.2.2 Oden Stew
- 2.3 Oden Cooking Packet Sales by Type
 - 2.3.1 Global Oden Cooking Packet Sales Market Share by Type (2018-2023)
 - 2.3.2 Global Oden Cooking Packet Revenue and Market Share by Type (2018-2023)
 - 2.3.3 Global Oden Cooking Packet Sale Price by Type (2018-2023)
- 2.4 Oden Cooking Packet Segment by Application
 - 2.4.1 Convenience Store
 - 2.4.2 Supermarket
 - 2.4.3 Others
- 2.5 Oden Cooking Packet Sales by Application
 - 2.5.1 Global Oden Cooking Packet Sale Market Share by Application (2018-2023)
- 2.5.2 Global Oden Cooking Packet Revenue and Market Share by Application (2018-2023)
 - 2.5.3 Global Oden Cooking Packet Sale Price by Application (2018-2023)

3 GLOBAL ODEN COOKING PACKET BY COMPANY



- 3.1 Global Oden Cooking Packet Breakdown Data by Company
 - 3.1.1 Global Oden Cooking Packet Annual Sales by Company (2018-2023)
 - 3.1.2 Global Oden Cooking Packet Sales Market Share by Company (2018-2023)
- 3.2 Global Oden Cooking Packet Annual Revenue by Company (2018-2023)
 - 3.2.1 Global Oden Cooking Packet Revenue by Company (2018-2023)
- 3.2.2 Global Oden Cooking Packet Revenue Market Share by Company (2018-2023)
- 3.3 Global Oden Cooking Packet Sale Price by Company
- 3.4 Key Manufacturers Oden Cooking Packet Producing Area Distribution, Sales Area, Product Type
- 3.4.1 Key Manufacturers Oden Cooking Packet Product Location Distribution
- 3.4.2 Players Oden Cooking Packet Products Offered
- 3.5 Market Concentration Rate Analysis
 - 3.5.1 Competition Landscape Analysis
 - 3.5.2 Concentration Ratio (CR3, CR5 and CR10) & (2018-2023)
- 3.6 New Products and Potential Entrants
- 3.7 Mergers & Acquisitions, Expansion

4 WORLD HISTORIC REVIEW FOR ODEN COOKING PACKET BY GEOGRAPHIC REGION

- 4.1 World Historic Oden Cooking Packet Market Size by Geographic Region (2018-2023)
- 4.1.1 Global Oden Cooking Packet Annual Sales by Geographic Region (2018-2023)
- 4.1.2 Global Oden Cooking Packet Annual Revenue by Geographic Region (2018-2023)
- 4.2 World Historic Oden Cooking Packet Market Size by Country/Region (2018-2023)
- 4.2.1 Global Oden Cooking Packet Annual Sales by Country/Region (2018-2023)
- 4.2.2 Global Oden Cooking Packet Annual Revenue by Country/Region (2018-2023)
- 4.3 Americas Oden Cooking Packet Sales Growth
- 4.4 APAC Oden Cooking Packet Sales Growth
- 4.5 Europe Oden Cooking Packet Sales Growth
- 4.6 Middle East & Africa Oden Cooking Packet Sales Growth

5 AMERICAS

- 5.1 Americas Oden Cooking Packet Sales by Country
 - 5.1.1 Americas Oden Cooking Packet Sales by Country (2018-2023)
 - 5.1.2 Americas Oden Cooking Packet Revenue by Country (2018-2023)



- 5.2 Americas Oden Cooking Packet Sales by Type
- 5.3 Americas Oden Cooking Packet Sales by Application
- 5.4 United States
- 5.5 Canada
- 5.6 Mexico
- 5.7 Brazil

6 APAC

- 6.1 APAC Oden Cooking Packet Sales by Region
 - 6.1.1 APAC Oden Cooking Packet Sales by Region (2018-2023)
- 6.1.2 APAC Oden Cooking Packet Revenue by Region (2018-2023)
- 6.2 APAC Oden Cooking Packet Sales by Type
- 6.3 APAC Oden Cooking Packet Sales by Application
- 6.4 China
- 6.5 Japan
- 6.6 South Korea
- 6.7 Southeast Asia
- 6.8 India
- 6.9 Australia
- 6.10 China Taiwan

7 EUROPE

- 7.1 Europe Oden Cooking Packet by Country
 - 7.1.1 Europe Oden Cooking Packet Sales by Country (2018-2023)
 - 7.1.2 Europe Oden Cooking Packet Revenue by Country (2018-2023)
- 7.2 Europe Oden Cooking Packet Sales by Type
- 7.3 Europe Oden Cooking Packet Sales by Application
- 7.4 Germany
- 7.5 France
- 7.6 UK
- 7.7 Italy
- 7.8 Russia

8 MIDDLE EAST & AFRICA

- 8.1 Middle East & Africa Oden Cooking Packet by Country
 - 8.1.1 Middle East & Africa Oden Cooking Packet Sales by Country (2018-2023)



- 8.1.2 Middle East & Africa Oden Cooking Packet Revenue by Country (2018-2023)
- 8.2 Middle East & Africa Oden Cooking Packet Sales by Type
- 8.3 Middle East & Africa Oden Cooking Packet Sales by Application
- 8.4 Egypt
- 8.5 South Africa
- 8.6 Israel
- 8.7 Turkey
- 8.8 GCC Countries

9 MARKET DRIVERS, CHALLENGES AND TRENDS

- 9.1 Market Drivers & Growth Opportunities
- 9.2 Market Challenges & Risks
- 9.3 Industry Trends

10 MANUFACTURING COST STRUCTURE ANALYSIS

- 10.1 Raw Material and Suppliers
- 10.2 Manufacturing Cost Structure Analysis of Oden Cooking Packet
- 10.3 Manufacturing Process Analysis of Oden Cooking Packet
- 10.4 Industry Chain Structure of Oden Cooking Packet

11 MARKETING, DISTRIBUTORS AND CUSTOMER

- 11.1 Sales Channel
 - 11.1.1 Direct Channels
 - 11.1.2 Indirect Channels
- 11.2 Oden Cooking Packet Distributors
- 11.3 Oden Cooking Packet Customer

12 WORLD FORECAST REVIEW FOR ODEN COOKING PACKET BY GEOGRAPHIC REGION

- 12.1 Global Oden Cooking Packet Market Size Forecast by Region
 - 12.1.1 Global Oden Cooking Packet Forecast by Region (2024-2029)
 - 12.1.2 Global Oden Cooking Packet Annual Revenue Forecast by Region (2024-2029)
- 12.2 Americas Forecast by Country
- 12.3 APAC Forecast by Region
- 12.4 Europe Forecast by Country



- 12.5 Middle East & Africa Forecast by Country
- 12.6 Global Oden Cooking Packet Forecast by Type
- 12.7 Global Oden Cooking Packet Forecast by Application

13 KEY PLAYERS ANALYSIS

- 13.1 House
 - 13.1.1 House Company Information
 - 13.1.2 House Oden Cooking Packet Product Portfolios and Specifications
- 13.1.3 House Oden Cooking Packet Sales, Revenue, Price and Gross Margin (2018-2023)
 - 13.1.4 House Main Business Overview
 - 13.1.5 House Latest Developments
- 13.2 Bear Coming
 - 13.2.1 Bear Coming Company Information
 - 13.2.2 Bear Coming Oden Cooking Packet Product Portfolios and Specifications
- 13.2.3 Bear Coming Oden Cooking Packet Sales, Revenue, Price and Gross Margin (2018-2023)
 - 13.2.4 Bear Coming Main Business Overview
 - 13.2.5 Bear Coming Latest Developments
- 13.3 S&B
 - 13.3.1 S&B Company Information
 - 13.3.2 S&B Oden Cooking Packet Product Portfolios and Specifications
- 13.3.3 S&B Oden Cooking Packet Sales, Revenue, Price and Gross Margin (2018-2023)
 - 13.3.4 S&B Main Business Overview
 - 13.3.5 S&B Latest Developments
- 13.4 Sandao
 - 13.4.1 Sandao Company Information
 - 13.4.2 Sandao Oden Cooking Packet Product Portfolios and Specifications
- 13.4.3 Sandao Oden Cooking Packet Sales, Revenue, Price and Gross Margin (2018-2023)
- 13.4.4 Sandao Main Business Overview
- 13.4.5 Sandao Latest Developments
- 13.5 Wansanai
 - 13.5.1 Wansanai Company Information
 - 13.5.2 Wansanai Oden Cooking Packet Product Portfolios and Specifications
- 13.5.3 Wansanai Oden Cooking Packet Sales, Revenue, Price and Gross Margin (2018-2023)



- 13.5.4 Wansanai Main Business Overview
- 13.5.5 Wansanai Latest Developments
- 13.6 Fresh Asia
 - 13.6.1 Fresh Asia Company Information
 - 13.6.2 Fresh Asia Oden Cooking Packet Product Portfolios and Specifications
- 13.6.3 Fresh Asia Oden Cooking Packet Sales, Revenue, Price and Gross Margin (2018-2023)
 - 13.6.4 Fresh Asia Main Business Overview
 - 13.6.5 Fresh Asia Latest Developments
- 13.7 Weixianju
- 13.7.1 Weixianju Company Information
- 13.7.2 Weixianju Oden Cooking Packet Product Portfolios and Specifications
- 13.7.3 Weixianju Oden Cooking Packet Sales, Revenue, Price and Gross Margin (2018-2023)
 - 13.7.4 Weixianju Main Business Overview
 - 13.7.5 Weixianju Latest Developments
- 13.8 Rishiji
 - 13.8.1 Rishiji Company Information
 - 13.8.2 Rishiji Oden Cooking Packet Product Portfolios and Specifications
- 13.8.3 Rishiji Oden Cooking Packet Sales, Revenue, Price and Gross Margin (2018-2023)
 - 13.8.4 Rishiji Main Business Overview
 - 13.8.5 Rishiji Latest Developments
- 13.9 Qianhe
 - 13.9.1 Qianhe Company Information
 - 13.9.2 Qianhe Oden Cooking Packet Product Portfolios and Specifications
- 13.9.3 Qianhe Oden Cooking Packet Sales, Revenue, Price and Gross Margin (2018-2023)
 - 13.9.4 Qianhe Main Business Overview
 - 13.9.5 Qianhe Latest Developments
- 13.10 Weizhisu
 - 13.10.1 Weizhisu Company Information
 - 13.10.2 Weizhisu Oden Cooking Packet Product Portfolios and Specifications
- 13.10.3 Weizhisu Oden Cooking Packet Sales, Revenue, Price and Gross Margin (2018-2023)
 - 13.10.4 Weizhisu Main Business Overview
 - 13.10.5 Weizhisu Latest Developments

14 RESEARCH FINDINGS AND CONCLUSION







List Of Tables

LIST OF TABLES

- Table 1. Oden Cooking Packet Annual Sales CAGR by Geographic Region (2018, 2022 & 2029) & (\$ millions)
- Table 2. Oden Cooking Packet Annual Sales CAGR by Country/Region (2018, 2022 & 2029) & (\$ millions)
- Table 3. Major Players of Oden Soup
- Table 4. Major Players of Oden Stew
- Table 5. Global Oden Cooking Packet Sales by Type (2018-2023) & (Units)
- Table 6. Global Oden Cooking Packet Sales Market Share by Type (2018-2023)
- Table 7. Global Oden Cooking Packet Revenue by Type (2018-2023) & (\$ million)
- Table 8. Global Oden Cooking Packet Revenue Market Share by Type (2018-2023)
- Table 9. Global Oden Cooking Packet Sale Price by Type (2018-2023) & (US\$/Unit)
- Table 10. Global Oden Cooking Packet Sales by Application (2018-2023) & (Units)
- Table 11. Global Oden Cooking Packet Sales Market Share by Application (2018-2023)
- Table 12. Global Oden Cooking Packet Revenue by Application (2018-2023)
- Table 13. Global Oden Cooking Packet Revenue Market Share by Application (2018-2023)
- Table 14. Global Oden Cooking Packet Sale Price by Application (2018-2023) & (US\$/Unit)
- Table 15. Global Oden Cooking Packet Sales by Company (2018-2023) & (Units)
- Table 16. Global Oden Cooking Packet Sales Market Share by Company (2018-2023)
- Table 17. Global Oden Cooking Packet Revenue by Company (2018-2023) (\$ Millions)
- Table 18. Global Oden Cooking Packet Revenue Market Share by Company (2018-2023)
- Table 19. Global Oden Cooking Packet Sale Price by Company (2018-2023) & (US\$/Unit)
- Table 20. Key Manufacturers Oden Cooking Packet Producing Area Distribution and Sales Area
- Table 21. Players Oden Cooking Packet Products Offered
- Table 22. Oden Cooking Packet Concentration Ratio (CR3, CR5 and CR10) & (2018-2023)
- Table 23. New Products and Potential Entrants
- Table 24. Mergers & Acquisitions, Expansion
- Table 25. Global Oden Cooking Packet Sales by Geographic Region (2018-2023) & (Units)
- Table 26. Global Oden Cooking Packet Sales Market Share Geographic Region



(2018-2023)

- Table 27. Global Oden Cooking Packet Revenue by Geographic Region (2018-2023) & (\$ millions)
- Table 28. Global Oden Cooking Packet Revenue Market Share by Geographic Region (2018-2023)
- Table 29. Global Oden Cooking Packet Sales by Country/Region (2018-2023) & (Units)
- Table 30. Global Oden Cooking Packet Sales Market Share by Country/Region (2018-2023)
- Table 31. Global Oden Cooking Packet Revenue by Country/Region (2018-2023) & (\$ millions)
- Table 32. Global Oden Cooking Packet Revenue Market Share by Country/Region (2018-2023)
- Table 33. Americas Oden Cooking Packet Sales by Country (2018-2023) & (Units)
- Table 34. Americas Oden Cooking Packet Sales Market Share by Country (2018-2023)
- Table 35. Americas Oden Cooking Packet Revenue by Country (2018-2023) & (\$ Millions)
- Table 36. Americas Oden Cooking Packet Revenue Market Share by Country (2018-2023)
- Table 37. Americas Oden Cooking Packet Sales by Type (2018-2023) & (Units)
- Table 38. Americas Oden Cooking Packet Sales by Application (2018-2023) & (Units)
- Table 39. APAC Oden Cooking Packet Sales by Region (2018-2023) & (Units)
- Table 40. APAC Oden Cooking Packet Sales Market Share by Region (2018-2023)
- Table 41. APAC Oden Cooking Packet Revenue by Region (2018-2023) & (\$ Millions)
- Table 42. APAC Oden Cooking Packet Revenue Market Share by Region (2018-2023)
- Table 43. APAC Oden Cooking Packet Sales by Type (2018-2023) & (Units)
- Table 44. APAC Oden Cooking Packet Sales by Application (2018-2023) & (Units)
- Table 45. Europe Oden Cooking Packet Sales by Country (2018-2023) & (Units)
- Table 46. Europe Oden Cooking Packet Sales Market Share by Country (2018-2023)
- Table 47. Europe Oden Cooking Packet Revenue by Country (2018-2023) & (\$ Millions)
- Table 48. Europe Oden Cooking Packet Revenue Market Share by Country (2018-2023)
- Table 49. Europe Oden Cooking Packet Sales by Type (2018-2023) & (Units)
- Table 50. Europe Oden Cooking Packet Sales by Application (2018-2023) & (Units)
- Table 51. Middle East & Africa Oden Cooking Packet Sales by Country (2018-2023) & (Units)
- Table 52. Middle East & Africa Oden Cooking Packet Sales Market Share by Country (2018-2023)
- Table 53. Middle East & Africa Oden Cooking Packet Revenue by Country (2018-2023) & (\$ Millions)



- Table 54. Middle East & Africa Oden Cooking Packet Revenue Market Share by Country (2018-2023)
- Table 55. Middle East & Africa Oden Cooking Packet Sales by Type (2018-2023) & (Units)
- Table 56. Middle East & Africa Oden Cooking Packet Sales by Application (2018-2023) & (Units)
- Table 57. Key Market Drivers & Growth Opportunities of Oden Cooking Packet
- Table 58. Key Market Challenges & Risks of Oden Cooking Packet
- Table 59. Key Industry Trends of Oden Cooking Packet
- Table 60. Oden Cooking Packet Raw Material
- Table 61. Key Suppliers of Raw Materials
- Table 62. Oden Cooking Packet Distributors List
- Table 63. Oden Cooking Packet Customer List
- Table 64. Global Oden Cooking Packet Sales Forecast by Region (2024-2029) & (Units)
- Table 65. Global Oden Cooking Packet Revenue Forecast by Region (2024-2029) & (\$ millions)
- Table 66. Americas Oden Cooking Packet Sales Forecast by Country (2024-2029) & (Units)
- Table 67. Americas Oden Cooking Packet Revenue Forecast by Country (2024-2029) & (\$ millions)
- Table 68. APAC Oden Cooking Packet Sales Forecast by Region (2024-2029) & (Units)
- Table 69. APAC Oden Cooking Packet Revenue Forecast by Region (2024-2029) & (\$ millions)
- Table 70. Europe Oden Cooking Packet Sales Forecast by Country (2024-2029) & (Units)
- Table 71. Europe Oden Cooking Packet Revenue Forecast by Country (2024-2029) & (\$ millions)
- Table 72. Middle East & Africa Oden Cooking Packet Sales Forecast by Country (2024-2029) & (Units)
- Table 73. Middle East & Africa Oden Cooking Packet Revenue Forecast by Country (2024-2029) & (\$ millions)
- Table 74. Global Oden Cooking Packet Sales Forecast by Type (2024-2029) & (Units)
- Table 75. Global Oden Cooking Packet Revenue Forecast by Type (2024-2029) & (\$ Millions)
- Table 76. Global Oden Cooking Packet Sales Forecast by Application (2024-2029) & (Units)
- Table 77. Global Oden Cooking Packet Revenue Forecast by Application (2024-2029) & (\$ Millions)
- Table 78. House Basic Information, Oden Cooking Packet Manufacturing Base, Sales



Area and Its Competitors

Table 79. House Oden Cooking Packet Product Portfolios and Specifications

Table 80. House Oden Cooking Packet Sales (Units), Revenue (\$ Million), Price

(US\$/Unit) and Gross Margin (2018-2023)

Table 81. House Main Business

Table 82. House Latest Developments

Table 83. Bear Coming Basic Information, Oden Cooking Packet Manufacturing Base,

Sales Area and Its Competitors

Table 84. Bear Coming Oden Cooking Packet Product Portfolios and Specifications

Table 85. Bear Coming Oden Cooking Packet Sales (Units), Revenue (\$ Million), Price

(US\$/Unit) and Gross Margin (2018-2023)

Table 86. Bear Coming Main Business

Table 87. Bear Coming Latest Developments

Table 88. S&B Basic Information, Oden Cooking Packet Manufacturing Base, Sales

Area and Its Competitors

Table 89. S&B Oden Cooking Packet Product Portfolios and Specifications

Table 90. S&B Oden Cooking Packet Sales (Units), Revenue (\$ Million), Price

(US\$/Unit) and Gross Margin (2018-2023)

Table 91. S&B Main Business

Table 92. S&B Latest Developments

Table 93. Sandao Basic Information, Oden Cooking Packet Manufacturing Base, Sales

Area and Its Competitors

Table 94. Sandao Oden Cooking Packet Product Portfolios and Specifications

Table 95. Sandao Oden Cooking Packet Sales (Units), Revenue (\$ Million), Price

(US\$/Unit) and Gross Margin (2018-2023)

Table 96. Sandao Main Business

Table 97. Sandao Latest Developments

Table 98. Wansanai Basic Information, Oden Cooking Packet Manufacturing Base,

Sales Area and Its Competitors

Table 99. Wansanai Oden Cooking Packet Product Portfolios and Specifications

Table 100. Wansanai Oden Cooking Packet Sales (Units), Revenue (\$ Million), Price

(US\$/Unit) and Gross Margin (2018-2023)

Table 101. Wansanai Main Business

Table 102. Wansanai Latest Developments

Table 103. Fresh Asia Basic Information, Oden Cooking Packet Manufacturing Base,

Sales Area and Its Competitors

Table 104. Fresh Asia Oden Cooking Packet Product Portfolios and Specifications

Table 105. Fresh Asia Oden Cooking Packet Sales (Units), Revenue (\$ Million), Price

(US\$/Unit) and Gross Margin (2018-2023)



Table 106. Fresh Asia Main Business

Table 107. Fresh Asia Latest Developments

Table 108. Weixianju Basic Information, Oden Cooking Packet Manufacturing Base,

Sales Area and Its Competitors

Table 109. Weixianju Oden Cooking Packet Product Portfolios and Specifications

Table 110. Weixianju Oden Cooking Packet Sales (Units), Revenue (\$ Million), Price

(US\$/Unit) and Gross Margin (2018-2023)

Table 111. Weixianju Main Business

Table 112. Weixianju Latest Developments

Table 113. Rishiji Basic Information, Oden Cooking Packet Manufacturing Base, Sales

Area and Its Competitors

Table 114. Rishiji Oden Cooking Packet Product Portfolios and Specifications

Table 115. Rishiji Oden Cooking Packet Sales (Units), Revenue (\$ Million), Price

(US\$/Unit) and Gross Margin (2018-2023)

Table 116. Rishiji Main Business

Table 117. Rishiji Latest Developments

Table 118. Qianhe Basic Information, Oden Cooking Packet Manufacturing Base, Sales

Area and Its Competitors

Table 119. Qianhe Oden Cooking Packet Product Portfolios and Specifications

Table 120. Qianhe Oden Cooking Packet Sales (Units), Revenue (\$ Million), Price

(US\$/Unit) and Gross Margin (2018-2023)

Table 121. Qianhe Main Business

Table 122. Qianhe Latest Developments

Table 123. Weizhisu Basic Information, Oden Cooking Packet Manufacturing Base,

Sales Area and Its Competitors

Table 124. Weizhisu Oden Cooking Packet Product Portfolios and Specifications

Table 125. Weizhisu Oden Cooking Packet Sales (Units), Revenue (\$ Million), Price

(US\$/Unit) and Gross Margin (2018-2023)

Table 126. Weizhisu Main Business

Table 127. Weizhisu Latest Developments



List Of Figures

LIST OF FIGURES

- Figure 1. Picture of Oden Cooking Packet
- Figure 2. Oden Cooking Packet Report Years Considered
- Figure 3. Research Objectives
- Figure 4. Research Methodology
- Figure 5. Research Process and Data Source
- Figure 6. Global Oden Cooking Packet Sales Growth Rate 2018-2029 (Units)
- Figure 7. Global Oden Cooking Packet Revenue Growth Rate 2018-2029 (\$ Millions)
- Figure 8. Oden Cooking Packet Sales by Region (2018, 2022 & 2029) & (\$ Millions)
- Figure 9. Product Picture of Oden Soup
- Figure 10. Product Picture of Oden Stew
- Figure 11. Global Oden Cooking Packet Sales Market Share by Type in 2022
- Figure 12. Global Oden Cooking Packet Revenue Market Share by Type (2018-2023)
- Figure 13. Oden Cooking Packet Consumed in Convenience Store
- Figure 14. Global Oden Cooking Packet Market: Convenience Store (2018-2023) & (Units)
- Figure 15. Oden Cooking Packet Consumed in Supermarket
- Figure 16. Global Oden Cooking Packet Market: Supermarket (2018-2023) & (Units)
- Figure 17. Oden Cooking Packet Consumed in Others
- Figure 18. Global Oden Cooking Packet Market: Others (2018-2023) & (Units)
- Figure 19. Global Oden Cooking Packet Sales Market Share by Application (2022)
- Figure 20. Global Oden Cooking Packet Revenue Market Share by Application in 2022
- Figure 21. Oden Cooking Packet Sales Market by Company in 2022 (Units)
- Figure 22. Global Oden Cooking Packet Sales Market Share by Company in 2022
- Figure 23. Oden Cooking Packet Revenue Market by Company in 2022 (\$ Million)
- Figure 24. Global Oden Cooking Packet Revenue Market Share by Company in 2022
- Figure 25. Global Oden Cooking Packet Sales Market Share by Geographic Region (2018-2023)
- Figure 26. Global Oden Cooking Packet Revenue Market Share by Geographic Region in 2022
- Figure 27. Americas Oden Cooking Packet Sales 2018-2023 (Units)
- Figure 28. Americas Oden Cooking Packet Revenue 2018-2023 (\$ Millions)
- Figure 29. APAC Oden Cooking Packet Sales 2018-2023 (Units)
- Figure 30. APAC Oden Cooking Packet Revenue 2018-2023 (\$ Millions)
- Figure 31. Europe Oden Cooking Packet Sales 2018-2023 (Units)
- Figure 32. Europe Oden Cooking Packet Revenue 2018-2023 (\$ Millions)



- Figure 33. Middle East & Africa Oden Cooking Packet Sales 2018-2023 (Units)
- Figure 34. Middle East & Africa Oden Cooking Packet Revenue 2018-2023 (\$ Millions)
- Figure 35. Americas Oden Cooking Packet Sales Market Share by Country in 2022
- Figure 36. Americas Oden Cooking Packet Revenue Market Share by Country in 2022
- Figure 37. Americas Oden Cooking Packet Sales Market Share by Type (2018-2023)
- Figure 38. Americas Oden Cooking Packet Sales Market Share by Application (2018-2023)
- Figure 39. United States Oden Cooking Packet Revenue Growth 2018-2023 (\$ Millions)
- Figure 40. Canada Oden Cooking Packet Revenue Growth 2018-2023 (\$ Millions)
- Figure 41. Mexico Oden Cooking Packet Revenue Growth 2018-2023 (\$ Millions)
- Figure 42. Brazil Oden Cooking Packet Revenue Growth 2018-2023 (\$ Millions)
- Figure 43. APAC Oden Cooking Packet Sales Market Share by Region in 2022
- Figure 44. APAC Oden Cooking Packet Revenue Market Share by Regions in 2022
- Figure 45. APAC Oden Cooking Packet Sales Market Share by Type (2018-2023)
- Figure 46. APAC Oden Cooking Packet Sales Market Share by Application (2018-2023)
- Figure 47. China Oden Cooking Packet Revenue Growth 2018-2023 (\$ Millions)
- Figure 48. Japan Oden Cooking Packet Revenue Growth 2018-2023 (\$ Millions)
- Figure 49. South Korea Oden Cooking Packet Revenue Growth 2018-2023 (\$ Millions)
- Figure 50. Southeast Asia Oden Cooking Packet Revenue Growth 2018-2023 (\$ Millions)
- Figure 51. India Oden Cooking Packet Revenue Growth 2018-2023 (\$ Millions)
- Figure 52. Australia Oden Cooking Packet Revenue Growth 2018-2023 (\$ Millions)
- Figure 53. China Taiwan Oden Cooking Packet Revenue Growth 2018-2023 (\$ Millions)
- Figure 54. Europe Oden Cooking Packet Sales Market Share by Country in 2022
- Figure 55. Europe Oden Cooking Packet Revenue Market Share by Country in 2022
- Figure 56. Europe Oden Cooking Packet Sales Market Share by Type (2018-2023)
- Figure 57. Europe Oden Cooking Packet Sales Market Share by Application (2018-2023)
- Figure 58. Germany Oden Cooking Packet Revenue Growth 2018-2023 (\$ Millions)
- Figure 59. France Oden Cooking Packet Revenue Growth 2018-2023 (\$ Millions)
- Figure 60. UK Oden Cooking Packet Revenue Growth 2018-2023 (\$ Millions)
- Figure 61. Italy Oden Cooking Packet Revenue Growth 2018-2023 (\$ Millions)
- Figure 62. Russia Oden Cooking Packet Revenue Growth 2018-2023 (\$ Millions)
- Figure 63. Middle East & Africa Oden Cooking Packet Sales Market Share by Country in 2022
- Figure 64. Middle East & Africa Oden Cooking Packet Revenue Market Share by Country in 2022
- Figure 65. Middle East & Africa Oden Cooking Packet Sales Market Share by Type (2018-2023)



- Figure 66. Middle East & Africa Oden Cooking Packet Sales Market Share by Application (2018-2023)
- Figure 67. Egypt Oden Cooking Packet Revenue Growth 2018-2023 (\$ Millions)
- Figure 68. South Africa Oden Cooking Packet Revenue Growth 2018-2023 (\$ Millions)
- Figure 69. Israel Oden Cooking Packet Revenue Growth 2018-2023 (\$ Millions)
- Figure 70. Turkey Oden Cooking Packet Revenue Growth 2018-2023 (\$ Millions)
- Figure 71. GCC Country Oden Cooking Packet Revenue Growth 2018-2023 (\$ Millions)
- Figure 72. Manufacturing Cost Structure Analysis of Oden Cooking Packet in 2022
- Figure 73. Manufacturing Process Analysis of Oden Cooking Packet
- Figure 74. Industry Chain Structure of Oden Cooking Packet
- Figure 75. Channels of Distribution
- Figure 76. Global Oden Cooking Packet Sales Market Forecast by Region (2024-2029)
- Figure 77. Global Oden Cooking Packet Revenue Market Share Forecast by Region (2024-2029)
- Figure 78. Global Oden Cooking Packet Sales Market Share Forecast by Type (2024-2029)
- Figure 79. Global Oden Cooking Packet Revenue Market Share Forecast by Type (2024-2029)
- Figure 80. Global Oden Cooking Packet Sales Market Share Forecast by Application (2024-2029)
- Figure 81. Global Oden Cooking Packet Revenue Market Share Forecast by Application (2024-2029)



I would like to order

Product name: Global Oden Cooking Packet Market Growth 2023-2029
Product link: https://marketpublishers.com/r/G724FE331A9AEN.html

Price: US\$ 3,660.00 (Single User License / Electronic Delivery)

If you want to order Corporate License or Hard Copy, please, contact our Customer

Service:

info@marketpublishers.com

Payment

To pay by Credit Card (Visa, MasterCard, American Express, PayPal), please, click button on product page https://marketpublishers.com/r/G724FE331A9AEN.html

To pay by Wire Transfer, please, fill in your contact details in the form below:

First name:	
Last name:	
Email:	
Company:	
Address:	
City:	
Zip code:	
Country:	
Tel:	
Fax:	
Your message:	
	**All fields are required
	Custumer signature

Please, note that by ordering from marketpublishers.com you are agreeing to our Terms & Conditions at https://marketpublishers.com/docs/terms.html

To place an order via fax simply print this form, fill in the information below and fax the completed form to +44 20 7900 3970