

Global Nursery Dressers Market Growth 2024-2030

https://marketpublishers.com/r/G3EDE227B79EN.html

Date: March 2024

Pages: 131

Price: US\$ 3,660.00 (Single User License)

ID: G3EDE227B79EN

Abstracts

The report requires updating with new data and is sent in 48 hours after order is placed.

According to our LPI (LP Information) latest study, the global Nursery Dressers market size was valued at US\$ million in 2023. With growing demand in downstream market, the Nursery Dressers is forecast to a readjusted size of US\$ million by 2030 with a CAGR of % during review period.

The research report highlights the growth potential of the global Nursery Dressers market. Nursery Dressers are expected to show stable growth in the future market. However, product differentiation, reducing costs, and supply chain optimization remain crucial for the widespread adoption of Nursery Dressers. Market players need to invest in research and development, forge strategic partnerships, and align their offerings with evolving consumer preferences to capitalize on the immense opportunities presented by the Nursery Dressers market.

Nursery Dressers are piece of furnitures that contains baby body care products, usually made of wood or non-polluting plastic.

Key Features:

The report on Nursery Dressers market reflects various aspects and provide valuable insights into the industry.

Market Size and Growth: The research report provide an overview of the current size and growth of the Nursery Dressers market. It may include historical data, market segmentation by Type (e.g., Particle Board, Plastic), and regional breakdowns.

Market Drivers and Challenges: The report can identify and analyse the factors driving



the growth of the Nursery Dressers market, such as government regulations, environmental concerns, technological advancements, and changing consumer preferences. It can also highlight the challenges faced by the industry, including infrastructure limitations, range anxiety, and high upfront costs.

Competitive Landscape: The research report provides analysis of the competitive landscape within the Nursery Dressers market. It includes profiles of key players, their market share, strategies, and product offerings. The report can also highlight emerging players and their potential impact on the market.

Technological Developments: The research report can delve into the latest technological developments in the Nursery Dressers industry. This include advancements in Nursery Dressers technology, Nursery Dressers new entrants, Nursery Dressers new investment, and other innovations that are shaping the future of Nursery Dressers.

Downstream Procumbent Preference: The report can shed light on customer procumbent behaviour and adoption trends in the Nursery Dressers market. It includes factors influencing customer ' purchasing decisions, preferences for Nursery Dressers product.

Government Policies and Incentives: The research report analyse the impact of government policies and incentives on the Nursery Dressers market. This may include an assessment of regulatory frameworks, subsidies, tax incentives, and other measures aimed at promoting Nursery Dressers market. The report also evaluates the effectiveness of these policies in driving market growth.

Environmental Impact and Sustainability: The research report assess the environmental impact and sustainability aspects of the Nursery Dressers market.

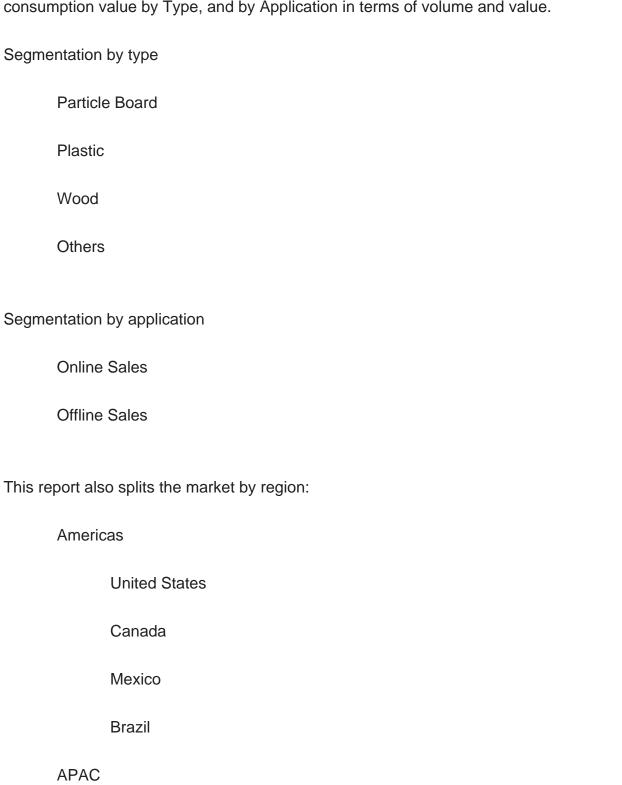
Market Forecasts and Future Outlook: Based on the analysis conducted, the research report provide market forecasts and outlook for the Nursery Dressers industry. This includes projections of market size, growth rates, regional trends, and predictions on technological advancements and policy developments.

Recommendations and Opportunities: The report conclude with recommendations for industry stakeholders, policymakers, and investors. It highlights potential opportunities for market players to capitalize on emerging trends, overcome challenges, and contribute to the growth and development of the Nursery Dressers market.

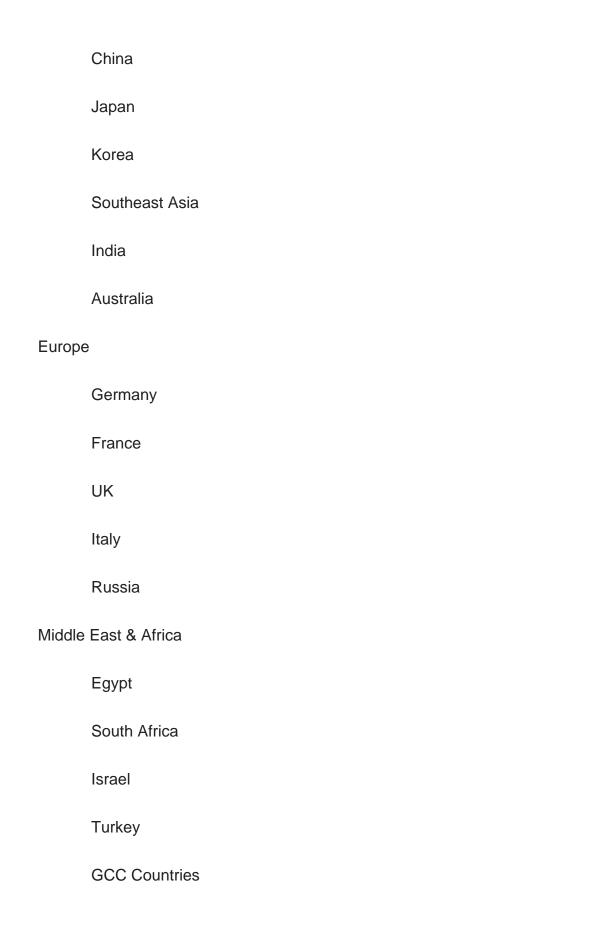


Market Segmentation:

Nursery Dressers market is split by Type and by Application. For the period 2019-2030, the growth among segments provides accurate calculations and forecasts for consumption value by Type, and by Application in terms of volume and value.

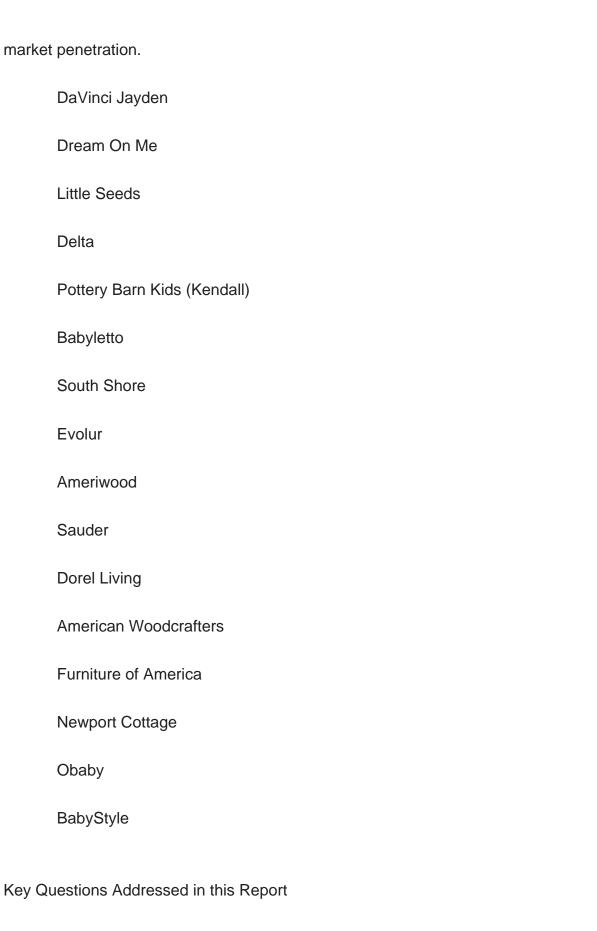






The below companies that are profiled have been selected based on inputs gathered from primary experts and analyzing the company's coverage, product portfolio, its





What is the 10-year outlook for the global Nursery Dressers market?



What factors are driving Nursery Dressers market growth, globally and by region?

Which technologies are poised for the fastest growth by market and region?

How do Nursery Dressers market opportunities vary by end market size?

How does Nursery Dressers break out type, application?



Contents

1 SCOPE OF THE REPORT

- 1.1 Market Introduction
- 1.2 Years Considered
- 1.3 Research Objectives
- 1.4 Market Research Methodology
- 1.5 Research Process and Data Source
- 1.6 Economic Indicators
- 1.7 Currency Considered
- 1.8 Market Estimation Caveats

2 EXECUTIVE SUMMARY

- 2.1 World Market Overview
 - 2.1.1 Global Nursery Dressers Annual Sales 2019-2030
- 2.1.2 World Current & Future Analysis for Nursery Dressers by Geographic Region, 2019, 2023 & 2030
- 2.1.3 World Current & Future Analysis for Nursery Dressers by Country/Region, 2019, 2023 & 2030
- 2.2 Nursery Dressers Segment by Type
 - 2.2.1 Particle Board
 - 2.2.2 Plastic
 - 2.2.3 Wood
 - 2.2.4 Others
- 2.3 Nursery Dressers Sales by Type
- 2.3.1 Global Nursery Dressers Sales Market Share by Type (2019-2024)
- 2.3.2 Global Nursery Dressers Revenue and Market Share by Type (2019-2024)
- 2.3.3 Global Nursery Dressers Sale Price by Type (2019-2024)
- 2.4 Nursery Dressers Segment by Application
 - 2.4.1 Online Sales
 - 2.4.2 Offline Sales
- 2.5 Nursery Dressers Sales by Application
- 2.5.1 Global Nursery Dressers Sale Market Share by Application (2019-2024)
- 2.5.2 Global Nursery Dressers Revenue and Market Share by Application (2019-2024)
- 2.5.3 Global Nursery Dressers Sale Price by Application (2019-2024)

3 GLOBAL NURSERY DRESSERS BY COMPANY



- 3.1 Global Nursery Dressers Breakdown Data by Company
 - 3.1.1 Global Nursery Dressers Annual Sales by Company (2019-2024)
 - 3.1.2 Global Nursery Dressers Sales Market Share by Company (2019-2024)
- 3.2 Global Nursery Dressers Annual Revenue by Company (2019-2024)
 - 3.2.1 Global Nursery Dressers Revenue by Company (2019-2024)
- 3.2.2 Global Nursery Dressers Revenue Market Share by Company (2019-2024)
- 3.3 Global Nursery Dressers Sale Price by Company
- 3.4 Key Manufacturers Nursery Dressers Producing Area Distribution, Sales Area, Product Type
 - 3.4.1 Key Manufacturers Nursery Dressers Product Location Distribution
 - 3.4.2 Players Nursery Dressers Products Offered
- 3.5 Market Concentration Rate Analysis
 - 3.5.1 Competition Landscape Analysis
 - 3.5.2 Concentration Ratio (CR3, CR5 and CR10) & (2019-2024)
- 3.6 New Products and Potential Entrants
- 3.7 Mergers & Acquisitions, Expansion

4 WORLD HISTORIC REVIEW FOR NURSERY DRESSERS BY GEOGRAPHIC REGION

- 4.1 World Historic Nursery Dressers Market Size by Geographic Region (2019-2024)
- 4.1.1 Global Nursery Dressers Annual Sales by Geographic Region (2019-2024)
- 4.1.2 Global Nursery Dressers Annual Revenue by Geographic Region (2019-2024)
- 4.2 World Historic Nursery Dressers Market Size by Country/Region (2019-2024)
 - 4.2.1 Global Nursery Dressers Annual Sales by Country/Region (2019-2024)
 - 4.2.2 Global Nursery Dressers Annual Revenue by Country/Region (2019-2024)
- 4.3 Americas Nursery Dressers Sales Growth
- 4.4 APAC Nursery Dressers Sales Growth
- 4.5 Europe Nursery Dressers Sales Growth
- 4.6 Middle East & Africa Nursery Dressers Sales Growth

5 AMERICAS

- 5.1 Americas Nursery Dressers Sales by Country
 - 5.1.1 Americas Nursery Dressers Sales by Country (2019-2024)
 - 5.1.2 Americas Nursery Dressers Revenue by Country (2019-2024)
- 5.2 Americas Nursery Dressers Sales by Type
- 5.3 Americas Nursery Dressers Sales by Application



- 5.4 United States
- 5.5 Canada
- 5.6 Mexico
- 5.7 Brazil

6 APAC

- 6.1 APAC Nursery Dressers Sales by Region
 - 6.1.1 APAC Nursery Dressers Sales by Region (2019-2024)
 - 6.1.2 APAC Nursery Dressers Revenue by Region (2019-2024)
- 6.2 APAC Nursery Dressers Sales by Type
- 6.3 APAC Nursery Dressers Sales by Application
- 6.4 China
- 6.5 Japan
- 6.6 South Korea
- 6.7 Southeast Asia
- 6.8 India
- 6.9 Australia
- 6.10 China Taiwan

7 EUROPE

- 7.1 Europe Nursery Dressers by Country
 - 7.1.1 Europe Nursery Dressers Sales by Country (2019-2024)
 - 7.1.2 Europe Nursery Dressers Revenue by Country (2019-2024)
- 7.2 Europe Nursery Dressers Sales by Type
- 7.3 Europe Nursery Dressers Sales by Application
- 7.4 Germany
- 7.5 France
- 7.6 UK
- 7.7 Italy
- 7.8 Russia

8 MIDDLE EAST & AFRICA

- 8.1 Middle East & Africa Nursery Dressers by Country
 - 8.1.1 Middle East & Africa Nursery Dressers Sales by Country (2019-2024)
 - 8.1.2 Middle East & Africa Nursery Dressers Revenue by Country (2019-2024)
- 8.2 Middle East & Africa Nursery Dressers Sales by Type



- 8.3 Middle East & Africa Nursery Dressers Sales by Application
- 8.4 Egypt
- 8.5 South Africa
- 8.6 Israel
- 8.7 Turkey
- 8.8 GCC Countries

9 MARKET DRIVERS, CHALLENGES AND TRENDS

- 9.1 Market Drivers & Growth Opportunities
- 9.2 Market Challenges & Risks
- 9.3 Industry Trends

10 MANUFACTURING COST STRUCTURE ANALYSIS

- 10.1 Raw Material and Suppliers
- 10.2 Manufacturing Cost Structure Analysis of Nursery Dressers
- 10.3 Manufacturing Process Analysis of Nursery Dressers
- 10.4 Industry Chain Structure of Nursery Dressers

11 MARKETING, DISTRIBUTORS AND CUSTOMER

- 11.1 Sales Channel
 - 11.1.1 Direct Channels
 - 11.1.2 Indirect Channels
- 11.2 Nursery Dressers Distributors
- 11.3 Nursery Dressers Customer

12 WORLD FORECAST REVIEW FOR NURSERY DRESSERS BY GEOGRAPHIC REGION

- 12.1 Global Nursery Dressers Market Size Forecast by Region
 - 12.1.1 Global Nursery Dressers Forecast by Region (2025-2030)
 - 12.1.2 Global Nursery Dressers Annual Revenue Forecast by Region (2025-2030)
- 12.2 Americas Forecast by Country
- 12.3 APAC Forecast by Region
- 12.4 Europe Forecast by Country
- 12.5 Middle East & Africa Forecast by Country
- 12.6 Global Nursery Dressers Forecast by Type



12.7 Global Nursery Dressers Forecast by Application

13 KEY PLAYERS ANALYSIS

- 13.1 DaVinci Jayden
- 13.1.1 DaVinci Jayden Company Information
- 13.1.2 DaVinci Jayden Nursery Dressers Product Portfolios and Specifications
- 13.1.3 DaVinci Jayden Nursery Dressers Sales, Revenue, Price and Gross Margin (2019-2024)
 - 13.1.4 DaVinci Jayden Main Business Overview
- 13.1.5 DaVinci Jayden Latest Developments
- 13.2 Dream On Me
 - 13.2.1 Dream On Me Company Information
 - 13.2.2 Dream On Me Nursery Dressers Product Portfolios and Specifications
- 13.2.3 Dream On Me Nursery Dressers Sales, Revenue, Price and Gross Margin (2019-2024)
 - 13.2.4 Dream On Me Main Business Overview
 - 13.2.5 Dream On Me Latest Developments
- 13.3 Little Seeds
 - 13.3.1 Little Seeds Company Information
 - 13.3.2 Little Seeds Nursery Dressers Product Portfolios and Specifications
- 13.3.3 Little Seeds Nursery Dressers Sales, Revenue, Price and Gross Margin (2019-2024)
 - 13.3.4 Little Seeds Main Business Overview
 - 13.3.5 Little Seeds Latest Developments
- 13.4 Delta
 - 13.4.1 Delta Company Information
 - 13.4.2 Delta Nursery Dressers Product Portfolios and Specifications
 - 13.4.3 Delta Nursery Dressers Sales, Revenue, Price and Gross Margin (2019-2024)
 - 13.4.4 Delta Main Business Overview
 - 13.4.5 Delta Latest Developments
- 13.5 Pottery Barn Kids (Kendall)
 - 13.5.1 Pottery Barn Kids (Kendall) Company Information
- 13.5.2 Pottery Barn Kids (Kendall) Nursery Dressers Product Portfolios and Specifications
- 13.5.3 Pottery Barn Kids (Kendall) Nursery Dressers Sales, Revenue, Price and Gross Margin (2019-2024)
 - 13.5.4 Pottery Barn Kids (Kendall) Main Business Overview
 - 13.5.5 Pottery Barn Kids (Kendall) Latest Developments



- 13.6 Babyletto
 - 13.6.1 Babyletto Company Information
 - 13.6.2 Babyletto Nursery Dressers Product Portfolios and Specifications
- 13.6.3 Babyletto Nursery Dressers Sales, Revenue, Price and Gross Margin (2019-2024)
 - 13.6.4 Babyletto Main Business Overview
 - 13.6.5 Babyletto Latest Developments
- 13.7 South Shore
 - 13.7.1 South Shore Company Information
 - 13.7.2 South Shore Nursery Dressers Product Portfolios and Specifications
- 13.7.3 South Shore Nursery Dressers Sales, Revenue, Price and Gross Margin (2019-2024)
 - 13.7.4 South Shore Main Business Overview
 - 13.7.5 South Shore Latest Developments
- 13.8 Evolur
 - 13.8.1 Evolur Company Information
 - 13.8.2 Evolur Nursery Dressers Product Portfolios and Specifications
 - 13.8.3 Evolur Nursery Dressers Sales, Revenue, Price and Gross Margin (2019-2024)
 - 13.8.4 Evolur Main Business Overview
 - 13.8.5 Evolur Latest Developments
- 13.9 Ameriwood
 - 13.9.1 Ameriwood Company Information
 - 13.9.2 Ameriwood Nursery Dressers Product Portfolios and Specifications
- 13.9.3 Ameriwood Nursery Dressers Sales, Revenue, Price and Gross Margin (2019-2024)
 - 13.9.4 Ameriwood Main Business Overview
 - 13.9.5 Ameriwood Latest Developments
- 13.10 Sauder
 - 13.10.1 Sauder Company Information
 - 13.10.2 Sauder Nursery Dressers Product Portfolios and Specifications
- 13.10.3 Sauder Nursery Dressers Sales, Revenue, Price and Gross Margin (2019-2024)
 - 13.10.4 Sauder Main Business Overview
 - 13.10.5 Sauder Latest Developments
- 13.11 Dorel Living
 - 13.11.1 Dorel Living Company Information
 - 13.11.2 Dorel Living Nursery Dressers Product Portfolios and Specifications
- 13.11.3 Dorel Living Nursery Dressers Sales, Revenue, Price and Gross Margin (2019-2024)



- 13.11.4 Dorel Living Main Business Overview
- 13.11.5 Dorel Living Latest Developments
- 13.12 American Woodcrafters
 - 13.12.1 American Woodcrafters Company Information
- 13.12.2 American Woodcrafters Nursery Dressers Product Portfolios and Specifications
- 13.12.3 American Woodcrafters Nursery Dressers Sales, Revenue, Price and Gross Margin (2019-2024)
 - 13.12.4 American Woodcrafters Main Business Overview
 - 13.12.5 American Woodcrafters Latest Developments
- 13.13 Furniture of America
 - 13.13.1 Furniture of America Company Information
 - 13.13.2 Furniture of America Nursery Dressers Product Portfolios and Specifications
- 13.13.3 Furniture of America Nursery Dressers Sales, Revenue, Price and Gross Margin (2019-2024)
 - 13.13.4 Furniture of America Main Business Overview
 - 13.13.5 Furniture of America Latest Developments
- 13.14 Newport Cottage
 - 13.14.1 Newport Cottage Company Information
 - 13.14.2 Newport Cottage Nursery Dressers Product Portfolios and Specifications
- 13.14.3 Newport Cottage Nursery Dressers Sales, Revenue, Price and Gross Margin (2019-2024)
 - 13.14.4 Newport Cottage Main Business Overview
 - 13.14.5 Newport Cottage Latest Developments
- 13.15 Obaby
 - 13.15.1 Obaby Company Information
 - 13.15.2 Obaby Nursery Dressers Product Portfolios and Specifications
- 13.15.3 Obaby Nursery Dressers Sales, Revenue, Price and Gross Margin (2019-2024)
 - 13.15.4 Obaby Main Business Overview
 - 13.15.5 Obaby Latest Developments
- 13.16 BabyStyle
 - 13.16.1 BabyStyle Company Information
 - 13.16.2 BabyStyle Nursery Dressers Product Portfolios and Specifications
- 13.16.3 BabyStyle Nursery Dressers Sales, Revenue, Price and Gross Margin (2019-2024)
 - 13.16.4 BabyStyle Main Business Overview
 - 13.16.5 BabyStyle Latest Developments



14 RESEARCH FINDINGS AND CONCLUSION



List Of Tables

LIST OF TABLES

- Table 1. Nursery Dressers Annual Sales CAGR by Geographic Region (2019, 2023 &
- 2030) & (\$ millions)
- Table 2. Nursery Dressers Annual Sales CAGR by Country/Region (2019, 2023 & 2030)
- & (\$ millions)
- Table 3. Major Players of Particle Board
- Table 4. Major Players of Plastic
- Table 5. Major Players of Wood
- Table 6. Major Players of Others
- Table 7. Global Nursery Dressers Sales by Type (2019-2024) & (K Units)
- Table 8. Global Nursery Dressers Sales Market Share by Type (2019-2024)
- Table 9. Global Nursery Dressers Revenue by Type (2019-2024) & (\$ million)
- Table 10. Global Nursery Dressers Revenue Market Share by Type (2019-2024)
- Table 11. Global Nursery Dressers Sale Price by Type (2019-2024) & (USD/Unit)
- Table 12. Global Nursery Dressers Sales by Application (2019-2024) & (K Units)
- Table 13. Global Nursery Dressers Sales Market Share by Application (2019-2024)
- Table 14. Global Nursery Dressers Revenue by Application (2019-2024)
- Table 15. Global Nursery Dressers Revenue Market Share by Application (2019-2024)
- Table 16. Global Nursery Dressers Sale Price by Application (2019-2024) & (USD/Unit)
- Table 17. Global Nursery Dressers Sales by Company (2019-2024) & (K Units)
- Table 18. Global Nursery Dressers Sales Market Share by Company (2019-2024)
- Table 19. Global Nursery Dressers Revenue by Company (2019-2024) (\$ Millions)
- Table 20. Global Nursery Dressers Revenue Market Share by Company (2019-2024)
- Table 21. Global Nursery Dressers Sale Price by Company (2019-2024) & (USD/Unit)
- Table 22. Key Manufacturers Nursery Dressers Producing Area Distribution and Sales Area
- Table 23. Players Nursery Dressers Products Offered
- Table 24. Nursery Dressers Concentration Ratio (CR3, CR5 and CR10) & (2019-2024)
- Table 25. New Products and Potential Entrants
- Table 26. Mergers & Acquisitions, Expansion
- Table 27. Global Nursery Dressers Sales by Geographic Region (2019-2024) & (K Units)
- Table 28. Global Nursery Dressers Sales Market Share Geographic Region (2019-2024)
- Table 29. Global Nursery Dressers Revenue by Geographic Region (2019-2024) & (\$ millions)



- Table 30. Global Nursery Dressers Revenue Market Share by Geographic Region (2019-2024)
- Table 31. Global Nursery Dressers Sales by Country/Region (2019-2024) & (K Units)
- Table 32. Global Nursery Dressers Sales Market Share by Country/Region (2019-2024)
- Table 33. Global Nursery Dressers Revenue by Country/Region (2019-2024) & (\$ millions)
- Table 34. Global Nursery Dressers Revenue Market Share by Country/Region (2019-2024)
- Table 35. Americas Nursery Dressers Sales by Country (2019-2024) & (K Units)
- Table 36. Americas Nursery Dressers Sales Market Share by Country (2019-2024)
- Table 37. Americas Nursery Dressers Revenue by Country (2019-2024) & (\$ Millions)
- Table 38. Americas Nursery Dressers Revenue Market Share by Country (2019-2024)
- Table 39. Americas Nursery Dressers Sales by Type (2019-2024) & (K Units)
- Table 40. Americas Nursery Dressers Sales by Application (2019-2024) & (K Units)
- Table 41. APAC Nursery Dressers Sales by Region (2019-2024) & (K Units)
- Table 42. APAC Nursery Dressers Sales Market Share by Region (2019-2024)
- Table 43. APAC Nursery Dressers Revenue by Region (2019-2024) & (\$ Millions)
- Table 44. APAC Nursery Dressers Revenue Market Share by Region (2019-2024)
- Table 45. APAC Nursery Dressers Sales by Type (2019-2024) & (K Units)
- Table 46. APAC Nursery Dressers Sales by Application (2019-2024) & (K Units)
- Table 47. Europe Nursery Dressers Sales by Country (2019-2024) & (K Units)
- Table 48. Europe Nursery Dressers Sales Market Share by Country (2019-2024)
- Table 49. Europe Nursery Dressers Revenue by Country (2019-2024) & (\$ Millions)
- Table 50. Europe Nursery Dressers Revenue Market Share by Country (2019-2024)
- Table 51. Europe Nursery Dressers Sales by Type (2019-2024) & (K Units)
- Table 52. Europe Nursery Dressers Sales by Application (2019-2024) & (K Units)
- Table 53. Middle East & Africa Nursery Dressers Sales by Country (2019-2024) & (K Units)
- Table 54. Middle East & Africa Nursery Dressers Sales Market Share by Country (2019-2024)
- Table 55. Middle East & Africa Nursery Dressers Revenue by Country (2019-2024) & (\$ Millions)
- Table 56. Middle East & Africa Nursery Dressers Revenue Market Share by Country (2019-2024)
- Table 57. Middle East & Africa Nursery Dressers Sales by Type (2019-2024) & (K Units)
- Table 58. Middle East & Africa Nursery Dressers Sales by Application (2019-2024) & (K Units)
- Table 59. Key Market Drivers & Growth Opportunities of Nursery Dressers
- Table 60. Key Market Challenges & Risks of Nursery Dressers



- Table 61. Key Industry Trends of Nursery Dressers
- Table 62. Nursery Dressers Raw Material
- Table 63. Key Suppliers of Raw Materials
- Table 64. Nursery Dressers Distributors List
- Table 65. Nursery Dressers Customer List
- Table 66. Global Nursery Dressers Sales Forecast by Region (2025-2030) & (K Units)
- Table 67. Global Nursery Dressers Revenue Forecast by Region (2025-2030) & (\$ millions)
- Table 68. Americas Nursery Dressers Sales Forecast by Country (2025-2030) & (K Units)
- Table 69. Americas Nursery Dressers Revenue Forecast by Country (2025-2030) & (\$ millions)
- Table 70. APAC Nursery Dressers Sales Forecast by Region (2025-2030) & (K Units)
- Table 71. APAC Nursery Dressers Revenue Forecast by Region (2025-2030) & (\$ millions)
- Table 72. Europe Nursery Dressers Sales Forecast by Country (2025-2030) & (K Units)
- Table 73. Europe Nursery Dressers Revenue Forecast by Country (2025-2030) & (\$ millions)
- Table 74. Middle East & Africa Nursery Dressers Sales Forecast by Country (2025-2030) & (K Units)
- Table 75. Middle East & Africa Nursery Dressers Revenue Forecast by Country (2025-2030) & (\$ millions)
- Table 76. Global Nursery Dressers Sales Forecast by Type (2025-2030) & (K Units)
- Table 77. Global Nursery Dressers Revenue Forecast by Type (2025-2030) & (\$ Millions)
- Table 78. Global Nursery Dressers Sales Forecast by Application (2025-2030) & (K Units)
- Table 79. Global Nursery Dressers Revenue Forecast by Application (2025-2030) & (\$ Millions)
- Table 80. DaVinci Jayden Basic Information, Nursery Dressers Manufacturing Base, Sales Area and Its Competitors
- Table 81. DaVinci Jayden Nursery Dressers Product Portfolios and Specifications
- Table 82. DaVinci Jayden Nursery Dressers Sales (K Units), Revenue (\$ Million), Price (USD/Unit) and Gross Margin (2019-2024)
- Table 83. DaVinci Jayden Main Business
- Table 84. DaVinci Jayden Latest Developments
- Table 85. Dream On Me Basic Information, Nursery Dressers Manufacturing Base,
- Sales Area and Its Competitors
- Table 86. Dream On Me Nursery Dressers Product Portfolios and Specifications



Table 87. Dream On Me Nursery Dressers Sales (K Units), Revenue (\$ Million), Price (USD/Unit) and Gross Margin (2019-2024)

Table 88. Dream On Me Main Business

Table 89. Dream On Me Latest Developments

Table 90. Little Seeds Basic Information, Nursery Dressers Manufacturing Base, Sales Area and Its Competitors

Table 91. Little Seeds Nursery Dressers Product Portfolios and Specifications

Table 92. Little Seeds Nursery Dressers Sales (K Units), Revenue (\$ Million), Price (USD/Unit) and Gross Margin (2019-2024)

Table 93. Little Seeds Main Business

Table 94. Little Seeds Latest Developments

Table 95. Delta Basic Information, Nursery Dressers Manufacturing Base, Sales Area and Its Competitors

Table 96. Delta Nursery Dressers Product Portfolios and Specifications

Table 97. Delta Nursery Dressers Sales (K Units), Revenue (\$ Million), Price (USD/Unit) and Gross Margin (2019-2024)

Table 98. Delta Main Business

Table 99. Delta Latest Developments

Table 100. Pottery Barn Kids (Kendall) Basic Information, Nursery Dressers

Manufacturing Base, Sales Area and Its Competitors

Table 101. Pottery Barn Kids (Kendall) Nursery Dressers Product Portfolios and Specifications

Table 102. Pottery Barn Kids (Kendall) Nursery Dressers Sales (K Units), Revenue (\$ Million), Price (USD/Unit) and Gross Margin (2019-2024)

Table 103. Pottery Barn Kids (Kendall) Main Business

Table 104. Pottery Barn Kids (Kendall) Latest Developments

Table 105. Babyletto Basic Information, Nursery Dressers Manufacturing Base, Sales Area and Its Competitors

Table 106. Babyletto Nursery Dressers Product Portfolios and Specifications

Table 107. Babyletto Nursery Dressers Sales (K Units), Revenue (\$ Million), Price (USD/Unit) and Gross Margin (2019-2024)

Table 108. Babyletto Main Business

Table 109. Babyletto Latest Developments

Table 110. South Shore Basic Information, Nursery Dressers Manufacturing Base,

Sales Area and Its Competitors

Table 111. South Shore Nursery Dressers Product Portfolios and Specifications

Table 112. South Shore Nursery Dressers Sales (K Units), Revenue (\$ Million), Price

(USD/Unit) and Gross Margin (2019-2024)

Table 113. South Shore Main Business



Table 114. South Shore Latest Developments

Table 115. Evolur Basic Information, Nursery Dressers Manufacturing Base, Sales Area and Its Competitors

Table 116. Evolur Nursery Dressers Product Portfolios and Specifications

Table 117. Evolur Nursery Dressers Sales (K Units), Revenue (\$ Million), Price

(USD/Unit) and Gross Margin (2019-2024)

Table 118. Evolur Main Business

Table 119. Evolur Latest Developments

Table 120. Ameriwood Basic Information, Nursery Dressers Manufacturing Base, Sales Area and Its Competitors

Table 121. Ameriwood Nursery Dressers Product Portfolios and Specifications

Table 122. Ameriwood Nursery Dressers Sales (K Units), Revenue (\$ Million), Price

(USD/Unit) and Gross Margin (2019-2024)

Table 123. Ameriwood Main Business

Table 124. Ameriwood Latest Developments

Table 125. Sauder Basic Information, Nursery Dressers Manufacturing Base, Sales Area and Its Competitors

Table 126. Sauder Nursery Dressers Product Portfolios and Specifications

Table 127. Sauder Nursery Dressers Sales (K Units), Revenue (\$ Million), Price

(USD/Unit) and Gross Margin (2019-2024)

Table 128. Sauder Main Business

Table 129. Sauder Latest Developments

Table 130. Dorel Living Basic Information, Nursery Dressers Manufacturing Base, Sales Area and Its Competitors

Table 131. Dorel Living Nursery Dressers Product Portfolios and Specifications

Table 132. Dorel Living Nursery Dressers Sales (K Units), Revenue (\$ Million), Price

(USD/Unit) and Gross Margin (2019-2024)

Table 133. Dorel Living Main Business

Table 134. Dorel Living Latest Developments

Table 135. American Woodcrafters Basic Information, Nursery Dressers Manufacturing

Base, Sales Area and Its Competitors

Table 136. American Woodcrafters Nursery Dressers Product Portfolios and

Specifications

Table 137. American Woodcrafters Nursery Dressers Sales (K Units), Revenue (\$

Million), Price (USD/Unit) and Gross Margin (2019-2024)

Table 138. American Woodcrafters Main Business

Table 139. American Woodcrafters Latest Developments

Table 140. Furniture of America Basic Information, Nursery Dressers Manufacturing

Base, Sales Area and Its Competitors



Table 141. Furniture of America Nursery Dressers Product Portfolios and Specifications

Table 142. Furniture of America Nursery Dressers Sales (K Units), Revenue (\$ Million),

Price (USD/Unit) and Gross Margin (2019-2024)

Table 143. Furniture of America Main Business

Table 144. Furniture of America Latest Developments

Table 145. Newport Cottage Basic Information, Nursery Dressers Manufacturing Base,

Sales Area and Its Competitors

Table 146. Newport Cottage Nursery Dressers Product Portfolios and Specifications

Table 147. Newport Cottage Nursery Dressers Sales (K Units), Revenue (\$ Million),

Price (USD/Unit) and Gross Margin (2019-2024)

Table 148. Newport Cottage Main Business

Table 149. Newport Cottage Latest Developments

Table 150. Obaby Basic Information, Nursery Dressers Manufacturing Base, Sales Area and Its Competitors

Table 151. Obaby Nursery Dressers Product Portfolios and Specifications

Table 152. Obaby Nursery Dressers Sales (K Units), Revenue (\$ Million), Price

(USD/Unit) and Gross Margin (2019-2024)

Table 153. Obaby Main Business

Table 154. Obaby Latest Developments

Table 155. BabyStyle Basic Information, Nursery Dressers Manufacturing Base, Sales

Area and Its Competitors

Table 156. BabyStyle Nursery Dressers Product Portfolios and Specifications

Table 157. BabyStyle Nursery Dressers Sales (K Units), Revenue (\$ Million), Price

(USD/Unit) and Gross Margin (2019-2024)

Table 158. BabyStyle Main Business

Table 159. BabyStyle Latest Developments



List Of Figures

LIST OF FIGURES

- Figure 1. Picture of Nursery Dressers
- Figure 2. Nursery Dressers Report Years Considered
- Figure 3. Research Objectives
- Figure 4. Research Methodology
- Figure 5. Research Process and Data Source
- Figure 6. Global Nursery Dressers Sales Growth Rate 2019-2030 (K Units)
- Figure 7. Global Nursery Dressers Revenue Growth Rate 2019-2030 (\$ Millions)
- Figure 8. Nursery Dressers Sales by Region (2019, 2023 & 2030) & (\$ Millions)
- Figure 9. Product Picture of Particle Board
- Figure 10. Product Picture of Plastic
- Figure 11. Product Picture of Wood
- Figure 12. Product Picture of Others
- Figure 13. Global Nursery Dressers Sales Market Share by Type in 2023
- Figure 14. Global Nursery Dressers Revenue Market Share by Type (2019-2024)
- Figure 15. Nursery Dressers Consumed in Online Sales
- Figure 16. Global Nursery Dressers Market: Online Sales (2019-2024) & (K Units)
- Figure 17. Nursery Dressers Consumed in Offline Sales
- Figure 18. Global Nursery Dressers Market: Offline Sales (2019-2024) & (K Units)
- Figure 19. Global Nursery Dressers Sales Market Share by Application (2023)
- Figure 20. Global Nursery Dressers Revenue Market Share by Application in 2023
- Figure 21. Nursery Dressers Sales Market by Company in 2023 (K Units)
- Figure 22. Global Nursery Dressers Sales Market Share by Company in 2023
- Figure 23. Nursery Dressers Revenue Market by Company in 2023 (\$ Million)
- Figure 24. Global Nursery Dressers Revenue Market Share by Company in 2023
- Figure 25. Global Nursery Dressers Sales Market Share by Geographic Region (2019-2024)
- Figure 26. Global Nursery Dressers Revenue Market Share by Geographic Region in 2023
- Figure 27. Americas Nursery Dressers Sales 2019-2024 (K Units)
- Figure 28. Americas Nursery Dressers Revenue 2019-2024 (\$ Millions)
- Figure 29. APAC Nursery Dressers Sales 2019-2024 (K Units)
- Figure 30. APAC Nursery Dressers Revenue 2019-2024 (\$ Millions)
- Figure 31. Europe Nursery Dressers Sales 2019-2024 (K Units)
- Figure 32. Europe Nursery Dressers Revenue 2019-2024 (\$ Millions)
- Figure 33. Middle East & Africa Nursery Dressers Sales 2019-2024 (K Units)



- Figure 34. Middle East & Africa Nursery Dressers Revenue 2019-2024 (\$ Millions)
- Figure 35. Americas Nursery Dressers Sales Market Share by Country in 2023
- Figure 36. Americas Nursery Dressers Revenue Market Share by Country in 2023
- Figure 37. Americas Nursery Dressers Sales Market Share by Type (2019-2024)
- Figure 38. Americas Nursery Dressers Sales Market Share by Application (2019-2024)
- Figure 39. United States Nursery Dressers Revenue Growth 2019-2024 (\$ Millions)
- Figure 40. Canada Nursery Dressers Revenue Growth 2019-2024 (\$ Millions)
- Figure 41. Mexico Nursery Dressers Revenue Growth 2019-2024 (\$ Millions)
- Figure 42. Brazil Nursery Dressers Revenue Growth 2019-2024 (\$ Millions)
- Figure 43. APAC Nursery Dressers Sales Market Share by Region in 2023
- Figure 44. APAC Nursery Dressers Revenue Market Share by Regions in 2023
- Figure 45. APAC Nursery Dressers Sales Market Share by Type (2019-2024)
- Figure 46. APAC Nursery Dressers Sales Market Share by Application (2019-2024)
- Figure 47. China Nursery Dressers Revenue Growth 2019-2024 (\$ Millions)
- Figure 48. Japan Nursery Dressers Revenue Growth 2019-2024 (\$ Millions)
- Figure 49. South Korea Nursery Dressers Revenue Growth 2019-2024 (\$ Millions)
- Figure 50. Southeast Asia Nursery Dressers Revenue Growth 2019-2024 (\$ Millions)
- Figure 51. India Nursery Dressers Revenue Growth 2019-2024 (\$ Millions)
- Figure 52. Australia Nursery Dressers Revenue Growth 2019-2024 (\$ Millions)
- Figure 53. China Taiwan Nursery Dressers Revenue Growth 2019-2024 (\$ Millions)
- Figure 54. Europe Nursery Dressers Sales Market Share by Country in 2023
- Figure 55. Europe Nursery Dressers Revenue Market Share by Country in 2023
- Figure 56. Europe Nursery Dressers Sales Market Share by Type (2019-2024)
- Figure 57. Europe Nursery Dressers Sales Market Share by Application (2019-2024)
- Figure 58. Germany Nursery Dressers Revenue Growth 2019-2024 (\$ Millions)
- Figure 59. France Nursery Dressers Revenue Growth 2019-2024 (\$ Millions)
- Figure 60. UK Nursery Dressers Revenue Growth 2019-2024 (\$ Millions)
- Figure 61. Italy Nursery Dressers Revenue Growth 2019-2024 (\$ Millions)
- Figure 62. Russia Nursery Dressers Revenue Growth 2019-2024 (\$ Millions)
- Figure 63. Middle East & Africa Nursery Dressers Sales Market Share by Country in 2023
- Figure 64. Middle East & Africa Nursery Dressers Revenue Market Share by Country in 2023
- Figure 65. Middle East & Africa Nursery Dressers Sales Market Share by Type (2019-2024)
- Figure 66. Middle East & Africa Nursery Dressers Sales Market Share by Application (2019-2024)
- Figure 67. Egypt Nursery Dressers Revenue Growth 2019-2024 (\$ Millions)
- Figure 68. South Africa Nursery Dressers Revenue Growth 2019-2024 (\$ Millions)



- Figure 69. Israel Nursery Dressers Revenue Growth 2019-2024 (\$ Millions)
- Figure 70. Turkey Nursery Dressers Revenue Growth 2019-2024 (\$ Millions)
- Figure 71. GCC Country Nursery Dressers Revenue Growth 2019-2024 (\$ Millions)
- Figure 72. Manufacturing Cost Structure Analysis of Nursery Dressers in 2023
- Figure 73. Manufacturing Process Analysis of Nursery Dressers
- Figure 74. Industry Chain Structure of Nursery Dressers
- Figure 75. Channels of Distribution
- Figure 76. Global Nursery Dressers Sales Market Forecast by Region (2025-2030)
- Figure 77. Global Nursery Dressers Revenue Market Share Forecast by Region (2025-2030)
- Figure 78. Global Nursery Dressers Sales Market Share Forecast by Type (2025-2030)
- Figure 79. Global Nursery Dressers Revenue Market Share Forecast by Type (2025-2030)
- Figure 80. Global Nursery Dressers Sales Market Share Forecast by Application (2025-2030)
- Figure 81. Global Nursery Dressers Revenue Market Share Forecast by Application (2025-2030)



I would like to order

Product name: Global Nursery Dressers Market Growth 2024-2030

Product link: https://marketpublishers.com/r/G3EDE227B79EN.html

Price: US\$ 3,660.00 (Single User License / Electronic Delivery)

If you want to order Corporate License or Hard Copy, please, contact our Customer

Service:

info@marketpublishers.com

Payment

To pay by Credit Card (Visa, MasterCard, American Express, PayPal), please, click button on product page https://marketpublishers.com/r/G3EDE227B79EN.html

To pay by Wire Transfer, please, fill in your contact details in the form below:

First name:		
Last name:		
Email:		
Company:		
Address:		
City:		
Zip code:		
Country:		
Tel:		
Fax:		
Your message:		
	**All fields are required	
	Custumer signature	

Please, note that by ordering from marketpublishers.com you are agreeing to our Terms & Conditions at https://marketpublishers.com/docs/terms.html

To place an order via fax simply print this form, fill in the information below and fax the completed form to +44 20 7900 3970