

Global Nose and Mouth Sprayers Market Growth 2023-2029

https://marketpublishers.com/r/GA71A2CD812EEN.html

Date: December 2023

Pages: 110

Price: US\$ 3,660.00 (Single User License)

ID: GA71A2CD812EEN

Abstracts

The report requires updating with new data and is sent in 48 hours after order is placed.

According to our LPI (LP Information) latest study, the global Nose and Mouth Sprayers market size was valued at US\$ million in 2022. With growing demand in downstream market, the Nose and Mouth Sprayers is forecast to a readjusted size of US\$ million by 2029 with a CAGR of % during review period.

The research report highlights the growth potential of the global Nose and Mouth Sprayers market. Nose and Mouth Sprayers are expected to show stable growth in the future market. However, product differentiation, reducing costs, and supply chain optimization remain crucial for the widespread adoption of Nose and Mouth Sprayers. Market players need to invest in research and development, forge strategic partnerships, and align their offerings with evolving consumer preferences to capitalize on the immense opportunities presented by the Nose and Mouth Sprayers market.

Key Features:

The report on Nose and Mouth Sprayers market reflects various aspects and provide valuable insights into the industry.

Market Size and Growth: The research report provide an overview of the current size and growth of the Nose and Mouth Sprayers market. It may include historical data, market segmentation by Type (e.g., Pump Sprayers, Squeeze Bottle Sprayers), and regional breakdowns.

Market Drivers and Challenges: The report can identify and analyse the factors driving



the growth of the Nose and Mouth Sprayers market, such as government regulations, environmental concerns, technological advancements, and changing consumer preferences. It can also highlight the challenges faced by the industry, including infrastructure limitations, range anxiety, and high upfront costs.

Competitive Landscape: The research report provides analysis of the competitive landscape within the Nose and Mouth Sprayers market. It includes profiles of key players, their market share, strategies, and product offerings. The report can also highlight emerging players and their potential impact on the market.

Technological Developments: The research report can delve into the latest technological developments in the Nose and Mouth Sprayers industry. This include advancements in Nose and Mouth Sprayers technology, Nose and Mouth Sprayers new entrants, Nose and Mouth Sprayers new investment, and other innovations that are shaping the future of Nose and Mouth Sprayers.

Downstream Procumbent Preference: The report can shed light on customer procumbent behaviour and adoption trends in the Nose and Mouth Sprayers market. It includes factors influencing customer 'purchasing decisions, preferences for Nose and Mouth Sprayers product.

Government Policies and Incentives: The research report analyse the impact of government policies and incentives on the Nose and Mouth Sprayers market. This may include an assessment of regulatory frameworks, subsidies, tax incentives, and other measures aimed at promoting Nose and Mouth Sprayers market. The report also evaluates the effectiveness of these policies in driving market growth.

Environmental Impact and Sustainability: The research report assess the environmental impact and sustainability aspects of the Nose and Mouth Sprayers market.

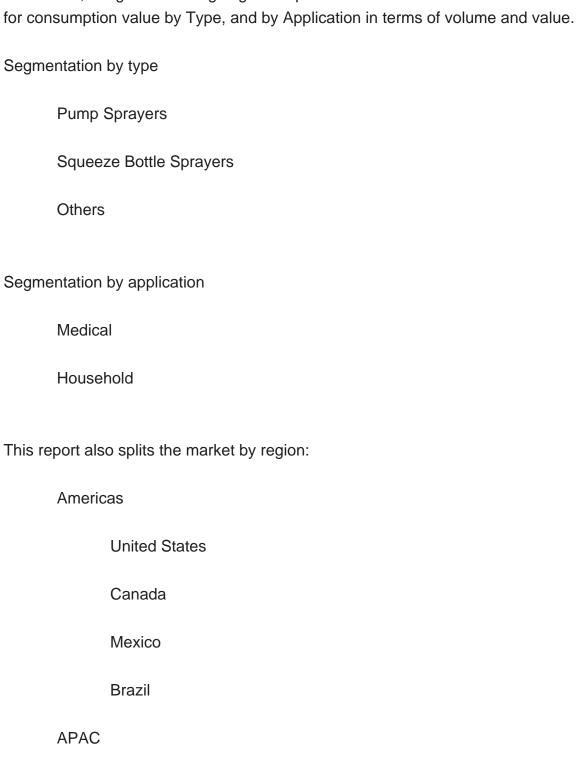
Market Forecasts and Future Outlook: Based on the analysis conducted, the research report provide market forecasts and outlook for the Nose and Mouth Sprayers industry. This includes projections of market size, growth rates, regional trends, and predictions on technological advancements and policy developments.

Recommendations and Opportunities: The report conclude with recommendations for industry stakeholders, policymakers, and investors. It highlights potential opportunities for market players to capitalize on emerging trends, overcome challenges, and contribute to the growth and development of the Nose and Mouth Sprayers market.



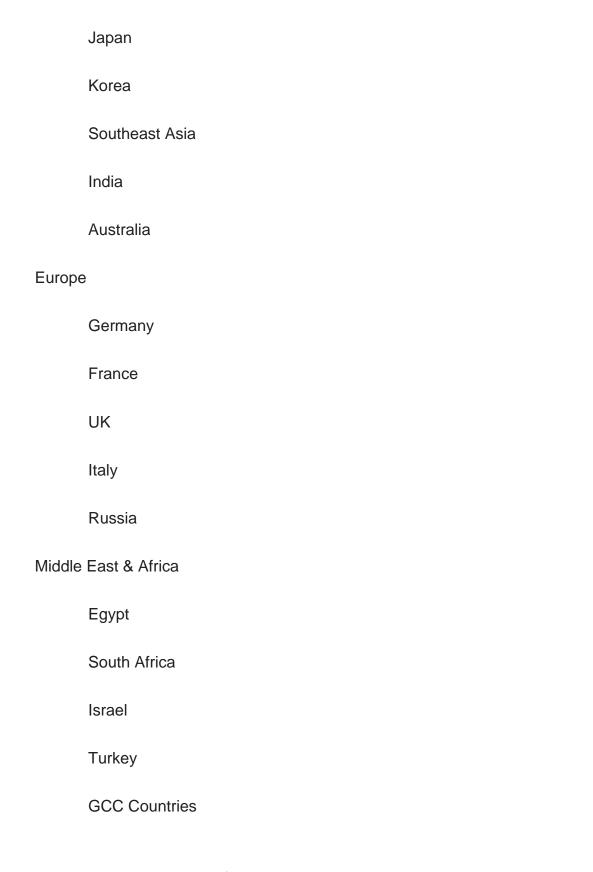
Market Segmentation:

Nose and Mouth Sprayers market is split by Type and by Application. For the period 2018-2029, the growth among segments provides accurate calculations and forecasts for consumption value by Type, and by Application in terms of volume and value.



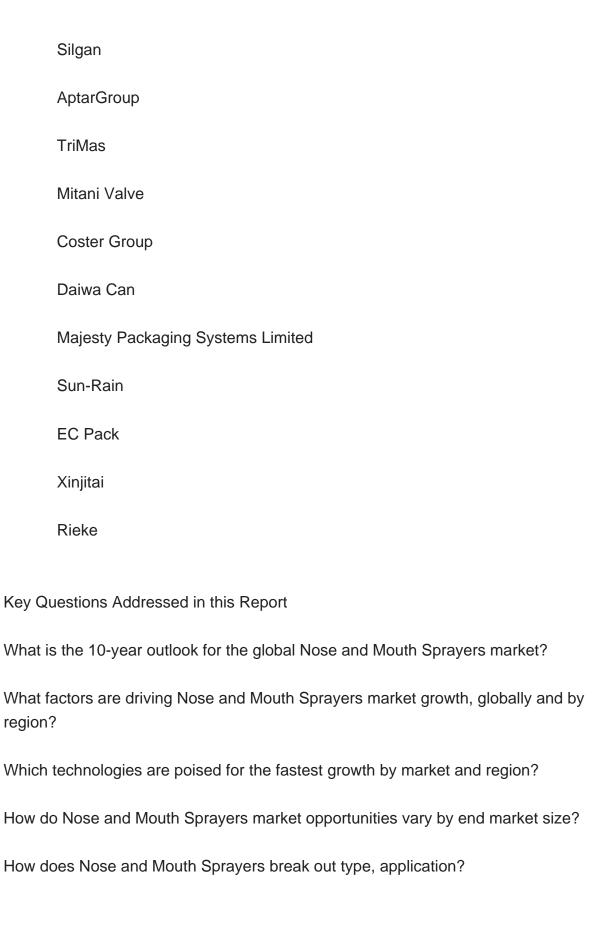
China





The below companies that are profiled have been selected based on inputs gathered from primary experts and analyzing the company's coverage, product portfolio, its market penetration.







Contents

1 SCOPE OF THE REPORT

- 1.1 Market Introduction
- 1.2 Years Considered
- 1.3 Research Objectives
- 1.4 Market Research Methodology
- 1.5 Research Process and Data Source
- 1.6 Economic Indicators
- 1.7 Currency Considered
- 1.8 Market Estimation Caveats

2 EXECUTIVE SUMMARY

- 2.1 World Market Overview
 - 2.1.1 Global Nose and Mouth Sprayers Annual Sales 2018-2029
- 2.1.2 World Current & Future Analysis for Nose and Mouth Sprayers by Geographic Region, 2018, 2022 & 2029
- 2.1.3 World Current & Future Analysis for Nose and Mouth Sprayers by Country/Region, 2018, 2022 & 2029
- 2.2 Nose and Mouth Sprayers Segment by Type
 - 2.2.1 Pump Sprayers
 - 2.2.2 Squeeze Bottle Sprayers
 - 2.2.3 Others
- 2.3 Nose and Mouth Sprayers Sales by Type
 - 2.3.1 Global Nose and Mouth Sprayers Sales Market Share by Type (2018-2023)
- 2.3.2 Global Nose and Mouth Sprayers Revenue and Market Share by Type (2018-2023)
- 2.3.3 Global Nose and Mouth Sprayers Sale Price by Type (2018-2023)
- 2.4 Nose and Mouth Sprayers Segment by Application
 - 2.4.1 Medical
 - 2.4.2 Household
- 2.5 Nose and Mouth Sprayers Sales by Application
 - 2.5.1 Global Nose and Mouth Sprayers Sale Market Share by Application (2018-2023)
- 2.5.2 Global Nose and Mouth Sprayers Revenue and Market Share by Application (2018-2023)
 - 2.5.3 Global Nose and Mouth Sprayers Sale Price by Application (2018-2023)



3 GLOBAL NOSE AND MOUTH SPRAYERS BY COMPANY

- 3.1 Global Nose and Mouth Sprayers Breakdown Data by Company
- 3.1.1 Global Nose and Mouth Sprayers Annual Sales by Company (2018-2023)
- 3.1.2 Global Nose and Mouth Sprayers Sales Market Share by Company (2018-2023)
- 3.2 Global Nose and Mouth Sprayers Annual Revenue by Company (2018-2023)
 - 3.2.1 Global Nose and Mouth Sprayers Revenue by Company (2018-2023)
- 3.2.2 Global Nose and Mouth Sprayers Revenue Market Share by Company (2018-2023)
- 3.3 Global Nose and Mouth Sprayers Sale Price by Company
- 3.4 Key Manufacturers Nose and Mouth Sprayers Producing Area Distribution, Sales Area, Product Type
 - 3.4.1 Key Manufacturers Nose and Mouth Sprayers Product Location Distribution
 - 3.4.2 Players Nose and Mouth Sprayers Products Offered
- 3.5 Market Concentration Rate Analysis
 - 3.5.1 Competition Landscape Analysis
 - 3.5.2 Concentration Ratio (CR3, CR5 and CR10) & (2018-2023)
- 3.6 New Products and Potential Entrants
- 3.7 Mergers & Acquisitions, Expansion

4 WORLD HISTORIC REVIEW FOR NOSE AND MOUTH SPRAYERS BY GEOGRAPHIC REGION

- 4.1 World Historic Nose and Mouth Sprayers Market Size by Geographic Region (2018-2023)
- 4.1.1 Global Nose and Mouth Sprayers Annual Sales by Geographic Region (2018-2023)
- 4.1.2 Global Nose and Mouth Sprayers Annual Revenue by Geographic Region (2018-2023)
- 4.2 World Historic Nose and Mouth Sprayers Market Size by Country/Region (2018-2023)
 - 4.2.1 Global Nose and Mouth Sprayers Annual Sales by Country/Region (2018-2023)
- 4.2.2 Global Nose and Mouth Sprayers Annual Revenue by Country/Region (2018-2023)
- 4.3 Americas Nose and Mouth Sprayers Sales Growth
- 4.4 APAC Nose and Mouth Sprayers Sales Growth
- 4.5 Europe Nose and Mouth Sprayers Sales Growth
- 4.6 Middle East & Africa Nose and Mouth Sprayers Sales Growth



5 AMERICAS

- 5.1 Americas Nose and Mouth Sprayers Sales by Country
 - 5.1.1 Americas Nose and Mouth Sprayers Sales by Country (2018-2023)
- 5.1.2 Americas Nose and Mouth Sprayers Revenue by Country (2018-2023)
- 5.2 Americas Nose and Mouth Sprayers Sales by Type
- 5.3 Americas Nose and Mouth Sprayers Sales by Application
- 5.4 United States
- 5.5 Canada
- 5.6 Mexico
- 5.7 Brazil

6 APAC

- 6.1 APAC Nose and Mouth Sprayers Sales by Region
 - 6.1.1 APAC Nose and Mouth Sprayers Sales by Region (2018-2023)
 - 6.1.2 APAC Nose and Mouth Sprayers Revenue by Region (2018-2023)
- 6.2 APAC Nose and Mouth Sprayers Sales by Type
- 6.3 APAC Nose and Mouth Sprayers Sales by Application
- 6.4 China
- 6.5 Japan
- 6.6 South Korea
- 6.7 Southeast Asia
- 6.8 India
- 6.9 Australia
- 6.10 China Taiwan

7 EUROPE

- 7.1 Europe Nose and Mouth Sprayers by Country
- 7.1.1 Europe Nose and Mouth Sprayers Sales by Country (2018-2023)
- 7.1.2 Europe Nose and Mouth Sprayers Revenue by Country (2018-2023)
- 7.2 Europe Nose and Mouth Sprayers Sales by Type
- 7.3 Europe Nose and Mouth Sprayers Sales by Application
- 7.4 Germany
- 7.5 France
- 7.6 UK
- 7.7 Italy
- 7.8 Russia



8 MIDDLE EAST & AFRICA

- 8.1 Middle East & Africa Nose and Mouth Sprayers by Country
 - 8.1.1 Middle East & Africa Nose and Mouth Sprayers Sales by Country (2018-2023)
- 8.1.2 Middle East & Africa Nose and Mouth Sprayers Revenue by Country (2018-2023)
- 8.2 Middle East & Africa Nose and Mouth Sprayers Sales by Type
- 8.3 Middle East & Africa Nose and Mouth Sprayers Sales by Application
- 8.4 Egypt
- 8.5 South Africa
- 8.6 Israel
- 8.7 Turkey
- 8.8 GCC Countries

9 MARKET DRIVERS, CHALLENGES AND TRENDS

- 9.1 Market Drivers & Growth Opportunities
- 9.2 Market Challenges & Risks
- 9.3 Industry Trends

10 MANUFACTURING COST STRUCTURE ANALYSIS

- 10.1 Raw Material and Suppliers
- 10.2 Manufacturing Cost Structure Analysis of Nose and Mouth Sprayers
- 10.3 Manufacturing Process Analysis of Nose and Mouth Sprayers
- 10.4 Industry Chain Structure of Nose and Mouth Sprayers

11 MARKETING, DISTRIBUTORS AND CUSTOMER

- 11.1 Sales Channel
 - 11.1.1 Direct Channels
 - 11.1.2 Indirect Channels
- 11.2 Nose and Mouth Sprayers Distributors
- 11.3 Nose and Mouth Sprayers Customer

12 WORLD FORECAST REVIEW FOR NOSE AND MOUTH SPRAYERS BY GEOGRAPHIC REGION



- 12.1 Global Nose and Mouth Sprayers Market Size Forecast by Region
 - 12.1.1 Global Nose and Mouth Sprayers Forecast by Region (2024-2029)
- 12.1.2 Global Nose and Mouth Sprayers Annual Revenue Forecast by Region (2024-2029)
- 12.2 Americas Forecast by Country
- 12.3 APAC Forecast by Region
- 12.4 Europe Forecast by Country
- 12.5 Middle East & Africa Forecast by Country
- 12.6 Global Nose and Mouth Sprayers Forecast by Type
- 12.7 Global Nose and Mouth Sprayers Forecast by Application

13 KEY PLAYERS ANALYSIS

- 13.1 Silgan
 - 13.1.1 Silgan Company Information
 - 13.1.2 Silgan Nose and Mouth Sprayers Product Portfolios and Specifications
- 13.1.3 Silgan Nose and Mouth Sprayers Sales, Revenue, Price and Gross Margin (2018-2023)
 - 13.1.4 Silgan Main Business Overview
 - 13.1.5 Silgan Latest Developments
- 13.2 AptarGroup
 - 13.2.1 AptarGroup Company Information
 - 13.2.2 AptarGroup Nose and Mouth Sprayers Product Portfolios and Specifications
- 13.2.3 AptarGroup Nose and Mouth Sprayers Sales, Revenue, Price and Gross Margin (2018-2023)
 - 13.2.4 AptarGroup Main Business Overview
 - 13.2.5 AptarGroup Latest Developments
- 13.3 TriMas
- 13.3.1 TriMas Company Information
- 13.3.2 TriMas Nose and Mouth Sprayers Product Portfolios and Specifications
- 13.3.3 TriMas Nose and Mouth Sprayers Sales, Revenue, Price and Gross Margin (2018-2023)
 - 13.3.4 TriMas Main Business Overview
 - 13.3.5 TriMas Latest Developments
- 13.4 Mitani Valve
 - 13.4.1 Mitani Valve Company Information
 - 13.4.2 Mitani Valve Nose and Mouth Sprayers Product Portfolios and Specifications
- 13.4.3 Mitani Valve Nose and Mouth Sprayers Sales, Revenue, Price and Gross Margin (2018-2023)



- 13.4.4 Mitani Valve Main Business Overview
- 13.4.5 Mitani Valve Latest Developments
- 13.5 Coster Group
 - 13.5.1 Coster Group Company Information
 - 13.5.2 Coster Group Nose and Mouth Sprayers Product Portfolios and Specifications
- 13.5.3 Coster Group Nose and Mouth Sprayers Sales, Revenue, Price and Gross Margin (2018-2023)
 - 13.5.4 Coster Group Main Business Overview
 - 13.5.5 Coster Group Latest Developments
- 13.6 Daiwa Can
 - 13.6.1 Daiwa Can Company Information
 - 13.6.2 Daiwa Can Nose and Mouth Sprayers Product Portfolios and Specifications
- 13.6.3 Daiwa Can Nose and Mouth Sprayers Sales, Revenue, Price and Gross Margin (2018-2023)
 - 13.6.4 Daiwa Can Main Business Overview
 - 13.6.5 Daiwa Can Latest Developments
- 13.7 Majesty Packaging Systems Limited
 - 13.7.1 Majesty Packaging Systems Limited Company Information
- 13.7.2 Majesty Packaging Systems Limited Nose and Mouth Sprayers Product Portfolios and Specifications
- 13.7.3 Majesty Packaging Systems Limited Nose and Mouth Sprayers Sales,

Revenue, Price and Gross Margin (2018-2023)

- 13.7.4 Majesty Packaging Systems Limited Main Business Overview
- 13.7.5 Majesty Packaging Systems Limited Latest Developments
- 13.8 Sun-Rain
 - 13.8.1 Sun-Rain Company Information
 - 13.8.2 Sun-Rain Nose and Mouth Sprayers Product Portfolios and Specifications
- 13.8.3 Sun-Rain Nose and Mouth Sprayers Sales, Revenue, Price and Gross Margin (2018-2023)
 - 13.8.4 Sun-Rain Main Business Overview
 - 13.8.5 Sun-Rain Latest Developments
- 13.9 EC Pack
 - 13.9.1 EC Pack Company Information
 - 13.9.2 EC Pack Nose and Mouth Sprayers Product Portfolios and Specifications
- 13.9.3 EC Pack Nose and Mouth Sprayers Sales, Revenue, Price and Gross Margin (2018-2023)
 - 13.9.4 EC Pack Main Business Overview
 - 13.9.5 EC Pack Latest Developments
- 13.10 Xinjitai



- 13.10.1 Xinjitai Company Information
- 13.10.2 Xinjitai Nose and Mouth Sprayers Product Portfolios and Specifications
- 13.10.3 Xinjitai Nose and Mouth Sprayers Sales, Revenue, Price and Gross Margin (2018-2023)
 - 13.10.4 Xinjitai Main Business Overview
 - 13.10.5 Xinjitai Latest Developments
- 13.11 Rieke
 - 13.11.1 Rieke Company Information
 - 13.11.2 Rieke Nose and Mouth Sprayers Product Portfolios and Specifications
- 13.11.3 Rieke Nose and Mouth Sprayers Sales, Revenue, Price and Gross Margin (2018-2023)
 - 13.11.4 Rieke Main Business Overview
 - 13.11.5 Rieke Latest Developments

14 RESEARCH FINDINGS AND CONCLUSION



List Of Tables

LIST OF TABLES

- Table 1. Nose and Mouth Sprayers Annual Sales CAGR by Geographic Region (2018, 2022 & 2029) & (\$ millions)
- Table 2. Nose and Mouth Sprayers Annual Sales CAGR by Country/Region (2018, 2022 & 2029) & (\$ millions)
- Table 3. Major Players of Pump Sprayers
- Table 4. Major Players of Squeeze Bottle Sprayers
- Table 5. Major Players of Others
- Table 6. Global Nose and Mouth Sprayers Sales by Type (2018-2023) & (M Units)
- Table 7. Global Nose and Mouth Sprayers Sales Market Share by Type (2018-2023)
- Table 8. Global Nose and Mouth Sprayers Revenue by Type (2018-2023) & (\$ million)
- Table 9. Global Nose and Mouth Sprayers Revenue Market Share by Type (2018-2023)
- Table 10. Global Nose and Mouth Sprayers Sale Price by Type (2018-2023) & (US\$/K Unit)
- Table 11. Global Nose and Mouth Sprayers Sales by Application (2018-2023) & (M Units)
- Table 12. Global Nose and Mouth Sprayers Sales Market Share by Application (2018-2023)
- Table 13. Global Nose and Mouth Sprayers Revenue by Application (2018-2023)
- Table 14. Global Nose and Mouth Sprayers Revenue Market Share by Application (2018-2023)
- Table 15. Global Nose and Mouth Sprayers Sale Price by Application (2018-2023) & (US\$/K Unit)
- Table 16. Global Nose and Mouth Sprayers Sales by Company (2018-2023) & (M Units)
- Table 17. Global Nose and Mouth Sprayers Sales Market Share by Company (2018-2023)
- Table 18. Global Nose and Mouth Sprayers Revenue by Company (2018-2023) (\$ Millions)
- Table 19. Global Nose and Mouth Sprayers Revenue Market Share by Company (2018-2023)
- Table 20. Global Nose and Mouth Sprayers Sale Price by Company (2018-2023) & (US\$/K Unit)
- Table 21. Key Manufacturers Nose and Mouth Sprayers Producing Area Distribution and Sales Area
- Table 22. Players Nose and Mouth Sprayers Products Offered
- Table 23. Nose and Mouth Sprayers Concentration Ratio (CR3, CR5 and CR10) &



(2018-2023)

Table 24. New Products and Potential Entrants

Table 25. Mergers & Acquisitions, Expansion

Table 26. Global Nose and Mouth Sprayers Sales by Geographic Region (2018-2023) & (M Units)

Table 27. Global Nose and Mouth Sprayers Sales Market Share Geographic Region (2018-2023)

Table 28. Global Nose and Mouth Sprayers Revenue by Geographic Region (2018-2023) & (\$ millions)

Table 29. Global Nose and Mouth Sprayers Revenue Market Share by Geographic Region (2018-2023)

Table 30. Global Nose and Mouth Sprayers Sales by Country/Region (2018-2023) & (M Units)

Table 31. Global Nose and Mouth Sprayers Sales Market Share by Country/Region (2018-2023)

Table 32. Global Nose and Mouth Sprayers Revenue by Country/Region (2018-2023) & (\$ millions)

Table 33. Global Nose and Mouth Sprayers Revenue Market Share by Country/Region (2018-2023)

Table 34. Americas Nose and Mouth Sprayers Sales by Country (2018-2023) & (M Units)

Table 35. Americas Nose and Mouth Sprayers Sales Market Share by Country (2018-2023)

Table 36. Americas Nose and Mouth Sprayers Revenue by Country (2018-2023) & (\$ Millions)

Table 37. Americas Nose and Mouth Sprayers Revenue Market Share by Country (2018-2023)

Table 38. Americas Nose and Mouth Sprayers Sales by Type (2018-2023) & (M Units)

Table 39. Americas Nose and Mouth Sprayers Sales by Application (2018-2023) & (M Units)

Table 40. APAC Nose and Mouth Sprayers Sales by Region (2018-2023) & (M Units)

Table 41. APAC Nose and Mouth Sprayers Sales Market Share by Region (2018-2023)

Table 42. APAC Nose and Mouth Sprayers Revenue by Region (2018-2023) & (\$ Millions)

Table 43. APAC Nose and Mouth Sprayers Revenue Market Share by Region (2018-2023)

Table 44. APAC Nose and Mouth Sprayers Sales by Type (2018-2023) & (M Units)

Table 45. APAC Nose and Mouth Sprayers Sales by Application (2018-2023) & (M Units)



- Table 46. Europe Nose and Mouth Sprayers Sales by Country (2018-2023) & (M Units)
- Table 47. Europe Nose and Mouth Sprayers Sales Market Share by Country (2018-2023)
- Table 48. Europe Nose and Mouth Sprayers Revenue by Country (2018-2023) & (\$ Millions)
- Table 49. Europe Nose and Mouth Sprayers Revenue Market Share by Country (2018-2023)
- Table 50. Europe Nose and Mouth Sprayers Sales by Type (2018-2023) & (M Units)
- Table 51. Europe Nose and Mouth Sprayers Sales by Application (2018-2023) & (M Units)
- Table 52. Middle East & Africa Nose and Mouth Sprayers Sales by Country (2018-2023) & (M Units)
- Table 53. Middle East & Africa Nose and Mouth Sprayers Sales Market Share by Country (2018-2023)
- Table 54. Middle East & Africa Nose and Mouth Sprayers Revenue by Country (2018-2023) & (\$ Millions)
- Table 55. Middle East & Africa Nose and Mouth Sprayers Revenue Market Share by Country (2018-2023)
- Table 56. Middle East & Africa Nose and Mouth Sprayers Sales by Type (2018-2023) & (M Units)
- Table 57. Middle East & Africa Nose and Mouth Sprayers Sales by Application (2018-2023) & (M Units)
- Table 58. Key Market Drivers & Growth Opportunities of Nose and Mouth Sprayers
- Table 59. Key Market Challenges & Risks of Nose and Mouth Sprayers
- Table 60. Key Industry Trends of Nose and Mouth Sprayers
- Table 61. Nose and Mouth Sprayers Raw Material
- Table 62. Key Suppliers of Raw Materials
- Table 63. Nose and Mouth Sprayers Distributors List
- Table 64. Nose and Mouth Sprayers Customer List
- Table 65. Global Nose and Mouth Sprayers Sales Forecast by Region (2024-2029) & (M Units)
- Table 66. Global Nose and Mouth Sprayers Revenue Forecast by Region (2024-2029) & (\$ millions)
- Table 67. Americas Nose and Mouth Sprayers Sales Forecast by Country (2024-2029) & (M Units)
- Table 68. Americas Nose and Mouth Sprayers Revenue Forecast by Country (2024-2029) & (\$ millions)
- Table 69. APAC Nose and Mouth Sprayers Sales Forecast by Region (2024-2029) & (M Units)



Table 70. APAC Nose and Mouth Sprayers Revenue Forecast by Region (2024-2029) & (\$ millions)

Table 71. Europe Nose and Mouth Sprayers Sales Forecast by Country (2024-2029) & (M Units)

Table 72. Europe Nose and Mouth Sprayers Revenue Forecast by Country (2024-2029) & (\$ millions)

Table 73. Middle East & Africa Nose and Mouth Sprayers Sales Forecast by Country (2024-2029) & (M Units)

Table 74. Middle East & Africa Nose and Mouth Sprayers Revenue Forecast by Country (2024-2029) & (\$ millions)

Table 75. Global Nose and Mouth Sprayers Sales Forecast by Type (2024-2029) & (M Units)

Table 76. Global Nose and Mouth Sprayers Revenue Forecast by Type (2024-2029) & (\$ Millions)

Table 77. Global Nose and Mouth Sprayers Sales Forecast by Application (2024-2029) & (M Units)

Table 78. Global Nose and Mouth Sprayers Revenue Forecast by Application (2024-2029) & (\$ Millions)

Table 79. Silgan Basic Information, Nose and Mouth Sprayers Manufacturing Base, Sales Area and Its Competitors

Table 80. Silgan Nose and Mouth Sprayers Product Portfolios and Specifications

Table 81. Silgan Nose and Mouth Sprayers Sales (M Units), Revenue (\$ Million), Price (US\$/K Unit) and Gross Margin (2018-2023)

Table 82. Silgan Main Business

Table 83. Silgan Latest Developments

Table 84. AptarGroup Basic Information, Nose and Mouth Sprayers Manufacturing Base, Sales Area and Its Competitors

Table 85. AptarGroup Nose and Mouth Sprayers Product Portfolios and Specifications

Table 86. AptarGroup Nose and Mouth Sprayers Sales (M Units), Revenue (\$ Million),

Price (US\$/K Unit) and Gross Margin (2018-2023)

Table 87. AptarGroup Main Business

Table 88. AptarGroup Latest Developments

Table 89. TriMas Basic Information, Nose and Mouth Sprayers Manufacturing Base, Sales Area and Its Competitors

Table 90. TriMas Nose and Mouth Sprayers Product Portfolios and Specifications

Table 91. TriMas Nose and Mouth Sprayers Sales (M Units), Revenue (\$ Million), Price (US\$/K Unit) and Gross Margin (2018-2023)

Table 92. TriMas Main Business

Table 93. TriMas Latest Developments



Table 94. Mitani Valve Basic Information, Nose and Mouth Sprayers Manufacturing Base, Sales Area and Its Competitors

Table 95. Mitani Valve Nose and Mouth Sprayers Product Portfolios and Specifications

Table 96. Mitani Valve Nose and Mouth Sprayers Sales (M Units), Revenue (\$ Million),

Price (US\$/K Unit) and Gross Margin (2018-2023)

Table 97. Mitani Valve Main Business

Table 98. Mitani Valve Latest Developments

Table 99. Coster Group Basic Information, Nose and Mouth Sprayers Manufacturing

Base, Sales Area and Its Competitors

Table 100. Coster Group Nose and Mouth Sprayers Product Portfolios and Specifications

Table 101. Coster Group Nose and Mouth Sprayers Sales (M Units), Revenue (\$ Million), Price (US\$/K Unit) and Gross Margin (2018-2023)

Table 102. Coster Group Main Business

Table 103. Coster Group Latest Developments

Table 104. Daiwa Can Basic Information, Nose and Mouth Sprayers Manufacturing

Base, Sales Area and Its Competitors

Table 105. Daiwa Can Nose and Mouth Sprayers Product Portfolios and Specifications

Table 106. Daiwa Can Nose and Mouth Sprayers Sales (M Units), Revenue (\$ Million),

Price (US\$/K Unit) and Gross Margin (2018-2023)

Table 107. Daiwa Can Main Business

Table 108. Daiwa Can Latest Developments

Table 109. Majesty Packaging Systems Limited Basic Information, Nose and Mouth

Sprayers Manufacturing Base, Sales Area and Its Competitors

Table 110. Majesty Packaging Systems Limited Nose and Mouth Sprayers Product Portfolios and Specifications

Table 111. Majesty Packaging Systems Limited Nose and Mouth Sprayers Sales (M.

Units), Revenue (\$ Million), Price (US\$/K Unit) and Gross Margin (2018-2023)

Table 112. Majesty Packaging Systems Limited Main Business

Table 113. Majesty Packaging Systems Limited Latest Developments

Table 114. Sun-Rain Basic Information, Nose and Mouth Sprayers Manufacturing Base,

Sales Area and Its Competitors

Table 115. Sun-Rain Nose and Mouth Sprayers Product Portfolios and Specifications

Table 116. Sun-Rain Nose and Mouth Sprayers Sales (M Units), Revenue (\$ Million),

Price (US\$/K Unit) and Gross Margin (2018-2023)

Table 117. Sun-Rain Main Business

Table 118. Sun-Rain Latest Developments

Table 119. EC Pack Basic Information, Nose and Mouth Sprayers Manufacturing Base,

Sales Area and Its Competitors



Table 120. EC Pack Nose and Mouth Sprayers Product Portfolios and Specifications

Table 121. EC Pack Nose and Mouth Sprayers Sales (M Units), Revenue (\$ Million),

Price (US\$/K Unit) and Gross Margin (2018-2023)

Table 122. EC Pack Main Business

Table 123. EC Pack Latest Developments

Table 124. Xinjitai Basic Information, Nose and Mouth Sprayers Manufacturing Base,

Sales Area and Its Competitors

Table 125. Xinjitai Nose and Mouth Sprayers Product Portfolios and Specifications

Table 126. Xinjitai Nose and Mouth Sprayers Sales (M Units), Revenue (\$ Million), Price

(US\$/K Unit) and Gross Margin (2018-2023)

Table 127. Xinjitai Main Business

Table 128. Xinjitai Latest Developments

Table 129. Rieke Basic Information, Nose and Mouth Sprayers Manufacturing Base,

Sales Area and Its Competitors

Table 130. Rieke Nose and Mouth Sprayers Product Portfolios and Specifications

Table 131. Rieke Nose and Mouth Sprayers Sales (M Units), Revenue (\$ Million), Price

(US\$/K Unit) and Gross Margin (2018-2023)

Table 132. Rieke Main Business

Table 133. Rieke Latest Developments



List Of Figures

LIST OF FIGURES

- Figure 1. Picture of Nose and Mouth Sprayers
- Figure 2. Nose and Mouth Sprayers Report Years Considered
- Figure 3. Research Objectives
- Figure 4. Research Methodology
- Figure 5. Research Process and Data Source
- Figure 6. Global Nose and Mouth Sprayers Sales Growth Rate 2018-2029 (M Units)
- Figure 7. Global Nose and Mouth Sprayers Revenue Growth Rate 2018-2029 (\$ Millions)
- Figure 8. Nose and Mouth Sprayers Sales by Region (2018, 2022 & 2029) & (\$ Millions)
- Figure 9. Product Picture of Pump Sprayers
- Figure 10. Product Picture of Squeeze Bottle Sprayers
- Figure 11. Product Picture of Others
- Figure 12. Global Nose and Mouth Sprayers Sales Market Share by Type in 2022
- Figure 13. Global Nose and Mouth Sprayers Revenue Market Share by Type (2018-2023)
- Figure 14. Nose and Mouth Sprayers Consumed in Medical
- Figure 15. Global Nose and Mouth Sprayers Market: Medical (2018-2023) & (M Units)
- Figure 16. Nose and Mouth Sprayers Consumed in Household
- Figure 17. Global Nose and Mouth Sprayers Market: Household (2018-2023) & (M Units)
- Figure 18. Global Nose and Mouth Sprayers Sales Market Share by Application (2022)
- Figure 19. Global Nose and Mouth Sprayers Revenue Market Share by Application in 2022
- Figure 20. Nose and Mouth Sprayers Sales Market by Company in 2022 (M Units)
- Figure 21. Global Nose and Mouth Sprayers Sales Market Share by Company in 2022
- Figure 22. Nose and Mouth Sprayers Revenue Market by Company in 2022 (\$ Million)
- Figure 23. Global Nose and Mouth Sprayers Revenue Market Share by Company in 2022
- Figure 24. Global Nose and Mouth Sprayers Sales Market Share by Geographic Region (2018-2023)
- Figure 25. Global Nose and Mouth Sprayers Revenue Market Share by Geographic Region in 2022
- Figure 26. Americas Nose and Mouth Sprayers Sales 2018-2023 (M Units)
- Figure 27. Americas Nose and Mouth Sprayers Revenue 2018-2023 (\$ Millions)
- Figure 28. APAC Nose and Mouth Sprayers Sales 2018-2023 (M Units)



- Figure 29. APAC Nose and Mouth Sprayers Revenue 2018-2023 (\$ Millions)
- Figure 30. Europe Nose and Mouth Sprayers Sales 2018-2023 (M Units)
- Figure 31. Europe Nose and Mouth Sprayers Revenue 2018-2023 (\$ Millions)
- Figure 32. Middle East & Africa Nose and Mouth Sprayers Sales 2018-2023 (M Units)
- Figure 33. Middle East & Africa Nose and Mouth Sprayers Revenue 2018-2023 (\$ Millions)
- Figure 34. Americas Nose and Mouth Sprayers Sales Market Share by Country in 2022
- Figure 35. Americas Nose and Mouth Sprayers Revenue Market Share by Country in 2022
- Figure 36. Americas Nose and Mouth Sprayers Sales Market Share by Type (2018-2023)
- Figure 37. Americas Nose and Mouth Sprayers Sales Market Share by Application (2018-2023)
- Figure 38. United States Nose and Mouth Sprayers Revenue Growth 2018-2023 (\$ Millions)
- Figure 39. Canada Nose and Mouth Sprayers Revenue Growth 2018-2023 (\$ Millions)
- Figure 40. Mexico Nose and Mouth Sprayers Revenue Growth 2018-2023 (\$ Millions)
- Figure 41. Brazil Nose and Mouth Sprayers Revenue Growth 2018-2023 (\$ Millions)
- Figure 42. APAC Nose and Mouth Sprayers Sales Market Share by Region in 2022
- Figure 43. APAC Nose and Mouth Sprayers Revenue Market Share by Regions in 2022
- Figure 44. APAC Nose and Mouth Sprayers Sales Market Share by Type (2018-2023)
- Figure 45. APAC Nose and Mouth Sprayers Sales Market Share by Application (2018-2023)
- Figure 46. China Nose and Mouth Sprayers Revenue Growth 2018-2023 (\$ Millions)
- Figure 47. Japan Nose and Mouth Sprayers Revenue Growth 2018-2023 (\$ Millions)
- Figure 48. South Korea Nose and Mouth Sprayers Revenue Growth 2018-2023 (\$ Millions)
- Figure 49. Southeast Asia Nose and Mouth Sprayers Revenue Growth 2018-2023 (\$ Millions)
- Figure 50. India Nose and Mouth Sprayers Revenue Growth 2018-2023 (\$ Millions)
- Figure 51. Australia Nose and Mouth Sprayers Revenue Growth 2018-2023 (\$ Millions)
- Figure 52. China Taiwan Nose and Mouth Sprayers Revenue Growth 2018-2023 (\$ Millions)
- Figure 53. Europe Nose and Mouth Sprayers Sales Market Share by Country in 2022
- Figure 54. Europe Nose and Mouth Sprayers Revenue Market Share by Country in 2022
- Figure 55. Europe Nose and Mouth Sprayers Sales Market Share by Type (2018-2023)
- Figure 56. Europe Nose and Mouth Sprayers Sales Market Share by Application (2018-2023)



- Figure 57. Germany Nose and Mouth Sprayers Revenue Growth 2018-2023 (\$ Millions)
- Figure 58. France Nose and Mouth Sprayers Revenue Growth 2018-2023 (\$ Millions)
- Figure 59. UK Nose and Mouth Sprayers Revenue Growth 2018-2023 (\$ Millions)
- Figure 60. Italy Nose and Mouth Sprayers Revenue Growth 2018-2023 (\$ Millions)
- Figure 61. Russia Nose and Mouth Sprayers Revenue Growth 2018-2023 (\$ Millions)
- Figure 62. Middle East & Africa Nose and Mouth Sprayers Sales Market Share by Country in 2022
- Figure 63. Middle East & Africa Nose and Mouth Sprayers Revenue Market Share by Country in 2022
- Figure 64. Middle East & Africa Nose and Mouth Sprayers Sales Market Share by Type (2018-2023)
- Figure 65. Middle East & Africa Nose and Mouth Sprayers Sales Market Share by Application (2018-2023)
- Figure 66. Egypt Nose and Mouth Sprayers Revenue Growth 2018-2023 (\$ Millions)
- Figure 67. South Africa Nose and Mouth Sprayers Revenue Growth 2018-2023 (\$ Millions)
- Figure 68. Israel Nose and Mouth Sprayers Revenue Growth 2018-2023 (\$ Millions)
- Figure 69. Turkey Nose and Mouth Sprayers Revenue Growth 2018-2023 (\$ Millions)
- Figure 70. GCC Country Nose and Mouth Sprayers Revenue Growth 2018-2023 (\$ Millions)
- Figure 71. Manufacturing Cost Structure Analysis of Nose and Mouth Sprayers in 2022
- Figure 72. Manufacturing Process Analysis of Nose and Mouth Sprayers
- Figure 73. Industry Chain Structure of Nose and Mouth Sprayers
- Figure 74. Channels of Distribution
- Figure 75. Global Nose and Mouth Sprayers Sales Market Forecast by Region (2024-2029)
- Figure 76. Global Nose and Mouth Sprayers Revenue Market Share Forecast by Region (2024-2029)
- Figure 77. Global Nose and Mouth Sprayers Sales Market Share Forecast by Type (2024-2029)
- Figure 78. Global Nose and Mouth Sprayers Revenue Market Share Forecast by Type (2024-2029)
- Figure 79. Global Nose and Mouth Sprayers Sales Market Share Forecast by Application (2024-2029)
- Figure 80. Global Nose and Mouth Sprayers Revenue Market Share Forecast by Application (2024-2029)



I would like to order

Product name: Global Nose and Mouth Sprayers Market Growth 2023-2029

Product link: https://marketpublishers.com/r/GA71A2CD812EEN.html

Price: US\$ 3,660.00 (Single User License / Electronic Delivery)

If you want to order Corporate License or Hard Copy, please, contact our Customer

Service:

info@marketpublishers.com

Payment

To pay by Credit Card (Visa, MasterCard, American Express, PayPal), please, click button on product page https://marketpublishers.com/r/GA71A2CD812EEN.html

To pay by Wire Transfer, please, fill in your contact details in the form below:

First name:		
Last name:		
Email:		
Company:		
Address:		
City:		
Zip code:		
Country:		
Tel:		
Fax:		
Your message:		
	**All fields are required	
	Custumer signature	

To place an order via fax simply print this form, fill in the information below and fax the completed form to +44 20 7900 3970

& Conditions at https://marketpublishers.com/docs/terms.html

Please, note that by ordering from marketpublishers.com you are agreeing to our Terms