

Global Norepinephrine Bitartrate API Market Growth 2024-2030

https://marketpublishers.com/r/G59D571A3E81EN.html

Date: June 2024

Pages: 100

Price: US\$ 3,660.00 (Single User License)

ID: G59D571A3E81EN

Abstracts

The report requires updating with new data and is sent in 48 hours after order is placed.

According to our LPI (LP Information) latest study, the global Norepinephrine Bitartrate API market size was valued at US\$ million in 2023. With growing demand in downstream market, the Norepinephrine Bitartrate API is forecast to a readjusted size of US\$ million by 2030 with a CAGR of % during review period.

The research report highlights the growth potential of the global Norepinephrine Bitartrate API market. Norepinephrine Bitartrate API are expected to show stable growth in the future market. However, product differentiation, reducing costs, and supply chain optimization remain crucial for the widespread adoption of Norepinephrine Bitartrate API. Market players need to invest in research and development, forge strategic partnerships, and align their offerings with evolving consumer preferences to capitalize on the immense opportunities presented by the Norepinephrine Bitartrate API market.

Key Features:

The report on Norepinephrine Bitartrate API market reflects various aspects and provide valuable insights into the industry.

Market Size and Growth: The research report provide an overview of the current size and growth of the Norepinephrine Bitartrate API market. It may include historical data, market segmentation by Type (e.g., Min Purity Less Than 98%, Min Purity 98%-99%), and regional breakdowns.

Market Drivers and Challenges: The report can identify and analyse the factors driving



the growth of the Norepinephrine Bitartrate API market, such as government regulations, environmental concerns, technological advancements, and changing consumer preferences. It can also highlight the challenges faced by the industry, including infrastructure limitations, range anxiety, and high upfront costs.

Competitive Landscape: The research report provides analysis of the competitive landscape within the Norepinephrine Bitartrate API market. It includes profiles of key players, their market share, strategies, and product offerings. The report can also highlight emerging players and their potential impact on the market.

Technological Developments: The research report can delve into the latest technological developments in the Norepinephrine Bitartrate API industry. This include advancements in Norepinephrine Bitartrate API technology, Norepinephrine Bitartrate API new entrants, Norepinephrine Bitartrate API new investment, and other innovations that are shaping the future of Norepinephrine Bitartrate API.

Downstream Procumbent Preference: The report can shed light on customer procumbent behaviour and adoption trends in the Norepinephrine Bitartrate API market. It includes factors influencing customer 'purchasing decisions, preferences for Norepinephrine Bitartrate API product.

Government Policies and Incentives: The research report analyse the impact of government policies and incentives on the Norepinephrine Bitartrate API market. This may include an assessment of regulatory frameworks, subsidies, tax incentives, and other measures aimed at promoting Norepinephrine Bitartrate API market. The report also evaluates the effectiveness of these policies in driving market growth.

Environmental Impact and Sustainability: The research report assess the environmental impact and sustainability aspects of the Norepinephrine Bitartrate API market.

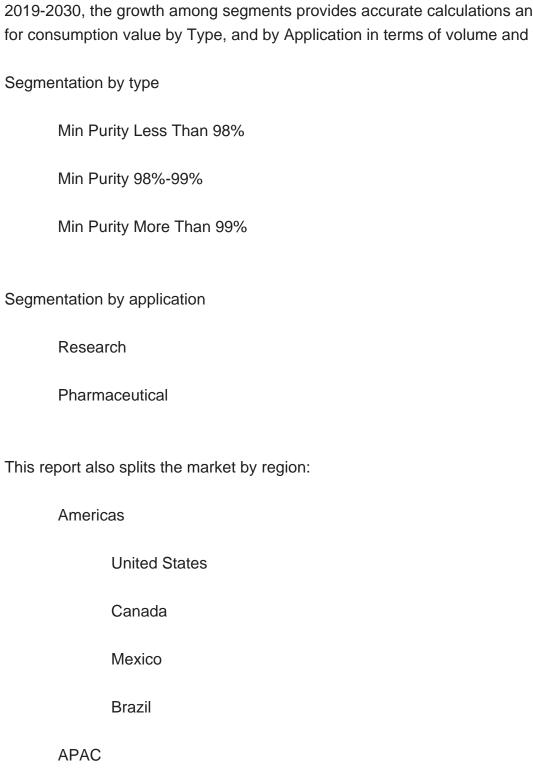
Market Forecasts and Future Outlook: Based on the analysis conducted, the research report provide market forecasts and outlook for the Norepinephrine Bitartrate API industry. This includes projections of market size, growth rates, regional trends, and predictions on technological advancements and policy developments.

Recommendations and Opportunities: The report conclude with recommendations for industry stakeholders, policymakers, and investors. It highlights potential opportunities for market players to capitalize on emerging trends, overcome challenges, and contribute to the growth and development of the Norepinephrine Bitartrate API market.



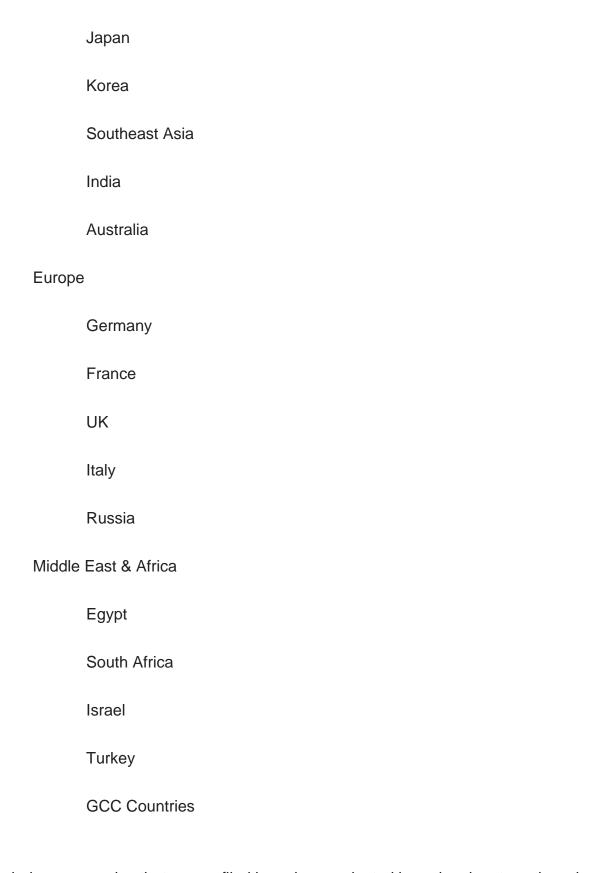
Market Segmentation:

Norepinephrine Bitartrate API market is split by Type and by Application. For the period 2019-2030, the growth among segments provides accurate calculations and forecasts for consumption value by Type, and by Application in terms of volume and value.



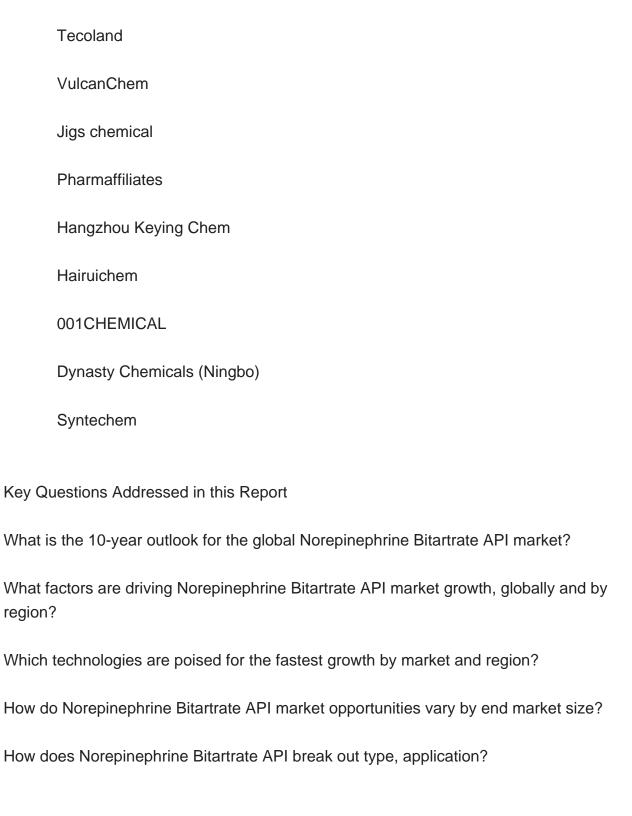
China





The below companies that are profiled have been selected based on inputs gathered from primary experts and analyzing the company's coverage, product portfolio, its market penetration.







Contents

1 SCOPE OF THE REPORT

- 1.1 Market Introduction
- 1.2 Years Considered
- 1.3 Research Objectives
- 1.4 Market Research Methodology
- 1.5 Research Process and Data Source
- 1.6 Economic Indicators
- 1.7 Currency Considered
- 1.8 Market Estimation Caveats

2 EXECUTIVE SUMMARY

- 2.1 World Market Overview
- 2.1.1 Global Norepinephrine Bitartrate API Annual Sales 2019-2030
- 2.1.2 World Current & Future Analysis for Norepinephrine Bitartrate API by Geographic Region, 2019, 2023 & 2030
- 2.1.3 World Current & Future Analysis for Norepinephrine Bitartrate API by Country/Region, 2019, 2023 & 2030
- 2.2 Norepinephrine Bitartrate API Segment by Type
 - 2.2.1 Min Purity Less Than 98%
 - 2.2.2 Min Purity 98%-99%
 - 2.2.3 Min Purity More Than 99%
- 2.3 Norepinephrine Bitartrate API Sales by Type
 - 2.3.1 Global Norepinephrine Bitartrate API Sales Market Share by Type (2019-2024)
- 2.3.2 Global Norepinephrine Bitartrate API Revenue and Market Share by Type (2019-2024)
 - 2.3.3 Global Norepinephrine Bitartrate API Sale Price by Type (2019-2024)
- 2.4 Norepinephrine Bitartrate API Segment by Application
 - 2.4.1 Research
 - 2.4.2 Pharmaceutical
- 2.5 Norepinephrine Bitartrate API Sales by Application
- 2.5.1 Global Norepinephrine Bitartrate API Sale Market Share by Application (2019-2024)
- 2.5.2 Global Norepinephrine Bitartrate API Revenue and Market Share by Application (2019-2024)
- 2.5.3 Global Norepinephrine Bitartrate API Sale Price by Application (2019-2024)



3 GLOBAL NOREPINEPHRINE BITARTRATE API BY COMPANY

- 3.1 Global Norepinephrine Bitartrate API Breakdown Data by Company
 - 3.1.1 Global Norepinephrine Bitartrate API Annual Sales by Company (2019-2024)
- 3.1.2 Global Norepinephrine Bitartrate API Sales Market Share by Company (2019-2024)
- 3.2 Global Norepinephrine Bitartrate API Annual Revenue by Company (2019-2024)
 - 3.2.1 Global Norepinephrine Bitartrate API Revenue by Company (2019-2024)
- 3.2.2 Global Norepinephrine Bitartrate API Revenue Market Share by Company (2019-2024)
- 3.3 Global Norepinephrine Bitartrate API Sale Price by Company
- 3.4 Key Manufacturers Norepinephrine Bitartrate API Producing Area Distribution, Sales Area, Product Type
 - 3.4.1 Key Manufacturers Norepinephrine Bitartrate API Product Location Distribution
- 3.4.2 Players Norepinephrine Bitartrate API Products Offered
- 3.5 Market Concentration Rate Analysis
 - 3.5.1 Competition Landscape Analysis
 - 3.5.2 Concentration Ratio (CR3, CR5 and CR10) & (2019-2024)
- 3.6 New Products and Potential Entrants
- 3.7 Mergers & Acquisitions, Expansion

4 WORLD HISTORIC REVIEW FOR NOREPINEPHRINE BITARTRATE API BY GEOGRAPHIC REGION

- 4.1 World Historic Norepinephrine Bitartrate API Market Size by Geographic Region (2019-2024)
- 4.1.1 Global Norepinephrine Bitartrate API Annual Sales by Geographic Region (2019-2024)
- 4.1.2 Global Norepinephrine Bitartrate API Annual Revenue by Geographic Region (2019-2024)
- 4.2 World Historic Norepinephrine Bitartrate API Market Size by Country/Region (2019-2024)
- 4.2.1 Global Norepinephrine Bitartrate API Annual Sales by Country/Region (2019-2024)
- 4.2.2 Global Norepinephrine Bitartrate API Annual Revenue by Country/Region (2019-2024)
- 4.3 Americas Norepinephrine Bitartrate API Sales Growth
- 4.4 APAC Norepinephrine Bitartrate API Sales Growth



- 4.5 Europe Norepinephrine Bitartrate API Sales Growth
- 4.6 Middle East & Africa Norepinephrine Bitartrate API Sales Growth

5 AMERICAS

- 5.1 Americas Norepinephrine Bitartrate API Sales by Country
- 5.1.1 Americas Norepinephrine Bitartrate API Sales by Country (2019-2024)
- 5.1.2 Americas Norepinephrine Bitartrate API Revenue by Country (2019-2024)
- 5.2 Americas Norepinephrine Bitartrate API Sales by Type
- 5.3 Americas Norepinephrine Bitartrate API Sales by Application
- 5.4 United States
- 5.5 Canada
- 5.6 Mexico
- 5.7 Brazil

6 APAC

- 6.1 APAC Norepinephrine Bitartrate API Sales by Region
 - 6.1.1 APAC Norepinephrine Bitartrate API Sales by Region (2019-2024)
 - 6.1.2 APAC Norepinephrine Bitartrate API Revenue by Region (2019-2024)
- 6.2 APAC Norepinephrine Bitartrate API Sales by Type
- 6.3 APAC Norepinephrine Bitartrate API Sales by Application
- 6.4 China
- 6.5 Japan
- 6.6 South Korea
- 6.7 Southeast Asia
- 6.8 India
- 6.9 Australia
- 6.10 China Taiwan

7 EUROPE

- 7.1 Europe Norepinephrine Bitartrate API by Country
 - 7.1.1 Europe Norepinephrine Bitartrate API Sales by Country (2019-2024)
 - 7.1.2 Europe Norepinephrine Bitartrate API Revenue by Country (2019-2024)
- 7.2 Europe Norepinephrine Bitartrate API Sales by Type
- 7.3 Europe Norepinephrine Bitartrate API Sales by Application
- 7.4 Germany
- 7.5 France



- 7.6 UK
- 7.7 Italy
- 7.8 Russia

8 MIDDLE EAST & AFRICA

- 8.1 Middle East & Africa Norepinephrine Bitartrate API by Country
- 8.1.1 Middle East & Africa Norepinephrine Bitartrate API Sales by Country (2019-2024)
- 8.1.2 Middle East & Africa Norepinephrine Bitartrate API Revenue by Country (2019-2024)
- 8.2 Middle East & Africa Norepinephrine Bitartrate API Sales by Type
- 8.3 Middle East & Africa Norepinephrine Bitartrate API Sales by Application
- 8.4 Egypt
- 8.5 South Africa
- 8.6 Israel
- 8.7 Turkey
- 8.8 GCC Countries

9 MARKET DRIVERS, CHALLENGES AND TRENDS

- 9.1 Market Drivers & Growth Opportunities
- 9.2 Market Challenges & Risks
- 9.3 Industry Trends

10 MANUFACTURING COST STRUCTURE ANALYSIS

- 10.1 Raw Material and Suppliers
- 10.2 Manufacturing Cost Structure Analysis of Norepinephrine Bitartrate API
- 10.3 Manufacturing Process Analysis of Norepinephrine Bitartrate API
- 10.4 Industry Chain Structure of Norepinephrine Bitartrate API

11 MARKETING, DISTRIBUTORS AND CUSTOMER

- 11.1 Sales Channel
 - 11.1.1 Direct Channels
 - 11.1.2 Indirect Channels
- 11.2 Norepinephrine Bitartrate API Distributors
- 11.3 Norepinephrine Bitartrate API Customer



12 WORLD FORECAST REVIEW FOR NOREPINEPHRINE BITARTRATE API BY GEOGRAPHIC REGION

- 12.1 Global Norepinephrine Bitartrate API Market Size Forecast by Region
 - 12.1.1 Global Norepinephrine Bitartrate API Forecast by Region (2025-2030)
- 12.1.2 Global Norepinephrine Bitartrate API Annual Revenue Forecast by Region (2025-2030)
- 12.2 Americas Forecast by Country
- 12.3 APAC Forecast by Region
- 12.4 Europe Forecast by Country
- 12.5 Middle East & Africa Forecast by Country
- 12.6 Global Norepinephrine Bitartrate API Forecast by Type
- 12.7 Global Norepinephrine Bitartrate API Forecast by Application

13 KEY PLAYERS ANALYSIS

- 13.1 Tecoland
 - 13.1.1 Tecoland Company Information
 - 13.1.2 Tecoland Norepinephrine Bitartrate API Product Portfolios and Specifications
- 13.1.3 Tecoland Norepinephrine Bitartrate API Sales, Revenue, Price and Gross Margin (2019-2024)
 - 13.1.4 Tecoland Main Business Overview
 - 13.1.5 Tecoland Latest Developments
- 13.2 VulcanChem
 - 13.2.1 VulcanChem Company Information
- 13.2.2 VulcanChem Norepinephrine Bitartrate API Product Portfolios and Specifications
- 13.2.3 VulcanChem Norepinephrine Bitartrate API Sales, Revenue, Price and Gross Margin (2019-2024)
 - 13.2.4 VulcanChem Main Business Overview
 - 13.2.5 VulcanChem Latest Developments
- 13.3 Jigs chemical
 - 13.3.1 Jigs chemical Company Information
- 13.3.2 Jigs chemical Norepinephrine Bitartrate API Product Portfolios and Specifications
- 13.3.3 Jigs chemical Norepinephrine Bitartrate API Sales, Revenue, Price and Gross Margin (2019-2024)
 - 13.3.4 Jigs chemical Main Business Overview



- 13.3.5 Jigs chemical Latest Developments
- 13.4 Pharmaffiliates
- 13.4.1 Pharmaffiliates Company Information
- 13.4.2 Pharmaffiliates Norepinephrine Bitartrate API Product Portfolios and Specifications
- 13.4.3 Pharmaffiliates Norepinephrine Bitartrate API Sales, Revenue, Price and Gross Margin (2019-2024)
 - 13.4.4 Pharmaffiliates Main Business Overview
 - 13.4.5 Pharmaffiliates Latest Developments
- 13.5 Hangzhou Keying Chem
- 13.5.1 Hangzhou Keying Chem Company Information
- 13.5.2 Hangzhou Keying Chem Norepinephrine Bitartrate API Product Portfolios and Specifications
- 13.5.3 Hangzhou Keying Chem Norepinephrine Bitartrate API Sales, Revenue, Price and Gross Margin (2019-2024)
 - 13.5.4 Hangzhou Keying Chem Main Business Overview
 - 13.5.5 Hangzhou Keying Chem Latest Developments
- 13.6 Hairuichem
 - 13.6.1 Hairuichem Company Information
 - 13.6.2 Hairuichem Norepinephrine Bitartrate API Product Portfolios and Specifications
- 13.6.3 Hairuichem Norepinephrine Bitartrate API Sales, Revenue, Price and Gross Margin (2019-2024)
 - 13.6.4 Hairuichem Main Business Overview
 - 13.6.5 Hairuichem Latest Developments
- 13.7 001CHEMICAL
 - 13.7.1 001CHEMICAL Company Information
- 13.7.2 001CHEMICAL Norepinephrine Bitartrate API Product Portfolios and Specifications
- 13.7.3 001CHEMICAL Norepinephrine Bitartrate API Sales, Revenue, Price and Gross Margin (2019-2024)
 - 13.7.4 001CHEMICAL Main Business Overview
 - 13.7.5 001CHEMICAL Latest Developments
- 13.8 Dynasty Chemicals (Ningbo)
 - 13.8.1 Dynasty Chemicals (Ningbo) Company Information
- 13.8.2 Dynasty Chemicals (Ningbo) Norepinephrine Bitartrate API Product Portfolios and Specifications
- 13.8.3 Dynasty Chemicals (Ningbo) Norepinephrine Bitartrate API Sales, Revenue, Price and Gross Margin (2019-2024)
 - 13.8.4 Dynasty Chemicals (Ningbo) Main Business Overview



- 13.8.5 Dynasty Chemicals (Ningbo) Latest Developments
- 13.9 Syntechem
 - 13.9.1 Syntechem Company Information
 - 13.9.2 Syntechem Norepinephrine Bitartrate API Product Portfolios and Specifications
- 13.9.3 Syntechem Norepinephrine Bitartrate API Sales, Revenue, Price and Gross Margin (2019-2024)
 - 13.9.4 Syntechem Main Business Overview
 - 13.9.5 Syntechem Latest Developments

14 RESEARCH FINDINGS AND CONCLUSION



List Of Tables

LIST OF TABLES

- Table 1. Norepinephrine Bitartrate API Annual Sales CAGR by Geographic Region (2019, 2023 & 2030) & (\$ millions)
- Table 2. Norepinephrine Bitartrate API Annual Sales CAGR by Country/Region (2019, 2023 & 2030) & (\$ millions)
- Table 3. Major Players of Min Purity Less Than 98%
- Table 4. Major Players of Min Purity 98%-99%
- Table 5. Major Players of Min Purity More Than 99%
- Table 6. Global Norepinephrine Bitartrate API Sales by Type (2019-2024) & (MT)
- Table 7. Global Norepinephrine Bitartrate API Sales Market Share by Type (2019-2024)
- Table 8. Global Norepinephrine Bitartrate API Revenue by Type (2019-2024) & (\$ million)
- Table 9. Global Norepinephrine Bitartrate API Revenue Market Share by Type (2019-2024)
- Table 10. Global Norepinephrine Bitartrate API Sale Price by Type (2019-2024) & (USD/MT)
- Table 11. Global Norepinephrine Bitartrate API Sales by Application (2019-2024) & (MT)
- Table 12. Global Norepinephrine Bitartrate API Sales Market Share by Application (2019-2024)
- Table 13. Global Norepinephrine Bitartrate API Revenue by Application (2019-2024)
- Table 14. Global Norepinephrine Bitartrate API Revenue Market Share by Application (2019-2024)
- Table 15. Global Norepinephrine Bitartrate API Sale Price by Application (2019-2024) & (USD/MT)
- Table 16. Global Norepinephrine Bitartrate API Sales by Company (2019-2024) & (MT)
- Table 17. Global Norepinephrine Bitartrate API Sales Market Share by Company (2019-2024)
- Table 18. Global Norepinephrine Bitartrate API Revenue by Company (2019-2024) (\$ Millions)
- Table 19. Global Norepinephrine Bitartrate API Revenue Market Share by Company (2019-2024)
- Table 20. Global Norepinephrine Bitartrate API Sale Price by Company (2019-2024) & (USD/MT)
- Table 21. Key Manufacturers Norepinephrine Bitartrate API Producing Area Distribution and Sales Area



- Table 22. Players Norepinephrine Bitartrate API Products Offered
- Table 23. Norepinephrine Bitartrate API Concentration Ratio (CR3, CR5 and CR10) & (2019-2024)
- Table 24. New Products and Potential Entrants
- Table 25. Mergers & Acquisitions, Expansion
- Table 26. Global Norepinephrine Bitartrate API Sales by Geographic Region (2019-2024) & (MT)
- Table 27. Global Norepinephrine Bitartrate API Sales Market Share Geographic Region (2019-2024)
- Table 28. Global Norepinephrine Bitartrate API Revenue by Geographic Region (2019-2024) & (\$ millions)
- Table 29. Global Norepinephrine Bitartrate API Revenue Market Share by Geographic Region (2019-2024)
- Table 30. Global Norepinephrine Bitartrate API Sales by Country/Region (2019-2024) & (MT)
- Table 31. Global Norepinephrine Bitartrate API Sales Market Share by Country/Region (2019-2024)
- Table 32. Global Norepinephrine Bitartrate API Revenue by Country/Region (2019-2024) & (\$ millions)
- Table 33. Global Norepinephrine Bitartrate API Revenue Market Share by Country/Region (2019-2024)
- Table 34. Americas Norepinephrine Bitartrate API Sales by Country (2019-2024) & (MT)
- Table 35. Americas Norepinephrine Bitartrate API Sales Market Share by Country (2019-2024)
- Table 36. Americas Norepinephrine Bitartrate API Revenue by Country (2019-2024) & (\$ Millions)
- Table 37. Americas Norepinephrine Bitartrate API Revenue Market Share by Country (2019-2024)
- Table 38. Americas Norepinephrine Bitartrate API Sales by Type (2019-2024) & (MT)
- Table 39. Americas Norepinephrine Bitartrate API Sales by Application (2019-2024) & (MT)
- Table 40. APAC Norepinephrine Bitartrate API Sales by Region (2019-2024) & (MT)
- Table 41. APAC Norepinephrine Bitartrate API Sales Market Share by Region (2019-2024)
- Table 42. APAC Norepinephrine Bitartrate API Revenue by Region (2019-2024) & (\$ Millions)
- Table 43. APAC Norepinephrine Bitartrate API Revenue Market Share by Region (2019-2024)
- Table 44. APAC Norepinephrine Bitartrate API Sales by Type (2019-2024) & (MT)



- Table 45. APAC Norepinephrine Bitartrate API Sales by Application (2019-2024) & (MT)
- Table 46. Europe Norepinephrine Bitartrate API Sales by Country (2019-2024) & (MT)
- Table 47. Europe Norepinephrine Bitartrate API Sales Market Share by Country (2019-2024)
- Table 48. Europe Norepinephrine Bitartrate API Revenue by Country (2019-2024) & (\$ Millions)
- Table 49. Europe Norepinephrine Bitartrate API Revenue Market Share by Country (2019-2024)
- Table 50. Europe Norepinephrine Bitartrate API Sales by Type (2019-2024) & (MT)
- Table 51. Europe Norepinephrine Bitartrate API Sales by Application (2019-2024) & (MT)
- Table 52. Middle East & Africa Norepinephrine Bitartrate API Sales by Country (2019-2024) & (MT)
- Table 53. Middle East & Africa Norepinephrine Bitartrate API Sales Market Share by Country (2019-2024)
- Table 54. Middle East & Africa Norepinephrine Bitartrate API Revenue by Country (2019-2024) & (\$ Millions)
- Table 55. Middle East & Africa Norepinephrine Bitartrate API Revenue Market Share by Country (2019-2024)
- Table 56. Middle East & Africa Norepinephrine Bitartrate API Sales by Type (2019-2024) & (MT)
- Table 57. Middle East & Africa Norepinephrine Bitartrate API Sales by Application (2019-2024) & (MT)
- Table 58. Key Market Drivers & Growth Opportunities of Norepinephrine Bitartrate API
- Table 59. Key Market Challenges & Risks of Norepinephrine Bitartrate API
- Table 60. Key Industry Trends of Norepinephrine Bitartrate API
- Table 61. Norepinephrine Bitartrate API Raw Material
- Table 62. Key Suppliers of Raw Materials
- Table 63. Norepinephrine Bitartrate API Distributors List
- Table 64. Norepinephrine Bitartrate API Customer List
- Table 65. Global Norepinephrine Bitartrate API Sales Forecast by Region (2025-2030) & (MT)
- Table 66. Global Norepinephrine Bitartrate API Revenue Forecast by Region (2025-2030) & (\$ millions)
- Table 67. Americas Norepinephrine Bitartrate API Sales Forecast by Country (2025-2030) & (MT)
- Table 68. Americas Norepinephrine Bitartrate API Revenue Forecast by Country (2025-2030) & (\$ millions)
- Table 69. APAC Norepinephrine Bitartrate API Sales Forecast by Region (2025-2030) &



(MT)

Table 70. APAC Norepinephrine Bitartrate API Revenue Forecast by Region (2025-2030) & (\$ millions)

Table 71. Europe Norepinephrine Bitartrate API Sales Forecast by Country (2025-2030) & (MT)

Table 72. Europe Norepinephrine Bitartrate API Revenue Forecast by Country (2025-2030) & (\$ millions)

Table 73. Middle East & Africa Norepinephrine Bitartrate API Sales Forecast by Country (2025-2030) & (MT)

Table 74. Middle East & Africa Norepinephrine Bitartrate API Revenue Forecast by Country (2025-2030) & (\$ millions)

Table 75. Global Norepinephrine Bitartrate API Sales Forecast by Type (2025-2030) & (MT)

Table 76. Global Norepinephrine Bitartrate API Revenue Forecast by Type (2025-2030) & (\$ Millions)

Table 77. Global Norepinephrine Bitartrate API Sales Forecast by Application (2025-2030) & (MT)

Table 78. Global Norepinephrine Bitartrate API Revenue Forecast by Application (2025-2030) & (\$ Millions)

Table 79. Tecoland Basic Information, Norepinephrine Bitartrate API Manufacturing Base, Sales Area and Its Competitors

Table 80. Tecoland Norepinephrine Bitartrate API Product Portfolios and Specifications

Table 81. Tecoland Norepinephrine Bitartrate API Sales (MT), Revenue (\$ Million),

Price (USD/MT) and Gross Margin (2019-2024)

Table 82. Tecoland Main Business

Table 83. Tecoland Latest Developments

Table 84. VulcanChem Basic Information, Norepinephrine Bitartrate API Manufacturing Base, Sales Area and Its Competitors

Table 85. VulcanChem Norepinephrine Bitartrate API Product Portfolios and Specifications

Table 86. VulcanChem Norepinephrine Bitartrate API Sales (MT), Revenue (\$ Million), Price (USD/MT) and Gross Margin (2019-2024)

Table 87. VulcanChem Main Business

Table 88. VulcanChem Latest Developments

Table 89. Jigs chemical Basic Information, Norepinephrine Bitartrate API Manufacturing Base, Sales Area and Its Competitors

Table 90. Jigs chemical Norepinephrine Bitartrate API Product Portfolios and Specifications

Table 91. Jigs chemical Norepinephrine Bitartrate API Sales (MT), Revenue (\$ Million),



Price (USD/MT) and Gross Margin (2019-2024)

Table 92. Jigs chemical Main Business

Table 93. Jigs chemical Latest Developments

Table 94. Pharmaffiliates Basic Information, Norepinephrine Bitartrate API

Manufacturing Base, Sales Area and Its Competitors

Table 95. Pharmaffiliates Norepinephrine Bitartrate API Product Portfolios and Specifications

Table 96. Pharmaffiliates Norepinephrine Bitartrate API Sales (MT), Revenue (\$

Million), Price (USD/MT) and Gross Margin (2019-2024)

Table 97. Pharmaffiliates Main Business

Table 98. Pharmaffiliates Latest Developments

Table 99. Hangzhou Keying Chem Basic Information, Norepinephrine Bitartrate API

Manufacturing Base, Sales Area and Its Competitors

Table 100. Hangzhou Keying Chem Norepinephrine Bitartrate API Product Portfolios and Specifications

Table 101. Hangzhou Keying Chem Norepinephrine Bitartrate API Sales (MT), Revenue (\$ Million), Price (USD/MT) and Gross Margin (2019-2024)

Table 102. Hangzhou Keying Chem Main Business

Table 103. Hangzhou Keying Chem Latest Developments

Table 104. Hairuichem Basic Information, Norepinephrine Bitartrate API Manufacturing

Base, Sales Area and Its Competitors

Table 105. Hairuichem Norepinephrine Bitartrate API Product Portfolios and Specifications

Table 106. Hairuichem Norepinephrine Bitartrate API Sales (MT), Revenue (\$ Million),

Price (USD/MT) and Gross Margin (2019-2024)

Table 107. Hairuichem Main Business

Table 108. Hairuichem Latest Developments

Table 109. 001CHEMICAL Basic Information, Norepinephrine Bitartrate API

Manufacturing Base, Sales Area and Its Competitors

Table 110. 001CHEMICAL Norepinephrine Bitartrate API Product Portfolios and Specifications

Table 111. 001CHEMICAL Norepinephrine Bitartrate API Sales (MT), Revenue (\$

Million), Price (USD/MT) and Gross Margin (2019-2024)

Table 112. 001CHEMICAL Main Business

Table 113. 001CHEMICAL Latest Developments

Table 114. Dynasty Chemicals (Ningbo) Basic Information, Norepinephrine Bitartrate

API Manufacturing Base, Sales Area and Its Competitors

Table 115. Dynasty Chemicals (Ningbo) Norepinephrine Bitartrate API Product Portfolios and Specifications



Table 116. Dynasty Chemicals (Ningbo) Norepinephrine Bitartrate API Sales (MT),

Revenue (\$ Million), Price (USD/MT) and Gross Margin (2019-2024)

Table 117. Dynasty Chemicals (Ningbo) Main Business

Table 118. Dynasty Chemicals (Ningbo) Latest Developments

Table 119. Syntechem Basic Information, Norepinephrine Bitartrate API Manufacturing

Base, Sales Area and Its Competitors

Table 120. Syntechem Norepinephrine Bitartrate API Product Portfolios and

Specifications

Table 121. Syntechem Norepinephrine Bitartrate API Sales (MT), Revenue (\$ Million),

Price (USD/MT) and Gross Margin (2019-2024)

Table 122. Syntechem Main Business

Table 123. Syntechem Latest Developments



List Of Figures

LIST OF FIGURES

- Figure 1. Picture of Norepinephrine Bitartrate API
- Figure 2. Norepinephrine Bitartrate API Report Years Considered
- Figure 3. Research Objectives
- Figure 4. Research Methodology
- Figure 5. Research Process and Data Source
- Figure 6. Global Norepinephrine Bitartrate API Sales Growth Rate 2019-2030 (MT)
- Figure 7. Global Norepinephrine Bitartrate API Revenue Growth Rate 2019-2030 (\$ Millions)
- Figure 8. Norepinephrine Bitartrate API Sales by Region (2019, 2023 & 2030) & (\$ Millions)
- Figure 9. Product Picture of Min Purity Less Than 98%
- Figure 10. Product Picture of Min Purity 98%-99%
- Figure 11. Product Picture of Min Purity More Than 99%
- Figure 12. Global Norepinephrine Bitartrate API Sales Market Share by Type in 2023
- Figure 13. Global Norepinephrine Bitartrate API Revenue Market Share by Type (2019-2024)
- Figure 14. Norepinephrine Bitartrate API Consumed in Research
- Figure 15. Global Norepinephrine Bitartrate API Market: Research (2019-2024) & (MT)
- Figure 16. Norepinephrine Bitartrate API Consumed in Pharmaceutical
- Figure 17. Global Norepinephrine Bitartrate API Market: Pharmaceutical (2019-2024) & (MT)
- Figure 18. Global Norepinephrine Bitartrate API Sales Market Share by Application (2023)
- Figure 19. Global Norepinephrine Bitartrate API Revenue Market Share by Application in 2023
- Figure 20. Norepinephrine Bitartrate API Sales Market by Company in 2023 (MT)
- Figure 21. Global Norepinephrine Bitartrate API Sales Market Share by Company in 2023
- Figure 22. Norepinephrine Bitartrate API Revenue Market by Company in 2023 (\$ Million)
- Figure 23. Global Norepinephrine Bitartrate API Revenue Market Share by Company in 2023
- Figure 24. Global Norepinephrine Bitartrate API Sales Market Share by Geographic Region (2019-2024)
- Figure 25. Global Norepinephrine Bitartrate API Revenue Market Share by Geographic



- Region in 2023
- Figure 26. Americas Norepinephrine Bitartrate API Sales 2019-2024 (MT)
- Figure 27. Americas Norepinephrine Bitartrate API Revenue 2019-2024 (\$ Millions)
- Figure 28. APAC Norepinephrine Bitartrate API Sales 2019-2024 (MT)
- Figure 29. APAC Norepinephrine Bitartrate API Revenue 2019-2024 (\$ Millions)
- Figure 30. Europe Norepinephrine Bitartrate API Sales 2019-2024 (MT)
- Figure 31. Europe Norepinephrine Bitartrate API Revenue 2019-2024 (\$ Millions)
- Figure 32. Middle East & Africa Norepinephrine Bitartrate API Sales 2019-2024 (MT)
- Figure 33. Middle East & Africa Norepinephrine Bitartrate API Revenue 2019-2024 (\$ Millions)
- Figure 34. Americas Norepinephrine Bitartrate API Sales Market Share by Country in 2023
- Figure 35. Americas Norepinephrine Bitartrate API Revenue Market Share by Country in 2023
- Figure 36. Americas Norepinephrine Bitartrate API Sales Market Share by Type (2019-2024)
- Figure 37. Americas Norepinephrine Bitartrate API Sales Market Share by Application (2019-2024)
- Figure 38. United States Norepinephrine Bitartrate API Revenue Growth 2019-2024 (\$ Millions)
- Figure 39. Canada Norepinephrine Bitartrate API Revenue Growth 2019-2024 (\$ Millions)
- Figure 40. Mexico Norepinephrine Bitartrate API Revenue Growth 2019-2024 (\$ Millions)
- Figure 41. Brazil Norepinephrine Bitartrate API Revenue Growth 2019-2024 (\$ Millions)
- Figure 42. APAC Norepinephrine Bitartrate API Sales Market Share by Region in 2023
- Figure 43. APAC Norepinephrine Bitartrate API Revenue Market Share by Regions in 2023
- Figure 44. APAC Norepinephrine Bitartrate API Sales Market Share by Type (2019-2024)
- Figure 45. APAC Norepinephrine Bitartrate API Sales Market Share by Application (2019-2024)
- Figure 46. China Norepinephrine Bitartrate API Revenue Growth 2019-2024 (\$ Millions)
- Figure 47. Japan Norepinephrine Bitartrate API Revenue Growth 2019-2024 (\$ Millions)
- Figure 48. South Korea Norepinephrine Bitartrate API Revenue Growth 2019-2024 (\$ Millions)
- Figure 49. Southeast Asia Norepinephrine Bitartrate API Revenue Growth 2019-2024 (\$ Millions)
- Figure 50. India Norepinephrine Bitartrate API Revenue Growth 2019-2024 (\$ Millions)



- Figure 51. Australia Norepinephrine Bitartrate API Revenue Growth 2019-2024 (\$ Millions)
- Figure 52. China Taiwan Norepinephrine Bitartrate API Revenue Growth 2019-2024 (\$ Millions)
- Figure 53. Europe Norepinephrine Bitartrate API Sales Market Share by Country in 2023
- Figure 54. Europe Norepinephrine Bitartrate API Revenue Market Share by Country in 2023
- Figure 55. Europe Norepinephrine Bitartrate API Sales Market Share by Type (2019-2024)
- Figure 56. Europe Norepinephrine Bitartrate API Sales Market Share by Application (2019-2024)
- Figure 57. Germany Norepinephrine Bitartrate API Revenue Growth 2019-2024 (\$ Millions)
- Figure 58. France Norepinephrine Bitartrate API Revenue Growth 2019-2024 (\$ Millions)
- Figure 59. UK Norepinephrine Bitartrate API Revenue Growth 2019-2024 (\$ Millions)
- Figure 60. Italy Norepinephrine Bitartrate API Revenue Growth 2019-2024 (\$ Millions)
- Figure 61. Russia Norepinephrine Bitartrate API Revenue Growth 2019-2024 (\$ Millions)
- Figure 62. Middle East & Africa Norepinephrine Bitartrate API Sales Market Share by Country in 2023
- Figure 63. Middle East & Africa Norepinephrine Bitartrate API Revenue Market Share by Country in 2023
- Figure 64. Middle East & Africa Norepinephrine Bitartrate API Sales Market Share by Type (2019-2024)
- Figure 65. Middle East & Africa Norepinephrine Bitartrate API Sales Market Share by Application (2019-2024)
- Figure 66. Egypt Norepinephrine Bitartrate API Revenue Growth 2019-2024 (\$ Millions)
- Figure 67. South Africa Norepinephrine Bitartrate API Revenue Growth 2019-2024 (\$ Millions)
- Figure 68. Israel Norepinephrine Bitartrate API Revenue Growth 2019-2024 (\$ Millions)
- Figure 69. Turkey Norepinephrine Bitartrate API Revenue Growth 2019-2024 (\$ Millions)
- Figure 70. GCC Country Norepinephrine Bitartrate API Revenue Growth 2019-2024 (\$ Millions)
- Figure 71. Manufacturing Cost Structure Analysis of Norepinephrine Bitartrate API in 2023
- Figure 72. Manufacturing Process Analysis of Norepinephrine Bitartrate API



Figure 73. Industry Chain Structure of Norepinephrine Bitartrate API

Figure 74. Channels of Distribution

Figure 75. Global Norepinephrine Bitartrate API Sales Market Forecast by Region (2025-2030)

Figure 76. Global Norepinephrine Bitartrate API Revenue Market Share Forecast by Region (2025-2030)

Figure 77. Global Norepinephrine Bitartrate API Sales Market Share Forecast by Type (2025-2030)

Figure 78. Global Norepinephrine Bitartrate API Revenue Market Share Forecast by Type (2025-2030)

Figure 79. Global Norepinephrine Bitartrate API Sales Market Share Forecast by Application (2025-2030)

Figure 80. Global Norepinephrine Bitartrate API Revenue Market Share Forecast by Application (2025-2030)



I would like to order

Product name: Global Norepinephrine Bitartrate API Market Growth 2024-2030

Product link: https://marketpublishers.com/r/G59D571A3E81EN.html

Price: US\$ 3,660.00 (Single User License / Electronic Delivery)

If you want to order Corporate License or Hard Copy, please, contact our Customer

Service:

info@marketpublishers.com

Payment

To pay by Credit Card (Visa, MasterCard, American Express, PayPal), please, click button on product page https://marketpublishers.com/r/G59D571A3E81EN.html

To pay by Wire Transfer, please, fill in your contact details in the form below:

First name:	
Last name:	
Email:	
Company:	
Address:	
City:	
Zip code:	
Country:	
Tel:	
Fax:	
Your message:	
	**All fields are required
	Custumer signature

Please, note that by ordering from marketpublishers.com you are agreeing to our Terms & Conditions at https://marketpublishers.com/docs/terms.html

To place an order via fax simply print this form, fill in the information below and fax the completed form to +44 20 7900 3970