

# Global Non-Slip Material Rolls Market Growth 2024-2030

https://marketpublishers.com/r/GC74E9A0CB83EN.html

Date: June 2024

Pages: 88

Price: US\$ 3,660.00 (Single User License)

ID: GC74E9A0CB83EN

# **Abstracts**

The report requires updating with new data and is sent in 48 hours after order is placed.

According to our LPI (LP Information) latest study, the global Non-Slip Material Rolls market size was valued at US\$ million in 2023. With growing demand in downstream market, the Non-Slip Material Rolls is forecast to a readjusted size of US\$ million by 2030 with a CAGR of % during review period.

The research report highlights the growth potential of the global Non-Slip Material Rolls market. Non-Slip Material Rolls are expected to show stable growth in the future market. However, product differentiation, reducing costs, and supply chain optimization remain crucial for the widespread adoption of Non-Slip Material Rolls. Market players need to invest in research and development, forge strategic partnerships, and align their offerings with evolving consumer preferences to capitalize on the immense opportunities presented by the Non-Slip Material Rolls market.

Non-Slip Material Rolls can simply cut the section or shape and grip anything with ease. They fit discreetly under items in the clinic or home.

#### Key Features:

The report on Non-Slip Material Rolls market reflects various aspects and provide valuable insights into the industry.

Market Size and Growth: The research report provide an overview of the current size and growth of the Non-Slip Material Rolls market. It may include historical data, market segmentation by Type (e.g., Rubber Materials, Silicone Materials), and regional



#### breakdowns.

Market Drivers and Challenges: The report can identify and analyse the factors driving the growth of the Non-Slip Material Rolls market, such as government regulations, environmental concerns, technological advancements, and changing consumer preferences. It can also highlight the challenges faced by the industry, including infrastructure limitations, range anxiety, and high upfront costs.

Competitive Landscape: The research report provides analysis of the competitive landscape within the Non-Slip Material Rolls market. It includes profiles of key players, their market share, strategies, and product offerings. The report can also highlight emerging players and their potential impact on the market.

Technological Developments: The research report can delve into the latest technological developments in the Non-Slip Material Rolls industry. This include advancements in Non-Slip Material Rolls technology, Non-Slip Material Rolls new entrants, Non-Slip Material Rolls new investment, and other innovations that are shaping the future of Non-Slip Material Rolls.

Downstream Procumbent Preference: The report can shed light on customer procumbent behaviour and adoption trends in the Non-Slip Material Rolls market. It includes factors influencing customer 'purchasing decisions, preferences for Non-Slip Material Rolls product.

Government Policies and Incentives: The research report analyse the impact of government policies and incentives on the Non-Slip Material Rolls market. This may include an assessment of regulatory frameworks, subsidies, tax incentives, and other measures aimed at promoting Non-Slip Material Rolls market. The report also evaluates the effectiveness of these policies in driving market growth.

Environmental Impact and Sustainability: The research report assess the environmental impact and sustainability aspects of the Non-Slip Material Rolls market.

Market Forecasts and Future Outlook: Based on the analysis conducted, the research report provide market forecasts and outlook for the Non-Slip Material Rolls industry. This includes projections of market size, growth rates, regional trends, and predictions on technological advancements and policy developments.

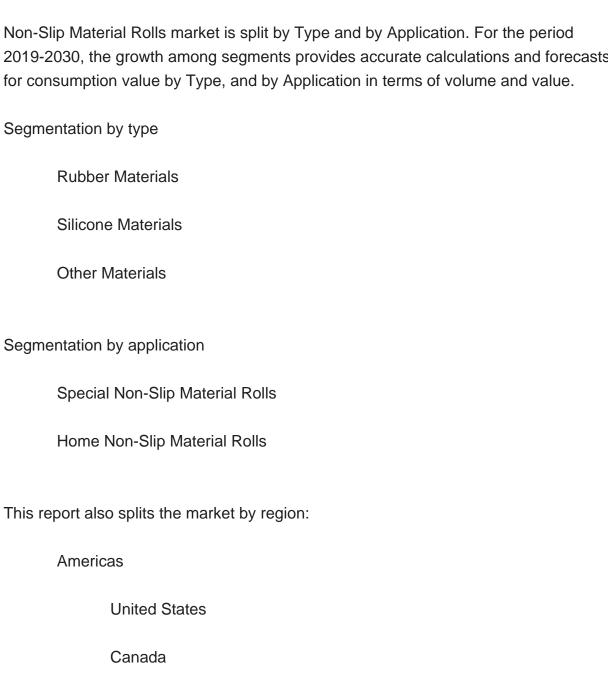
Recommendations and Opportunities: The report conclude with recommendations for



industry stakeholders, policymakers, and investors. It highlights potential opportunities for market players to capitalize on emerging trends, overcome challenges, and contribute to the growth and development of the Non-Slip Material Rolls market.

# Market Segmentation:

2019-2030, the growth among segments provides accurate calculations and forecasts

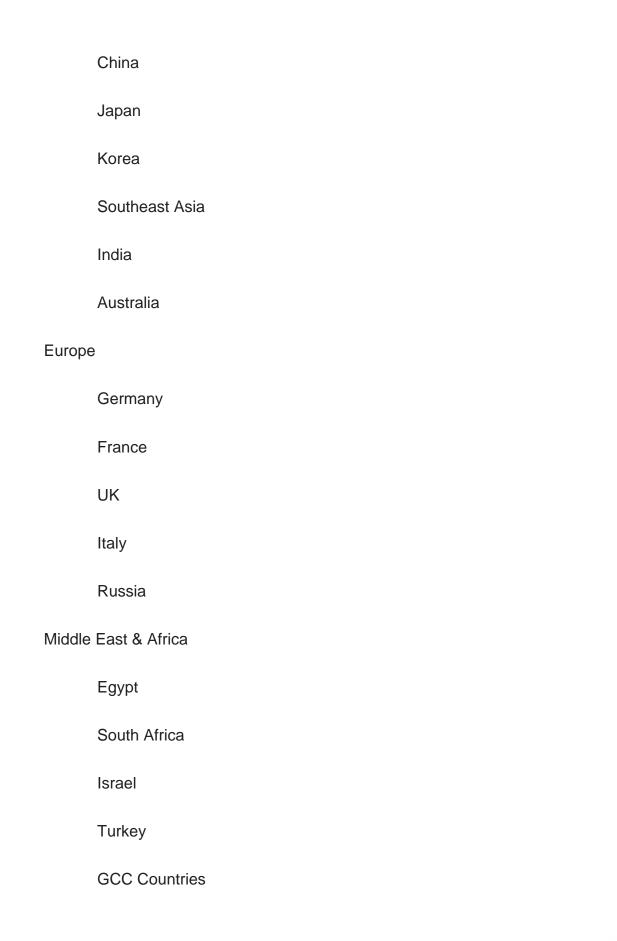


Mexico

Brazil

**APAC** 

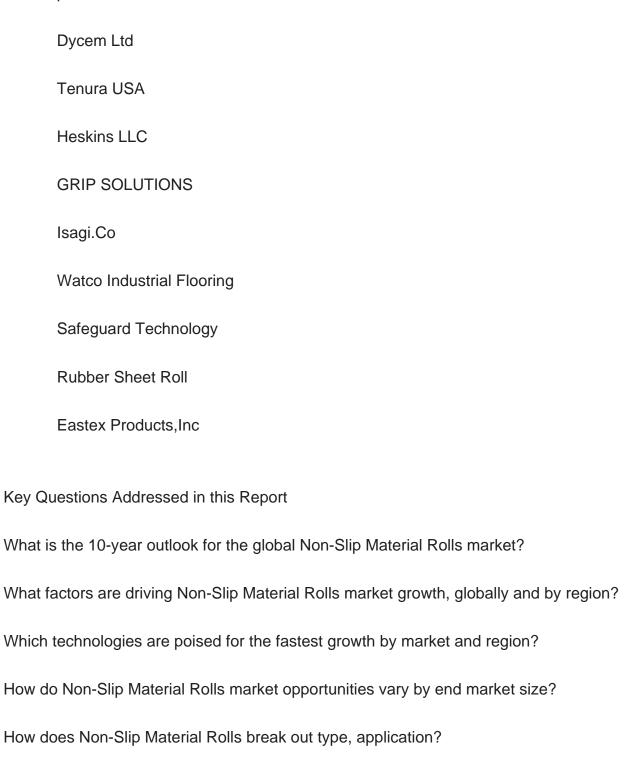




The below companies that are profiled have been selected based on inputs gathered



from primary experts and analyzing the company's coverage, product portfolio, its market penetration.





# **Contents**

#### 1 SCOPE OF THE REPORT

- 1.1 Market Introduction
- 1.2 Years Considered
- 1.3 Research Objectives
- 1.4 Market Research Methodology
- 1.5 Research Process and Data Source
- 1.6 Economic Indicators
- 1.7 Currency Considered
- 1.8 Market Estimation Caveats

#### **2 EXECUTIVE SUMMARY**

- 2.1 World Market Overview
  - 2.1.1 Global Non-Slip Material Rolls Annual Sales 2019-2030
- 2.1.2 World Current & Future Analysis for Non-Slip Material Rolls by Geographic Region, 2019, 2023 & 2030
- 2.1.3 World Current & Future Analysis for Non-Slip Material Rolls by Country/Region, 2019, 2023 & 2030
- 2.2 Non-Slip Material Rolls Segment by Type
  - 2.2.1 Rubber Materials
  - 2.2.2 Silicone Materials
  - 2.2.3 Other Materials
- 2.3 Non-Slip Material Rolls Sales by Type
  - 2.3.1 Global Non-Slip Material Rolls Sales Market Share by Type (2019-2024)
  - 2.3.2 Global Non-Slip Material Rolls Revenue and Market Share by Type (2019-2024)
  - 2.3.3 Global Non-Slip Material Rolls Sale Price by Type (2019-2024)
- 2.4 Non-Slip Material Rolls Segment by Application
  - 2.4.1 Special Non-Slip Material Rolls
  - 2.4.2 Home Non-Slip Material Rolls
- 2.5 Non-Slip Material Rolls Sales by Application
  - 2.5.1 Global Non-Slip Material Rolls Sale Market Share by Application (2019-2024)
- 2.5.2 Global Non-Slip Material Rolls Revenue and Market Share by Application (2019-2024)
- 2.5.3 Global Non-Slip Material Rolls Sale Price by Application (2019-2024)

#### 3 GLOBAL NON-SLIP MATERIAL ROLLS BY COMPANY



- 3.1 Global Non-Slip Material Rolls Breakdown Data by Company
  - 3.1.1 Global Non-Slip Material Rolls Annual Sales by Company (2019-2024)
  - 3.1.2 Global Non-Slip Material Rolls Sales Market Share by Company (2019-2024)
- 3.2 Global Non-Slip Material Rolls Annual Revenue by Company (2019-2024)
  - 3.2.1 Global Non-Slip Material Rolls Revenue by Company (2019-2024)
  - 3.2.2 Global Non-Slip Material Rolls Revenue Market Share by Company (2019-2024)
- 3.3 Global Non-Slip Material Rolls Sale Price by Company
- 3.4 Key Manufacturers Non-Slip Material Rolls Producing Area Distribution, Sales Area, Product Type
  - 3.4.1 Key Manufacturers Non-Slip Material Rolls Product Location Distribution
  - 3.4.2 Players Non-Slip Material Rolls Products Offered
- 3.5 Market Concentration Rate Analysis
  - 3.5.1 Competition Landscape Analysis
  - 3.5.2 Concentration Ratio (CR3, CR5 and CR10) & (2019-2024)
- 3.6 New Products and Potential Entrants
- 3.7 Mergers & Acquisitions, Expansion

# 4 WORLD HISTORIC REVIEW FOR NON-SLIP MATERIAL ROLLS BY GEOGRAPHIC REGION

- 4.1 World Historic Non-Slip Material Rolls Market Size by Geographic Region (2019-2024)
  - 4.1.1 Global Non-Slip Material Rolls Annual Sales by Geographic Region (2019-2024)
- 4.1.2 Global Non-Slip Material Rolls Annual Revenue by Geographic Region (2019-2024)
- 4.2 World Historic Non-Slip Material Rolls Market Size by Country/Region (2019-2024)
- 4.2.1 Global Non-Slip Material Rolls Annual Sales by Country/Region (2019-2024)
- 4.2.2 Global Non-Slip Material Rolls Annual Revenue by Country/Region (2019-2024)
- 4.3 Americas Non-Slip Material Rolls Sales Growth
- 4.4 APAC Non-Slip Material Rolls Sales Growth
- 4.5 Europe Non-Slip Material Rolls Sales Growth
- 4.6 Middle East & Africa Non-Slip Material Rolls Sales Growth

#### **5 AMERICAS**

- 5.1 Americas Non-Slip Material Rolls Sales by Country
- 5.1.1 Americas Non-Slip Material Rolls Sales by Country (2019-2024)
- 5.1.2 Americas Non-Slip Material Rolls Revenue by Country (2019-2024)



- 5.2 Americas Non-Slip Material Rolls Sales by Type
- 5.3 Americas Non-Slip Material Rolls Sales by Application
- 5.4 United States
- 5.5 Canada
- 5.6 Mexico
- 5.7 Brazil

#### 6 APAC

- 6.1 APAC Non-Slip Material Rolls Sales by Region
- 6.1.1 APAC Non-Slip Material Rolls Sales by Region (2019-2024)
- 6.1.2 APAC Non-Slip Material Rolls Revenue by Region (2019-2024)
- 6.2 APAC Non-Slip Material Rolls Sales by Type
- 6.3 APAC Non-Slip Material Rolls Sales by Application
- 6.4 China
- 6.5 Japan
- 6.6 South Korea
- 6.7 Southeast Asia
- 6.8 India
- 6.9 Australia
- 6.10 China Taiwan

#### **7 EUROPE**

- 7.1 Europe Non-Slip Material Rolls by Country
  - 7.1.1 Europe Non-Slip Material Rolls Sales by Country (2019-2024)
  - 7.1.2 Europe Non-Slip Material Rolls Revenue by Country (2019-2024)
- 7.2 Europe Non-Slip Material Rolls Sales by Type
- 7.3 Europe Non-Slip Material Rolls Sales by Application
- 7.4 Germany
- 7.5 France
- 7.6 UK
- 7.7 Italy
- 7.8 Russia

#### **8 MIDDLE EAST & AFRICA**

- 8.1 Middle East & Africa Non-Slip Material Rolls by Country
  - 8.1.1 Middle East & Africa Non-Slip Material Rolls Sales by Country (2019-2024)



- 8.1.2 Middle East & Africa Non-Slip Material Rolls Revenue by Country (2019-2024)
- 8.2 Middle East & Africa Non-Slip Material Rolls Sales by Type
- 8.3 Middle East & Africa Non-Slip Material Rolls Sales by Application
- 8.4 Egypt
- 8.5 South Africa
- 8.6 Israel
- 8.7 Turkey
- 8.8 GCC Countries

### 9 MARKET DRIVERS, CHALLENGES AND TRENDS

- 9.1 Market Drivers & Growth Opportunities
- 9.2 Market Challenges & Risks
- 9.3 Industry Trends

#### 10 MANUFACTURING COST STRUCTURE ANALYSIS

- 10.1 Raw Material and Suppliers
- 10.2 Manufacturing Cost Structure Analysis of Non-Slip Material Rolls
- 10.3 Manufacturing Process Analysis of Non-Slip Material Rolls
- 10.4 Industry Chain Structure of Non-Slip Material Rolls

# 11 MARKETING, DISTRIBUTORS AND CUSTOMER

- 11.1 Sales Channel
  - 11.1.1 Direct Channels
  - 11.1.2 Indirect Channels
- 11.2 Non-Slip Material Rolls Distributors
- 11.3 Non-Slip Material Rolls Customer

# 12 WORLD FORECAST REVIEW FOR NON-SLIP MATERIAL ROLLS BY GEOGRAPHIC REGION

- 12.1 Global Non-Slip Material Rolls Market Size Forecast by Region
  - 12.1.1 Global Non-Slip Material Rolls Forecast by Region (2025-2030)
- 12.1.2 Global Non-Slip Material Rolls Annual Revenue Forecast by Region (2025-2030)
- 12.2 Americas Forecast by Country
- 12.3 APAC Forecast by Region



- 12.4 Europe Forecast by Country
- 12.5 Middle East & Africa Forecast by Country
- 12.6 Global Non-Slip Material Rolls Forecast by Type
- 12.7 Global Non-Slip Material Rolls Forecast by Application

#### 13 KEY PLAYERS ANALYSIS

- 13.1 Dycem Ltd
  - 13.1.1 Dycem Ltd Company Information
  - 13.1.2 Dycem Ltd Non-Slip Material Rolls Product Portfolios and Specifications
- 13.1.3 Dycem Ltd Non-Slip Material Rolls Sales, Revenue, Price and Gross Margin (2019-2024)
  - 13.1.4 Dycem Ltd Main Business Overview
- 13.1.5 Dycem Ltd Latest Developments
- 13.2 Tenura USA
  - 13.2.1 Tenura USA Company Information
  - 13.2.2 Tenura USA Non-Slip Material Rolls Product Portfolios and Specifications
- 13.2.3 Tenura USA Non-Slip Material Rolls Sales, Revenue, Price and Gross Margin (2019-2024)
  - 13.2.4 Tenura USA Main Business Overview
  - 13.2.5 Tenura USA Latest Developments
- 13.3 Heskins LLC
  - 13.3.1 Heskins LLC Company Information
  - 13.3.2 Heskins LLC Non-Slip Material Rolls Product Portfolios and Specifications
- 13.3.3 Heskins LLC Non-Slip Material Rolls Sales, Revenue, Price and Gross Margin (2019-2024)
  - 13.3.4 Heskins LLC Main Business Overview
  - 13.3.5 Heskins LLC Latest Developments
- 13.4 GRIP SOLUTIONS
  - 13.4.1 GRIP SOLUTIONS Company Information
- 13.4.2 GRIP SOLUTIONS Non-Slip Material Rolls Product Portfolios and

# **Specifications**

- 13.4.3 GRIP SOLUTIONS Non-Slip Material Rolls Sales, Revenue, Price and Gross Margin (2019-2024)
  - 13.4.4 GRIP SOLUTIONS Main Business Overview
  - 13.4.5 GRIP SOLUTIONS Latest Developments
- 13.5 Isagi.Co
  - 13.5.1 Isagi.Co Company Information
  - 13.5.2 Isagi.Co Non-Slip Material Rolls Product Portfolios and Specifications



- 13.5.3 Isagi.Co Non-Slip Material Rolls Sales, Revenue, Price and Gross Margin (2019-2024)
  - 13.5.4 Isagi.Co Main Business Overview
  - 13.5.5 Isagi.Co Latest Developments
- 13.6 Watco Industrial Flooring
  - 13.6.1 Watco Industrial Flooring Company Information
- 13.6.2 Watco Industrial Flooring Non-Slip Material Rolls Product Portfolios and Specifications
- 13.6.3 Watco Industrial Flooring Non-Slip Material Rolls Sales, Revenue, Price and Gross Margin (2019-2024)
  - 13.6.4 Watco Industrial Flooring Main Business Overview
  - 13.6.5 Watco Industrial Flooring Latest Developments
- 13.7 Safeguard Technology
  - 13.7.1 Safeguard Technology Company Information
- 13.7.2 Safeguard Technology Non-Slip Material Rolls Product Portfolios and Specifications
- 13.7.3 Safeguard Technology Non-Slip Material Rolls Sales, Revenue, Price and Gross Margin (2019-2024)
  - 13.7.4 Safeguard Technology Main Business Overview
  - 13.7.5 Safeguard Technology Latest Developments
- 13.8 Rubber Sheet Roll
  - 13.8.1 Rubber Sheet Roll Company Information
  - 13.8.2 Rubber Sheet Roll Non-Slip Material Rolls Product Portfolios and Specifications
- 13.8.3 Rubber Sheet Roll Non-Slip Material Rolls Sales, Revenue, Price and Gross Margin (2019-2024)
  - 13.8.4 Rubber Sheet Roll Main Business Overview
  - 13.8.5 Rubber Sheet Roll Latest Developments
- 13.9 Eastex Products, Inc
  - 13.9.1 Eastex Products, Inc Company Information
- 13.9.2 Eastex Products, Inc Non-Slip Material Rolls Product Portfolios and Specifications
- 13.9.3 Eastex Products,Inc Non-Slip Material Rolls Sales, Revenue, Price and Gross Margin (2019-2024)
  - 13.9.4 Eastex Products, Inc Main Business Overview
  - 13.9.5 Eastex Products, Inc Latest Developments

#### 14 RESEARCH FINDINGS AND CONCLUSION



# **List Of Tables**

#### LIST OF TABLES

- Table 1. Non-Slip Material Rolls Annual Sales CAGR by Geographic Region (2019, 2023 & 2030) & (\$ millions)
- Table 2. Non-Slip Material Rolls Annual Sales CAGR by Country/Region (2019, 2023 & 2030) & (\$ millions)
- Table 3. Major Players of Rubber Materials
- Table 4. Major Players of Silicone Materials
- Table 5. Major Players of Other Materials
- Table 6. Global Non-Slip Material Rolls Sales by Type (2019-2024) & (K Units)
- Table 7. Global Non-Slip Material Rolls Sales Market Share by Type (2019-2024)
- Table 8. Global Non-Slip Material Rolls Revenue by Type (2019-2024) & (\$ million)
- Table 9. Global Non-Slip Material Rolls Revenue Market Share by Type (2019-2024)
- Table 10. Global Non-Slip Material Rolls Sale Price by Type (2019-2024) & (US\$/Unit)
- Table 11. Global Non-Slip Material Rolls Sales by Application (2019-2024) & (K Units)
- Table 12. Global Non-Slip Material Rolls Sales Market Share by Application (2019-2024)
- Table 13. Global Non-Slip Material Rolls Revenue by Application (2019-2024)
- Table 14. Global Non-Slip Material Rolls Revenue Market Share by Application (2019-2024)
- Table 15. Global Non-Slip Material Rolls Sale Price by Application (2019-2024) & (US\$/Unit)
- Table 16. Global Non-Slip Material Rolls Sales by Company (2019-2024) & (K Units)
- Table 17. Global Non-Slip Material Rolls Sales Market Share by Company (2019-2024)
- Table 18. Global Non-Slip Material Rolls Revenue by Company (2019-2024) (\$ Millions)
- Table 19. Global Non-Slip Material Rolls Revenue Market Share by Company (2019-2024)
- Table 20. Global Non-Slip Material Rolls Sale Price by Company (2019-2024) & (US\$/Unit)
- Table 21. Key Manufacturers Non-Slip Material Rolls Producing Area Distribution and Sales Area
- Table 22. Players Non-Slip Material Rolls Products Offered
- Table 23. Non-Slip Material Rolls Concentration Ratio (CR3, CR5 and CR10) & (2019-2024)
- Table 24. New Products and Potential Entrants
- Table 25. Mergers & Acquisitions, Expansion
- Table 26. Global Non-Slip Material Rolls Sales by Geographic Region (2019-2024) & (K



# Units)

- Table 27. Global Non-Slip Material Rolls Sales Market Share Geographic Region (2019-2024)
- Table 28. Global Non-Slip Material Rolls Revenue by Geographic Region (2019-2024) & (\$ millions)
- Table 29. Global Non-Slip Material Rolls Revenue Market Share by Geographic Region (2019-2024)
- Table 30. Global Non-Slip Material Rolls Sales by Country/Region (2019-2024) & (K Units)
- Table 31. Global Non-Slip Material Rolls Sales Market Share by Country/Region (2019-2024)
- Table 32. Global Non-Slip Material Rolls Revenue by Country/Region (2019-2024) & (\$ millions)
- Table 33. Global Non-Slip Material Rolls Revenue Market Share by Country/Region (2019-2024)
- Table 34. Americas Non-Slip Material Rolls Sales by Country (2019-2024) & (K Units)
- Table 35. Americas Non-Slip Material Rolls Sales Market Share by Country (2019-2024)
- Table 36. Americas Non-Slip Material Rolls Revenue by Country (2019-2024) & (\$ Millions)
- Table 37. Americas Non-Slip Material Rolls Revenue Market Share by Country (2019-2024)
- Table 38. Americas Non-Slip Material Rolls Sales by Type (2019-2024) & (K Units)
- Table 39. Americas Non-Slip Material Rolls Sales by Application (2019-2024) & (K Units)
- Table 40. APAC Non-Slip Material Rolls Sales by Region (2019-2024) & (K Units)
- Table 41. APAC Non-Slip Material Rolls Sales Market Share by Region (2019-2024)
- Table 42. APAC Non-Slip Material Rolls Revenue by Region (2019-2024) & (\$ Millions)
- Table 43. APAC Non-Slip Material Rolls Revenue Market Share by Region (2019-2024)
- Table 44. APAC Non-Slip Material Rolls Sales by Type (2019-2024) & (K Units)
- Table 45. APAC Non-Slip Material Rolls Sales by Application (2019-2024) & (K Units)
- Table 46. Europe Non-Slip Material Rolls Sales by Country (2019-2024) & (K Units)
- Table 47. Europe Non-Slip Material Rolls Sales Market Share by Country (2019-2024)
- Table 48. Europe Non-Slip Material Rolls Revenue by Country (2019-2024) & (\$ Millions)
- Table 49. Europe Non-Slip Material Rolls Revenue Market Share by Country (2019-2024)
- Table 50. Europe Non-Slip Material Rolls Sales by Type (2019-2024) & (K Units)
- Table 51. Europe Non-Slip Material Rolls Sales by Application (2019-2024) & (K Units)
- Table 52. Middle East & Africa Non-Slip Material Rolls Sales by Country (2019-2024) &



(K Units)

Table 53. Middle East & Africa Non-Slip Material Rolls Sales Market Share by Country (2019-2024)

Table 54. Middle East & Africa Non-Slip Material Rolls Revenue by Country (2019-2024) & (\$ Millions)

Table 55. Middle East & Africa Non-Slip Material Rolls Revenue Market Share by Country (2019-2024)

Table 56. Middle East & Africa Non-Slip Material Rolls Sales by Type (2019-2024) & (K Units)

Table 57. Middle East & Africa Non-Slip Material Rolls Sales by Application (2019-2024) & (K Units)

Table 58. Key Market Drivers & Growth Opportunities of Non-Slip Material Rolls

Table 59. Key Market Challenges & Risks of Non-Slip Material Rolls

Table 60. Key Industry Trends of Non-Slip Material Rolls

Table 61. Non-Slip Material Rolls Raw Material

Table 62. Key Suppliers of Raw Materials

Table 63. Non-Slip Material Rolls Distributors List

Table 64. Non-Slip Material Rolls Customer List

Table 65. Global Non-Slip Material Rolls Sales Forecast by Region (2025-2030) & (K Units)

Table 66. Global Non-Slip Material Rolls Revenue Forecast by Region (2025-2030) & (\$ millions)

Table 67. Americas Non-Slip Material Rolls Sales Forecast by Country (2025-2030) & (K Units)

Table 68. Americas Non-Slip Material Rolls Revenue Forecast by Country (2025-2030) & (\$ millions)

Table 69. APAC Non-Slip Material Rolls Sales Forecast by Region (2025-2030) & (K Units)

Table 70. APAC Non-Slip Material Rolls Revenue Forecast by Region (2025-2030) & (\$ millions)

Table 71. Europe Non-Slip Material Rolls Sales Forecast by Country (2025-2030) & (K Units)

Table 72. Europe Non-Slip Material Rolls Revenue Forecast by Country (2025-2030) & (\$ millions)

Table 73. Middle East & Africa Non-Slip Material Rolls Sales Forecast by Country (2025-2030) & (K Units)

Table 74. Middle East & Africa Non-Slip Material Rolls Revenue Forecast by Country (2025-2030) & (\$ millions)

Table 75. Global Non-Slip Material Rolls Sales Forecast by Type (2025-2030) & (K



Units)

Table 76. Global Non-Slip Material Rolls Revenue Forecast by Type (2025-2030) & (\$ Millions)

Table 77. Global Non-Slip Material Rolls Sales Forecast by Application (2025-2030) & (K Units)

Table 78. Global Non-Slip Material Rolls Revenue Forecast by Application (2025-2030) & (\$ Millions)

Table 79. Dycem Ltd Basic Information, Non-Slip Material Rolls Manufacturing Base, Sales Area and Its Competitors

Table 80. Dycem Ltd Non-Slip Material Rolls Product Portfolios and Specifications

Table 81. Dycem Ltd Non-Slip Material Rolls Sales (K Units), Revenue (\$ Million), Price (US\$/Unit) and Gross Margin (2019-2024)

Table 82. Dycem Ltd Main Business

Table 83. Dycem Ltd Latest Developments

Table 84. Tenura USA Basic Information, Non-Slip Material Rolls Manufacturing Base,

Sales Area and Its Competitors

Table 85. Tenura USA Non-Slip Material Rolls Product Portfolios and Specifications

Table 86. Tenura USA Non-Slip Material Rolls Sales (K Units), Revenue (\$ Million),

Price (US\$/Unit) and Gross Margin (2019-2024)

Table 87. Tenura USA Main Business

Table 88. Tenura USA Latest Developments

Table 89. Heskins LLC Basic Information, Non-Slip Material Rolls Manufacturing Base,

Sales Area and Its Competitors

Table 90. Heskins LLC Non-Slip Material Rolls Product Portfolios and Specifications

Table 91. Heskins LLC Non-Slip Material Rolls Sales (K Units), Revenue (\$ Million),

Price (US\$/Unit) and Gross Margin (2019-2024)

Table 92. Heskins LLC Main Business

Table 93. Heskins LLC Latest Developments

Table 94. GRIP SOLUTIONS Basic Information, Non-Slip Material Rolls Manufacturing

Base, Sales Area and Its Competitors

Table 95. GRIP SOLUTIONS Non-Slip Material Rolls Product Portfolios and Specifications

Table 96. GRIP SOLUTIONS Non-Slip Material Rolls Sales (K Units), Revenue (\$ Million), Price (US\$/Unit) and Gross Margin (2019-2024)

Table 97. GRIP SOLUTIONS Main Business

Table 98. GRIP SOLUTIONS Latest Developments

Table 99. Isagi.Co Basic Information, Non-Slip Material Rolls Manufacturing Base,

Sales Area and Its Competitors

Table 100. Isagi.Co Non-Slip Material Rolls Product Portfolios and Specifications



Table 101. Isagi.Co Non-Slip Material Rolls Sales (K Units), Revenue (\$ Million), Price (US\$/Unit) and Gross Margin (2019-2024)

Table 102. Isagi.Co Main Business

Table 103. Isagi.Co Latest Developments

Table 104. Watco Industrial Flooring Basic Information, Non-Slip Material Rolls

Manufacturing Base, Sales Area and Its Competitors

Table 105. Watco Industrial Flooring Non-Slip Material Rolls Product Portfolios and Specifications

Table 106. Watco Industrial Flooring Non-Slip Material Rolls Sales (K Units), Revenue (\$ Million), Price (US\$/Unit) and Gross Margin (2019-2024)

Table 107. Watco Industrial Flooring Main Business

Table 108. Watco Industrial Flooring Latest Developments

Table 109. Safeguard Technology Basic Information, Non-Slip Material Rolls

Manufacturing Base, Sales Area and Its Competitors

Table 110. Safeguard Technology Non-Slip Material Rolls Product Portfolios and Specifications

Table 111. Safeguard Technology Non-Slip Material Rolls Sales (K Units), Revenue (\$ Million), Price (US\$/Unit) and Gross Margin (2019-2024)

Table 112. Safeguard Technology Main Business

Table 113. Safeguard Technology Latest Developments

Table 114. Rubber Sheet Roll Basic Information, Non-Slip Material Rolls Manufacturing Base, Sales Area and Its Competitors

Table 115. Rubber Sheet Roll Non-Slip Material Rolls Product Portfolios and Specifications

Table 116. Rubber Sheet Roll Non-Slip Material Rolls Sales (K Units), Revenue (\$ Million), Price (US\$/Unit) and Gross Margin (2019-2024)

Table 117. Rubber Sheet Roll Main Business

Table 118. Rubber Sheet Roll Latest Developments

Table 119. Eastex Products, Inc Basic Information, Non-Slip Material Rolls

Manufacturing Base, Sales Area and Its Competitors

Table 120. Eastex Products,Inc Non-Slip Material Rolls Product Portfolios and Specifications

Table 121. Eastex Products, Inc Non-Slip Material Rolls Sales (K Units), Revenue (\$ Million), Price (US\$/Unit) and Gross Margin (2019-2024)

Table 122. Eastex Products, Inc Main Business

Table 123. Eastex Products, Inc Latest Developments



# **List Of Figures**

#### **LIST OF FIGURES**

- Figure 1. Picture of Non-Slip Material Rolls
- Figure 2. Non-Slip Material Rolls Report Years Considered
- Figure 3. Research Objectives
- Figure 4. Research Methodology
- Figure 5. Research Process and Data Source
- Figure 6. Global Non-Slip Material Rolls Sales Growth Rate 2019-2030 (K Units)
- Figure 7. Global Non-Slip Material Rolls Revenue Growth Rate 2019-2030 (\$ Millions)
- Figure 8. Non-Slip Material Rolls Sales by Region (2019, 2023 & 2030) & (\$ Millions)
- Figure 9. Product Picture of Rubber Materials
- Figure 10. Product Picture of Silicone Materials
- Figure 11. Product Picture of Other Materials
- Figure 12. Global Non-Slip Material Rolls Sales Market Share by Type in 2023
- Figure 13. Global Non-Slip Material Rolls Revenue Market Share by Type (2019-2024)
- Figure 14. Non-Slip Material Rolls Consumed in Special Non-Slip Material Rolls
- Figure 15. Global Non-Slip Material Rolls Market: Special Non-Slip Material Rolls (2019-2024) & (K Units)
- Figure 16. Non-Slip Material Rolls Consumed in Home Non-Slip Material Rolls
- Figure 17. Global Non-Slip Material Rolls Market: Home Non-Slip Material Rolls (2019-2024) & (K Units)
- Figure 18. Global Non-Slip Material Rolls Sales Market Share by Application (2023)
- Figure 19. Global Non-Slip Material Rolls Revenue Market Share by Application in 2023
- Figure 20. Non-Slip Material Rolls Sales Market by Company in 2023 (K Units)
- Figure 21. Global Non-Slip Material Rolls Sales Market Share by Company in 2023
- Figure 22. Non-Slip Material Rolls Revenue Market by Company in 2023 (\$ Million)
- Figure 23. Global Non-Slip Material Rolls Revenue Market Share by Company in 2023
- Figure 24. Global Non-Slip Material Rolls Sales Market Share by Geographic Region (2019-2024)
- Figure 25. Global Non-Slip Material Rolls Revenue Market Share by Geographic Region in 2023
- Figure 26. Americas Non-Slip Material Rolls Sales 2019-2024 (K Units)
- Figure 27. Americas Non-Slip Material Rolls Revenue 2019-2024 (\$ Millions)
- Figure 28. APAC Non-Slip Material Rolls Sales 2019-2024 (K Units)
- Figure 29. APAC Non-Slip Material Rolls Revenue 2019-2024 (\$ Millions)
- Figure 30. Europe Non-Slip Material Rolls Sales 2019-2024 (K Units)
- Figure 31. Europe Non-Slip Material Rolls Revenue 2019-2024 (\$ Millions)



- Figure 32. Middle East & Africa Non-Slip Material Rolls Sales 2019-2024 (K Units)
- Figure 33. Middle East & Africa Non-Slip Material Rolls Revenue 2019-2024 (\$ Millions)
- Figure 34. Americas Non-Slip Material Rolls Sales Market Share by Country in 2023
- Figure 35. Americas Non-Slip Material Rolls Revenue Market Share by Country in 2023
- Figure 36. Americas Non-Slip Material Rolls Sales Market Share by Type (2019-2024)
- Figure 37. Americas Non-Slip Material Rolls Sales Market Share by Application (2019-2024)
- Figure 38. United States Non-Slip Material Rolls Revenue Growth 2019-2024 (\$ Millions)
- Figure 39. Canada Non-Slip Material Rolls Revenue Growth 2019-2024 (\$ Millions)
- Figure 40. Mexico Non-Slip Material Rolls Revenue Growth 2019-2024 (\$ Millions)
- Figure 41. Brazil Non-Slip Material Rolls Revenue Growth 2019-2024 (\$ Millions)
- Figure 42. APAC Non-Slip Material Rolls Sales Market Share by Region in 2023
- Figure 43. APAC Non-Slip Material Rolls Revenue Market Share by Regions in 2023
- Figure 44. APAC Non-Slip Material Rolls Sales Market Share by Type (2019-2024)
- Figure 45. APAC Non-Slip Material Rolls Sales Market Share by Application (2019-2024)
- Figure 46. China Non-Slip Material Rolls Revenue Growth 2019-2024 (\$ Millions)
- Figure 47. Japan Non-Slip Material Rolls Revenue Growth 2019-2024 (\$ Millions)
- Figure 48. South Korea Non-Slip Material Rolls Revenue Growth 2019-2024 (\$ Millions)
- Figure 49. Southeast Asia Non-Slip Material Rolls Revenue Growth 2019-2024 (\$ Millions)
- Figure 50. India Non-Slip Material Rolls Revenue Growth 2019-2024 (\$ Millions)
- Figure 51. Australia Non-Slip Material Rolls Revenue Growth 2019-2024 (\$ Millions)
- Figure 52. China Taiwan Non-Slip Material Rolls Revenue Growth 2019-2024 (\$ Millions)
- Figure 53. Europe Non-Slip Material Rolls Sales Market Share by Country in 2023
- Figure 54. Europe Non-Slip Material Rolls Revenue Market Share by Country in 2023
- Figure 55. Europe Non-Slip Material Rolls Sales Market Share by Type (2019-2024)
- Figure 56. Europe Non-Slip Material Rolls Sales Market Share by Application (2019-2024)
- Figure 57. Germany Non-Slip Material Rolls Revenue Growth 2019-2024 (\$ Millions)
- Figure 58. France Non-Slip Material Rolls Revenue Growth 2019-2024 (\$ Millions)
- Figure 59. UK Non-Slip Material Rolls Revenue Growth 2019-2024 (\$ Millions)
- Figure 60. Italy Non-Slip Material Rolls Revenue Growth 2019-2024 (\$ Millions)
- Figure 61. Russia Non-Slip Material Rolls Revenue Growth 2019-2024 (\$ Millions)
- Figure 62. Middle East & Africa Non-Slip Material Rolls Sales Market Share by Country in 2023
- Figure 63. Middle East & Africa Non-Slip Material Rolls Revenue Market Share by



Country in 2023

Figure 64. Middle East & Africa Non-Slip Material Rolls Sales Market Share by Type (2019-2024)

Figure 65. Middle East & Africa Non-Slip Material Rolls Sales Market Share by Application (2019-2024)

Figure 66. Egypt Non-Slip Material Rolls Revenue Growth 2019-2024 (\$ Millions)

Figure 67. South Africa Non-Slip Material Rolls Revenue Growth 2019-2024 (\$ Millions)

Figure 68. Israel Non-Slip Material Rolls Revenue Growth 2019-2024 (\$ Millions)

Figure 69. Turkey Non-Slip Material Rolls Revenue Growth 2019-2024 (\$ Millions)

Figure 70. GCC Country Non-Slip Material Rolls Revenue Growth 2019-2024 (\$ Millions)

Figure 71. Manufacturing Cost Structure Analysis of Non-Slip Material Rolls in 2023

Figure 72. Manufacturing Process Analysis of Non-Slip Material Rolls

Figure 73. Industry Chain Structure of Non-Slip Material Rolls

Figure 74. Channels of Distribution

Figure 75. Global Non-Slip Material Rolls Sales Market Forecast by Region (2025-2030)

Figure 76. Global Non-Slip Material Rolls Revenue Market Share Forecast by Region (2025-2030)

Figure 77. Global Non-Slip Material Rolls Sales Market Share Forecast by Type (2025-2030)

Figure 78. Global Non-Slip Material Rolls Revenue Market Share Forecast by Type (2025-2030)

Figure 79. Global Non-Slip Material Rolls Sales Market Share Forecast by Application (2025-2030)

Figure 80. Global Non-Slip Material Rolls Revenue Market Share Forecast by Application (2025-2030)



#### I would like to order

Product name: Global Non-Slip Material Rolls Market Growth 2024-2030 Product link: <a href="https://marketpublishers.com/r/GC74E9A0CB83EN.html">https://marketpublishers.com/r/GC74E9A0CB83EN.html</a>

Price: US\$ 3,660.00 (Single User License / Electronic Delivery)

If you want to order Corporate License or Hard Copy, please, contact our Customer

Service:

info@marketpublishers.com

# **Payment**

To pay by Credit Card (Visa, MasterCard, American Express, PayPal), please, click button on product page <a href="https://marketpublishers.com/r/GC74E9A0CB83EN.html">https://marketpublishers.com/r/GC74E9A0CB83EN.html</a>

To pay by Wire Transfer, please, fill in your contact details in the form below:

First name:	
Last name:	
Email:	
Company:	
Address:	
City:	
Zip code:	
Country:	
Tel:	
Fax:	
Your message:	
	**All fields are required
	Custumer signature

Please, note that by ordering from marketpublishers.com you are agreeing to our Terms & Conditions at <a href="https://marketpublishers.com/docs/terms.html">https://marketpublishers.com/docs/terms.html</a>

To place an order via fax simply print this form, fill in the information below and fax the completed form to +44 20 7900 3970