

# Global Non-foam Based Polyurethane Market Growth 2024-2030

https://marketpublishers.com/r/G5A8A7B1F7FDEN.html

Date: July 2024

Pages: 127

Price: US\$ 3,660.00 (Single User License)

ID: G5A8A7B1F7FDEN

# **Abstracts**

The report requires updating with new data and is sent in 48 hours after order is placed.

Non-Foam Polyurethane is a type of polyurethane material, but unlike common foam-based polyurethane (Polyurethane Foam), it usually refers to a polyurethane material that does not have a significant bubble structure or foam structure. This material typically has higher density and strength and is suitable for applications requiring higher mechanical properties or specific physical properties. Non-foam-based polyurethane can be obtained through different preparation processes and formulations to meet different application needs. For example, it can be processed into products of various shapes and sizes through injection molding, casting, extrusion and other processes. In short, non-foam-based polyurethane is a high-performance material with broad application prospects. Its unique physical properties and chemical stability enable it to play an important role in various fields.

The global Non-foam Based Polyurethane market size is projected to grow from US\$ million in 2024 to US\$ million in 2030; it is expected to grow at a CAGR of %from 2024 to 2030.

LP Information, Inc. (LPI) 'newest research report, the "Non-foam Based Polyurethane Industry Forecast" looks at past sales and reviews total world Non-foam Based Polyurethane sales in 2023, providing a comprehensive analysis by region and market sector of projected Non-foam Based Polyurethane sales for 2024 through 2030. With Non-foam Based Polyurethane sales broken down by region, market sector and subsector, this report provides a detailed analysis in US\$ millions of the world Non-foam Based Polyurethane industry.



This Insight Report provides a comprehensive analysis of the global Non-foam Based Polyurethane landscape and highlights key trends related to product segmentation, company formation, revenue, and market share, latest development, and M&A activity. This report also analyzes the strategies of leading global companies with a focus on Non-foam Based Polyurethane portfolios and capabilities, market entry strategies, market positions, and geographic footprints, to better understand these firms' unique position in an accelerating global Non-foam Based Polyurethane market.

This Insight Report evaluates the key market trends, drivers, and affecting factors shaping the global outlook for Non-foam Based Polyurethane and breaks down the forecast by Type, by Application, geography, and market size to highlight emerging pockets of opportunity. With a transparent methodology based on hundreds of bottom-up qualitative and quantitative market inputs, this study forecast offers a highly nuanced view of the current state and future trajectory in the global Non-foam Based Polyurethane.

As people's requirements for building energy conservation and environmental protection increase, as well as automobile production and comfort requirements increase, the application demand of non-foam-based polyurethane in the construction industry and automobile industry continues to grow. At the same time, the application of polyurethane products in the home furnishing industry has also shown a rapid growth trend. These factors together are driving the steady growth of the non-foam-based polyurethane market. In addition, MDI and TDI are important raw materials for non-foam-based polyurethane, and their production capacity is closely related to the output of polyurethane. In recent years, my country's MDI and TDI production capacity has shown a fluctuating and rising trend, providing a stable supply of raw materials for the development of the polyurethane market. In short, the non-foam-based polyurethane market shows a steady growth trend. In the future, the non-foam-based polyurethane market will usher in broader development prospects.

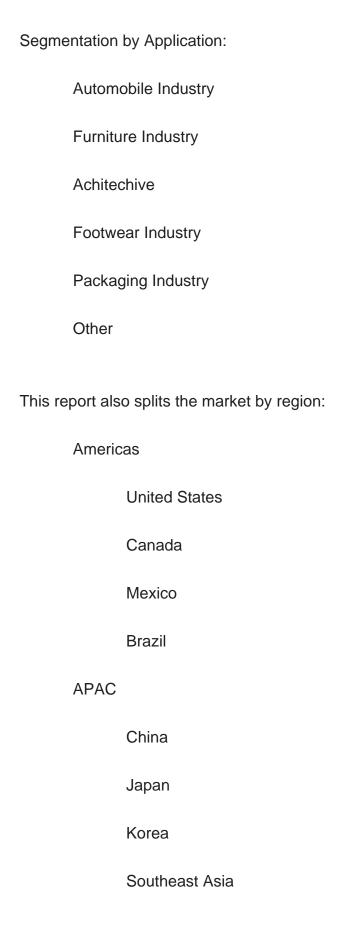
This report presents a comprehensive overview, market shares, and growth opportunities of Non-foam Based Polyurethane market by product type, application, key manufacturers and key regions and countries.

Segmentation by Type:

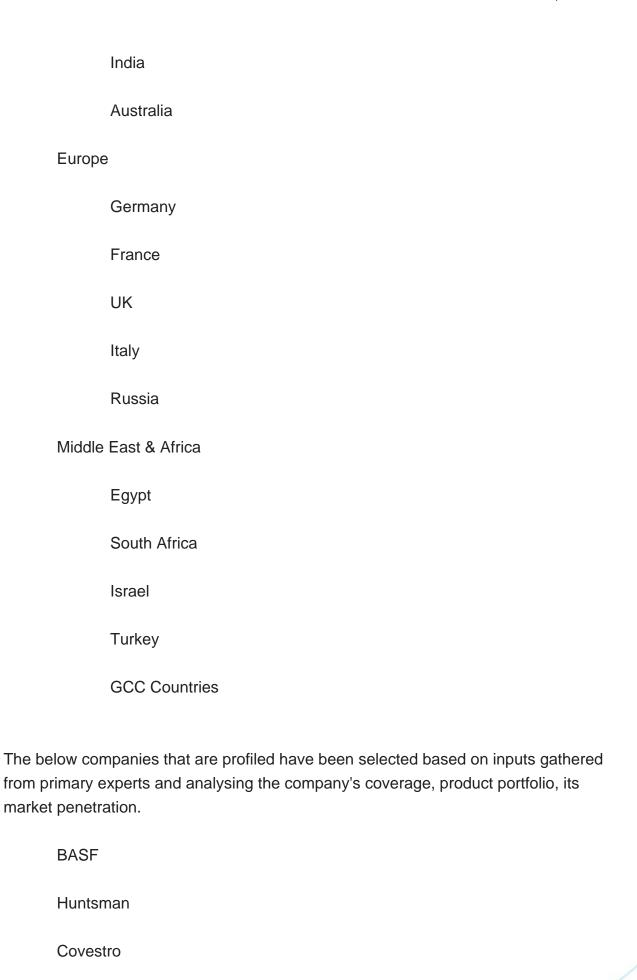
Rigid Polyurethane

Soft Polyurethane

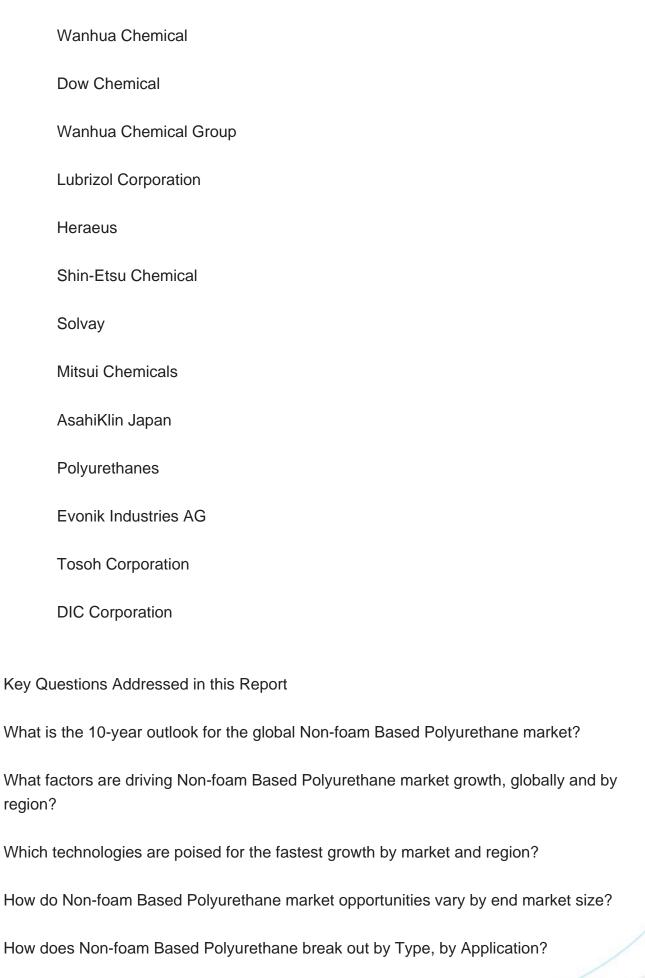














### **Contents**

#### 1 SCOPE OF THE REPORT

- 1.1 Market Introduction
- 1.2 Years Considered
- 1.3 Research Objectives
- 1.4 Market Research Methodology
- 1.5 Research Process and Data Source
- 1.6 Economic Indicators
- 1.7 Currency Considered
- 1.8 Market Estimation Caveats

#### **2 EXECUTIVE SUMMARY**

- 2.1 World Market Overview
  - 2.1.1 Global Non-foam Based Polyurethane Annual Sales 2019-2030
- 2.1.2 World Current & Future Analysis for Non-foam Based Polyurethane by Geographic Region, 2019, 2023 & 2030
- 2.1.3 World Current & Future Analysis for Non-foam Based Polyurethane by Country/Region, 2019, 2023 & 2030
- 2.2 Non-foam Based Polyurethane Segment by Type
  - 2.2.1 Rigid Polyurethane
  - 2.2.2 Soft Polyurethane
- 2.3 Non-foam Based Polyurethane Sales by Type
  - 2.3.1 Global Non-foam Based Polyurethane Sales Market Share by Type (2019-2024)
- 2.3.2 Global Non-foam Based Polyurethane Revenue and Market Share by Type (2019-2024)
- 2.3.3 Global Non-foam Based Polyurethane Sale Price by Type (2019-2024)
- 2.4 Non-foam Based Polyurethane Segment by Application
  - 2.4.1 Automobile Industry
  - 2.4.2 Furniture Industry
  - 2.4.3 Achitechive
  - 2.4.4 Footwear Industry
  - 2.4.5 Packaging Industry
  - 2.4.6 Other
- 2.5 Non-foam Based Polyurethane Sales by Application
- 2.5.1 Global Non-foam Based Polyurethane Sale Market Share by Application (2019-2024)



- 2.5.2 Global Non-foam Based Polyurethane Revenue and Market Share by Application (2019-2024)
  - 2.5.3 Global Non-foam Based Polyurethane Sale Price by Application (2019-2024)

#### **3 GLOBAL BY COMPANY**

- 3.1 Global Non-foam Based Polyurethane Breakdown Data by Company
  - 3.1.1 Global Non-foam Based Polyurethane Annual Sales by Company (2019-2024)
- 3.1.2 Global Non-foam Based Polyurethane Sales Market Share by Company (2019-2024)
- 3.2 Global Non-foam Based Polyurethane Annual Revenue by Company (2019-2024)
  - 3.2.1 Global Non-foam Based Polyurethane Revenue by Company (2019-2024)
- 3.2.2 Global Non-foam Based Polyurethane Revenue Market Share by Company (2019-2024)
- 3.3 Global Non-foam Based Polyurethane Sale Price by Company
- 3.4 Key Manufacturers Non-foam Based Polyurethane Producing Area Distribution, Sales Area, Product Type
  - 3.4.1 Key Manufacturers Non-foam Based Polyurethane Product Location Distribution
  - 3.4.2 Players Non-foam Based Polyurethane Products Offered
- 3.5 Market Concentration Rate Analysis
  - 3.5.1 Competition Landscape Analysis
  - 3.5.2 Concentration Ratio (CR3, CR5 and CR10) & (2019-2024)
- 3.6 New Products and Potential Entrants
- 3.7 Market M&A Activity & Strategy

# 4 WORLD HISTORIC REVIEW FOR NON-FOAM BASED POLYURETHANE BY GEOGRAPHIC REGION

- 4.1 World Historic Non-foam Based Polyurethane Market Size by Geographic Region (2019-2024)
- 4.1.1 Global Non-foam Based Polyurethane Annual Sales by Geographic Region (2019-2024)
- 4.1.2 Global Non-foam Based Polyurethane Annual Revenue by Geographic Region (2019-2024)
- 4.2 World Historic Non-foam Based Polyurethane Market Size by Country/Region (2019-2024)
- 4.2.1 Global Non-foam Based Polyurethane Annual Sales by Country/Region (2019-2024)
- 4.2.2 Global Non-foam Based Polyurethane Annual Revenue by Country/Region



#### (2019-2024)

- 4.3 Americas Non-foam Based Polyurethane Sales Growth
- 4.4 APAC Non-foam Based Polyurethane Sales Growth
- 4.5 Europe Non-foam Based Polyurethane Sales Growth
- 4.6 Middle East & Africa Non-foam Based Polyurethane Sales Growth

#### **5 AMERICAS**

- 5.1 Americas Non-foam Based Polyurethane Sales by Country
  - 5.1.1 Americas Non-foam Based Polyurethane Sales by Country (2019-2024)
  - 5.1.2 Americas Non-foam Based Polyurethane Revenue by Country (2019-2024)
- 5.2 Americas Non-foam Based Polyurethane Sales by Type (2019-2024)
- 5.3 Americas Non-foam Based Polyurethane Sales by Application (2019-2024)
- 5.4 United States
- 5.5 Canada
- 5.6 Mexico
- 5.7 Brazil

#### 6 APAC

- 6.1 APAC Non-foam Based Polyurethane Sales by Region
  - 6.1.1 APAC Non-foam Based Polyurethane Sales by Region (2019-2024)
  - 6.1.2 APAC Non-foam Based Polyurethane Revenue by Region (2019-2024)
- 6.2 APAC Non-foam Based Polyurethane Sales by Type (2019-2024)
- 6.3 APAC Non-foam Based Polyurethane Sales by Application (2019-2024)
- 6.4 China
- 6.5 Japan
- 6.6 South Korea
- 6.7 Southeast Asia
- 6.8 India
- 6.9 Australia
- 6.10 China Taiwan

#### **7 EUROPE**

- 7.1 Europe Non-foam Based Polyurethane by Country
  - 7.1.1 Europe Non-foam Based Polyurethane Sales by Country (2019-2024)
  - 7.1.2 Europe Non-foam Based Polyurethane Revenue by Country (2019-2024)
- 7.2 Europe Non-foam Based Polyurethane Sales by Type (2019-2024)



- 7.3 Europe Non-foam Based Polyurethane Sales by Application (2019-2024)
- 7.4 Germany
- 7.5 France
- 7.6 UK
- 7.7 Italy
- 7.8 Russia

#### **8 MIDDLE EAST & AFRICA**

- 8.1 Middle East & Africa Non-foam Based Polyurethane by Country
- 8.1.1 Middle East & Africa Non-foam Based Polyurethane Sales by Country (2019-2024)
- 8.1.2 Middle East & Africa Non-foam Based Polyurethane Revenue by Country (2019-2024)
- 8.2 Middle East & Africa Non-foam Based Polyurethane Sales by Type (2019-2024)
- 8.3 Middle East & Africa Non-foam Based Polyurethane Sales by Application (2019-2024)
- 8.4 Egypt
- 8.5 South Africa
- 8.6 Israel
- 8.7 Turkey
- 8.8 GCC Countries

### 9 MARKET DRIVERS, CHALLENGES AND TRENDS

- 9.1 Market Drivers & Growth Opportunities
- 9.2 Market Challenges & Risks
- 9.3 Industry Trends

#### 10 MANUFACTURING COST STRUCTURE ANALYSIS

- 10.1 Raw Material and Suppliers
- 10.2 Manufacturing Cost Structure Analysis of Non-foam Based Polyurethane
- 10.3 Manufacturing Process Analysis of Non-foam Based Polyurethane
- 10.4 Industry Chain Structure of Non-foam Based Polyurethane

#### 11 MARKETING, DISTRIBUTORS AND CUSTOMER

#### 11.1 Sales Channel



- 11.1.1 Direct Channels
- 11.1.2 Indirect Channels
- 11.2 Non-foam Based Polyurethane Distributors
- 11.3 Non-foam Based Polyurethane Customer

# 12 WORLD FORECAST REVIEW FOR NON-FOAM BASED POLYURETHANE BY GEOGRAPHIC REGION

- 12.1 Global Non-foam Based Polyurethane Market Size Forecast by Region
- 12.1.1 Global Non-foam Based Polyurethane Forecast by Region (2025-2030)
- 12.1.2 Global Non-foam Based Polyurethane Annual Revenue Forecast by Region (2025-2030)
- 12.2 Americas Forecast by Country (2025-2030)
- 12.3 APAC Forecast by Region (2025-2030)
- 12.4 Europe Forecast by Country (2025-2030)
- 12.5 Middle East & Africa Forecast by Country (2025-2030)
- 12.6 Global Non-foam Based Polyurethane Forecast by Type (2025-2030)
- 12.7 Global Non-foam Based Polyurethane Forecast by Application (2025-2030)

#### 13 KEY PLAYERS ANALYSIS

- 13.1 BASF
  - 13.1.1 BASF Company Information
- 13.1.2 BASF Non-foam Based Polyurethane Product Portfolios and Specifications
- 13.1.3 BASF Non-foam Based Polyurethane Sales, Revenue, Price and Gross Margin (2019-2024)
  - 13.1.4 BASF Main Business Overview
  - 13.1.5 BASF Latest Developments
- 13.2 Huntsman
  - 13.2.1 Huntsman Company Information
- 13.2.2 Huntsman Non-foam Based Polyurethane Product Portfolios and Specifications
- 13.2.3 Huntsman Non-foam Based Polyurethane Sales, Revenue, Price and Gross Margin (2019-2024)
  - 13.2.4 Huntsman Main Business Overview
  - 13.2.5 Huntsman Latest Developments
- 13.3 Covestro
  - 13.3.1 Covestro Company Information
- 13.3.2 Covestro Non-foam Based Polyurethane Product Portfolios and Specifications
- 13.3.3 Covestro Non-foam Based Polyurethane Sales, Revenue, Price and Gross



# Margin (2019-2024)

- 13.3.4 Covestro Main Business Overview
- 13.3.5 Covestro Latest Developments
- 13.4 Wanhua Chemical
- 13.4.1 Wanhua Chemical Company Information
- 13.4.2 Wanhua Chemical Non-foam Based Polyurethane Product Portfolios and Specifications
- 13.4.3 Wanhua Chemical Non-foam Based Polyurethane Sales, Revenue, Price and Gross Margin (2019-2024)
  - 13.4.4 Wanhua Chemical Main Business Overview
  - 13.4.5 Wanhua Chemical Latest Developments
- 13.5 Dow Chemical
  - 13.5.1 Dow Chemical Company Information
- 13.5.2 Dow Chemical Non-foam Based Polyurethane Product Portfolios and Specifications
- 13.5.3 Dow Chemical Non-foam Based Polyurethane Sales, Revenue, Price and Gross Margin (2019-2024)
  - 13.5.4 Dow Chemical Main Business Overview
  - 13.5.5 Dow Chemical Latest Developments
- 13.6 Wanhua Chemical Group
  - 13.6.1 Wanhua Chemical Group Company Information
- 13.6.2 Wanhua Chemical Group Non-foam Based Polyurethane Product Portfolios and Specifications
- 13.6.3 Wanhua Chemical Group Non-foam Based Polyurethane Sales, Revenue, Price and Gross Margin (2019-2024)
  - 13.6.4 Wanhua Chemical Group Main Business Overview
  - 13.6.5 Wanhua Chemical Group Latest Developments
- 13.7 Lubrizol Corporation
  - 13.7.1 Lubrizol Corporation Company Information
- 13.7.2 Lubrizol Corporation Non-foam Based Polyurethane Product Portfolios and Specifications
- 13.7.3 Lubrizol Corporation Non-foam Based Polyurethane Sales, Revenue, Price and Gross Margin (2019-2024)
  - 13.7.4 Lubrizol Corporation Main Business Overview
  - 13.7.5 Lubrizol Corporation Latest Developments
- 13.8 Heraeus
  - 13.8.1 Heraeus Company Information
- 13.8.2 Heraeus Non-foam Based Polyurethane Product Portfolios and Specifications
- 13.8.3 Heraeus Non-foam Based Polyurethane Sales, Revenue, Price and Gross



#### Margin (2019-2024)

- 13.8.4 Heraeus Main Business Overview
- 13.8.5 Heraeus Latest Developments
- 13.9 Shin-Etsu Chemical
  - 13.9.1 Shin-Etsu Chemical Company Information
- 13.9.2 Shin-Etsu Chemical Non-foam Based Polyurethane Product Portfolios and Specifications
- 13.9.3 Shin-Etsu Chemical Non-foam Based Polyurethane Sales, Revenue, Price and Gross Margin (2019-2024)
  - 13.9.4 Shin-Etsu Chemical Main Business Overview
  - 13.9.5 Shin-Etsu Chemical Latest Developments
- 13.10 Solvay
  - 13.10.1 Solvay Company Information
  - 13.10.2 Solvay Non-foam Based Polyurethane Product Portfolios and Specifications
- 13.10.3 Solvay Non-foam Based Polyurethane Sales, Revenue, Price and Gross Margin (2019-2024)
  - 13.10.4 Solvay Main Business Overview
  - 13.10.5 Solvay Latest Developments
- 13.11 Mitsui Chemicals
  - 13.11.1 Mitsui Chemicals Company Information
- 13.11.2 Mitsui Chemicals Non-foam Based Polyurethane Product Portfolios and Specifications
- 13.11.3 Mitsui Chemicals Non-foam Based Polyurethane Sales, Revenue, Price and Gross Margin (2019-2024)
  - 13.11.4 Mitsui Chemicals Main Business Overview
  - 13.11.5 Mitsui Chemicals Latest Developments
- 13.12 AsahiKlin Japan
  - 13.12.1 AsahiKlin Japan Company Information
- 13.12.2 AsahiKlin Japan Non-foam Based Polyurethane Product Portfolios and Specifications
- 13.12.3 AsahiKlin Japan Non-foam Based Polyurethane Sales, Revenue, Price and Gross Margin (2019-2024)
  - 13.12.4 AsahiKlin Japan Main Business Overview
  - 13.12.5 AsahiKlin Japan Latest Developments
- 13.13 Polyurethanes
  - 13.13.1 Polyurethanes Company Information
- 13.13.2 Polyurethanes Non-foam Based Polyurethane Product Portfolios and Specifications
  - 13.13.3 Polyurethanes Non-foam Based Polyurethane Sales, Revenue, Price and



# Gross Margin (2019-2024)

- 13.13.4 Polyurethanes Main Business Overview
- 13.13.5 Polyurethanes Latest Developments
- 13.14 Evonik Industries AG
  - 13.14.1 Evonik Industries AG Company Information
- 13.14.2 Evonik Industries AG Non-foam Based Polyurethane Product Portfolios and Specifications
- 13.14.3 Evonik Industries AG Non-foam Based Polyurethane Sales, Revenue, Price and Gross Margin (2019-2024)
  - 13.14.4 Evonik Industries AG Main Business Overview
  - 13.14.5 Evonik Industries AG Latest Developments
- 13.15 Tosoh Corporation
  - 13.15.1 Tosoh Corporation Company Information
- 13.15.2 Tosoh Corporation Non-foam Based Polyurethane Product Portfolios and Specifications
- 13.15.3 Tosoh Corporation Non-foam Based Polyurethane Sales, Revenue, Price and Gross Margin (2019-2024)
  - 13.15.4 Tosoh Corporation Main Business Overview
  - 13.15.5 Tosoh Corporation Latest Developments
- 13.16 DIC Corporation
  - 13.16.1 DIC Corporation Company Information
- 13.16.2 DIC Corporation Non-foam Based Polyurethane Product Portfolios and Specifications
- 13.16.3 DIC Corporation Non-foam Based Polyurethane Sales, Revenue, Price and Gross Margin (2019-2024)
  - 13.16.4 DIC Corporation Main Business Overview
  - 13.16.5 DIC Corporation Latest Developments

#### 14 RESEARCH FINDINGS AND CONCLUSION



# **List Of Tables**

#### LIST OF TABLES

- Table 1. Non-foam Based Polyurethane Annual Sales CAGR by Geographic Region (2019, 2023 & 2030) & (\$ millions)
- Table 2. Non-foam Based Polyurethane Annual Sales CAGR by Country/Region (2019, 2023 & 2030) & (\$ millions)
- Table 3. Major Players of Rigid Polyurethane
- Table 4. Major Players of Soft Polyurethane
- Table 5. Global Non-foam Based Polyurethane Sales by Type (2019-2024) & (Kilotons)
- Table 6. Global Non-foam Based Polyurethane Sales Market Share by Type (2019-2024)
- Table 7. Global Non-foam Based Polyurethane Revenue by Type (2019-2024) & (\$million)
- Table 8. Global Non-foam Based Polyurethane Revenue Market Share by Type (2019-2024)
- Table 9. Global Non-foam Based Polyurethane Sale Price by Type (2019-2024) & (US\$/kg)
- Table 10. Global Non-foam Based Polyurethane Sale by Application (2019-2024) & (Kilotons)
- Table 11. Global Non-foam Based Polyurethane Sale Market Share by Application (2019-2024)
- Table 12. Global Non-foam Based Polyurethane Revenue by Application (2019-2024) & (\$ million)
- Table 13. Global Non-foam Based Polyurethane Revenue Market Share by Application (2019-2024)
- Table 14. Global Non-foam Based Polyurethane Sale Price by Application (2019-2024) & (US\$/kg)
- Table 15. Global Non-foam Based Polyurethane Sales by Company (2019-2024) & (Kilotons)
- Table 16. Global Non-foam Based Polyurethane Sales Market Share by Company (2019-2024)
- Table 17. Global Non-foam Based Polyurethane Revenue by Company (2019-2024) & (\$ millions)
- Table 18. Global Non-foam Based Polyurethane Revenue Market Share by Company (2019-2024)
- Table 19. Global Non-foam Based Polyurethane Sale Price by Company (2019-2024) & (US\$/kg)



- Table 20. Key Manufacturers Non-foam Based Polyurethane Producing Area Distribution and Sales Area
- Table 21. Players Non-foam Based Polyurethane Products Offered
- Table 22. Non-foam Based Polyurethane Concentration Ratio (CR3, CR5 and CR10) & (2019-2024)
- Table 23. New Products and Potential Entrants
- Table 24. Market M&A Activity & Strategy
- Table 25. Global Non-foam Based Polyurethane Sales by Geographic Region (2019-2024) & (Kilotons)
- Table 26. Global Non-foam Based Polyurethane Sales Market Share Geographic Region (2019-2024)
- Table 27. Global Non-foam Based Polyurethane Revenue by Geographic Region (2019-2024) & (\$ millions)
- Table 28. Global Non-foam Based Polyurethane Revenue Market Share by Geographic Region (2019-2024)
- Table 29. Global Non-foam Based Polyurethane Sales by Country/Region (2019-2024) & (Kilotons)
- Table 30. Global Non-foam Based Polyurethane Sales Market Share by Country/Region (2019-2024)
- Table 31. Global Non-foam Based Polyurethane Revenue by Country/Region (2019-2024) & (\$ millions)
- Table 32. Global Non-foam Based Polyurethane Revenue Market Share by Country/Region (2019-2024)
- Table 33. Americas Non-foam Based Polyurethane Sales by Country (2019-2024) & (Kilotons)
- Table 34. Americas Non-foam Based Polyurethane Sales Market Share by Country (2019-2024)
- Table 35. Americas Non-foam Based Polyurethane Revenue by Country (2019-2024) & (\$ millions)
- Table 36. Americas Non-foam Based Polyurethane Sales by Type (2019-2024) & (Kilotons)
- Table 37. Americas Non-foam Based Polyurethane Sales by Application (2019-2024) & (Kilotons)
- Table 38. APAC Non-foam Based Polyurethane Sales by Region (2019-2024) & (Kilotons)
- Table 39. APAC Non-foam Based Polyurethane Sales Market Share by Region (2019-2024)
- Table 40. APAC Non-foam Based Polyurethane Revenue by Region (2019-2024) & (\$ millions)



- Table 41. APAC Non-foam Based Polyurethane Sales by Type (2019-2024) & (Kilotons)
- Table 42. APAC Non-foam Based Polyurethane Sales by Application (2019-2024) & (Kilotons)
- Table 43. Europe Non-foam Based Polyurethane Sales by Country (2019-2024) & (Kilotons)
- Table 44. Europe Non-foam Based Polyurethane Revenue by Country (2019-2024) & (\$ millions)
- Table 45. Europe Non-foam Based Polyurethane Sales by Type (2019-2024) & (Kilotons)
- Table 46. Europe Non-foam Based Polyurethane Sales by Application (2019-2024) & (Kilotons)
- Table 47. Middle East & Africa Non-foam Based Polyurethane Sales by Country (2019-2024) & (Kilotons)
- Table 48. Middle East & Africa Non-foam Based Polyurethane Revenue Market Share by Country (2019-2024)
- Table 49. Middle East & Africa Non-foam Based Polyurethane Sales by Type (2019-2024) & (Kilotons)
- Table 50. Middle East & Africa Non-foam Based Polyurethane Sales by Application (2019-2024) & (Kilotons)
- Table 51. Key Market Drivers & Growth Opportunities of Non-foam Based Polyurethane
- Table 52. Key Market Challenges & Risks of Non-foam Based Polyurethane
- Table 53. Key Industry Trends of Non-foam Based Polyurethane
- Table 54. Non-foam Based Polyurethane Raw Material
- Table 55. Key Suppliers of Raw Materials
- Table 56. Non-foam Based Polyurethane Distributors List
- Table 57. Non-foam Based Polyurethane Customer List
- Table 58. Global Non-foam Based Polyurethane Sales Forecast by Region (2025-2030) & (Kilotons)
- Table 59. Global Non-foam Based Polyurethane Revenue Forecast by Region (2025-2030) & (\$ millions)
- Table 60. Americas Non-foam Based Polyurethane Sales Forecast by Country (2025-2030) & (Kilotons)
- Table 61. Americas Non-foam Based Polyurethane Annual Revenue Forecast by Country (2025-2030) & (\$ millions)
- Table 62. APAC Non-foam Based Polyurethane Sales Forecast by Region (2025-2030) & (Kilotons)
- Table 63. APAC Non-foam Based Polyurethane Annual Revenue Forecast by Region (2025-2030) & (\$ millions)
- Table 64. Europe Non-foam Based Polyurethane Sales Forecast by Country



(2025-2030) & (Kilotons)

Table 65. Europe Non-foam Based Polyurethane Revenue Forecast by Country (2025-2030) & (\$ millions)

Table 66. Middle East & Africa Non-foam Based Polyurethane Sales Forecast by Country (2025-2030) & (Kilotons)

Table 67. Middle East & Africa Non-foam Based Polyurethane Revenue Forecast by Country (2025-2030) & (\$ millions)

Table 68. Global Non-foam Based Polyurethane Sales Forecast by Type (2025-2030) & (Kilotons)

Table 69. Global Non-foam Based Polyurethane Revenue Forecast by Type (2025-2030) & (\$ millions)

Table 70. Global Non-foam Based Polyurethane Sales Forecast by Application (2025-2030) & (Kilotons)

Table 71. Global Non-foam Based Polyurethane Revenue Forecast by Application (2025-2030) & (\$ millions)

Table 72. BASF Basic Information, Non-foam Based Polyurethane Manufacturing Base, Sales Area and Its Competitors

Table 73. BASF Non-foam Based Polyurethane Product Portfolios and Specifications

Table 74. BASF Non-foam Based Polyurethane Sales (Kilotons), Revenue (\$ Million),

Price (US\$/kg) and Gross Margin (2019-2024)

Table 75. BASF Main Business

Table 76. BASF Latest Developments

Table 77. Huntsman Basic Information, Non-foam Based Polyurethane Manufacturing Base, Sales Area and Its Competitors

Table 78. Huntsman Non-foam Based Polyurethane Product Portfolios and Specifications

Table 79. Huntsman Non-foam Based Polyurethane Sales (Kilotons), Revenue (\$ Million), Price (US\$/kg) and Gross Margin (2019-2024)

Table 80. Huntsman Main Business

Table 81. Huntsman Latest Developments

Table 82. Covestro Basic Information, Non-foam Based Polyurethane Manufacturing Base, Sales Area and Its Competitors

Table 83. Covestro Non-foam Based Polyurethane Product Portfolios and Specifications

Table 84. Covestro Non-foam Based Polyurethane Sales (Kilotons), Revenue (\$

Million), Price (US\$/kg) and Gross Margin (2019-2024)

Table 85. Covestro Main Business

Table 86. Covestro Latest Developments

Table 87. Wanhua Chemical Basic Information, Non-foam Based Polyurethane Manufacturing Base, Sales Area and Its Competitors



Table 88. Wanhua Chemical Non-foam Based Polyurethane Product Portfolios and Specifications

Table 89. Wanhua Chemical Non-foam Based Polyurethane Sales (Kilotons), Revenue (\$ Million), Price (US\$/kg) and Gross Margin (2019-2024)

Table 90. Wanhua Chemical Main Business

Table 91. Wanhua Chemical Latest Developments

Table 92. Dow Chemical Basic Information, Non-foam Based Polyurethane

Manufacturing Base, Sales Area and Its Competitors

Table 93. Dow Chemical Non-foam Based Polyurethane Product Portfolios and Specifications

Table 94. Dow Chemical Non-foam Based Polyurethane Sales (Kilotons), Revenue (\$ Million), Price (US\$/kg) and Gross Margin (2019-2024)

Table 95. Dow Chemical Main Business

Table 96. Dow Chemical Latest Developments

Table 97. Wanhua Chemical Group Basic Information, Non-foam Based Polyurethane Manufacturing Base, Sales Area and Its Competitors

Table 98. Wanhua Chemical Group Non-foam Based Polyurethane Product Portfolios and Specifications

Table 99. Wanhua Chemical Group Non-foam Based Polyurethane Sales (Kilotons),

Revenue (\$ Million), Price (US\$/kg) and Gross Margin (2019-2024)

Table 100. Wanhua Chemical Group Main Business

Table 101. Wanhua Chemical Group Latest Developments

Table 102. Lubrizol Corporation Basic Information, Non-foam Based Polyurethane Manufacturing Base, Sales Area and Its Competitors

Table 103. Lubrizol Corporation Non-foam Based Polyurethane Product Portfolios and Specifications

Table 104. Lubrizol Corporation Non-foam Based Polyurethane Sales (Kilotons),

Revenue (\$ Million), Price (US\$/kg) and Gross Margin (2019-2024)

Table 105. Lubrizol Corporation Main Business

Table 106. Lubrizol Corporation Latest Developments

Table 107. Heraeus Basic Information, Non-foam Based Polyurethane Manufacturing Base, Sales Area and Its Competitors

Table 108. Heraeus Non-foam Based Polyurethane Product Portfolios and Specifications

Table 109. Heraeus Non-foam Based Polyurethane Sales (Kilotons), Revenue (\$ Million), Price (US\$/kg) and Gross Margin (2019-2024)

Table 110. Heraeus Main Business

Table 111. Heraeus Latest Developments

Table 112. Shin-Etsu Chemical Basic Information, Non-foam Based Polyurethane



Manufacturing Base, Sales Area and Its Competitors

Table 113. Shin-Etsu Chemical Non-foam Based Polyurethane Product Portfolios and Specifications

Table 114. Shin-Etsu Chemical Non-foam Based Polyurethane Sales (Kilotons),

Revenue (\$ Million), Price (US\$/kg) and Gross Margin (2019-2024)

Table 115. Shin-Etsu Chemical Main Business

Table 116. Shin-Etsu Chemical Latest Developments

Table 117. Solvay Basic Information, Non-foam Based Polyurethane Manufacturing

Base, Sales Area and Its Competitors

Table 118. Solvay Non-foam Based Polyurethane Product Portfolios and Specifications

Table 119. Solvay Non-foam Based Polyurethane Sales (Kilotons), Revenue (\$ Million),

Price (US\$/kg) and Gross Margin (2019-2024)

Table 120. Solvay Main Business

Table 121. Solvay Latest Developments

Table 122. Mitsui Chemicals Basic Information, Non-foam Based Polyurethane

Manufacturing Base, Sales Area and Its Competitors

Table 123. Mitsui Chemicals Non-foam Based Polyurethane Product Portfolios and Specifications

Table 124. Mitsui Chemicals Non-foam Based Polyurethane Sales (Kilotons), Revenue

(\$ Million), Price (US\$/kg) and Gross Margin (2019-2024)

Table 125. Mitsui Chemicals Main Business

Table 126. Mitsui Chemicals Latest Developments

Table 127. AsahiKlin Japan Basic Information, Non-foam Based Polyurethane

Manufacturing Base, Sales Area and Its Competitors

Table 128. AsahiKlin Japan Non-foam Based Polyurethane Product Portfolios and Specifications

Table 129. AsahiKlin Japan Non-foam Based Polyurethane Sales (Kilotons), Revenue

(\$ Million), Price (US\$/kg) and Gross Margin (2019-2024)

Table 130. AsahiKlin Japan Main Business

Table 131. AsahiKlin Japan Latest Developments

Table 132. Polyurethanes Basic Information, Non-foam Based Polyurethane

Manufacturing Base, Sales Area and Its Competitors

Table 133. Polyurethanes Non-foam Based Polyurethane Product Portfolios and Specifications

Table 134. Polyurethanes Non-foam Based Polyurethane Sales (Kilotons), Revenue (\$

Million), Price (US\$/kg) and Gross Margin (2019-2024)

Table 135. Polyurethanes Main Business

Table 136. Polyurethanes Latest Developments

Table 137. Evonik Industries AG Basic Information, Non-foam Based Polyurethane



Manufacturing Base, Sales Area and Its Competitors

Table 138. Evonik Industries AG Non-foam Based Polyurethane Product Portfolios and Specifications

Table 139. Evonik Industries AG Non-foam Based Polyurethane Sales (Kilotons),

Revenue (\$ Million), Price (US\$/kg) and Gross Margin (2019-2024)

Table 140. Evonik Industries AG Main Business

Table 141. Evonik Industries AG Latest Developments

Table 142. Tosoh Corporation Basic Information, Non-foam Based Polyurethane Manufacturing Base, Sales Area and Its Competitors

Table 143. Tosoh Corporation Non-foam Based Polyurethane Product Portfolios and Specifications

Table 144. Tosoh Corporation Non-foam Based Polyurethane Sales (Kilotons),

Revenue (\$ Million), Price (US\$/kg) and Gross Margin (2019-2024)

Table 145. Tosoh Corporation Main Business

Table 146. Tosoh Corporation Latest Developments

Table 147. DIC Corporation Basic Information, Non-foam Based Polyurethane

Manufacturing Base, Sales Area and Its Competitors

Table 148. DIC Corporation Non-foam Based Polyurethane Product Portfolios and Specifications

Table 149. DIC Corporation Non-foam Based Polyurethane Sales (Kilotons), Revenue (\$ Million), Price (US\$/kg) and Gross Margin (2019-2024)

Table 150. DIC Corporation Main Business

Table 151. DIC Corporation Latest Developments



# **List Of Figures**

#### LIST OF FIGURES

- Figure 1. Picture of Non-foam Based Polyurethane
- Figure 2. Non-foam Based Polyurethane Report Years Considered
- Figure 3. Research Objectives
- Figure 4. Research Methodology
- Figure 5. Research Process and Data Source
- Figure 6. Global Non-foam Based Polyurethane Sales Growth Rate 2019-2030 (Kilotons)
- Figure 7. Global Non-foam Based Polyurethane Revenue Growth Rate 2019-2030 (\$ millions)
- Figure 8. Non-foam Based Polyurethane Sales by Geographic Region (2019, 2023 & 2030) & (\$ millions)
- Figure 9. Non-foam Based Polyurethane Sales Market Share by Country/Region (2023)
- Figure 10. Non-foam Based Polyurethane Sales Market Share by Country/Region (2019, 2023 & 2030)
- Figure 11. Product Picture of Rigid Polyurethane
- Figure 12. Product Picture of Soft Polyurethane
- Figure 13. Global Non-foam Based Polyurethane Sales Market Share by Type in 2023
- Figure 14. Global Non-foam Based Polyurethane Revenue Market Share by Type (2019-2024)
- Figure 15. Non-foam Based Polyurethane Consumed in Automobile Industry
- Figure 16. Global Non-foam Based Polyurethane Market: Automobile Industry (2019-2024) & (Kilotons)
- Figure 17. Non-foam Based Polyurethane Consumed in Furniture Industry
- Figure 18. Global Non-foam Based Polyurethane Market: Furniture Industry (2019-2024) & (Kilotons)
- Figure 19. Non-foam Based Polyurethane Consumed in Achitechive
- Figure 20. Global Non-foam Based Polyurethane Market: Achitechive (2019-2024) & (Kilotons)
- Figure 21. Non-foam Based Polyurethane Consumed in Footwear Industry
- Figure 22. Global Non-foam Based Polyurethane Market: Footwear Industry (2019-2024) & (Kilotons)
- Figure 23. Non-foam Based Polyurethane Consumed in Packaging Industry
- Figure 24. Global Non-foam Based Polyurethane Market: Packaging Industry (2019-2024) & (Kilotons)
- Figure 25. Non-foam Based Polyurethane Consumed in Other



- Figure 26. Global Non-foam Based Polyurethane Market: Other (2019-2024) & (Kilotons)
- Figure 27. Global Non-foam Based Polyurethane Sale Market Share by Application (2023)
- Figure 28. Global Non-foam Based Polyurethane Revenue Market Share by Application in 2023
- Figure 29. Non-foam Based Polyurethane Sales by Company in 2023 (Kilotons)
- Figure 30. Global Non-foam Based Polyurethane Sales Market Share by Company in 2023
- Figure 31. Non-foam Based Polyurethane Revenue by Company in 2023 (\$ millions)
- Figure 32. Global Non-foam Based Polyurethane Revenue Market Share by Company in 2023
- Figure 33. Global Non-foam Based Polyurethane Sales Market Share by Geographic Region (2019-2024)
- Figure 34. Global Non-foam Based Polyurethane Revenue Market Share by Geographic Region in 2023
- Figure 35. Americas Non-foam Based Polyurethane Sales 2019-2024 (Kilotons)
- Figure 36. Americas Non-foam Based Polyurethane Revenue 2019-2024 (\$ millions)
- Figure 37. APAC Non-foam Based Polyurethane Sales 2019-2024 (Kilotons)
- Figure 38. APAC Non-foam Based Polyurethane Revenue 2019-2024 (\$ millions)
- Figure 39. Europe Non-foam Based Polyurethane Sales 2019-2024 (Kilotons)
- Figure 40. Europe Non-foam Based Polyurethane Revenue 2019-2024 (\$ millions)
- Figure 41. Middle East & Africa Non-foam Based Polyurethane Sales 2019-2024 (Kilotons)
- Figure 42. Middle East & Africa Non-foam Based Polyurethane Revenue 2019-2024 (\$ millions)
- Figure 43. Americas Non-foam Based Polyurethane Sales Market Share by Country in 2023
- Figure 44. Americas Non-foam Based Polyurethane Revenue Market Share by Country (2019-2024)
- Figure 45. Americas Non-foam Based Polyurethane Sales Market Share by Type (2019-2024)
- Figure 46. Americas Non-foam Based Polyurethane Sales Market Share by Application (2019-2024)
- Figure 47. United States Non-foam Based Polyurethane Revenue Growth 2019-2024 (\$ millions)
- Figure 48. Canada Non-foam Based Polyurethane Revenue Growth 2019-2024 (\$ millions)
- Figure 49. Mexico Non-foam Based Polyurethane Revenue Growth 2019-2024 (\$



millions)

- Figure 50. Brazil Non-foam Based Polyurethane Revenue Growth 2019-2024 (\$ millions)
- Figure 51. APAC Non-foam Based Polyurethane Sales Market Share by Region in 2023
- Figure 52. APAC Non-foam Based Polyurethane Revenue Market Share by Region (2019-2024)
- Figure 53. APAC Non-foam Based Polyurethane Sales Market Share by Type (2019-2024)
- Figure 54. APAC Non-foam Based Polyurethane Sales Market Share by Application (2019-2024)
- Figure 55. China Non-foam Based Polyurethane Revenue Growth 2019-2024 (\$ millions)
- Figure 56. Japan Non-foam Based Polyurethane Revenue Growth 2019-2024 (\$ millions)
- Figure 57. South Korea Non-foam Based Polyurethane Revenue Growth 2019-2024 (\$ millions)
- Figure 58. Southeast Asia Non-foam Based Polyurethane Revenue Growth 2019-2024 (\$ millions)
- Figure 59. India Non-foam Based Polyurethane Revenue Growth 2019-2024 (\$ millions)
- Figure 60. Australia Non-foam Based Polyurethane Revenue Growth 2019-2024 (\$ millions)
- Figure 61. China Taiwan Non-foam Based Polyurethane Revenue Growth 2019-2024 (\$ millions)
- Figure 62. Europe Non-foam Based Polyurethane Sales Market Share by Country in 2023
- Figure 63. Europe Non-foam Based Polyurethane Revenue Market Share by Country (2019-2024)
- Figure 64. Europe Non-foam Based Polyurethane Sales Market Share by Type (2019-2024)
- Figure 65. Europe Non-foam Based Polyurethane Sales Market Share by Application (2019-2024)
- Figure 66. Germany Non-foam Based Polyurethane Revenue Growth 2019-2024 (\$ millions)
- Figure 67. France Non-foam Based Polyurethane Revenue Growth 2019-2024 (\$ millions)
- Figure 68. UK Non-foam Based Polyurethane Revenue Growth 2019-2024 (\$ millions)
- Figure 69. Italy Non-foam Based Polyurethane Revenue Growth 2019-2024 (\$ millions)
- Figure 70. Russia Non-foam Based Polyurethane Revenue Growth 2019-2024 (\$ millions)



- Figure 71. Middle East & Africa Non-foam Based Polyurethane Sales Market Share by Country (2019-2024)
- Figure 72. Middle East & Africa Non-foam Based Polyurethane Sales Market Share by Type (2019-2024)
- Figure 73. Middle East & Africa Non-foam Based Polyurethane Sales Market Share by Application (2019-2024)
- Figure 74. Egypt Non-foam Based Polyurethane Revenue Growth 2019-2024 (\$ millions)
- Figure 75. South Africa Non-foam Based Polyurethane Revenue Growth 2019-2024 (\$ millions)
- Figure 76. Israel Non-foam Based Polyurethane Revenue Growth 2019-2024 (\$ millions)
- Figure 77. Turkey Non-foam Based Polyurethane Revenue Growth 2019-2024 (\$ millions)
- Figure 78. GCC Countries Non-foam Based Polyurethane Revenue Growth 2019-2024 (\$ millions)
- Figure 79. Manufacturing Cost Structure Analysis of Non-foam Based Polyurethane in 2023
- Figure 80. Manufacturing Process Analysis of Non-foam Based Polyurethane
- Figure 81. Industry Chain Structure of Non-foam Based Polyurethane
- Figure 82. Channels of Distribution
- Figure 83. Global Non-foam Based Polyurethane Sales Market Forecast by Region (2025-2030)
- Figure 84. Global Non-foam Based Polyurethane Revenue Market Share Forecast by Region (2025-2030)
- Figure 85. Global Non-foam Based Polyurethane Sales Market Share Forecast by Type (2025-2030)
- Figure 86. Global Non-foam Based Polyurethane Revenue Market Share Forecast by Type (2025-2030)
- Figure 87. Global Non-foam Based Polyurethane Sales Market Share Forecast by Application (2025-2030)
- Figure 88. Global Non-foam Based Polyurethane Revenue Market Share Forecast by Application (2025-2030)



#### I would like to order

Product name: Global Non-foam Based Polyurethane Market Growth 2024-2030

Product link: https://marketpublishers.com/r/G5A8A7B1F7FDEN.html

Price: US\$ 3,660.00 (Single User License / Electronic Delivery)

If you want to order Corporate License or Hard Copy, please, contact our Customer

Service:

info@marketpublishers.com

# **Payment**

To pay by Credit Card (Visa, MasterCard, American Express, PayPal), please, click button on product page <a href="https://marketpublishers.com/r/G5A8A7B1F7FDEN.html">https://marketpublishers.com/r/G5A8A7B1F7FDEN.html</a>

To pay by Wire Transfer, please, fill in your contact details in the form below:

First name:	
Last name:	
Email:	
Company:	
Address:	
City:	
Zip code:	
Country:	
Tel:	
Fax:	
Your message:	
	**All fields are required
	Custumer signature

To place an order via fax simply print this form, fill in the information below and fax the completed form to +44 20 7900 3970

& Conditions at https://marketpublishers.com/docs/terms.html

Please, note that by ordering from marketpublishers.com you are agreeing to our Terms