

Global Non-flammable Brake Cleaner Market Growth 2023-2029

https://marketpublishers.com/r/G54A9F318423EN.html

Date: June 2023

Pages: 114

Price: US\$ 3,660.00 (Single User License)

ID: G54A9F318423EN

Abstracts

The report requires updating with new data and is sent in 48 hours after order is placed.

The global Non-flammable Brake Cleaner market size is projected to grow from US\$ million in 2022 to US\$ million in 2029; it is expected to grow at a CAGR of % from 2023 to 2029.

The Non-flammable Brake Cleaner market has been experiencing significant growth in recent years due to the increased demand for safer and eco-friendly alternatives. The rising awareness among consumers regarding the hazardous effects of traditional brake cleaners, which contain harmful chemicals, has led to a shift in preference towards nonflammable brake cleaners. The increased use of non-flammable brake cleaners in automotive and industrial applications, owing to the growing demand for safer working environments and the implementation of stringent regulations by regulatory bodies, is expected to further fuel market growth. The Non-flammable Brake Cleaner market's growth is also attributed to its advantages, such as its effectiveness in removing brake dust, dirt, and other contaminants, without leaving any residue. Furthermore, the increasing adoption of non-flammable brake cleaners in the maintenance of aircraft, trains, and ships is poised to contribute positively to market growth. The growing demand for non-flammable brake cleaner products in regions such as North America, Europe, and Asia-Pacific is expected to drive the market over the forecast period. Overall, the Non-flammable Brake Cleaner market is expected to experience significant growth due to the heightened awareness of the need for safer and eco-friendly alternatives, and the implementation of stringent regulations regarding the use of hazardous chemicals in brake cleaners.

Non-flammable brake cleaner is a specially formulated degreaser used to clean various



components of the braking system in vehicles. It is a safe and effective alternative to traditional brake cleaners that contain highly flammable solvents such as acetone, toluene, and xylene. Non-flammable brake cleaners are designed to evaporate quickly without leaving any residue, making them ideal for use on brake components. The main goal of using a non-flammable brake cleaner is to remove any dirt, grease, or oil buildup on the braking components, which can interfere with their proper function. These contaminants can cause the brakes to squeak, wear quickly, or malfunction altogether, presenting a serious safety issue. Non-flammable brake cleaners contain a combination of powerful solvents and surfactants that dissolve grease and other contaminants. They are also safe to use on rubber, plastic, and other materials commonly found in the braking system, so there is no risk of damage to the brake components. Additionally, non-flammable brake cleaners are much safer to use than traditional brake cleaners because they do not pose a fire hazard, making them a popular choice in environments that require extra caution when it comes to flammable substances. In summary, non-flammable brake cleaner is a safe and effective way to keep your braking system clean and functioning optimally. By removing dirt and grease buildup, you can ensure that your brakes work as they should, providing reliable stopping power when you need it most.

LPI (LP Information)' newest research report, the "Non-flammable Brake Cleaner Industry Forecast" looks at past sales and reviews total world Non-flammable Brake Cleaner sales in 2022, providing a comprehensive analysis by region and market sector of projected Non-flammable Brake Cleaner sales for 2023 through 2029. With Non-flammable Brake Cleaner sales broken down by region, market sector and sub-sector, this report provides a detailed analysis in US\$ millions of the world Non-flammable Brake Cleaner industry.

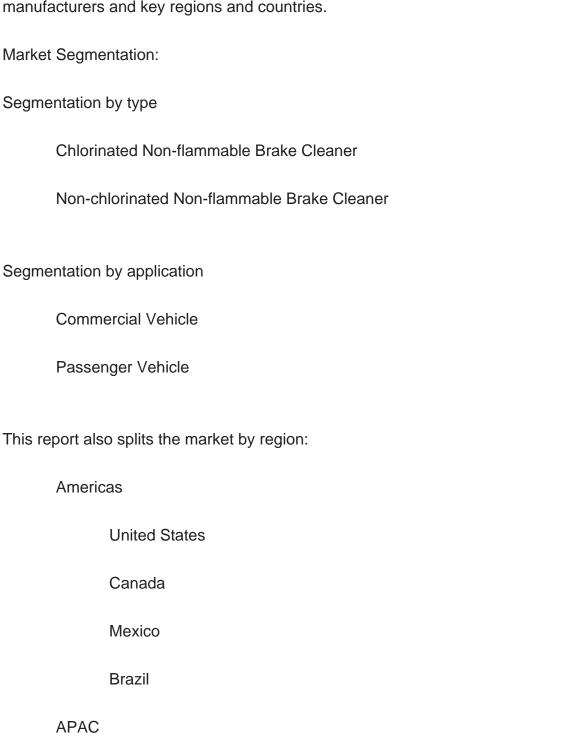
This Insight Report provides a comprehensive analysis of the global Non-flammable Brake Cleaner landscape and highlights key trends related to product segmentation, company formation, revenue, and market share, latest development, and M&A activity. This report also analyzes the strategies of leading global companies with a focus on Non-flammable Brake Cleaner portfolios and capabilities, market entry strategies, market positions, and geographic footprints, to better understand these firms' unique position in an accelerating global Non-flammable Brake Cleaner market.

This Insight Report evaluates the key market trends, drivers, and affecting factors shaping the global outlook for Non-flammable Brake Cleaner and breaks down the forecast by type, by application, geography, and market size to highlight emerging pockets of opportunity. With a transparent methodology based on hundreds of bottom-



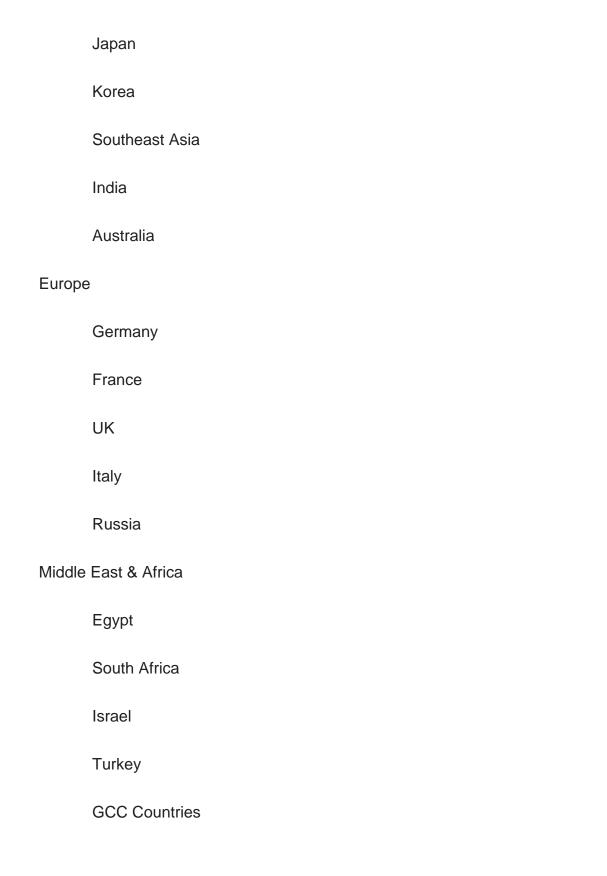
up qualitative and quantitative market inputs, this study forecast offers a highly nuanced view of the current state and future trajectory in the global Non-flammable Brake Cleaner.

This report presents a comprehensive overview, market shares, and growth opportunities of Non-flammable Brake Cleaner market by product type, application, key manufacturers and key regions and countries.



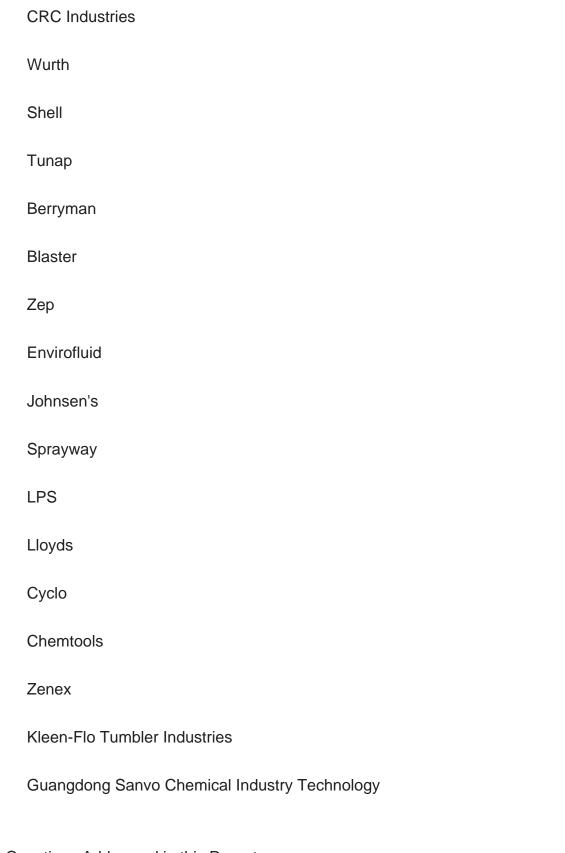
China





The below companies that are profiled have been selected based on inputs gathered from primary experts and analyzing the company's coverage, product portfolio, its market penetration.





Key Questions Addressed in this Report

What is the 10-year outlook for the global Non-flammable Brake Cleaner market?



What factors are driving Non-flammable Brake Cleaner market growth, globally and by region?

Which technologies are poised for the fastest growth by market and region?

How do Non-flammable Brake Cleaner market opportunities vary by end market size?

How does Non-flammable Brake Cleaner break out type, application?

What are the influences of COVID-19 and Russia-Ukraine war?



Contents

1 SCOPE OF THE REPORT

- 1.1 Market Introduction
- 1.2 Years Considered
- 1.3 Research Objectives
- 1.4 Market Research Methodology
- 1.5 Research Process and Data Source
- 1.6 Economic Indicators
- 1.7 Currency Considered
- 1.8 Market Estimation Caveats

2 EXECUTIVE SUMMARY

- 2.1 World Market Overview
 - 2.1.1 Global Non-flammable Brake Cleaner Annual Sales 2018-2029
- 2.1.2 World Current & Future Analysis for Non-flammable Brake Cleaner by Geographic Region, 2018, 2022 & 2029
- 2.1.3 World Current & Future Analysis for Non-flammable Brake Cleaner by Country/Region, 2018, 2022 & 2029
- 2.2 Non-flammable Brake Cleaner Segment by Type
 - 2.2.1 Chlorinated Non-flammable Brake Cleaner
 - 2.2.2 Non-chlorinated Non-flammable Brake Cleaner
- 2.3 Non-flammable Brake Cleaner Sales by Type
 - 2.3.1 Global Non-flammable Brake Cleaner Sales Market Share by Type (2018-2023)
- 2.3.2 Global Non-flammable Brake Cleaner Revenue and Market Share by Type (2018-2023)
 - 2.3.3 Global Non-flammable Brake Cleaner Sale Price by Type (2018-2023)
- 2.4 Non-flammable Brake Cleaner Segment by Application
 - 2.4.1 Commercial Vehicle
 - 2.4.2 Passenger Vehicle
- 2.5 Non-flammable Brake Cleaner Sales by Application
- 2.5.1 Global Non-flammable Brake Cleaner Sale Market Share by Application (2018-2023)
- 2.5.2 Global Non-flammable Brake Cleaner Revenue and Market Share by Application (2018-2023)
- 2.5.3 Global Non-flammable Brake Cleaner Sale Price by Application (2018-2023)



3 GLOBAL NON-FLAMMABLE BRAKE CLEANER BY COMPANY

- 3.1 Global Non-flammable Brake Cleaner Breakdown Data by Company
 - 3.1.1 Global Non-flammable Brake Cleaner Annual Sales by Company (2018-2023)
- 3.1.2 Global Non-flammable Brake Cleaner Sales Market Share by Company (2018-2023)
- 3.2 Global Non-flammable Brake Cleaner Annual Revenue by Company (2018-2023)
- 3.2.1 Global Non-flammable Brake Cleaner Revenue by Company (2018-2023)
- 3.2.2 Global Non-flammable Brake Cleaner Revenue Market Share by Company (2018-2023)
- 3.3 Global Non-flammable Brake Cleaner Sale Price by Company
- 3.4 Key Manufacturers Non-flammable Brake Cleaner Producing Area Distribution, Sales Area, Product Type
 - 3.4.1 Key Manufacturers Non-flammable Brake Cleaner Product Location Distribution
 - 3.4.2 Players Non-flammable Brake Cleaner Products Offered
- 3.5 Market Concentration Rate Analysis
 - 3.5.1 Competition Landscape Analysis
 - 3.5.2 Concentration Ratio (CR3, CR5 and CR10) & (2018-2023)
- 3.6 New Products and Potential Entrants
- 3.7 Mergers & Acquisitions, Expansion

4 WORLD HISTORIC REVIEW FOR NON-FLAMMABLE BRAKE CLEANER BY GEOGRAPHIC REGION

- 4.1 World Historic Non-flammable Brake Cleaner Market Size by Geographic Region (2018-2023)
- 4.1.1 Global Non-flammable Brake Cleaner Annual Sales by Geographic Region (2018-2023)
- 4.1.2 Global Non-flammable Brake Cleaner Annual Revenue by Geographic Region (2018-2023)
- 4.2 World Historic Non-flammable Brake Cleaner Market Size by Country/Region (2018-2023)
- 4.2.1 Global Non-flammable Brake Cleaner Annual Sales by Country/Region (2018-2023)
- 4.2.2 Global Non-flammable Brake Cleaner Annual Revenue by Country/Region (2018-2023)
- 4.3 Americas Non-flammable Brake Cleaner Sales Growth
- 4.4 APAC Non-flammable Brake Cleaner Sales Growth
- 4.5 Europe Non-flammable Brake Cleaner Sales Growth



4.6 Middle East & Africa Non-flammable Brake Cleaner Sales Growth

5 AMERICAS

- 5.1 Americas Non-flammable Brake Cleaner Sales by Country
 - 5.1.1 Americas Non-flammable Brake Cleaner Sales by Country (2018-2023)
 - 5.1.2 Americas Non-flammable Brake Cleaner Revenue by Country (2018-2023)
- 5.2 Americas Non-flammable Brake Cleaner Sales by Type
- 5.3 Americas Non-flammable Brake Cleaner Sales by Application
- 5.4 United States
- 5.5 Canada
- 5.6 Mexico
- 5.7 Brazil

6 APAC

- 6.1 APAC Non-flammable Brake Cleaner Sales by Region
 - 6.1.1 APAC Non-flammable Brake Cleaner Sales by Region (2018-2023)
 - 6.1.2 APAC Non-flammable Brake Cleaner Revenue by Region (2018-2023)
- 6.2 APAC Non-flammable Brake Cleaner Sales by Type
- 6.3 APAC Non-flammable Brake Cleaner Sales by Application
- 6.4 China
- 6.5 Japan
- 6.6 South Korea
- 6.7 Southeast Asia
- 6.8 India
- 6.9 Australia
- 6.10 China Taiwan

7 EUROPE

- 7.1 Europe Non-flammable Brake Cleaner by Country
 - 7.1.1 Europe Non-flammable Brake Cleaner Sales by Country (2018-2023)
 - 7.1.2 Europe Non-flammable Brake Cleaner Revenue by Country (2018-2023)
- 7.2 Europe Non-flammable Brake Cleaner Sales by Type
- 7.3 Europe Non-flammable Brake Cleaner Sales by Application
- 7.4 Germany
- 7.5 France
- 7.6 UK



- 7.7 Italy
- 7.8 Russia

8 MIDDLE EAST & AFRICA

- 8.1 Middle East & Africa Non-flammable Brake Cleaner by Country
- 8.1.1 Middle East & Africa Non-flammable Brake Cleaner Sales by Country (2018-2023)
- 8.1.2 Middle East & Africa Non-flammable Brake Cleaner Revenue by Country (2018-2023)
- 8.2 Middle East & Africa Non-flammable Brake Cleaner Sales by Type
- 8.3 Middle East & Africa Non-flammable Brake Cleaner Sales by Application
- 8.4 Egypt
- 8.5 South Africa
- 8.6 Israel
- 8.7 Turkey
- 8.8 GCC Countries

9 MARKET DRIVERS, CHALLENGES AND TRENDS

- 9.1 Market Drivers & Growth Opportunities
- 9.2 Market Challenges & Risks
- 9.3 Industry Trends

10 MANUFACTURING COST STRUCTURE ANALYSIS

- 10.1 Raw Material and Suppliers
- 10.2 Manufacturing Cost Structure Analysis of Non-flammable Brake Cleaner
- 10.3 Manufacturing Process Analysis of Non-flammable Brake Cleaner
- 10.4 Industry Chain Structure of Non-flammable Brake Cleaner

11 MARKETING, DISTRIBUTORS AND CUSTOMER

- 11.1 Sales Channel
 - 11.1.1 Direct Channels
 - 11.1.2 Indirect Channels
- 11.2 Non-flammable Brake Cleaner Distributors
- 11.3 Non-flammable Brake Cleaner Customer



12 WORLD FORECAST REVIEW FOR NON-FLAMMABLE BRAKE CLEANER BY GEOGRAPHIC REGION

- 12.1 Global Non-flammable Brake Cleaner Market Size Forecast by Region
- 12.1.1 Global Non-flammable Brake Cleaner Forecast by Region (2024-2029)
- 12.1.2 Global Non-flammable Brake Cleaner Annual Revenue Forecast by Region (2024-2029)
- 12.2 Americas Forecast by Country
- 12.3 APAC Forecast by Region
- 12.4 Europe Forecast by Country
- 12.5 Middle East & Africa Forecast by Country
- 12.6 Global Non-flammable Brake Cleaner Forecast by Type
- 12.7 Global Non-flammable Brake Cleaner Forecast by Application

13 KEY PLAYERS ANALYSIS

- 13.1 CRC Industries
 - 13.1.1 CRC Industries Company Information
- 13.1.2 CRC Industries Non-flammable Brake Cleaner Product Portfolios and Specifications
- 13.1.3 CRC Industries Non-flammable Brake Cleaner Sales, Revenue, Price and Gross Margin (2018-2023)
 - 13.1.4 CRC Industries Main Business Overview
 - 13.1.5 CRC Industries Latest Developments
- 13.2 Wurth
 - 13.2.1 Wurth Company Information
 - 13.2.2 Wurth Non-flammable Brake Cleaner Product Portfolios and Specifications
- 13.2.3 Wurth Non-flammable Brake Cleaner Sales, Revenue, Price and Gross Margin (2018-2023)
 - 13.2.4 Wurth Main Business Overview
 - 13.2.5 Wurth Latest Developments
- 13.3 Shell
 - 13.3.1 Shell Company Information
 - 13.3.2 Shell Non-flammable Brake Cleaner Product Portfolios and Specifications
- 13.3.3 Shell Non-flammable Brake Cleaner Sales, Revenue, Price and Gross Margin (2018-2023)
 - 13.3.4 Shell Main Business Overview
 - 13.3.5 Shell Latest Developments
- 13.4 Tunap



- 13.4.1 Tunap Company Information
- 13.4.2 Tunap Non-flammable Brake Cleaner Product Portfolios and Specifications
- 13.4.3 Tunap Non-flammable Brake Cleaner Sales, Revenue, Price and Gross Margin (2018-2023)
 - 13.4.4 Tunap Main Business Overview
 - 13.4.5 Tunap Latest Developments
- 13.5 Berryman
 - 13.5.1 Berryman Company Information
 - 13.5.2 Berryman Non-flammable Brake Cleaner Product Portfolios and Specifications
- 13.5.3 Berryman Non-flammable Brake Cleaner Sales, Revenue, Price and Gross Margin (2018-2023)
 - 13.5.4 Berryman Main Business Overview
 - 13.5.5 Berryman Latest Developments
- 13.6 Blaster
 - 13.6.1 Blaster Company Information
 - 13.6.2 Blaster Non-flammable Brake Cleaner Product Portfolios and Specifications
- 13.6.3 Blaster Non-flammable Brake Cleaner Sales, Revenue, Price and Gross Margin (2018-2023)
 - 13.6.4 Blaster Main Business Overview
 - 13.6.5 Blaster Latest Developments
- 13.7 Zep
 - 13.7.1 Zep Company Information
 - 13.7.2 Zep Non-flammable Brake Cleaner Product Portfolios and Specifications
- 13.7.3 Zep Non-flammable Brake Cleaner Sales, Revenue, Price and Gross Margin (2018-2023)
- 13.7.4 Zep Main Business Overview
- 13.7.5 Zep Latest Developments
- 13.8 Envirofluid
 - 13.8.1 Envirofluid Company Information
 - 13.8.2 Envirofluid Non-flammable Brake Cleaner Product Portfolios and Specifications
- 13.8.3 Envirofluid Non-flammable Brake Cleaner Sales, Revenue, Price and Gross Margin (2018-2023)
 - 13.8.4 Envirofluid Main Business Overview
 - 13.8.5 Envirofluid Latest Developments
- 13.9 Johnsen's
 - 13.9.1 Johnsen's Company Information
 - 13.9.2 Johnsen's Non-flammable Brake Cleaner Product Portfolios and Specifications
- 13.9.3 Johnsen's Non-flammable Brake Cleaner Sales, Revenue, Price and Gross Margin (2018-2023)



- 13.9.4 Johnsen's Main Business Overview
- 13.9.5 Johnsen's Latest Developments
- 13.10 Sprayway
 - 13.10.1 Sprayway Company Information
 - 13.10.2 Sprayway Non-flammable Brake Cleaner Product Portfolios and Specifications
- 13.10.3 Sprayway Non-flammable Brake Cleaner Sales, Revenue, Price and Gross Margin (2018-2023)
 - 13.10.4 Sprayway Main Business Overview
 - 13.10.5 Sprayway Latest Developments
- 13.11 LPS
- 13.11.1 LPS Company Information
- 13.11.2 LPS Non-flammable Brake Cleaner Product Portfolios and Specifications
- 13.11.3 LPS Non-flammable Brake Cleaner Sales, Revenue, Price and Gross Margin (2018-2023)
 - 13.11.4 LPS Main Business Overview
 - 13.11.5 LPS Latest Developments
- 13.12 Lloyds
 - 13.12.1 Lloyds Company Information
 - 13.12.2 Lloyds Non-flammable Brake Cleaner Product Portfolios and Specifications
- 13.12.3 Lloyds Non-flammable Brake Cleaner Sales, Revenue, Price and Gross Margin (2018-2023)
 - 13.12.4 Lloyds Main Business Overview
 - 13.12.5 Lloyds Latest Developments
- 13.13 Cyclo
 - 13.13.1 Cyclo Company Information
 - 13.13.2 Cyclo Non-flammable Brake Cleaner Product Portfolios and Specifications
- 13.13.3 Cyclo Non-flammable Brake Cleaner Sales, Revenue, Price and Gross Margin (2018-2023)
 - 13.13.4 Cyclo Main Business Overview
 - 13.13.5 Cyclo Latest Developments
- 13.14 Chemtools
 - 13.14.1 Chemtools Company Information
- 13.14.2 Chemtools Non-flammable Brake Cleaner Product Portfolios and Specifications
- 13.14.3 Chemtools Non-flammable Brake Cleaner Sales, Revenue, Price and Gross Margin (2018-2023)
 - 13.14.4 Chemtools Main Business Overview
 - 13.14.5 Chemtools Latest Developments
- 13.15 Zenex



- 13.15.1 Zenex Company Information
- 13.15.2 Zenex Non-flammable Brake Cleaner Product Portfolios and Specifications
- 13.15.3 Zenex Non-flammable Brake Cleaner Sales, Revenue, Price and Gross Margin (2018-2023)
 - 13.15.4 Zenex Main Business Overview
 - 13.15.5 Zenex Latest Developments
- 13.16 Kleen-Flo Tumbler Industries
 - 13.16.1 Kleen-Flo Tumbler Industries Company Information
- 13.16.2 Kleen-Flo Tumbler Industries Non-flammable Brake Cleaner Product Portfolios and Specifications
- 13.16.3 Kleen-Flo Tumbler Industries Non-flammable Brake Cleaner Sales, Revenue, Price and Gross Margin (2018-2023)
 - 13.16.4 Kleen-Flo Tumbler Industries Main Business Overview
- 13.16.5 Kleen-Flo Tumbler Industries Latest Developments
- 13.17 Guangdong Sanvo Chemical Industry Technology
 - 13.17.1 Guangdong Sanvo Chemical Industry Technology Company Information
- 13.17.2 Guangdong Sanvo Chemical Industry Technology Non-flammable Brake Cleaner Product Portfolios and Specifications
- 13.17.3 Guangdong Sanvo Chemical Industry Technology Non-flammable Brake Cleaner Sales, Revenue, Price and Gross Margin (2018-2023)
 - 13.17.4 Guangdong Sanvo Chemical Industry Technology Main Business Overview
 - 13.17.5 Guangdong Sanvo Chemical Industry Technology Latest Developments

14 RESEARCH FINDINGS AND CONCLUSION



List Of Tables

LIST OF TABLES

- Table 1. Non-flammable Brake Cleaner Annual Sales CAGR by Geographic Region (2018, 2022 & 2029) & (\$ millions)
- Table 2. Non-flammable Brake Cleaner Annual Sales CAGR by Country/Region (2018, 2022 & 2029) & (\$ millions)
- Table 3. Major Players of Chlorinated Non-flammable Brake Cleaner
- Table 4. Major Players of Non-chlorinated Non-flammable Brake Cleaner
- Table 5. Global Non-flammable Brake Cleaner Sales by Type (2018-2023) & (Tons)
- Table 6. Global Non-flammable Brake Cleaner Sales Market Share by Type (2018-2023)
- Table 7. Global Non-flammable Brake Cleaner Revenue by Type (2018-2023) & (\$million)
- Table 8. Global Non-flammable Brake Cleaner Revenue Market Share by Type (2018-2023)
- Table 9. Global Non-flammable Brake Cleaner Sale Price by Type (2018-2023) & (US\$/Ton)
- Table 10. Global Non-flammable Brake Cleaner Sales by Application (2018-2023) & (Tons)
- Table 11. Global Non-flammable Brake Cleaner Sales Market Share by Application (2018-2023)
- Table 12. Global Non-flammable Brake Cleaner Revenue by Application (2018-2023)
- Table 13. Global Non-flammable Brake Cleaner Revenue Market Share by Application (2018-2023)
- Table 14. Global Non-flammable Brake Cleaner Sale Price by Application (2018-2023) & (US\$/Ton)
- Table 15. Global Non-flammable Brake Cleaner Sales by Company (2018-2023) & (Tons)
- Table 16. Global Non-flammable Brake Cleaner Sales Market Share by Company (2018-2023)
- Table 17. Global Non-flammable Brake Cleaner Revenue by Company (2018-2023) (\$ Millions)
- Table 18. Global Non-flammable Brake Cleaner Revenue Market Share by Company (2018-2023)
- Table 19. Global Non-flammable Brake Cleaner Sale Price by Company (2018-2023) & (US\$/Ton)
- Table 20. Key Manufacturers Non-flammable Brake Cleaner Producing Area



- Distribution and Sales Area
- Table 21. Players Non-flammable Brake Cleaner Products Offered
- Table 22. Non-flammable Brake Cleaner Concentration Ratio (CR3, CR5 and CR10) & (2018-2023)
- Table 23. New Products and Potential Entrants
- Table 24. Mergers & Acquisitions, Expansion
- Table 25. Global Non-flammable Brake Cleaner Sales by Geographic Region (2018-2023) & (Tons)
- Table 26. Global Non-flammable Brake Cleaner Sales Market Share Geographic Region (2018-2023)
- Table 27. Global Non-flammable Brake Cleaner Revenue by Geographic Region (2018-2023) & (\$ millions)
- Table 28. Global Non-flammable Brake Cleaner Revenue Market Share by Geographic Region (2018-2023)
- Table 29. Global Non-flammable Brake Cleaner Sales by Country/Region (2018-2023) & (Tons)
- Table 30. Global Non-flammable Brake Cleaner Sales Market Share by Country/Region (2018-2023)
- Table 31. Global Non-flammable Brake Cleaner Revenue by Country/Region (2018-2023) & (\$ millions)
- Table 32. Global Non-flammable Brake Cleaner Revenue Market Share by Country/Region (2018-2023)
- Table 33. Americas Non-flammable Brake Cleaner Sales by Country (2018-2023) & (Tons)
- Table 34. Americas Non-flammable Brake Cleaner Sales Market Share by Country (2018-2023)
- Table 35. Americas Non-flammable Brake Cleaner Revenue by Country (2018-2023) & (\$ Millions)
- Table 36. Americas Non-flammable Brake Cleaner Revenue Market Share by Country (2018-2023)
- Table 37. Americas Non-flammable Brake Cleaner Sales by Type (2018-2023) & (Tons)
- Table 38. Americas Non-flammable Brake Cleaner Sales by Application (2018-2023) & (Tons)
- Table 39. APAC Non-flammable Brake Cleaner Sales by Region (2018-2023) & (Tons)
- Table 40. APAC Non-flammable Brake Cleaner Sales Market Share by Region (2018-2023)
- Table 41. APAC Non-flammable Brake Cleaner Revenue by Region (2018-2023) & (\$ Millions)
- Table 42. APAC Non-flammable Brake Cleaner Revenue Market Share by Region



(2018-2023)

Table 43. APAC Non-flammable Brake Cleaner Sales by Type (2018-2023) & (Tons)

Table 44. APAC Non-flammable Brake Cleaner Sales by Application (2018-2023) & (Tons)

Table 45. Europe Non-flammable Brake Cleaner Sales by Country (2018-2023) & (Tons)

Table 46. Europe Non-flammable Brake Cleaner Sales Market Share by Country (2018-2023)

Table 47. Europe Non-flammable Brake Cleaner Revenue by Country (2018-2023) & (\$ Millions)

Table 48. Europe Non-flammable Brake Cleaner Revenue Market Share by Country (2018-2023)

Table 49. Europe Non-flammable Brake Cleaner Sales by Type (2018-2023) & (Tons)

Table 50. Europe Non-flammable Brake Cleaner Sales by Application (2018-2023) & (Tons)

Table 51. Middle East & Africa Non-flammable Brake Cleaner Sales by Country (2018-2023) & (Tons)

Table 52. Middle East & Africa Non-flammable Brake Cleaner Sales Market Share by Country (2018-2023)

Table 53. Middle East & Africa Non-flammable Brake Cleaner Revenue by Country (2018-2023) & (\$ Millions)

Table 54. Middle East & Africa Non-flammable Brake Cleaner Revenue Market Share by Country (2018-2023)

Table 55. Middle East & Africa Non-flammable Brake Cleaner Sales by Type (2018-2023) & (Tons)

Table 56. Middle East & Africa Non-flammable Brake Cleaner Sales by Application (2018-2023) & (Tons)

Table 57. Key Market Drivers & Growth Opportunities of Non-flammable Brake Cleaner

Table 58. Key Market Challenges & Risks of Non-flammable Brake Cleaner

Table 59. Key Industry Trends of Non-flammable Brake Cleaner

Table 60. Non-flammable Brake Cleaner Raw Material

Table 61. Key Suppliers of Raw Materials

Table 62. Non-flammable Brake Cleaner Distributors List

Table 63. Non-flammable Brake Cleaner Customer List

Table 64. Global Non-flammable Brake Cleaner Sales Forecast by Region (2024-2029) & (Tons)

Table 65. Global Non-flammable Brake Cleaner Revenue Forecast by Region (2024-2029) & (\$ millions)

Table 66. Americas Non-flammable Brake Cleaner Sales Forecast by Country



(2024-2029) & (Tons)

Table 67. Americas Non-flammable Brake Cleaner Revenue Forecast by Country (2024-2029) & (\$ millions)

Table 68. APAC Non-flammable Brake Cleaner Sales Forecast by Region (2024-2029) & (Tons)

Table 69. APAC Non-flammable Brake Cleaner Revenue Forecast by Region (2024-2029) & (\$ millions)

Table 70. Europe Non-flammable Brake Cleaner Sales Forecast by Country (2024-2029) & (Tons)

Table 71. Europe Non-flammable Brake Cleaner Revenue Forecast by Country (2024-2029) & (\$ millions)

Table 72. Middle East & Africa Non-flammable Brake Cleaner Sales Forecast by Country (2024-2029) & (Tons)

Table 73. Middle East & Africa Non-flammable Brake Cleaner Revenue Forecast by Country (2024-2029) & (\$ millions)

Table 74. Global Non-flammable Brake Cleaner Sales Forecast by Type (2024-2029) & (Tons)

Table 75. Global Non-flammable Brake Cleaner Revenue Forecast by Type (2024-2029) & (\$ Millions)

Table 76. Global Non-flammable Brake Cleaner Sales Forecast by Application (2024-2029) & (Tons)

Table 77. Global Non-flammable Brake Cleaner Revenue Forecast by Application (2024-2029) & (\$ Millions)

Table 78. CRC Industries Basic Information, Non-flammable Brake Cleaner Manufacturing Base, Sales Area and Its Competitors

Table 79. CRC Industries Non-flammable Brake Cleaner Product Portfolios and Specifications

Table 80. CRC Industries Non-flammable Brake Cleaner Sales (Tons), Revenue (\$ Million), Price (US\$/Ton) and Gross Margin (2018-2023)

Table 81. CRC Industries Main Business

Table 82. CRC Industries Latest Developments

Table 83. Wurth Basic Information, Non-flammable Brake Cleaner Manufacturing Base, Sales Area and Its Competitors

Table 84. Wurth Non-flammable Brake Cleaner Product Portfolios and Specifications

Table 85. Wurth Non-flammable Brake Cleaner Sales (Tons), Revenue (\$ Million), Price (US\$/Ton) and Gross Margin (2018-2023)

Table 86. Wurth Main Business

Table 87. Wurth Latest Developments

Table 88. Shell Basic Information, Non-flammable Brake Cleaner Manufacturing Base,



Sales Area and Its Competitors

Table 89. Shell Non-flammable Brake Cleaner Product Portfolios and Specifications

Table 90. Shell Non-flammable Brake Cleaner Sales (Tons), Revenue (\$ Million), Price

(US\$/Ton) and Gross Margin (2018-2023)

Table 91. Shell Main Business

Table 92. Shell Latest Developments

Table 93. Tunap Basic Information, Non-flammable Brake Cleaner Manufacturing Base,

Sales Area and Its Competitors

Table 94. Tunap Non-flammable Brake Cleaner Product Portfolios and Specifications

Table 95. Tunap Non-flammable Brake Cleaner Sales (Tons), Revenue (\$ Million), Price

(US\$/Ton) and Gross Margin (2018-2023)

Table 96. Tunap Main Business

Table 97. Tunap Latest Developments

Table 98. Berryman Basic Information, Non-flammable Brake Cleaner Manufacturing

Base, Sales Area and Its Competitors

Table 99. Berryman Non-flammable Brake Cleaner Product Portfolios and

Specifications

Table 100. Berryman Non-flammable Brake Cleaner Sales (Tons), Revenue (\$ Million),

Price (US\$/Ton) and Gross Margin (2018-2023)

Table 101. Berryman Main Business

Table 102. Berryman Latest Developments

Table 103. Blaster Basic Information, Non-flammable Brake Cleaner Manufacturing

Base, Sales Area and Its Competitors

Table 104. Blaster Non-flammable Brake Cleaner Product Portfolios and Specifications

Table 105. Blaster Non-flammable Brake Cleaner Sales (Tons), Revenue (\$ Million),

Price (US\$/Ton) and Gross Margin (2018-2023)

Table 106. Blaster Main Business

Table 107. Blaster Latest Developments

Table 108. Zep Basic Information, Non-flammable Brake Cleaner Manufacturing Base,

Sales Area and Its Competitors

Table 109. Zep Non-flammable Brake Cleaner Product Portfolios and Specifications

Table 110. Zep Non-flammable Brake Cleaner Sales (Tons), Revenue (\$ Million), Price

(US\$/Ton) and Gross Margin (2018-2023)

Table 111. Zep Main Business

Table 112. Zep Latest Developments

Table 113. Envirofluid Basic Information, Non-flammable Brake Cleaner Manufacturing

Base, Sales Area and Its Competitors

Table 114. Envirofluid Non-flammable Brake Cleaner Product Portfolios and

Specifications



Table 115. Envirofluid Non-flammable Brake Cleaner Sales (Tons), Revenue (\$ Million),

Price (US\$/Ton) and Gross Margin (2018-2023)

Table 116. Envirofluid Main Business

Table 117. Envirofluid Latest Developments

Table 118. Johnsen's Basic Information, Non-flammable Brake Cleaner Manufacturing

Base, Sales Area and Its Competitors

Table 119. Johnsen's Non-flammable Brake Cleaner Product Portfolios and

Specifications

Table 120. Johnsen's Non-flammable Brake Cleaner Sales (Tons), Revenue (\$ Million),

Price (US\$/Ton) and Gross Margin (2018-2023)

Table 121. Johnsen's Main Business

Table 122. Johnsen's Latest Developments

Table 123. Sprayway Basic Information, Non-flammable Brake Cleaner Manufacturing

Base, Sales Area and Its Competitors

Table 124. Sprayway Non-flammable Brake Cleaner Product Portfolios and

Specifications

Table 125. Sprayway Non-flammable Brake Cleaner Sales (Tons), Revenue (\$ Million),

Price (US\$/Ton) and Gross Margin (2018-2023)

Table 126. Sprayway Main Business

Table 127. Sprayway Latest Developments

Table 128. LPS Basic Information, Non-flammable Brake Cleaner Manufacturing Base,

Sales Area and Its Competitors

Table 129. LPS Non-flammable Brake Cleaner Product Portfolios and Specifications

Table 130. LPS Non-flammable Brake Cleaner Sales (Tons), Revenue (\$ Million), Price

(US\$/Ton) and Gross Margin (2018-2023)

Table 131. LPS Main Business

Table 132. LPS Latest Developments

Table 133. Lloyds Basic Information, Non-flammable Brake Cleaner Manufacturing

Base, Sales Area and Its Competitors

Table 134. Lloyds Non-flammable Brake Cleaner Product Portfolios and Specifications

Table 135. Lloyds Non-flammable Brake Cleaner Sales (Tons), Revenue (\$ Million),

Price (US\$/Ton) and Gross Margin (2018-2023)

Table 136. Lloyds Main Business

Table 137. Lloyds Latest Developments

Table 138. Cyclo Basic Information, Non-flammable Brake Cleaner Manufacturing Base,

Sales Area and Its Competitors

Table 139. Cyclo Non-flammable Brake Cleaner Product Portfolios and Specifications

Table 140. Cyclo Non-flammable Brake Cleaner Sales (Tons), Revenue (\$ Million),

Price (US\$/Ton) and Gross Margin (2018-2023)



Table 141. Cyclo Main Business

Table 142. Cyclo Latest Developments

Table 143. Chemtools Basic Information, Non-flammable Brake Cleaner Manufacturing

Base, Sales Area and Its Competitors

Table 144. Chemtools Non-flammable Brake Cleaner Product Portfolios and

Specifications

Table 145. Chemtools Non-flammable Brake Cleaner Sales (Tons), Revenue (\$ Million),

Price (US\$/Ton) and Gross Margin (2018-2023)

Table 146. Chemtools Main Business

Table 147. Chemtools Latest Developments

Table 148. Zenex Basic Information, Non-flammable Brake Cleaner Manufacturing

Base, Sales Area and Its Competitors

Table 149. Zenex Non-flammable Brake Cleaner Product Portfolios and Specifications

Table 150. Zenex Non-flammable Brake Cleaner Sales (Tons), Revenue (\$ Million),

Price (US\$/Ton) and Gross Margin (2018-2023)

Table 151. Zenex Main Business

Table 152. Zenex Latest Developments

Table 153. Kleen-Flo Tumbler Industries Basic Information, Non-flammable Brake

Cleaner Manufacturing Base, Sales Area and Its Competitors

Table 154. Kleen-Flo Tumbler Industries Non-flammable Brake Cleaner Product

Portfolios and Specifications

Table 155. Kleen-Flo Tumbler Industries Non-flammable Brake Cleaner Sales (Tons),

Revenue (\$ Million), Price (US\$/Ton) and Gross Margin (2018-2023)

Table 156. Kleen-Flo Tumbler Industries Main Business

Table 157. Kleen-Flo Tumbler Industries Latest Developments

Table 158. Guangdong Sanvo Chemical Industry Technology Basic Information, Non-

flammable Brake Cleaner Manufacturing Base, Sales Area and Its Competitors

Table 159. Guangdong Sanvo Chemical Industry Technology Non-flammable Brake

Cleaner Product Portfolios and Specifications

Table 160. Guangdong Sanvo Chemical Industry Technology Non-flammable Brake

Cleaner Sales (Tons), Revenue (\$ Million), Price (US\$/Ton) and Gross Margin

(2018-2023)

Table 161. Guangdong Sanvo Chemical Industry Technology Main Business

Table 162. Guangdong Sanvo Chemical Industry Technology Latest Developments



List Of Figures

LIST OF FIGURES

- Figure 1. Picture of Non-flammable Brake Cleaner
- Figure 2. Non-flammable Brake Cleaner Report Years Considered
- Figure 3. Research Objectives
- Figure 4. Research Methodology
- Figure 5. Research Process and Data Source
- Figure 6. Global Non-flammable Brake Cleaner Sales Growth Rate 2018-2029 (Tons)
- Figure 7. Global Non-flammable Brake Cleaner Revenue Growth Rate 2018-2029 (\$ Millions)
- Figure 8. Non-flammable Brake Cleaner Sales by Region (2018, 2022 & 2029) & (\$ Millions)
- Figure 9. Product Picture of Chlorinated Non-flammable Brake Cleaner
- Figure 10. Product Picture of Non-chlorinated Non-flammable Brake Cleaner
- Figure 11. Global Non-flammable Brake Cleaner Sales Market Share by Type in 2022
- Figure 12. Global Non-flammable Brake Cleaner Revenue Market Share by Type (2018-2023)
- Figure 13. Non-flammable Brake Cleaner Consumed in Commercial Vehicle
- Figure 14. Global Non-flammable Brake Cleaner Market: Commercial Vehicle (2018-2023) & (Tons)
- Figure 15. Non-flammable Brake Cleaner Consumed in Passenger Vehicle
- Figure 16. Global Non-flammable Brake Cleaner Market: Passenger Vehicle (2018-2023) & (Tons)
- Figure 17. Global Non-flammable Brake Cleaner Sales Market Share by Application (2022)
- Figure 18. Global Non-flammable Brake Cleaner Revenue Market Share by Application in 2022
- Figure 19. Non-flammable Brake Cleaner Sales Market by Company in 2022 (Tons)
- Figure 20. Global Non-flammable Brake Cleaner Sales Market Share by Company in 2022
- Figure 21. Non-flammable Brake Cleaner Revenue Market by Company in 2022 (\$ Million)
- Figure 22. Global Non-flammable Brake Cleaner Revenue Market Share by Company in 2022
- Figure 23. Global Non-flammable Brake Cleaner Sales Market Share by Geographic Region (2018-2023)
- Figure 24. Global Non-flammable Brake Cleaner Revenue Market Share by Geographic



- Region in 2022
- Figure 25. Americas Non-flammable Brake Cleaner Sales 2018-2023 (Tons)
- Figure 26. Americas Non-flammable Brake Cleaner Revenue 2018-2023 (\$ Millions)
- Figure 27. APAC Non-flammable Brake Cleaner Sales 2018-2023 (Tons)
- Figure 28. APAC Non-flammable Brake Cleaner Revenue 2018-2023 (\$ Millions)
- Figure 29. Europe Non-flammable Brake Cleaner Sales 2018-2023 (Tons)
- Figure 30. Europe Non-flammable Brake Cleaner Revenue 2018-2023 (\$ Millions)
- Figure 31. Middle East & Africa Non-flammable Brake Cleaner Sales 2018-2023 (Tons)
- Figure 32. Middle East & Africa Non-flammable Brake Cleaner Revenue 2018-2023 (\$ Millions)
- Figure 33. Americas Non-flammable Brake Cleaner Sales Market Share by Country in 2022
- Figure 34. Americas Non-flammable Brake Cleaner Revenue Market Share by Country in 2022
- Figure 35. Americas Non-flammable Brake Cleaner Sales Market Share by Type (2018-2023)
- Figure 36. Americas Non-flammable Brake Cleaner Sales Market Share by Application (2018-2023)
- Figure 37. United States Non-flammable Brake Cleaner Revenue Growth 2018-2023 (\$ Millions)
- Figure 38. Canada Non-flammable Brake Cleaner Revenue Growth 2018-2023 (\$ Millions)
- Figure 39. Mexico Non-flammable Brake Cleaner Revenue Growth 2018-2023 (\$ Millions)
- Figure 40. Brazil Non-flammable Brake Cleaner Revenue Growth 2018-2023 (\$ Millions)
- Figure 41. APAC Non-flammable Brake Cleaner Sales Market Share by Region in 2022
- Figure 42. APAC Non-flammable Brake Cleaner Revenue Market Share by Regions in 2022
- Figure 43. APAC Non-flammable Brake Cleaner Sales Market Share by Type (2018-2023)
- Figure 44. APAC Non-flammable Brake Cleaner Sales Market Share by Application (2018-2023)
- Figure 45. China Non-flammable Brake Cleaner Revenue Growth 2018-2023 (\$ Millions)
- Figure 46. Japan Non-flammable Brake Cleaner Revenue Growth 2018-2023 (\$ Millions)
- Figure 47. South Korea Non-flammable Brake Cleaner Revenue Growth 2018-2023 (\$ Millions)
- Figure 48. Southeast Asia Non-flammable Brake Cleaner Revenue Growth 2018-2023



(\$ Millions)

- Figure 49. India Non-flammable Brake Cleaner Revenue Growth 2018-2023 (\$ Millions)
- Figure 50. Australia Non-flammable Brake Cleaner Revenue Growth 2018-2023 (\$ Millions)
- Figure 51. China Taiwan Non-flammable Brake Cleaner Revenue Growth 2018-2023 (\$ Millions)
- Figure 52. Europe Non-flammable Brake Cleaner Sales Market Share by Country in 2022
- Figure 53. Europe Non-flammable Brake Cleaner Revenue Market Share by Country in 2022
- Figure 54. Europe Non-flammable Brake Cleaner Sales Market Share by Type (2018-2023)
- Figure 55. Europe Non-flammable Brake Cleaner Sales Market Share by Application (2018-2023)
- Figure 56. Germany Non-flammable Brake Cleaner Revenue Growth 2018-2023 (\$ Millions)
- Figure 57. France Non-flammable Brake Cleaner Revenue Growth 2018-2023 (\$ Millions)
- Figure 58. UK Non-flammable Brake Cleaner Revenue Growth 2018-2023 (\$ Millions)
- Figure 59. Italy Non-flammable Brake Cleaner Revenue Growth 2018-2023 (\$ Millions)
- Figure 60. Russia Non-flammable Brake Cleaner Revenue Growth 2018-2023 (\$ Millions)
- Figure 61. Middle East & Africa Non-flammable Brake Cleaner Sales Market Share by Country in 2022
- Figure 62. Middle East & Africa Non-flammable Brake Cleaner Revenue Market Share by Country in 2022
- Figure 63. Middle East & Africa Non-flammable Brake Cleaner Sales Market Share by Type (2018-2023)
- Figure 64. Middle East & Africa Non-flammable Brake Cleaner Sales Market Share by Application (2018-2023)
- Figure 65. Egypt Non-flammable Brake Cleaner Revenue Growth 2018-2023 (\$ Millions)
- Figure 66. South Africa Non-flammable Brake Cleaner Revenue Growth 2018-2023 (\$ Millions)
- Figure 67. Israel Non-flammable Brake Cleaner Revenue Growth 2018-2023 (\$ Millions)
- Figure 68. Turkey Non-flammable Brake Cleaner Revenue Growth 2018-2023 (\$ Millions)
- Figure 69. GCC Country Non-flammable Brake Cleaner Revenue Growth 2018-2023 (\$ Millions)



- Figure 70. Manufacturing Cost Structure Analysis of Non-flammable Brake Cleaner in 2022
- Figure 71. Manufacturing Process Analysis of Non-flammable Brake Cleaner
- Figure 72. Industry Chain Structure of Non-flammable Brake Cleaner
- Figure 73. Channels of Distribution
- Figure 74. Global Non-flammable Brake Cleaner Sales Market Forecast by Region (2024-2029)
- Figure 75. Global Non-flammable Brake Cleaner Revenue Market Share Forecast by Region (2024-2029)
- Figure 76. Global Non-flammable Brake Cleaner Sales Market Share Forecast by Type (2024-2029)
- Figure 77. Global Non-flammable Brake Cleaner Revenue Market Share Forecast by Type (2024-2029)
- Figure 78. Global Non-flammable Brake Cleaner Sales Market Share Forecast by Application (2024-2029)
- Figure 79. Global Non-flammable Brake Cleaner Revenue Market Share Forecast by Application (2024-2029)



I would like to order

Product name: Global Non-flammable Brake Cleaner Market Growth 2023-2029

Product link: https://marketpublishers.com/r/G54A9F318423EN.html

Price: US\$ 3,660.00 (Single User License / Electronic Delivery)

If you want to order Corporate License or Hard Copy, please, contact our Customer

Service:

info@marketpublishers.com

Payment

To pay by Credit Card (Visa, MasterCard, American Express, PayPal), please, click button on product page https://marketpublishers.com/r/G54A9F318423EN.html

To pay by Wire Transfer, please, fill in your contact details in the form below:

First name:		
Last name:		
Email:		
Company:		
Address:		
City:		
Zip code:		
Country:		
Tel:		
Fax:		
Your message:		
	**All fields are required	
	Custumer signature	

Please, note that by ordering from marketpublishers.com you are agreeing to our Terms & Conditions at https://marketpublishers.com/docs/terms.html

To place an order via fax simply print this form, fill in the information below and fax the completed form to +44 20 7900 3970