

Global Non-destructive Eddy Current Testing Service Market Growth (Status and Outlook) 2024-2030

https://marketpublishers.com/r/G1B915B9E224EN.html

Date: July 2024

Pages: 147

Price: US\$ 3,660.00 (Single User License)

ID: G1B915B9E224EN

Abstracts

The report requires updating with new data and is sent in 48 hours after order is placed.

Non-destructive eddy current testing service is a non-invasive inspection technique used to detect surface and subsurface defects in conductive materials without causing damage to the tested component. Eddy current testing relies on electromagnetic induction principles, where a coil carrying an alternating current generates a magnetic field that induces eddy currents in the conductive material being examined. Any variations in the material's conductivity or the presence of defects, such as cracks, voids, corrosion, or material changes, alter the eddy current flow, which is detected and analyzed by the testing equipment. This method is particularly useful for assessing the integrity of metal components in industries such as aerospace, automotive, manufacturing, and infrastructure. Non-destructive eddy current testing provides fast, accurate, and cost-effective evaluation of materials, helping to ensure product quality, prevent failures, and maintain safety standards.

The global Non-destructive Eddy Current Testing Service market size is projected to grow from US\$ million in 2024 to US\$ million in 2030; it is expected to grow at a CAGR of %from 2024 to 2030.

LPI (LP Information)' newest research report, the "Non-destructive Eddy Current Testing Service Industry Forecast" looks at past sales and reviews total world Non-destructive Eddy Current Testing Service sales in 2022, providing a comprehensive analysis by region and market sector of projected Non-destructive Eddy Current Testing Service sales for 2023 through 2029. With Non-destructive Eddy Current Testing Service sales broken down by region, market sector and sub-sector, this report provides a detailed analysis in US\$ millions of the world Non-destructive Eddy Current Testing



Service industry.

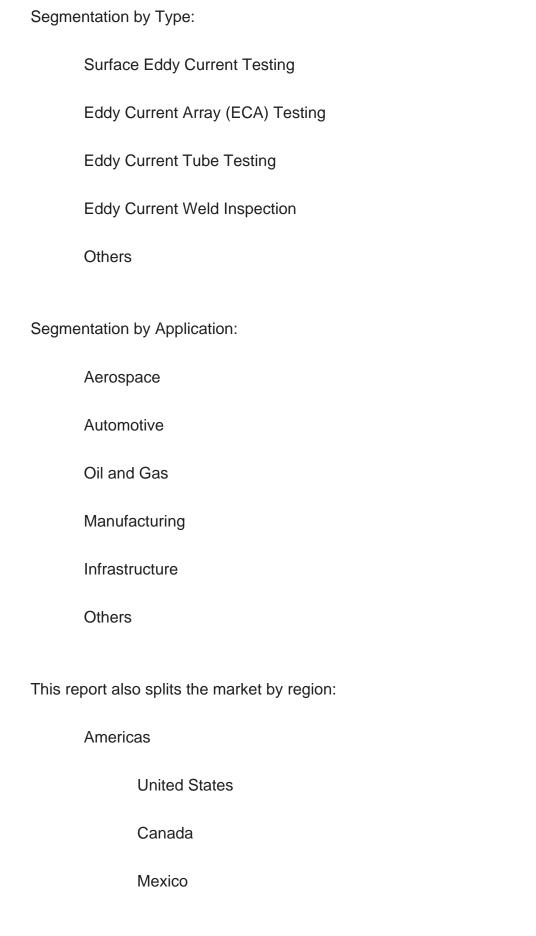
This Insight Report provides a comprehensive analysis of the global Non-destructive Eddy Current Testing Service landscape and highlights key trends related to product segmentation, company formation, revenue, and market share, latest development, and M&A activity. This report also analyses the strategies of leading global companies with a focus on Non-destructive Eddy Current Testing Service portfolios and capabilities, market entry strategies, market positions, and geographic footprints, to better understand these firms' unique position in an accelerating global Non-destructive Eddy Current Testing Service market.

This Insight Report evaluates the key market trends, drivers, and affecting factors shaping the global outlook for Non-destructive Eddy Current Testing Service and breaks down the forecast by Type, by Application, geography, and market size to highlight emerging pockets of opportunity. With a transparent methodology based on hundreds of bottom-up qualitative and quantitative market inputs, this study forecast offers a highly nuanced view of the current state and future trajectory in the global Non-destructive Eddy Current Testing Service.

The market for non-destructive eddy current testing services is witnessing steady growth, driven by increasing demand across various industries for accurate and reliable inspection techniques to ensure the safety, reliability, and quality of critical components. Industries such as aerospace, automotive, manufacturing, oil and gas, and infrastructure continue to adopt eddy current testing for flaw detection, material characterization, and quality control purposes. The market is propelled by stringent regulations and standards governing safety and quality, as well as the need to minimize downtime and maintenance costs. Advancements in technology, such as the development of portable and automated eddy current testing systems, are further enhancing the efficiency and versatility of these services. Additionally, the integration of artificial intelligence (AI) and machine learning algorithms into eddy current testing equipment is enabling predictive maintenance and data-driven decision-making, driving the market's evolution towards more proactive and predictive inspection strategies. As industries continue to prioritize safety, quality, and efficiency, the non-destructive eddy current testing service market is expected to expand, with a focus on innovation, automation, and digitalization to meet evolving industry needs.

This report presents a comprehensive overview, market shares, and growth opportunities of Non-destructive Eddy Current Testing Service market by product type, application, key players and key regions and countries.



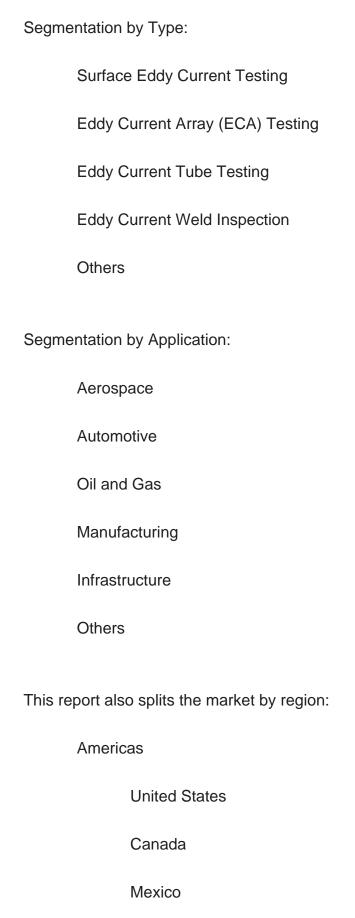




	Brazil	
APAC		
	China	
	Japan	
	Korea	
	Southeast Asia	
	India	
	Australia	
Europe		
	Germany	
	France	
	UK	
	Italy	
	Russia	
Middle East & Africa		
	Egypt	
	South Africa	
	Israel	
	Turkey	

GCC Countries





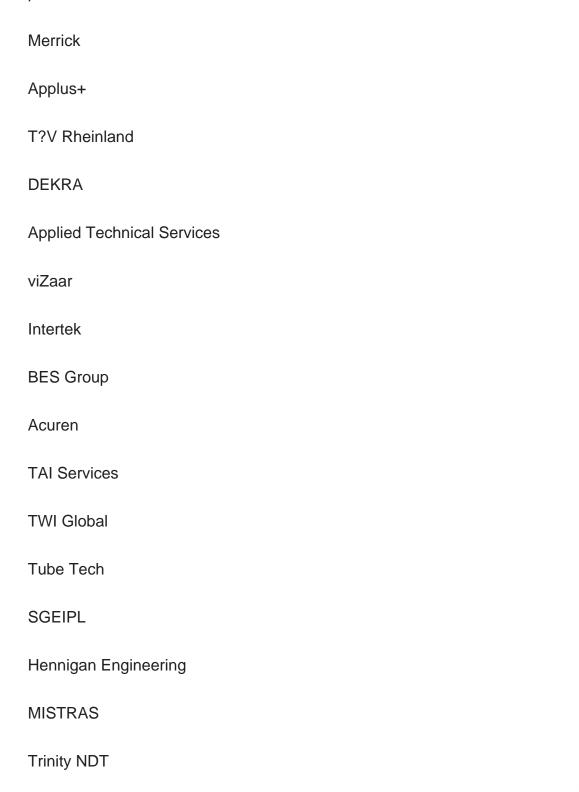


	Brazil	
APAC		
	China	
	Japan	
	Korea	
	Southeast Asia	
	India	
	Australia	
Europe		
	Germany	
	France	
	UK	
	Italy	
	Russia	
Middle East & Africa		
	Egypt	
	South Africa	
	Israel	
	Turkey	



GCC Countries

The below companies that are profiled have been selected based on inputs gathered from primary experts and analyzing the company's coverage, product portfolio, its market penetration.





XPERT Engin	eering Solution
-------------	-----------------

Echo NDE

Arudra Engineers

NDT Group

VOGT NDT

Zetec

TCR Advanced



Contents

1 SCOPE OF THE REPORT

- 1.1 Market Introduction
- 1.2 Years Considered
- 1.3 Research Objectives
- 1.4 Market Research Methodology
- 1.5 Research Process and Data Source
- 1.6 Economic Indicators
- 1.7 Currency Considered
- 1.8 Market Estimation Caveats

2 EXECUTIVE SUMMARY

- 2.1 World Market Overview
 - 2.1.1 Global Non-destructive Eddy Current Testing Service Market Size 2019-2030
- 2.1.2 Non-destructive Eddy Current Testing Service Market Size CAGR by Region (2019 VS 2023 VS 2030)
- 2.1.3 World Current & Future Analysis for Non-destructive Eddy Current Testing Service by Country/Region, 2019, 2023 & 2030
- 2.2 Non-destructive Eddy Current Testing Service Segment by Type
 - 2.2.1 Surface Eddy Current Testing
 - 2.2.2 Eddy Current Array (ECA) Testing
 - 2.2.3 Eddy Current Tube Testing
 - 2.2.4 Eddy Current Weld Inspection
 - 2.2.5 Others
- 2.3 Non-destructive Eddy Current Testing Service Market Size by Type
- 2.3.1 Non-destructive Eddy Current Testing Service Market Size CAGR by Type (2019 VS 2023 VS 2030)
- 2.3.2 Global Non-destructive Eddy Current Testing Service Market Size Market Share by Type (2019-2024)
- 2.4 Non-destructive Eddy Current Testing Service Segment by Application
 - 2.4.1 Aerospace
 - 2.4.2 Automotive
 - 2.4.3 Oil and Gas
 - 2.4.4 Manufacturing
 - 2.4.5 Infrastructure
 - 2.4.6 Others



- 2.5 Non-destructive Eddy Current Testing Service Market Size by Application
- 2.5.1 Non-destructive Eddy Current Testing Service Market Size CAGR by Application (2019 VS 2023 VS 2030)
- 2.5.2 Global Non-destructive Eddy Current Testing Service Market Size Market Share by Application (2019-2024)

3 NON-DESTRUCTIVE EDDY CURRENT TESTING SERVICE MARKET SIZE BY PLAYER

- 3.1 Non-destructive Eddy Current Testing Service Market Size Market Share by Player
- 3.1.1 Global Non-destructive Eddy Current Testing Service Revenue by Player (2019-2024)
- 3.1.2 Global Non-destructive Eddy Current Testing Service Revenue Market Share by Player (2019-2024)
- 3.2 Global Non-destructive Eddy Current Testing Service Key Players Head office and Products Offered
- 3.3 Market Concentration Rate Analysis
 - 3.3.1 Competition Landscape Analysis
 - 3.3.2 Concentration Ratio (CR3, CR5 and CR10) & (2022-2024)
- 3.4 New Products and Potential Entrants
- 3.5 Mergers & Acquisitions, Expansion

4 NON-DESTRUCTIVE EDDY CURRENT TESTING SERVICE BY REGION

- 4.1 Non-destructive Eddy Current Testing Service Market Size by Region (2019-2024)
- 4.2 Global Non-destructive Eddy Current Testing Service Annual Revenue by Country/Region (2019-2024)
- 4.3 Americas Non-destructive Eddy Current Testing Service Market Size Growth (2019-2024)
- 4.4 APAC Non-destructive Eddy Current Testing Service Market Size Growth (2019-2024)
- 4.5 Europe Non-destructive Eddy Current Testing Service Market Size Growth (2019-2024)
- 4.6 Middle East & Africa Non-destructive Eddy Current Testing Service Market Size Growth (2019-2024)

5 AMERICAS

5.1 Americas Non-destructive Eddy Current Testing Service Market Size by Country



(2019-2024)

- 5.2 Americas Non-destructive Eddy Current Testing Service Market Size by Type (2019-2024)
- 5.3 Americas Non-destructive Eddy Current Testing Service Market Size by Application (2019-2024)
- 5.4 United States
- 5.5 Canada
- 5.6 Mexico
- 5.7 Brazil

6 APAC

- 6.1 APAC Non-destructive Eddy Current Testing Service Market Size by Region (2019-2024)
- 6.2 APAC Non-destructive Eddy Current Testing Service Market Size by Type (2019-2024)
- 6.3 APAC Non-destructive Eddy Current Testing Service Market Size by Application (2019-2024)
- 6.4 China
- 6.5 Japan
- 6.6 South Korea
- 6.7 Southeast Asia
- 6.8 India
- 6.9 Australia

7 EUROPE

- 7.1 Europe Non-destructive Eddy Current Testing Service Market Size by Country (2019-2024)
- 7.2 Europe Non-destructive Eddy Current Testing Service Market Size by Type (2019-2024)
- 7.3 Europe Non-destructive Eddy Current Testing Service Market Size by Application (2019-2024)
- 7.4 Germany
- 7.5 France
- 7.6 UK
- 7.7 Italy
- 7.8 Russia



8 MIDDLE EAST & AFRICA

- 8.1 Middle East & Africa Non-destructive Eddy Current Testing Service by Region (2019-2024)
- 8.2 Middle East & Africa Non-destructive Eddy Current Testing Service Market Size by Type (2019-2024)
- 8.3 Middle East & Africa Non-destructive Eddy Current Testing Service Market Size by Application (2019-2024)
- 8.4 Egypt
- 8.5 South Africa
- 8.6 Israel
- 8.7 Turkey
- 8.8 GCC Countries

9 MARKET DRIVERS, CHALLENGES AND TRENDS

- 9.1 Market Drivers & Growth Opportunities
- 9.2 Market Challenges & Risks
- 9.3 Industry Trends

10 GLOBAL NON-DESTRUCTIVE EDDY CURRENT TESTING SERVICE MARKET FORECAST

- 10.1 Global Non-destructive Eddy Current Testing Service Forecast by Region (2025-2030)
- 10.1.1 Global Non-destructive Eddy Current Testing Service Forecast by Region (2025-2030)
 - 10.1.2 Americas Non-destructive Eddy Current Testing Service Forecast
 - 10.1.3 APAC Non-destructive Eddy Current Testing Service Forecast
- 10.1.4 Europe Non-destructive Eddy Current Testing Service Forecast
- 10.1.5 Middle East & Africa Non-destructive Eddy Current Testing Service Forecast
- 10.2 Americas Non-destructive Eddy Current Testing Service Forecast by Country (2025-2030)
- 10.2.1 United States Market Non-destructive Eddy Current Testing Service Forecast
- 10.2.2 Canada Market Non-destructive Eddy Current Testing Service Forecast
- 10.2.3 Mexico Market Non-destructive Eddy Current Testing Service Forecast
- 10.2.4 Brazil Market Non-destructive Eddy Current Testing Service Forecast
- 10.3 APAC Non-destructive Eddy Current Testing Service Forecast by Region (2025-2030)



- 10.3.1 China Non-destructive Eddy Current Testing Service Market Forecast
- 10.3.2 Japan Market Non-destructive Eddy Current Testing Service Forecast
- 10.3.3 Korea Market Non-destructive Eddy Current Testing Service Forecast
- 10.3.4 Southeast Asia Market Non-destructive Eddy Current Testing Service Forecast
- 10.3.5 India Market Non-destructive Eddy Current Testing Service Forecast
- 10.3.6 Australia Market Non-destructive Eddy Current Testing Service Forecast
- 10.4 Europe Non-destructive Eddy Current Testing Service Forecast by Country (2025-2030)
- 10.4.1 Germany Market Non-destructive Eddy Current Testing Service Forecast
- 10.4.2 France Market Non-destructive Eddy Current Testing Service Forecast
- 10.4.3 UK Market Non-destructive Eddy Current Testing Service Forecast
- 10.4.4 Italy Market Non-destructive Eddy Current Testing Service Forecast
- 10.4.5 Russia Market Non-destructive Eddy Current Testing Service Forecast
- 10.5 Middle East & Africa Non-destructive Eddy Current Testing Service Forecast by Region (2025-2030)
 - 10.5.1 Egypt Market Non-destructive Eddy Current Testing Service Forecast
 - 10.5.2 South Africa Market Non-destructive Eddy Current Testing Service Forecast
 - 10.5.3 Israel Market Non-destructive Eddy Current Testing Service Forecast
 - 10.5.4 Turkey Market Non-destructive Eddy Current Testing Service Forecast
- 10.6 Global Non-destructive Eddy Current Testing Service Forecast by Type (2025-2030)
- 10.7 Global Non-destructive Eddy Current Testing Service Forecast by Application (2025-2030)
 - 10.7.1 GCC Countries Market Non-destructive Eddy Current Testing Service Forecast

11 KEY PLAYERS ANALYSIS

- 11.1 Merrick
 - 11.1.1 Merrick Company Information
 - 11.1.2 Merrick Non-destructive Eddy Current Testing Service Product Offered
- 11.1.3 Merrick Non-destructive Eddy Current Testing Service Revenue, Gross Margin and Market Share (2019-2024)
 - 11.1.4 Merrick Main Business Overview
 - 11.1.5 Merrick Latest Developments
- 11.2 Applus+
 - 11.2.1 Applus+ Company Information
 - 11.2.2 Applus+ Non-destructive Eddy Current Testing Service Product Offered
- 11.2.3 Applus+ Non-destructive Eddy Current Testing Service Revenue, Gross Margin and Market Share (2019-2024)



- 11.2.4 Applus+ Main Business Overview
- 11.2.5 Applus+ Latest Developments
- 11.3 T?V Rheinland
- 11.3.1 T?V Rheinland Company Information
- 11.3.2 T?V Rheinland Non-destructive Eddy Current Testing Service Product Offered
- 11.3.3 T?V Rheinland Non-destructive Eddy Current Testing Service Revenue, Gross Margin and Market Share (2019-2024)
 - 11.3.4 T?V Rheinland Main Business Overview
 - 11.3.5 T?V Rheinland Latest Developments
- 11.4 DEKRA
- 11.4.1 DEKRA Company Information
- 11.4.2 DEKRA Non-destructive Eddy Current Testing Service Product Offered
- 11.4.3 DEKRA Non-destructive Eddy Current Testing Service Revenue, Gross Margin and Market Share (2019-2024)
 - 11.4.4 DEKRA Main Business Overview
 - 11.4.5 DEKRA Latest Developments
- 11.5 Applied Technical Services
 - 11.5.1 Applied Technical Services Company Information
- 11.5.2 Applied Technical Services Non-destructive Eddy Current Testing Service Product Offered
- 11.5.3 Applied Technical Services Non-destructive Eddy Current Testing Service Revenue, Gross Margin and Market Share (2019-2024)
 - 11.5.4 Applied Technical Services Main Business Overview
- 11.5.5 Applied Technical Services Latest Developments
- 11.6 viZaar
 - 11.6.1 viZaar Company Information
 - 11.6.2 viZaar Non-destructive Eddy Current Testing Service Product Offered
- 11.6.3 viZaar Non-destructive Eddy Current Testing Service Revenue, Gross Margin and Market Share (2019-2024)
 - 11.6.4 viZaar Main Business Overview
 - 11.6.5 viZaar Latest Developments
- 11.7 Intertek
 - 11.7.1 Intertek Company Information
 - 11.7.2 Intertek Non-destructive Eddy Current Testing Service Product Offered
- 11.7.3 Intertek Non-destructive Eddy Current Testing Service Revenue, Gross Margin and Market Share (2019-2024)
 - 11.7.4 Intertek Main Business Overview
 - 11.7.5 Intertek Latest Developments
- 11.8 BES Group



- 11.8.1 BES Group Company Information
- 11.8.2 BES Group Non-destructive Eddy Current Testing Service Product Offered
- 11.8.3 BES Group Non-destructive Eddy Current Testing Service Revenue, Gross Margin and Market Share (2019-2024)
 - 11.8.4 BES Group Main Business Overview
 - 11.8.5 BES Group Latest Developments
- 11.9 Acuren
 - 11.9.1 Acuren Company Information
 - 11.9.2 Acuren Non-destructive Eddy Current Testing Service Product Offered
- 11.9.3 Acuren Non-destructive Eddy Current Testing Service Revenue, Gross Margin and Market Share (2019-2024)
 - 11.9.4 Acuren Main Business Overview
 - 11.9.5 Acuren Latest Developments
- 11.10 TAI Services
 - 11.10.1 TAI Services Company Information
- 11.10.2 TAI Services Non-destructive Eddy Current Testing Service Product Offered
- 11.10.3 TAI Services Non-destructive Eddy Current Testing Service Revenue, Gross Margin and Market Share (2019-2024)
 - 11.10.4 TAI Services Main Business Overview
 - 11.10.5 TAI Services Latest Developments
- 11.11 TWI Global
 - 11.11.1 TWI Global Company Information
 - 11.11.2 TWI Global Non-destructive Eddy Current Testing Service Product Offered
- 11.11.3 TWI Global Non-destructive Eddy Current Testing Service Revenue, Gross Margin and Market Share (2019-2024)
 - 11.11.4 TWI Global Main Business Overview
 - 11.11.5 TWI Global Latest Developments
- 11.12 Tube Tech
 - 11.12.1 Tube Tech Company Information
 - 11.12.2 Tube Tech Non-destructive Eddy Current Testing Service Product Offered
- 11.12.3 Tube Tech Non-destructive Eddy Current Testing Service Revenue, Gross Margin and Market Share (2019-2024)
 - 11.12.4 Tube Tech Main Business Overview
 - 11.12.5 Tube Tech Latest Developments
- 11.13 SGEIPL
- 11.13.1 SGEIPL Company Information
- 11.13.2 SGEIPL Non-destructive Eddy Current Testing Service Product Offered
- 11.13.3 SGEIPL Non-destructive Eddy Current Testing Service Revenue, Gross Margin and Market Share (2019-2024)



- 11.13.4 SGEIPL Main Business Overview
- 11.13.5 SGEIPL Latest Developments
- 11.14 Hennigan Engineering
 - 11.14.1 Hennigan Engineering Company Information
- 11.14.2 Hennigan Engineering Non-destructive Eddy Current Testing Service Product Offered
 - 11.14.3 Hennigan Engineering Non-destructive Eddy Current Testing Service

Revenue, Gross Margin and Market Share (2019-2024)

- 11.14.4 Hennigan Engineering Main Business Overview
- 11.14.5 Hennigan Engineering Latest Developments
- **11.15 MISTRAS**
 - 11.15.1 MISTRAS Company Information
 - 11.15.2 MISTRAS Non-destructive Eddy Current Testing Service Product Offered
- 11.15.3 MISTRAS Non-destructive Eddy Current Testing Service Revenue, Gross

Margin and Market Share (2019-2024)

- 11.15.4 MISTRAS Main Business Overview
- 11.15.5 MISTRAS Latest Developments
- 11.16 Trinity NDT
 - 11.16.1 Trinity NDT Company Information
 - 11.16.2 Trinity NDT Non-destructive Eddy Current Testing Service Product Offered
- 11.16.3 Trinity NDT Non-destructive Eddy Current Testing Service Revenue, Gross Margin and Market Share (2019-2024)
 - 11.16.4 Trinity NDT Main Business Overview
 - 11.16.5 Trinity NDT Latest Developments
- 11.17 XPERT Engineering Solution
 - 11.17.1 XPERT Engineering Solution Company Information
- 11.17.2 XPERT Engineering Solution Non-destructive Eddy Current Testing Service Product Offered
- 11.17.3 XPERT Engineering Solution Non-destructive Eddy Current Testing Service Revenue, Gross Margin and Market Share (2019-2024)
 - 11.17.4 XPERT Engineering Solution Main Business Overview
 - 11.17.5 XPERT Engineering Solution Latest Developments
- 11.18 Echo NDE
 - 11.18.1 Echo NDE Company Information
 - 11.18.2 Echo NDE Non-destructive Eddy Current Testing Service Product Offered
- 11.18.3 Echo NDE Non-destructive Eddy Current Testing Service Revenue, Gross
- Margin and Market Share (2019-2024)
 - 11.18.4 Echo NDE Main Business Overview
 - 11.18.5 Echo NDE Latest Developments



11.19 Arudra Engineers

- 11.19.1 Arudra Engineers Company Information
- 11.19.2 Arudra Engineers Non-destructive Eddy Current Testing Service Product Offered
- 11.19.3 Arudra Engineers Non-destructive Eddy Current Testing Service Revenue, Gross Margin and Market Share (2019-2024)
 - 11.19.4 Arudra Engineers Main Business Overview
 - 11.19.5 Arudra Engineers Latest Developments
- 11.20 NDT Group
 - 11.20.1 NDT Group Company Information
 - 11.20.2 NDT Group Non-destructive Eddy Current Testing Service Product Offered
- 11.20.3 NDT Group Non-destructive Eddy Current Testing Service Revenue, Gross Margin and Market Share (2019-2024)
 - 11.20.4 NDT Group Main Business Overview
 - 11.20.5 NDT Group Latest Developments
- **11.21 VOGT NDT**
 - 11.21.1 VOGT NDT Company Information
 - 11.21.2 VOGT NDT Non-destructive Eddy Current Testing Service Product Offered
- 11.21.3 VOGT NDT Non-destructive Eddy Current Testing Service Revenue, Gross Margin and Market Share (2019-2024)
 - 11.21.4 VOGT NDT Main Business Overview
 - 11.21.5 VOGT NDT Latest Developments
- 11.22 Zetec
 - 11.22.1 Zetec Company Information
 - 11.22.2 Zetec Non-destructive Eddy Current Testing Service Product Offered
- 11.22.3 Zetec Non-destructive Eddy Current Testing Service Revenue, Gross Margin and Market Share (2019-2024)
 - 11.22.4 Zetec Main Business Overview
 - 11.22.5 Zetec Latest Developments
- 11.23 TCR Advanced
- 11.23.1 TCR Advanced Company Information
- 11.23.2 TCR Advanced Non-destructive Eddy Current Testing Service Product Offered
- 11.23.3 TCR Advanced Non-destructive Eddy Current Testing Service Revenue,
- Gross Margin and Market Share (2019-2024)
 - 11.23.4 TCR Advanced Main Business Overview
 - 11.23.5 TCR Advanced Latest Developments

12 RESEARCH FINDINGS AND CONCLUSION







List Of Tables

LIST OF TABLES

Table 1. Non-destructive Eddy Current Testing Service Market Size CAGR by Region (2019 VS 2023 VS 2030) & (\$ millions)

Table 2. Non-destructive Eddy Current Testing Service Annual Sales CAGR by Country/Region (2019, 2023 & 2030) & (\$ millions)

Table 3. Major Players of Surface Eddy Current Testing

Table 4. Major Players of Eddy Current Array (ECA) Testing

Table 5. Major Players of Eddy Current Tube Testing

Table 6. Major Players of Eddy Current Weld Inspection

Table 7. Major Players of Others

Table 8. Non-destructive Eddy Current Testing Service Market Size CAGR by Type (2019 VS 2023 VS 2030) & (\$ millions)

Table 9. Global Non-destructive Eddy Current Testing Service Market Size by Type (2019-2024) & (\$ millions)

Table 10. Global Non-destructive Eddy Current Testing Service Market Size Market Share by Type (2019-2024)

Table 11. Non-destructive Eddy Current Testing Service Market Size CAGR by Application (2019 VS 2023 VS 2030) & (\$ millions)

Table 12. Global Non-destructive Eddy Current Testing Service Market Size by Application (2019-2024) & (\$ millions)

Table 13. Global Non-destructive Eddy Current Testing Service Market Size Market Share by Application (2019-2024)

Table 14. Global Non-destructive Eddy Current Testing Service Revenue by Player (2019-2024) & (\$ millions)

Table 15. Global Non-destructive Eddy Current Testing Service Revenue Market Share by Player (2019-2024)

Table 16. Non-destructive Eddy Current Testing Service Key Players Head office and Products Offered

Table 17. Non-destructive Eddy Current Testing Service Concentration Ratio (CR3, CR5 and CR10) & (2022-2024)

Table 18. New Products and Potential Entrants

Table 19. Mergers & Acquisitions, Expansion

Table 20. Global Non-destructive Eddy Current Testing Service Market Size by Region (2019-2024) & (\$ millions)

Table 21. Global Non-destructive Eddy Current Testing Service Market Size Market Share by Region (2019-2024)



- Table 22. Global Non-destructive Eddy Current Testing Service Revenue by Country/Region (2019-2024) & (\$ millions)
- Table 23. Global Non-destructive Eddy Current Testing Service Revenue Market Share by Country/Region (2019-2024)
- Table 24. Americas Non-destructive Eddy Current Testing Service Market Size by Country (2019-2024) & (\$ millions)
- Table 25. Americas Non-destructive Eddy Current Testing Service Market Size Market Share by Country (2019-2024)
- Table 26. Americas Non-destructive Eddy Current Testing Service Market Size by Type (2019-2024) & (\$ millions)
- Table 27. Americas Non-destructive Eddy Current Testing Service Market Size Market Share by Type (2019-2024)
- Table 28. Americas Non-destructive Eddy Current Testing Service Market Size by Application (2019-2024) & (\$ millions)
- Table 29. Americas Non-destructive Eddy Current Testing Service Market Size Market Share by Application (2019-2024)
- Table 30. APAC Non-destructive Eddy Current Testing Service Market Size by Region (2019-2024) & (\$ millions)
- Table 31. APAC Non-destructive Eddy Current Testing Service Market Size Market Share by Region (2019-2024)
- Table 32. APAC Non-destructive Eddy Current Testing Service Market Size by Type (2019-2024) & (\$ millions)
- Table 33. APAC Non-destructive Eddy Current Testing Service Market Size by Application (2019-2024) & (\$ millions)
- Table 34. Europe Non-destructive Eddy Current Testing Service Market Size by Country (2019-2024) & (\$ millions)
- Table 35. Europe Non-destructive Eddy Current Testing Service Market Size Market Share by Country (2019-2024)
- Table 36. Europe Non-destructive Eddy Current Testing Service Market Size by Type (2019-2024) & (\$ millions)
- Table 37. Europe Non-destructive Eddy Current Testing Service Market Size by Application (2019-2024) & (\$ millions)
- Table 38. Middle East & Africa Non-destructive Eddy Current Testing Service Market Size by Region (2019-2024) & (\$ millions)
- Table 39. Middle East & Africa Non-destructive Eddy Current Testing Service Market Size by Type (2019-2024) & (\$ millions)
- Table 40. Middle East & Africa Non-destructive Eddy Current Testing Service Market Size by Application (2019-2024) & (\$ millions)
- Table 41. Key Market Drivers & Growth Opportunities of Non-destructive Eddy Current



Testing Service

Table 42. Key Market Challenges & Risks of Non-destructive Eddy Current Testing Service

Table 43. Key Industry Trends of Non-destructive Eddy Current Testing Service

Table 44. Global Non-destructive Eddy Current Testing Service Market Size Forecast by Region (2025-2030) & (\$ millions)

Table 45. Global Non-destructive Eddy Current Testing Service Market Size Market Share Forecast by Region (2025-2030)

Table 46. Global Non-destructive Eddy Current Testing Service Market Size Forecast by Type (2025-2030) & (\$ millions)

Table 47. Global Non-destructive Eddy Current Testing Service Market Size Forecast by Application (2025-2030) & (\$ millions)

Table 48. Merrick Details, Company Type, Non-destructive Eddy Current Testing Service Area Served and Its Competitors

Table 49. Merrick Non-destructive Eddy Current Testing Service Product Offered

Table 50. Merrick Non-destructive Eddy Current Testing Service Revenue (\$ million),

Gross Margin and Market Share (2019-2024)

Table 51. Merrick Main Business

Table 52. Merrick Latest Developments

Table 53. Applus+ Details, Company Type, Non-destructive Eddy Current Testing Service Area Served and Its Competitors

Table 54. Applus+ Non-destructive Eddy Current Testing Service Product Offered

Table 55. Applus+ Non-destructive Eddy Current Testing Service Revenue (\$ million),

Gross Margin and Market Share (2019-2024)

Table 56. Applus+ Main Business

Table 57. Applus+ Latest Developments

Table 58. T?V Rheinland Details, Company Type, Non-destructive Eddy Current Testing Service Area Served and Its Competitors

Table 59. T?V Rheinland Non-destructive Eddy Current Testing Service Product Offered

Table 60. T?V Rheinland Non-destructive Eddy Current Testing Service Revenue (\$ million), Gross Margin and Market Share (2019-2024)

Table 61. T?V Rheinland Main Business

Table 62. T?V Rheinland Latest Developments

Table 63. DEKRA Details, Company Type, Non-destructive Eddy Current Testing Service Area Served and Its Competitors

Table 64. DEKRA Non-destructive Eddy Current Testing Service Product Offered

Table 65. DEKRA Non-destructive Eddy Current Testing Service Revenue (\$ million),

Gross Margin and Market Share (2019-2024)

Table 66. DEKRA Main Business



Table 67. DEKRA Latest Developments

Table 68. Applied Technical Services Details, Company Type, Non-destructive Eddy Current Testing Service Area Served and Its Competitors

Table 69. Applied Technical Services Non-destructive Eddy Current Testing Service Product Offered

Table 70. Applied Technical Services Non-destructive Eddy Current Testing Service Revenue (\$ million), Gross Margin and Market Share (2019-2024)

Table 71. Applied Technical Services Main Business

Table 72. Applied Technical Services Latest Developments

Table 73. viZaar Details, Company Type, Non-destructive Eddy Current Testing Service Area Served and Its Competitors

Table 74. viZaar Non-destructive Eddy Current Testing Service Product Offered

Table 75. viZaar Non-destructive Eddy Current Testing Service Revenue (\$ million),

Gross Margin and Market Share (2019-2024)

Table 76. viZaar Main Business

Table 77. viZaar Latest Developments

Table 78. Intertek Details, Company Type, Non-destructive Eddy Current Testing Service Area Served and Its Competitors

Table 79. Intertek Non-destructive Eddy Current Testing Service Product Offered

Table 80. Intertek Non-destructive Eddy Current Testing Service Revenue (\$ million),

Gross Margin and Market Share (2019-2024)

Table 81. Intertek Main Business

Table 82. Intertek Latest Developments

Table 83. BES Group Details, Company Type, Non-destructive Eddy Current Testing Service Area Served and Its Competitors

Table 84. BES Group Non-destructive Eddy Current Testing Service Product Offered

Table 85. BES Group Non-destructive Eddy Current Testing Service Revenue (\$ million), Gross Margin and Market Share (2019-2024)

Table 86. BES Group Main Business

Table 87. BES Group Latest Developments

Table 88. Acuren Details, Company Type, Non-destructive Eddy Current Testing Service Area Served and Its Competitors

Table 89. Acuren Non-destructive Eddy Current Testing Service Product Offered

Table 90. Acuren Non-destructive Eddy Current Testing Service Revenue (\$ million),

Gross Margin and Market Share (2019-2024)

Table 91. Acuren Main Business

Table 92. Acuren Latest Developments

Table 93. TAI Services Details, Company Type, Non-destructive Eddy Current Testing Service Area Served and Its Competitors



Table 94. TAI Services Non-destructive Eddy Current Testing Service Product Offered

Table 95. TAI Services Non-destructive Eddy Current Testing Service Revenue (\$

million), Gross Margin and Market Share (2019-2024)

Table 96. TAI Services Main Business

Table 97. TAI Services Latest Developments

Table 98. TWI Global Details, Company Type, Non-destructive Eddy Current Testing Service Area Served and Its Competitors

Table 99. TWI Global Non-destructive Eddy Current Testing Service Product Offered

Table 100. TWI Global Non-destructive Eddy Current Testing Service Revenue (\$

million), Gross Margin and Market Share (2019-2024)

Table 101. TWI Global Main Business

Table 102. TWI Global Latest Developments

Table 103. Tube Tech Details, Company Type, Non-destructive Eddy Current Testing Service Area Served and Its Competitors

Table 104. Tube Tech Non-destructive Eddy Current Testing Service Product Offered

Table 105. Tube Tech Non-destructive Eddy Current Testing Service Revenue (\$

million), Gross Margin and Market Share (2019-2024)

Table 106. Tube Tech Main Business

Table 107. Tube Tech Latest Developments

Table 108. SGEIPL Details, Company Type, Non-destructive Eddy Current Testing

Service Area Served and Its Competitors

Table 109. SGEIPL Non-destructive Eddy Current Testing Service Product Offered

Table 110. SGEIPL Non-destructive Eddy Current Testing Service Revenue (\$ million),

Gross Margin and Market Share (2019-2024)

Table 111. SGEIPL Main Business

Table 112. SGEIPL Latest Developments

Table 113. Hennigan Engineering Details, Company Type, Non-destructive Eddy

Current Testing Service Area Served and Its Competitors

Table 114. Hennigan Engineering Non-destructive Eddy Current Testing Service

Product Offered

Table 115. Hennigan Engineering Non-destructive Eddy Current Testing Service

Revenue (\$ million), Gross Margin and Market Share (2019-2024)

Table 116. Hennigan Engineering Main Business

Table 117. Hennigan Engineering Latest Developments

Table 118. MISTRAS Details, Company Type, Non-destructive Eddy Current Testing

Service Area Served and Its Competitors

Table 119. MISTRAS Non-destructive Eddy Current Testing Service Product Offered

Table 120. MISTRAS Non-destructive Eddy Current Testing Service Revenue (\$

million), Gross Margin and Market Share (2019-2024)



- Table 121. MISTRAS Main Business
- Table 122. MISTRAS Latest Developments
- Table 123. Trinity NDT Details, Company Type, Non-destructive Eddy Current Testing Service Area Served and Its Competitors
- Table 124. Trinity NDT Non-destructive Eddy Current Testing Service Product Offered
- Table 125. Trinity NDT Non-destructive Eddy Current Testing Service Revenue (\$ million), Gross Margin and Market Share (2019-2024)
- Table 126. Trinity NDT Main Business
- Table 127. Trinity NDT Latest Developments
- Table 128. XPERT Engineering Solution Details, Company Type, Non-destructive Eddy Current Testing Service Area Served and Its Competitors
- Table 129. XPERT Engineering Solution Non-destructive Eddy Current Testing Service Product Offered
- Table 130. XPERT Engineering Solution Non-destructive Eddy Current Testing Service Revenue (\$ million), Gross Margin and Market Share (2019-2024)
- Table 131. XPERT Engineering Solution Main Business
- Table 132. XPERT Engineering Solution Latest Developments
- Table 133. Echo NDE Details, Company Type, Non-destructive Eddy Current Testing Service Area Served and Its Competitors
- Table 134. Echo NDE Non-destructive Eddy Current Testing Service Product Offered
- Table 135. Echo NDE Non-destructive Eddy Current Testing Service Revenue (\$ million), Gross Margin and Market Share (2019-2024)
- Table 136. Echo NDE Main Business
- Table 137. Echo NDE Latest Developments
- Table 138. Arudra Engineers Details, Company Type, Non-destructive Eddy Current Testing Service Area Served and Its Competitors
- Table 139. Arudra Engineers Non-destructive Eddy Current Testing Service Product Offered
- Table 140. Arudra Engineers Non-destructive Eddy Current Testing Service Revenue (\$ million), Gross Margin and Market Share (2019-2024)
- Table 141. Arudra Engineers Main Business
- Table 142. Arudra Engineers Latest Developments
- Table 143. NDT Group Details, Company Type, Non-destructive Eddy Current Testing Service Area Served and Its Competitors
- Table 144. NDT Group Non-destructive Eddy Current Testing Service Product Offered
- Table 145. NDT Group Non-destructive Eddy Current Testing Service Revenue (\$
- million), Gross Margin and Market Share (2019-2024)
- Table 146. NDT Group Main Business
- Table 147. NDT Group Latest Developments



Table 148. VOGT NDT Details, Company Type, Non-destructive Eddy Current Testing Service Area Served and Its Competitors

Table 149. VOGT NDT Non-destructive Eddy Current Testing Service Product Offered

Table 150. VOGT NDT Non-destructive Eddy Current Testing Service Revenue (\$ million), Gross Margin and Market Share (2019-2024)

Table 151. VOGT NDT Main Business

Table 152. VOGT NDT Latest Developments

Table 153. Zetec Details, Company Type, Non-destructive Eddy Current Testing Service Area Served and Its Competitors

Table 154. Zetec Non-destructive Eddy Current Testing Service Product Offered

Table 155. Zetec Non-destructive Eddy Current Testing Service Revenue (\$ million),

Gross Margin and Market Share (2019-2024)

Table 156. Zetec Main Business

Table 157. Zetec Latest Developments

Table 158. TCR Advanced Details, Company Type, Non-destructive Eddy Current Testing Service Area Served and Its Competitors

Table 159. TCR Advanced Non-destructive Eddy Current Testing Service Product Offered

Table 160. TCR Advanced Non-destructive Eddy Current Testing Service Revenue (\$ million), Gross Margin and Market Share (2019-2024)

Table 161. TCR Advanced Main Business

Table 162. TCR Advanced Latest Developments



List Of Figures

LIST OF FIGURES

- Figure 1. Non-destructive Eddy Current Testing Service Report Years Considered
- Figure 2. Research Objectives
- Figure 3. Research Methodology
- Figure 4. Research Process and Data Source
- Figure 5. Global Non-destructive Eddy Current Testing Service Market Size Growth Rate 2019-2030 (\$ millions)
- Figure 6. Non-destructive Eddy Current Testing Service Sales by Geographic Region (2019, 2023 & 2030) & (\$ millions)
- Figure 7. Non-destructive Eddy Current Testing Service Sales Market Share by Country/Region (2023)
- Figure 8. Non-destructive Eddy Current Testing Service Sales Market Share by Country/Region (2019, 2023 & 2030)
- Figure 9. Global Non-destructive Eddy Current Testing Service Market Size Market Share by Type in 2023
- Figure 10. Non-destructive Eddy Current Testing Service in Aerospace
- Figure 11. Global Non-destructive Eddy Current Testing Service Market: Aerospace (2019-2024) & (\$ millions)
- Figure 12. Non-destructive Eddy Current Testing Service in Automotive
- Figure 13. Global Non-destructive Eddy Current Testing Service Market: Automotive (2019-2024) & (\$ millions)
- Figure 14. Non-destructive Eddy Current Testing Service in Oil and Gas
- Figure 15. Global Non-destructive Eddy Current Testing Service Market: Oil and Gas (2019-2024) & (\$ millions)
- Figure 16. Non-destructive Eddy Current Testing Service in Manufacturing
- Figure 17. Global Non-destructive Eddy Current Testing Service Market: Manufacturing (2019-2024) & (\$ millions)
- Figure 18. Non-destructive Eddy Current Testing Service in Infrastructure
- Figure 19. Global Non-destructive Eddy Current Testing Service Market: Infrastructure (2019-2024) & (\$ millions)
- Figure 20. Non-destructive Eddy Current Testing Service in Others
- Figure 21. Global Non-destructive Eddy Current Testing Service Market: Others (2019-2024) & (\$ millions)
- Figure 22. Global Non-destructive Eddy Current Testing Service Market Size Market Share by Application in 2023
- Figure 23. Global Non-destructive Eddy Current Testing Service Revenue Market Share



by Player in 2023

Figure 24. Global Non-destructive Eddy Current Testing Service Market Size Market Share by Region (2019-2024)

Figure 25. Americas Non-destructive Eddy Current Testing Service Market Size 2019-2024 (\$ millions)

Figure 26. APAC Non-destructive Eddy Current Testing Service Market Size 2019-2024 (\$ millions)

Figure 27. Europe Non-destructive Eddy Current Testing Service Market Size 2019-2024 (\$ millions)

Figure 28. Middle East & Africa Non-destructive Eddy Current Testing Service Market Size 2019-2024 (\$ millions)

Figure 29. Americas Non-destructive Eddy Current Testing Service Value Market Share by Country in 2023

Figure 30. United States Non-destructive Eddy Current Testing Service Market Size Growth 2019-2024 (\$ millions)

Figure 31. Canada Non-destructive Eddy Current Testing Service Market Size Growth 2019-2024 (\$ millions)

Figure 32. Mexico Non-destructive Eddy Current Testing Service Market Size Growth 2019-2024 (\$ millions)

Figure 33. Brazil Non-destructive Eddy Current Testing Service Market Size Growth 2019-2024 (\$ millions)

Figure 34. APAC Non-destructive Eddy Current Testing Service Market Size Market Share by Region in 2023

Figure 35. APAC Non-destructive Eddy Current Testing Service Market Size Market Share by Type (2019-2024)

Figure 36. APAC Non-destructive Eddy Current Testing Service Market Size Market Share by Application (2019-2024)

Figure 37. China Non-destructive Eddy Current Testing Service Market Size Growth 2019-2024 (\$ millions)

Figure 38. Japan Non-destructive Eddy Current Testing Service Market Size Growth 2019-2024 (\$ millions)

Figure 39. South Korea Non-destructive Eddy Current Testing Service Market Size Growth 2019-2024 (\$ millions)

Figure 40. Southeast Asia Non-destructive Eddy Current Testing Service Market Size Growth 2019-2024 (\$ millions)

Figure 41. India Non-destructive Eddy Current Testing Service Market Size Growth 2019-2024 (\$ millions)

Figure 42. Australia Non-destructive Eddy Current Testing Service Market Size Growth 2019-2024 (\$ millions)



Figure 43. Europe Non-destructive Eddy Current Testing Service Market Size Market Share by Country in 2023

Figure 44. Europe Non-destructive Eddy Current Testing Service Market Size Market Share by Type (2019-2024)

Figure 45. Europe Non-destructive Eddy Current Testing Service Market Size Market Share by Application (2019-2024)

Figure 46. Germany Non-destructive Eddy Current Testing Service Market Size Growth 2019-2024 (\$ millions)

Figure 47. France Non-destructive Eddy Current Testing Service Market Size Growth 2019-2024 (\$ millions)

Figure 48. UK Non-destructive Eddy Current Testing Service Market Size Growth 2019-2024 (\$ millions)

Figure 49. Italy Non-destructive Eddy Current Testing Service Market Size Growth 2019-2024 (\$ millions)

Figure 50. Russia Non-destructive Eddy Current Testing Service Market Size Growth 2019-2024 (\$ millions)

Figure 51. Middle East & Africa Non-destructive Eddy Current Testing Service Market Size Market Share by Region (2019-2024)

Figure 52. Middle East & Africa Non-destructive Eddy Current Testing Service Market Size Market Share by Type (2019-2024)

Figure 53. Middle East & Africa Non-destructive Eddy Current Testing Service Market Size Market Share by Application (2019-2024)

Figure 54. Egypt Non-destructive Eddy Current Testing Service Market Size Growth 2019-2024 (\$ millions)

Figure 55. South Africa Non-destructive Eddy Current Testing Service Market Size Growth 2019-2024 (\$ millions)

Figure 56. Israel Non-destructive Eddy Current Testing Service Market Size Growth 2019-2024 (\$ millions)

Figure 57. Turkey Non-destructive Eddy Current Testing Service Market Size Growth 2019-2024 (\$ millions)

Figure 58. GCC Countries Non-destructive Eddy Current Testing Service Market Size Growth 2019-2024 (\$ millions)

Figure 59. Americas Non-destructive Eddy Current Testing Service Market Size 2025-2030 (\$ millions)

Figure 60. APAC Non-destructive Eddy Current Testing Service Market Size 2025-2030 (\$ millions)

Figure 61. Europe Non-destructive Eddy Current Testing Service Market Size 2025-2030 (\$ millions)

Figure 62. Middle East & Africa Non-destructive Eddy Current Testing Service Market



Size 2025-2030 (\$ millions)

Figure 63. United States Non-destructive Eddy Current Testing Service Market Size 2025-2030 (\$ millions)

Figure 64. Canada Non-destructive Eddy Current Testing Service Market Size 2025-2030 (\$ millions)

Figure 65. Mexico Non-destructive Eddy Current Testing Service Market Size 2025-2030 (\$ millions)

Figure 66. Brazil Non-destructive Eddy Current Testing Service Market Size 2025-2030 (\$ millions)

Figure 67. China Non-destructive Eddy Current Testing Service Market Size 2025-2030 (\$ millions)

Figure 68. Japan Non-destructive Eddy Current Testing Service Market Size 2025-2030 (\$ millions)

Figure 69. Korea Non-destructive Eddy Current Testing Service Market Size 2025-2030 (\$ millions)

Figure 70. Southeast Asia Non-destructive Eddy Current Testing Service Market Size 2025-2030 (\$ millions)

Figure 71. India Non-destructive Eddy Current Testing Service Market Size 2025-2030 (\$ millions)

Figure 72. Australia Non-destructive Eddy Current Testing Service Market Size 2025-2030 (\$ millions)

Figure 73. Germany Non-destructive Eddy Current Testing Service Market Size 2025-2030 (\$ millions)

Figure 74. France Non-destructive Eddy Current Testing Service Market Size 2025-2030 (\$ millions)

Figure 75. UK Non-destructive Eddy Current Testing Service Market Size 2025-2030 (\$ millions)

Figure 76. Italy Non-destructive Eddy Current Testing Service Market Size 2025-2030 (\$ millions)

Figure 77. Russia Non-destructive Eddy Current Testing Service Market Size 2025-2030 (\$ millions)

Figure 78. Egypt Non-destructive Eddy Current Testing Service Market Size 2025-2030 (\$ millions)

Figure 79. South Africa Non-destructive Eddy Current Testing Service Market Size 2025-2030 (\$ millions)

Figure 80. Israel Non-destructive Eddy Current Testing Service Market Size 2025-2030 (\$ millions)

Figure 81. Turkey Non-destructive Eddy Current Testing Service Market Size 2025-2030 (\$ millions)



Figure 82. GCC Countries Non-destructive Eddy Current Testing Service Market Size 2025-2030 (\$ millions)

Figure 83. Global Non-destructive Eddy Current Testing Service Market Size Market Share Forecast by Type (2025-2030)

Figure 84. Global Non-destructive Eddy Current Testing Service Market Size Market Share Forecast by Application (2025-2030)



I would like to order

Product name: Global Non-destructive Eddy Current Testing Service Market Growth (Status and Outlook)

2024-2030

Product link: https://marketpublishers.com/r/G1B915B9E224EN.html

Price: US\$ 3,660.00 (Single User License / Electronic Delivery)

If you want to order Corporate License or Hard Copy, please, contact our Customer

Service:

info@marketpublishers.com

Payment

First name:

To pay by Credit Card (Visa, MasterCard, American Express, PayPal), please, click button on product page https://marketpublishers.com/r/G1B915B9E224EN.html

To pay by Wire Transfer, please, fill in your contact details in the form below:

Lastuanes	
Last name:	
Email:	
Company:	
Address:	
City:	
Zip code:	
Country:	
Tel:	
Fax:	
Your message:	
	**All fields are required
	Custumer signature

Please, note that by ordering from marketpublishers.com you are agreeing to our Terms & Conditions at https://marketpublishers.com/docs/terms.html

To place an order via fax simply print this form, fill in the information below and fax the completed form to +44 20 7900 3970



