

Global Nitrile Rubber Cords Market Growth 2023-2029

https://marketpublishers.com/r/GFF934998668EN.html

Date: March 2023

Pages: 115

Price: US\$ 3,660.00 (Single User License)

ID: GFF934998668EN

Abstracts

The report requires updating with new data and is sent in 48 hours after order is placed.

Nitrile Rubber Cord is a synthetic copolymer of acrylonitrile and butadiene that provides effective resistance to aromatic hydrocarbons, weak acids, hydraulic fluids, lubricating oils and petroleum. The elastomer has a broad operating temperature, offers moderate tensile strength and provides good resistance to abrasion. It does not perform well, however, against oxidation, weathering or ultraviolet light and is therefore unsuited for long term use in exposed external environments.

LPI (LP Information)' newest research report, the "Nitrile Rubber Cords Industry Forecast" looks at past sales and reviews total world Nitrile Rubber Cords sales in 2022, providing a comprehensive analysis by region and market sector of projected Nitrile Rubber Cords sales for 2023 through 2029. With Nitrile Rubber Cords sales broken down by region, market sector and sub-sector, this report provides a detailed analysis in US\$ millions of the world Nitrile Rubber Cords industry.

This Insight Report provides a comprehensive analysis of the global Nitrile Rubber Cords landscape and highlights key trends related to product segmentation, company formation, revenue, and market share, latest development, and M&A activity. This report also analyzes the strategies of leading global companies with a focus on Nitrile Rubber Cords portfolios and capabilities, market entry strategies, market positions, and geographic footprints, to better understand these firms' unique position in an accelerating global Nitrile Rubber Cords market.

This Insight Report evaluates the key market trends, drivers, and affecting factors shaping the global outlook for Nitrile Rubber Cords and breaks down the forecast by type, by application, geography, and market size to highlight emerging pockets of opportunity. With a transparent methodology based on hundreds of bottom-up



qualitative and quantitative market inputs, this study forecast offers a highly nuanced view of the current state and future trajectory in the global Nitrile Rubber Cords.

The global Nitrile Rubber Cords market size is projected to grow from US\$ million in 2022 to US\$ million in 2029; it is expected to grow at a CAGR of % from 2023 to 2029.

United States market for Nitrile Rubber Cords is estimated to increase from US\$ million in 2022 to US\$ million by 2029, at a CAGR of % from 2023 through 2029.

China market for Nitrile Rubber Cords is estimated to increase from US\$ million in 2022 to US\$ million by 2029, at a CAGR of % from 2023 through 2029.

Europe market for Nitrile Rubber Cords is estimated to increase from US\$ million in 2022 to US\$ million by 2029, at a CAGR of % from 2023 through 2029.

Global key Nitrile Rubber Cords players cover PAR Group, The Rubber Company, Polymax Ltd, Shende Sales Corporation, Ramsay Rubber, Shivshankar Rubbber Products, Corseal Ltd, Edge Trims and Altec Extrusions, etc. In terms of revenue, the global two largest companies occupied for a share nearly % in 2022.

This report presents a comprehensive overview, market shares, and growth opportunities of Nitrile Rubber Cords market by product type, application, key manufacturers and key regions and countries.

Market Segmentation:

Segmentation by type

Industrial Grade


Sanitary Grade

Segmentation by application

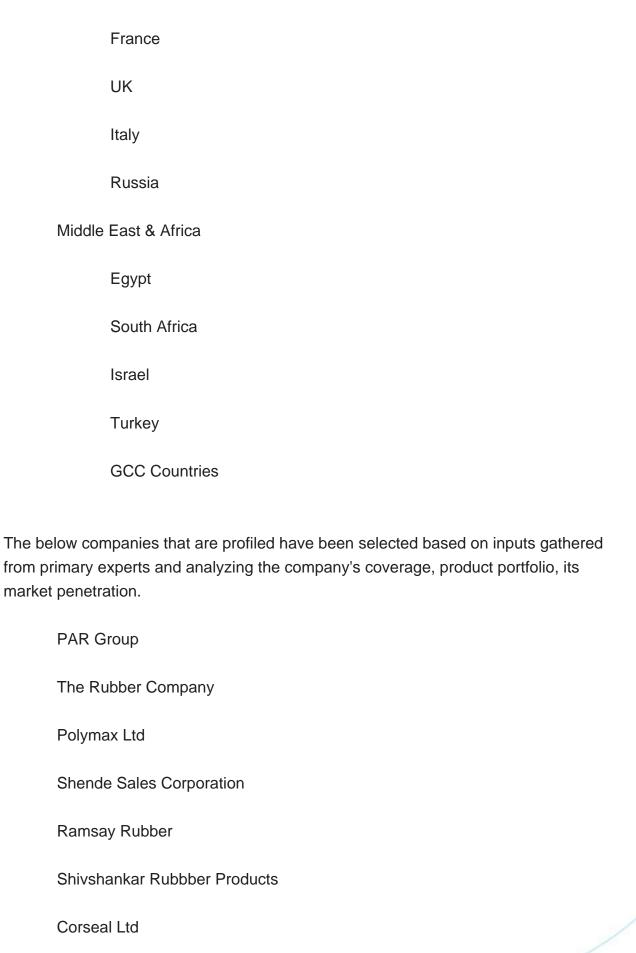
Automotive

Aerospace

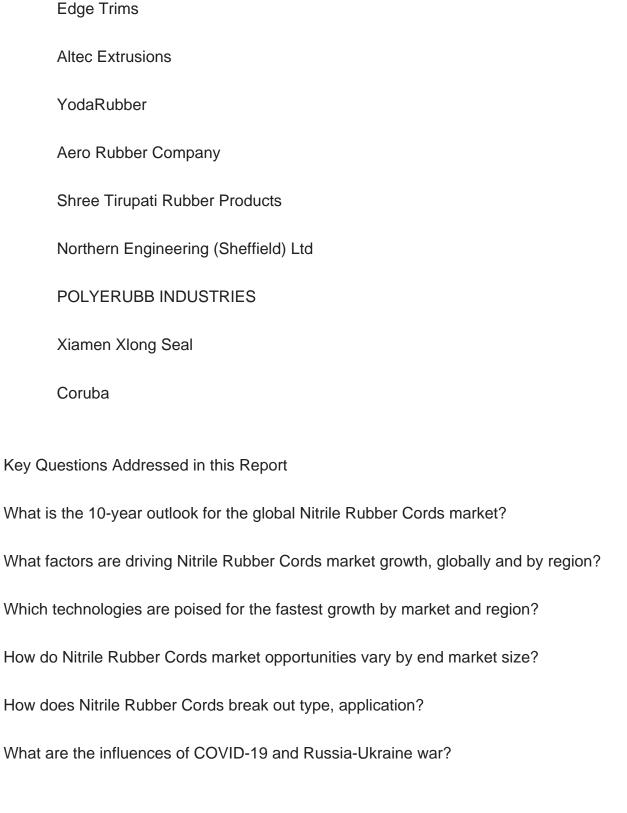














Contents

1 SCOPE OF THE REPORT

- 1.1 Market Introduction
- 1.2 Years Considered
- 1.3 Research Objectives
- 1.4 Market Research Methodology
- 1.5 Research Process and Data Source
- 1.6 Economic Indicators
- 1.7 Currency Considered
- 1.8 Market Estimation Caveats

2 EXECUTIVE SUMMARY

- 2.1 World Market Overview
- 2.1.1 Global Nitrile Rubber Cords Annual Sales 2018-2029
- 2.1.2 World Current & Future Analysis for Nitrile Rubber Cords by Geographic Region, 2018, 2022 & 2029
- 2.1.3 World Current & Future Analysis for Nitrile Rubber Cords by Country/Region, 2018, 2022 & 2029
- 2.2 Nitrile Rubber Cords Segment by Type
 - 2.2.1 Industrial Grade
 - 2.2.2 Sanitary Grade
- 2.3 Nitrile Rubber Cords Sales by Type
 - 2.3.1 Global Nitrile Rubber Cords Sales Market Share by Type (2018-2023)
 - 2.3.2 Global Nitrile Rubber Cords Revenue and Market Share by Type (2018-2023)
 - 2.3.3 Global Nitrile Rubber Cords Sale Price by Type (2018-2023)
- 2.4 Nitrile Rubber Cords Segment by Application
 - 2.4.1 Automotive
 - 2.4.2 Aerospace
 - 2.4.3 Medical
 - 2.4.4 Food & Beverage
 - 2.4.5 Jewelry
 - 2.4.6 Others
- 2.5 Nitrile Rubber Cords Sales by Application
- 2.5.1 Global Nitrile Rubber Cords Sale Market Share by Application (2018-2023)
- 2.5.2 Global Nitrile Rubber Cords Revenue and Market Share by Application (2018-2023)



2.5.3 Global Nitrile Rubber Cords Sale Price by Application (2018-2023)

3 GLOBAL NITRILE RUBBER CORDS BY COMPANY

- 3.1 Global Nitrile Rubber Cords Breakdown Data by Company
 - 3.1.1 Global Nitrile Rubber Cords Annual Sales by Company (2018-2023)
- 3.1.2 Global Nitrile Rubber Cords Sales Market Share by Company (2018-2023)
- 3.2 Global Nitrile Rubber Cords Annual Revenue by Company (2018-2023)
- 3.2.1 Global Nitrile Rubber Cords Revenue by Company (2018-2023)
- 3.2.2 Global Nitrile Rubber Cords Revenue Market Share by Company (2018-2023)
- 3.3 Global Nitrile Rubber Cords Sale Price by Company
- 3.4 Key Manufacturers Nitrile Rubber Cords Producing Area Distribution, Sales Area, Product Type
 - 3.4.1 Key Manufacturers Nitrile Rubber Cords Product Location Distribution
 - 3.4.2 Players Nitrile Rubber Cords Products Offered
- 3.5 Market Concentration Rate Analysis
 - 3.5.1 Competition Landscape Analysis
 - 3.5.2 Concentration Ratio (CR3, CR5 and CR10) & (2018-2023)
- 3.6 New Products and Potential Entrants
- 3.7 Mergers & Acquisitions, Expansion

4 WORLD HISTORIC REVIEW FOR NITRILE RUBBER CORDS BY GEOGRAPHIC REGION

- 4.1 World Historic Nitrile Rubber Cords Market Size by Geographic Region (2018-2023)
- 4.1.1 Global Nitrile Rubber Cords Annual Sales by Geographic Region (2018-2023)
- 4.1.2 Global Nitrile Rubber Cords Annual Revenue by Geographic Region (2018-2023)
- 4.2 World Historic Nitrile Rubber Cords Market Size by Country/Region (2018-2023)
 - 4.2.1 Global Nitrile Rubber Cords Annual Sales by Country/Region (2018-2023)
 - 4.2.2 Global Nitrile Rubber Cords Annual Revenue by Country/Region (2018-2023)
- 4.3 Americas Nitrile Rubber Cords Sales Growth
- 4.4 APAC Nitrile Rubber Cords Sales Growth
- 4.5 Europe Nitrile Rubber Cords Sales Growth
- 4.6 Middle East & Africa Nitrile Rubber Cords Sales Growth

5 AMERICAS

- 5.1 Americas Nitrile Rubber Cords Sales by Country
 - 5.1.1 Americas Nitrile Rubber Cords Sales by Country (2018-2023)



- 5.1.2 Americas Nitrile Rubber Cords Revenue by Country (2018-2023)
- 5.2 Americas Nitrile Rubber Cords Sales by Type
- 5.3 Americas Nitrile Rubber Cords Sales by Application
- 5.4 United States
- 5.5 Canada
- 5.6 Mexico
- 5.7 Brazil

6 APAC

- 6.1 APAC Nitrile Rubber Cords Sales by Region
 - 6.1.1 APAC Nitrile Rubber Cords Sales by Region (2018-2023)
 - 6.1.2 APAC Nitrile Rubber Cords Revenue by Region (2018-2023)
- 6.2 APAC Nitrile Rubber Cords Sales by Type
- 6.3 APAC Nitrile Rubber Cords Sales by Application
- 6.4 China
- 6.5 Japan
- 6.6 South Korea
- 6.7 Southeast Asia
- 6.8 India
- 6.9 Australia
- 6.10 China Taiwan

7 EUROPE

- 7.1 Europe Nitrile Rubber Cords by Country
- 7.1.1 Europe Nitrile Rubber Cords Sales by Country (2018-2023)
- 7.1.2 Europe Nitrile Rubber Cords Revenue by Country (2018-2023)
- 7.2 Europe Nitrile Rubber Cords Sales by Type
- 7.3 Europe Nitrile Rubber Cords Sales by Application
- 7.4 Germany
- 7.5 France
- 7.6 UK
- 7.7 Italy
- 7.8 Russia

8 MIDDLE EAST & AFRICA

8.1 Middle East & Africa Nitrile Rubber Cords by Country



- 8.1.1 Middle East & Africa Nitrile Rubber Cords Sales by Country (2018-2023)
- 8.1.2 Middle East & Africa Nitrile Rubber Cords Revenue by Country (2018-2023)
- 8.2 Middle East & Africa Nitrile Rubber Cords Sales by Type
- 8.3 Middle East & Africa Nitrile Rubber Cords Sales by Application
- 8.4 Egypt
- 8.5 South Africa
- 8.6 Israel
- 8.7 Turkey
- 8.8 GCC Countries

9 MARKET DRIVERS, CHALLENGES AND TRENDS

- 9.1 Market Drivers & Growth Opportunities
- 9.2 Market Challenges & Risks
- 9.3 Industry Trends

10 MANUFACTURING COST STRUCTURE ANALYSIS

- 10.1 Raw Material and Suppliers
- 10.2 Manufacturing Cost Structure Analysis of Nitrile Rubber Cords
- 10.3 Manufacturing Process Analysis of Nitrile Rubber Cords
- 10.4 Industry Chain Structure of Nitrile Rubber Cords

11 MARKETING, DISTRIBUTORS AND CUSTOMER

- 11.1 Sales Channel
 - 11.1.1 Direct Channels
 - 11.1.2 Indirect Channels
- 11.2 Nitrile Rubber Cords Distributors
- 11.3 Nitrile Rubber Cords Customer

12 WORLD FORECAST REVIEW FOR NITRILE RUBBER CORDS BY GEOGRAPHIC REGION

- 12.1 Global Nitrile Rubber Cords Market Size Forecast by Region
 - 12.1.1 Global Nitrile Rubber Cords Forecast by Region (2024-2029)
 - 12.1.2 Global Nitrile Rubber Cords Annual Revenue Forecast by Region (2024-2029)
- 12.2 Americas Forecast by Country
- 12.3 APAC Forecast by Region



- 12.4 Europe Forecast by Country
- 12.5 Middle East & Africa Forecast by Country
- 12.6 Global Nitrile Rubber Cords Forecast by Type
- 12.7 Global Nitrile Rubber Cords Forecast by Application

13 KEY PLAYERS ANALYSIS

- 13.1 PAR Group
 - 13.1.1 PAR Group Company Information
 - 13.1.2 PAR Group Nitrile Rubber Cords Product Portfolios and Specifications
- 13.1.3 PAR Group Nitrile Rubber Cords Sales, Revenue, Price and Gross Margin (2018-2023)
 - 13.1.4 PAR Group Main Business Overview
 - 13.1.5 PAR Group Latest Developments
- 13.2 The Rubber Company
 - 13.2.1 The Rubber Company Company Information
- 13.2.2 The Rubber Company Nitrile Rubber Cords Product Portfolios and Specifications
- 13.2.3 The Rubber Company Nitrile Rubber Cords Sales, Revenue, Price and Gross Margin (2018-2023)
 - 13.2.4 The Rubber Company Main Business Overview
 - 13.2.5 The Rubber Company Latest Developments
- 13.3 Polymax Ltd
 - 13.3.1 Polymax Ltd Company Information
 - 13.3.2 Polymax Ltd Nitrile Rubber Cords Product Portfolios and Specifications
- 13.3.3 Polymax Ltd Nitrile Rubber Cords Sales, Revenue, Price and Gross Margin (2018-2023)
 - 13.3.4 Polymax Ltd Main Business Overview
 - 13.3.5 Polymax Ltd Latest Developments
- 13.4 Shende Sales Corporation
 - 13.4.1 Shende Sales Corporation Company Information
- 13.4.2 Shende Sales Corporation Nitrile Rubber Cords Product Portfolios and Specifications
- 13.4.3 Shende Sales Corporation Nitrile Rubber Cords Sales, Revenue, Price and Gross Margin (2018-2023)
 - 13.4.4 Shende Sales Corporation Main Business Overview
 - 13.4.5 Shende Sales Corporation Latest Developments
- 13.5 Ramsay Rubber
- 13.5.1 Ramsay Rubber Company Information



- 13.5.2 Ramsay Rubber Nitrile Rubber Cords Product Portfolios and Specifications
- 13.5.3 Ramsay Rubber Nitrile Rubber Cords Sales, Revenue, Price and Gross Margin (2018-2023)
 - 13.5.4 Ramsay Rubber Main Business Overview
 - 13.5.5 Ramsay Rubber Latest Developments
- 13.6 Shivshankar Rubbber Products
 - 13.6.1 Shivshankar Rubbber Products Company Information
- 13.6.2 Shivshankar Rubbber Products Nitrile Rubber Cords Product Portfolios and Specifications
- 13.6.3 Shivshankar Rubbber Products Nitrile Rubber Cords Sales, Revenue, Price and Gross Margin (2018-2023)
 - 13.6.4 Shivshankar Rubbber Products Main Business Overview
 - 13.6.5 Shivshankar Rubbber Products Latest Developments
- 13.7 Corseal Ltd
 - 13.7.1 Corseal Ltd Company Information
 - 13.7.2 Corseal Ltd Nitrile Rubber Cords Product Portfolios and Specifications
- 13.7.3 Corseal Ltd Nitrile Rubber Cords Sales, Revenue, Price and Gross Margin (2018-2023)
 - 13.7.4 Corseal Ltd Main Business Overview
 - 13.7.5 Corseal Ltd Latest Developments
- 13.8 Edge Trims
 - 13.8.1 Edge Trims Company Information
 - 13.8.2 Edge Trims Nitrile Rubber Cords Product Portfolios and Specifications
- 13.8.3 Edge Trims Nitrile Rubber Cords Sales, Revenue, Price and Gross Margin (2018-2023)
 - 13.8.4 Edge Trims Main Business Overview
 - 13.8.5 Edge Trims Latest Developments
- 13.9 Altec Extrusions
 - 13.9.1 Altec Extrusions Company Information
 - 13.9.2 Altec Extrusions Nitrile Rubber Cords Product Portfolios and Specifications
- 13.9.3 Altec Extrusions Nitrile Rubber Cords Sales, Revenue, Price and Gross Margin (2018-2023)
 - 13.9.4 Altec Extrusions Main Business Overview
 - 13.9.5 Altec Extrusions Latest Developments
- 13.10 YodaRubber
 - 13.10.1 YodaRubber Company Information
 - 13.10.2 YodaRubber Nitrile Rubber Cords Product Portfolios and Specifications
- 13.10.3 YodaRubber Nitrile Rubber Cords Sales, Revenue, Price and Gross Margin (2018-2023)



- 13.10.4 YodaRubber Main Business Overview
- 13.10.5 YodaRubber Latest Developments
- 13.11 Aero Rubber Company
 - 13.11.1 Aero Rubber Company Company Information
- 13.11.2 Aero Rubber Company Nitrile Rubber Cords Product Portfolios and Specifications
- 13.11.3 Aero Rubber Company Nitrile Rubber Cords Sales, Revenue, Price and Gross Margin (2018-2023)
 - 13.11.4 Aero Rubber Company Main Business Overview
 - 13.11.5 Aero Rubber Company Latest Developments
- 13.12 Shree Tirupati Rubber Products
 - 13.12.1 Shree Tirupati Rubber Products Company Information
- 13.12.2 Shree Tirupati Rubber Products Nitrile Rubber Cords Product Portfolios and Specifications
- 13.12.3 Shree Tirupati Rubber Products Nitrile Rubber Cords Sales, Revenue, Price and Gross Margin (2018-2023)
 - 13.12.4 Shree Tirupati Rubber Products Main Business Overview
 - 13.12.5 Shree Tirupati Rubber Products Latest Developments
- 13.13 Northern Engineering (Sheffield) Ltd
 - 13.13.1 Northern Engineering (Sheffield) Ltd Company Information
- 13.13.2 Northern Engineering (Sheffield) Ltd Nitrile Rubber Cords Product Portfolios and Specifications
- 13.13.3 Northern Engineering (Sheffield) Ltd Nitrile Rubber Cords Sales, Revenue, Price and Gross Margin (2018-2023)
 - 13.13.4 Northern Engineering (Sheffield) Ltd Main Business Overview
 - 13.13.5 Northern Engineering (Sheffield) Ltd Latest Developments
- 13.14 POLYERUBB INDUSTRIES
 - 13.14.1 POLYERUBB INDUSTRIES Company Information
- 13.14.2 POLYERUBB INDUSTRIES Nitrile Rubber Cords Product Portfolios and Specifications
- 13.14.3 POLYERUBB INDUSTRIES Nitrile Rubber Cords Sales, Revenue, Price and Gross Margin (2018-2023)
 - 13.14.4 POLYERUBB INDUSTRIES Main Business Overview
 - 13.14.5 POLYERUBB INDUSTRIES Latest Developments
- 13.15 Xiamen Xlong Seal
 - 13.15.1 Xiamen Xlong Seal Company Information
 - 13.15.2 Xiamen Xlong Seal Nitrile Rubber Cords Product Portfolios and Specifications
- 13.15.3 Xiamen Xlong Seal Nitrile Rubber Cords Sales, Revenue, Price and Gross Margin (2018-2023)



- 13.15.4 Xiamen Xlong Seal Main Business Overview
- 13.15.5 Xiamen Xlong Seal Latest Developments
- 13.16 Coruba
 - 13.16.1 Coruba Company Information
 - 13.16.2 Coruba Nitrile Rubber Cords Product Portfolios and Specifications
- 13.16.3 Coruba Nitrile Rubber Cords Sales, Revenue, Price and Gross Margin (2018-2023)
 - 13.16.4 Coruba Main Business Overview
 - 13.16.5 Coruba Latest Developments

14 RESEARCH FINDINGS AND CONCLUSION



List Of Tables

LIST OF TABLES

- Table 1. Nitrile Rubber Cords Annual Sales CAGR by Geographic Region (2018, 2022
- & 2029) & (\$ millions)
- Table 2. Nitrile Rubber Cords Annual Sales CAGR by Country/Region (2018, 2022 &
- 2029) & (\$ millions)
- Table 3. Major Players of Industrial Grade
- Table 4. Major Players of Sanitary Grade
- Table 5. Global Nitrile Rubber Cords Sales by Type (2018-2023) & (Kilometer)
- Table 6. Global Nitrile Rubber Cords Sales Market Share by Type (2018-2023)
- Table 7. Global Nitrile Rubber Cords Revenue by Type (2018-2023) & (\$ million)
- Table 8. Global Nitrile Rubber Cords Revenue Market Share by Type (2018-2023)
- Table 9. Global Nitrile Rubber Cords Sale Price by Type (2018-2023) & (US\$/Meter)
- Table 10. Global Nitrile Rubber Cords Sales by Application (2018-2023) & (Kilometer)
- Table 11. Global Nitrile Rubber Cords Sales Market Share by Application (2018-2023)
- Table 12. Global Nitrile Rubber Cords Revenue by Application (2018-2023)
- Table 13. Global Nitrile Rubber Cords Revenue Market Share by Application (2018-2023)
- Table 14. Global Nitrile Rubber Cords Sale Price by Application (2018-2023) & (US\$/Meter)
- Table 15. Global Nitrile Rubber Cords Sales by Company (2018-2023) & (Kilometer)
- Table 16. Global Nitrile Rubber Cords Sales Market Share by Company (2018-2023)
- Table 17. Global Nitrile Rubber Cords Revenue by Company (2018-2023) (\$ Millions)
- Table 18. Global Nitrile Rubber Cords Revenue Market Share by Company (2018-2023)
- Table 19. Global Nitrile Rubber Cords Sale Price by Company (2018-2023) & (US\$/Meter)
- Table 20. Key Manufacturers Nitrile Rubber Cords Producing Area Distribution and Sales Area
- Table 21. Players Nitrile Rubber Cords Products Offered
- Table 22. Nitrile Rubber Cords Concentration Ratio (CR3, CR5 and CR10) & (2018-2023)
- Table 23. New Products and Potential Entrants
- Table 24. Mergers & Acquisitions, Expansion
- Table 25. Global Nitrile Rubber Cords Sales by Geographic Region (2018-2023) & (Kilometer)
- Table 26. Global Nitrile Rubber Cords Sales Market Share Geographic Region (2018-2023)



- Table 27. Global Nitrile Rubber Cords Revenue by Geographic Region (2018-2023) & (\$ millions)
- Table 28. Global Nitrile Rubber Cords Revenue Market Share by Geographic Region (2018-2023)
- Table 29. Global Nitrile Rubber Cords Sales by Country/Region (2018-2023) & (Kilometer)
- Table 30. Global Nitrile Rubber Cords Sales Market Share by Country/Region (2018-2023)
- Table 31. Global Nitrile Rubber Cords Revenue by Country/Region (2018-2023) & (\$ millions)
- Table 32. Global Nitrile Rubber Cords Revenue Market Share by Country/Region (2018-2023)
- Table 33. Americas Nitrile Rubber Cords Sales by Country (2018-2023) & (Kilometer)
- Table 34. Americas Nitrile Rubber Cords Sales Market Share by Country (2018-2023)
- Table 35. Americas Nitrile Rubber Cords Revenue by Country (2018-2023) & (\$ Millions)
- Table 36. Americas Nitrile Rubber Cords Revenue Market Share by Country (2018-2023)
- Table 37. Americas Nitrile Rubber Cords Sales by Type (2018-2023) & (Kilometer)
- Table 38. Americas Nitrile Rubber Cords Sales by Application (2018-2023) & (Kilometer)
- Table 39. APAC Nitrile Rubber Cords Sales by Region (2018-2023) & (Kilometer)
- Table 40. APAC Nitrile Rubber Cords Sales Market Share by Region (2018-2023)
- Table 41. APAC Nitrile Rubber Cords Revenue by Region (2018-2023) & (\$ Millions)
- Table 42. APAC Nitrile Rubber Cords Revenue Market Share by Region (2018-2023)
- Table 43. APAC Nitrile Rubber Cords Sales by Type (2018-2023) & (Kilometer)
- Table 44. APAC Nitrile Rubber Cords Sales by Application (2018-2023) & (Kilometer)
- Table 45. Europe Nitrile Rubber Cords Sales by Country (2018-2023) & (Kilometer)
- Table 46. Europe Nitrile Rubber Cords Sales Market Share by Country (2018-2023)
- Table 47. Europe Nitrile Rubber Cords Revenue by Country (2018-2023) & (\$ Millions)
- Table 48. Europe Nitrile Rubber Cords Revenue Market Share by Country (2018-2023)
- Table 49. Europe Nitrile Rubber Cords Sales by Type (2018-2023) & (Kilometer)
- Table 50. Europe Nitrile Rubber Cords Sales by Application (2018-2023) & (Kilometer)
- Table 51. Middle East & Africa Nitrile Rubber Cords Sales by Country (2018-2023) & (Kilometer)
- Table 52. Middle East & Africa Nitrile Rubber Cords Sales Market Share by Country (2018-2023)
- Table 53. Middle East & Africa Nitrile Rubber Cords Revenue by Country (2018-2023) & (\$ Millions)



- Table 54. Middle East & Africa Nitrile Rubber Cords Revenue Market Share by Country (2018-2023)
- Table 55. Middle East & Africa Nitrile Rubber Cords Sales by Type (2018-2023) & (Kilometer)
- Table 56. Middle East & Africa Nitrile Rubber Cords Sales by Application (2018-2023) & (Kilometer)
- Table 57. Key Market Drivers & Growth Opportunities of Nitrile Rubber Cords
- Table 58. Key Market Challenges & Risks of Nitrile Rubber Cords
- Table 59. Key Industry Trends of Nitrile Rubber Cords
- Table 60. Nitrile Rubber Cords Raw Material
- Table 61. Key Suppliers of Raw Materials
- Table 62. Nitrile Rubber Cords Distributors List
- Table 63. Nitrile Rubber Cords Customer List
- Table 64. Global Nitrile Rubber Cords Sales Forecast by Region (2024-2029) & (Kilometer)
- Table 65. Global Nitrile Rubber Cords Revenue Forecast by Region (2024-2029) & (\$ millions)
- Table 66. Americas Nitrile Rubber Cords Sales Forecast by Country (2024-2029) & (Kilometer)
- Table 67. Americas Nitrile Rubber Cords Revenue Forecast by Country (2024-2029) & (\$ millions)
- Table 68. APAC Nitrile Rubber Cords Sales Forecast by Region (2024-2029) & (Kilometer)
- Table 69. APAC Nitrile Rubber Cords Revenue Forecast by Region (2024-2029) & (\$ millions)
- Table 70. Europe Nitrile Rubber Cords Sales Forecast by Country (2024-2029) & (Kilometer)
- Table 71. Europe Nitrile Rubber Cords Revenue Forecast by Country (2024-2029) & (\$ millions)
- Table 72. Middle East & Africa Nitrile Rubber Cords Sales Forecast by Country (2024-2029) & (Kilometer)
- Table 73. Middle East & Africa Nitrile Rubber Cords Revenue Forecast by Country (2024-2029) & (\$ millions)
- Table 74. Global Nitrile Rubber Cords Sales Forecast by Type (2024-2029) & (Kilometer)
- Table 75. Global Nitrile Rubber Cords Revenue Forecast by Type (2024-2029) & (\$ Millions)
- Table 76. Global Nitrile Rubber Cords Sales Forecast by Application (2024-2029) & (Kilometer)



Table 77. Global Nitrile Rubber Cords Revenue Forecast by Application (2024-2029) & (\$ Millions)

Table 78. PAR Group Basic Information, Nitrile Rubber Cords Manufacturing Base,

Sales Area and Its Competitors

Table 79. PAR Group Nitrile Rubber Cords Product Portfolios and Specifications

Table 80. PAR Group Nitrile Rubber Cords Sales (Kilometer), Revenue (\$ Million), Price (US\$/Meter) and Gross Margin (2018-2023)

Table 81. PAR Group Main Business

Table 82. PAR Group Latest Developments

Table 83. The Rubber Company Basic Information, Nitrile Rubber Cords Manufacturing Base, Sales Area and Its Competitors

Table 84. The Rubber Company Nitrile Rubber Cords Product Portfolios and Specifications

Table 85. The Rubber Company Nitrile Rubber Cords Sales (Kilometer), Revenue (\$ Million), Price (US\$/Meter) and Gross Margin (2018-2023)

Table 86. The Rubber Company Main Business

Table 87. The Rubber Company Latest Developments

Table 88. Polymax Ltd Basic Information, Nitrile Rubber Cords Manufacturing Base, Sales Area and Its Competitors

Table 89. Polymax Ltd Nitrile Rubber Cords Product Portfolios and Specifications

Table 90. Polymax Ltd Nitrile Rubber Cords Sales (Kilometer), Revenue (\$ Million),

Price (US\$/Meter) and Gross Margin (2018-2023)

Table 91. Polymax Ltd Main Business

Table 92. Polymax Ltd Latest Developments

Table 93. Shende Sales Corporation Basic Information, Nitrile Rubber Cords

Manufacturing Base, Sales Area and Its Competitors

Table 94. Shende Sales Corporation Nitrile Rubber Cords Product Portfolios and Specifications

Table 95. Shende Sales Corporation Nitrile Rubber Cords Sales (Kilometer), Revenue (\$ Million), Price (US\$/Meter) and Gross Margin (2018-2023)

Table 96. Shende Sales Corporation Main Business

Table 97. Shende Sales Corporation Latest Developments

Table 98. Ramsay Rubber Basic Information, Nitrile Rubber Cords Manufacturing Base, Sales Area and Its Competitors

Table 99. Ramsay Rubber Nitrile Rubber Cords Product Portfolios and Specifications

Table 100. Ramsay Rubber Nitrile Rubber Cords Sales (Kilometer), Revenue (\$ Million),

Price (US\$/Meter) and Gross Margin (2018-2023)

Table 101. Ramsay Rubber Main Business

Table 102. Ramsay Rubber Latest Developments



Table 103. Shivshankar Rubbber Products Basic Information, Nitrile Rubber Cords Manufacturing Base, Sales Area and Its Competitors

Table 104. Shivshankar Rubbber Products Nitrile Rubber Cords Product Portfolios and Specifications

Table 105. Shivshankar Rubbber Products Nitrile Rubber Cords Sales (Kilometer),

Revenue (\$ Million), Price (US\$/Meter) and Gross Margin (2018-2023)

Table 106. Shivshankar Rubbber Products Main Business

Table 107. Shivshankar Rubbber Products Latest Developments

Table 108. Corseal Ltd Basic Information, Nitrile Rubber Cords Manufacturing Base,

Sales Area and Its Competitors

Table 109. Corseal Ltd Nitrile Rubber Cords Product Portfolios and Specifications

Table 110. Corseal Ltd Nitrile Rubber Cords Sales (Kilometer), Revenue (\$ Million),

Price (US\$/Meter) and Gross Margin (2018-2023)

Table 111. Corseal Ltd Main Business

Table 112. Corseal Ltd Latest Developments

Table 113. Edge Trims Basic Information, Nitrile Rubber Cords Manufacturing Base,

Sales Area and Its Competitors

Table 114. Edge Trims Nitrile Rubber Cords Product Portfolios and Specifications

Table 115. Edge Trims Nitrile Rubber Cords Sales (Kilometer), Revenue (\$ Million),

Price (US\$/Meter) and Gross Margin (2018-2023)

Table 116. Edge Trims Main Business

Table 117. Edge Trims Latest Developments

Table 118. Altec Extrusions Basic Information, Nitrile Rubber Cords Manufacturing

Base, Sales Area and Its Competitors

Table 119. Altec Extrusions Nitrile Rubber Cords Product Portfolios and Specifications

Table 120. Altec Extrusions Nitrile Rubber Cords Sales (Kilometer), Revenue (\$ Million),

Price (US\$/Meter) and Gross Margin (2018-2023)

Table 121. Altec Extrusions Main Business

Table 122. Altec Extrusions Latest Developments

Table 123. YodaRubber Basic Information, Nitrile Rubber Cords Manufacturing Base,

Sales Area and Its Competitors

Table 124. YodaRubber Nitrile Rubber Cords Product Portfolios and Specifications

Table 125. YodaRubber Nitrile Rubber Cords Sales (Kilometer), Revenue (\$ Million),

Price (US\$/Meter) and Gross Margin (2018-2023)

Table 126. YodaRubber Main Business

Table 127. YodaRubber Latest Developments

Table 128. Aero Rubber Company Basic Information, Nitrile Rubber Cords

Manufacturing Base, Sales Area and Its Competitors

Table 129. Aero Rubber Company Nitrile Rubber Cords Product Portfolios and



Specifications

Table 130. Aero Rubber Company Nitrile Rubber Cords Sales (Kilometer), Revenue (\$ Million), Price (US\$/Meter) and Gross Margin (2018-2023)

Table 131. Aero Rubber Company Main Business

Table 132. Aero Rubber Company Latest Developments

Table 133. Shree Tirupati Rubber Products Basic Information, Nitrile Rubber Cords Manufacturing Base, Sales Area and Its Competitors

Table 134. Shree Tirupati Rubber Products Nitrile Rubber Cords Product Portfolios and Specifications

Table 135. Shree Tirupati Rubber Products Nitrile Rubber Cords Sales (Kilometer),

Revenue (\$ Million), Price (US\$/Meter) and Gross Margin (2018-2023)

Table 136. Shree Tirupati Rubber Products Main Business

Table 137. Shree Tirupati Rubber Products Latest Developments

Table 138. Northern Engineering (Sheffield) Ltd Basic Information, Nitrile Rubber Cords Manufacturing Base, Sales Area and Its Competitors

Table 139. Northern Engineering (Sheffield) Ltd Nitrile Rubber Cords Product Portfolios and Specifications

Table 140. Northern Engineering (Sheffield) Ltd Nitrile Rubber Cords Sales (Kilometer),

Revenue (\$ Million), Price (US\$/Meter) and Gross Margin (2018-2023)

Table 141. Northern Engineering (Sheffield) Ltd Main Business

Table 142. Northern Engineering (Sheffield) Ltd Latest Developments

Table 143. POLYERUBB INDUSTRIES Basic Information, Nitrile Rubber Cords

Manufacturing Base, Sales Area and Its Competitors

Table 144. POLYERUBB INDUSTRIES Nitrile Rubber Cords Product Portfolios and Specifications

Table 145. POLYERUBB INDUSTRIES Nitrile Rubber Cords Sales (Kilometer),

Revenue (\$ Million), Price (US\$/Meter) and Gross Margin (2018-2023)

Table 146. POLYERUBB INDUSTRIES Main Business

Table 147. POLYERUBB INDUSTRIES Latest Developments

Table 148. Xiamen Xlong Seal Basic Information, Nitrile Rubber Cords Manufacturing Base, Sales Area and Its Competitors

Table 149. Xiamen Xlong Seal Nitrile Rubber Cords Product Portfolios and Specifications

Table 150. Xiamen Xlong Seal Nitrile Rubber Cords Sales (Kilometer), Revenue (\$ Million), Price (US\$/Meter) and Gross Margin (2018-2023)

Table 151. Xiamen Xlong Seal Main Business

Table 152. Xiamen Xlong Seal Latest Developments

Table 153. Coruba Basic Information, Nitrile Rubber Cords Manufacturing Base, Sales Area and Its Competitors



Table 154. Coruba Nitrile Rubber Cords Product Portfolios and Specifications

Table 155. Coruba Nitrile Rubber Cords Sales (Kilometer), Revenue (\$ Million), Price (US\$/Meter) and Gross Margin (2018-2023)

Table 156. Coruba Main Business

Table 157. Coruba Latest Developments



List Of Figures

LIST OF FIGURES

- Figure 1. Picture of Nitrile Rubber Cords
- Figure 2. Nitrile Rubber Cords Report Years Considered
- Figure 3. Research Objectives
- Figure 4. Research Methodology
- Figure 5. Research Process and Data Source
- Figure 6. Global Nitrile Rubber Cords Sales Growth Rate 2018-2029 (Kilometer)
- Figure 7. Global Nitrile Rubber Cords Revenue Growth Rate 2018-2029 (\$ Millions)
- Figure 8. Nitrile Rubber Cords Sales by Region (2018, 2022 & 2029) & (\$ Millions)
- Figure 9. Product Picture of Industrial Grade
- Figure 10. Product Picture of Sanitary Grade
- Figure 11. Global Nitrile Rubber Cords Sales Market Share by Type in 2022
- Figure 12. Global Nitrile Rubber Cords Revenue Market Share by Type (2018-2023)
- Figure 13. Nitrile Rubber Cords Consumed in Automotive
- Figure 14. Global Nitrile Rubber Cords Market: Automotive (2018-2023) & (Kilometer)
- Figure 15. Nitrile Rubber Cords Consumed in Aerospace
- Figure 16. Global Nitrile Rubber Cords Market: Aerospace (2018-2023) & (Kilometer)
- Figure 17. Nitrile Rubber Cords Consumed in Medical
- Figure 18. Global Nitrile Rubber Cords Market: Medical (2018-2023) & (Kilometer)
- Figure 19. Nitrile Rubber Cords Consumed in Food & Beverage
- Figure 20. Global Nitrile Rubber Cords Market: Food & Beverage (2018-2023) & (Kilometer)
- Figure 21. Nitrile Rubber Cords Consumed in Jewelry
- Figure 22. Global Nitrile Rubber Cords Market: Jewelry (2018-2023) & (Kilometer)
- Figure 23. Nitrile Rubber Cords Consumed in Others
- Figure 24. Global Nitrile Rubber Cords Market: Others (2018-2023) & (Kilometer)
- Figure 25. Global Nitrile Rubber Cords Sales Market Share by Application (2022)
- Figure 26. Global Nitrile Rubber Cords Revenue Market Share by Application in 2022
- Figure 27. Nitrile Rubber Cords Sales Market by Company in 2022 (Kilometer)
- Figure 28. Global Nitrile Rubber Cords Sales Market Share by Company in 2022
- Figure 29. Nitrile Rubber Cords Revenue Market by Company in 2022 (\$ Million)
- Figure 30. Global Nitrile Rubber Cords Revenue Market Share by Company in 2022
- Figure 31. Global Nitrile Rubber Cords Sales Market Share by Geographic Region (2018-2023)
- Figure 32. Global Nitrile Rubber Cords Revenue Market Share by Geographic Region in 2022



- Figure 33. Americas Nitrile Rubber Cords Sales 2018-2023 (Kilometer)
- Figure 34. Americas Nitrile Rubber Cords Revenue 2018-2023 (\$ Millions)
- Figure 35. APAC Nitrile Rubber Cords Sales 2018-2023 (Kilometer)
- Figure 36. APAC Nitrile Rubber Cords Revenue 2018-2023 (\$ Millions)
- Figure 37. Europe Nitrile Rubber Cords Sales 2018-2023 (Kilometer)
- Figure 38. Europe Nitrile Rubber Cords Revenue 2018-2023 (\$ Millions)
- Figure 39. Middle East & Africa Nitrile Rubber Cords Sales 2018-2023 (Kilometer)
- Figure 40. Middle East & Africa Nitrile Rubber Cords Revenue 2018-2023 (\$ Millions)
- Figure 41. Americas Nitrile Rubber Cords Sales Market Share by Country in 2022
- Figure 42. Americas Nitrile Rubber Cords Revenue Market Share by Country in 2022
- Figure 43. Americas Nitrile Rubber Cords Sales Market Share by Type (2018-2023)
- Figure 44. Americas Nitrile Rubber Cords Sales Market Share by Application (2018-2023)
- Figure 45. United States Nitrile Rubber Cords Revenue Growth 2018-2023 (\$ Millions)
- Figure 46. Canada Nitrile Rubber Cords Revenue Growth 2018-2023 (\$ Millions)
- Figure 47. Mexico Nitrile Rubber Cords Revenue Growth 2018-2023 (\$ Millions)
- Figure 48. Brazil Nitrile Rubber Cords Revenue Growth 2018-2023 (\$ Millions)
- Figure 49. APAC Nitrile Rubber Cords Sales Market Share by Region in 2022
- Figure 50. APAC Nitrile Rubber Cords Revenue Market Share by Regions in 2022
- Figure 51. APAC Nitrile Rubber Cords Sales Market Share by Type (2018-2023)
- Figure 52. APAC Nitrile Rubber Cords Sales Market Share by Application (2018-2023)
- Figure 53. China Nitrile Rubber Cords Revenue Growth 2018-2023 (\$ Millions)
- Figure 54. Japan Nitrile Rubber Cords Revenue Growth 2018-2023 (\$ Millions)
- Figure 55. South Korea Nitrile Rubber Cords Revenue Growth 2018-2023 (\$ Millions)
- Figure 56. Southeast Asia Nitrile Rubber Cords Revenue Growth 2018-2023 (\$ Millions)
- Figure 57. India Nitrile Rubber Cords Revenue Growth 2018-2023 (\$ Millions)
- Figure 58. Australia Nitrile Rubber Cords Revenue Growth 2018-2023 (\$ Millions)
- Figure 59. China Taiwan Nitrile Rubber Cords Revenue Growth 2018-2023 (\$ Millions)
- Figure 60. Europe Nitrile Rubber Cords Sales Market Share by Country in 2022
- Figure 61. Europe Nitrile Rubber Cords Revenue Market Share by Country in 2022
- Figure 62. Europe Nitrile Rubber Cords Sales Market Share by Type (2018-2023)
- Figure 63. Europe Nitrile Rubber Cords Sales Market Share by Application (2018-2023)
- Figure 64. Germany Nitrile Rubber Cords Revenue Growth 2018-2023 (\$ Millions)
- Figure 65. France Nitrile Rubber Cords Revenue Growth 2018-2023 (\$ Millions)
- Figure 66. UK Nitrile Rubber Cords Revenue Growth 2018-2023 (\$ Millions)
- Figure 67. Italy Nitrile Rubber Cords Revenue Growth 2018-2023 (\$ Millions)
- Figure 68. Russia Nitrile Rubber Cords Revenue Growth 2018-2023 (\$ Millions)
- Figure 69. Middle East & Africa Nitrile Rubber Cords Sales Market Share by Country in 2022



- Figure 70. Middle East & Africa Nitrile Rubber Cords Revenue Market Share by Country in 2022
- Figure 71. Middle East & Africa Nitrile Rubber Cords Sales Market Share by Type (2018-2023)
- Figure 72. Middle East & Africa Nitrile Rubber Cords Sales Market Share by Application (2018-2023)
- Figure 73. Egypt Nitrile Rubber Cords Revenue Growth 2018-2023 (\$ Millions)
- Figure 74. South Africa Nitrile Rubber Cords Revenue Growth 2018-2023 (\$ Millions)
- Figure 75. Israel Nitrile Rubber Cords Revenue Growth 2018-2023 (\$ Millions)
- Figure 76. Turkey Nitrile Rubber Cords Revenue Growth 2018-2023 (\$ Millions)
- Figure 77. GCC Country Nitrile Rubber Cords Revenue Growth 2018-2023 (\$ Millions)
- Figure 78. Manufacturing Cost Structure Analysis of Nitrile Rubber Cords in 2022
- Figure 79. Manufacturing Process Analysis of Nitrile Rubber Cords
- Figure 80. Industry Chain Structure of Nitrile Rubber Cords
- Figure 81. Channels of Distribution
- Figure 82. Global Nitrile Rubber Cords Sales Market Forecast by Region (2024-2029)
- Figure 83. Global Nitrile Rubber Cords Revenue Market Share Forecast by Region (2024-2029)
- Figure 84. Global Nitrile Rubber Cords Sales Market Share Forecast by Type (2024-2029)
- Figure 85. Global Nitrile Rubber Cords Revenue Market Share Forecast by Type (2024-2029)
- Figure 86. Global Nitrile Rubber Cords Sales Market Share Forecast by Application (2024-2029)
- Figure 87. Global Nitrile Rubber Cords Revenue Market Share Forecast by Application (2024-2029)



I would like to order

Product name: Global Nitrile Rubber Cords Market Growth 2023-2029
Product link: https://marketpublishers.com/r/GFF934998668EN.html

Price: US\$ 3,660.00 (Single User License / Electronic Delivery)

If you want to order Corporate License or Hard Copy, please, contact our Customer

Service:

info@marketpublishers.com

Payment

First name:

To pay by Credit Card (Visa, MasterCard, American Express, PayPal), please, click button on product page https://marketpublishers.com/r/GFF934998668EN.html

To pay by Wire Transfer, please, fill in your contact details in the form below:

Last name:	
Email:	
Company:	
Address:	
City:	
Zip code:	
Country:	
Tel:	
Fax:	
Your message:	
	**All fields are required
	Custumer signature

Please, note that by ordering from marketpublishers.com you are agreeing to our Terms & Conditions at https://marketpublishers.com/docs/terms.html

To place an order via fax simply print this form, fill in the information below and fax the completed form to +44 20 7900 3970