

Global Nickel-Zinc Ferrite Material Market Growth 2024-2030

https://marketpublishers.com/r/GAF26669747DEN.html

Date: May 2024

Pages: 109

Price: US\$ 3,660.00 (Single User License)

ID: GAF26669747DEN

Abstracts

The report requires updating with new data and is sent in 48 hours after order is placed.

According to our LPI (LP Information) latest study, the global Nickel-Zinc Ferrite Material market size was valued at US\$ million in 2023. With growing demand in downstream market, the Nickel-Zinc Ferrite Material is forecast to a readjusted size of US\$ million by 2030 with a CAGR of % during review period.

The research report highlights the growth potential of the global Nickel-Zinc Ferrite Material market. Nickel-Zinc Ferrite Material are expected to show stable growth in the future market. However, product differentiation, reducing costs, and supply chain optimization remain crucial for the widespread adoption of Nickel-Zinc Ferrite Material. Market players need to invest in research and development, forge strategic partnerships, and align their offerings with evolving consumer preferences to capitalize on the immense opportunities presented by the Nickel-Zinc Ferrite Material market.

Key Features:

The report on Nickel-Zinc Ferrite Material market reflects various aspects and provide valuable insights into the industry.

Market Size and Growth: The research report provide an overview of the current size and growth of the Nickel-Zinc Ferrite Material market. It may include historical data, market segmentation by Type (e.g., Laminated Molding, Dry Pressing), and regional breakdowns.

Market Drivers and Challenges: The report can identify and analyse the factors driving



the growth of the Nickel-Zinc Ferrite Material market, such as government regulations, environmental concerns, technological advancements, and changing consumer preferences. It can also highlight the challenges faced by the industry, including infrastructure limitations, range anxiety, and high upfront costs.

Competitive Landscape: The research report provides analysis of the competitive landscape within the Nickel-Zinc Ferrite Material market. It includes profiles of key players, their market share, strategies, and product offerings. The report can also highlight emerging players and their potential impact on the market.

Technological Developments: The research report can delve into the latest technological developments in the Nickel-Zinc Ferrite Material industry. This include advancements in Nickel-Zinc Ferrite Material technology, Nickel-Zinc Ferrite Material new entrants, Nickel-Zinc Ferrite Material new investment, and other innovations that are shaping the future of Nickel-Zinc Ferrite Material.

Downstream Procumbent Preference: The report can shed light on customer procumbent behaviour and adoption trends in the Nickel-Zinc Ferrite Material market. It includes factors influencing customer 'purchasing decisions, preferences for Nickel-Zinc Ferrite Material product.

Government Policies and Incentives: The research report analyse the impact of government policies and incentives on the Nickel-Zinc Ferrite Material market. This may include an assessment of regulatory frameworks, subsidies, tax incentives, and other measures aimed at promoting Nickel-Zinc Ferrite Material market. The report also evaluates the effectiveness of these policies in driving market growth.

Environmental Impact and Sustainability: The research report assess the environmental impact and sustainability aspects of the Nickel-Zinc Ferrite Material market.

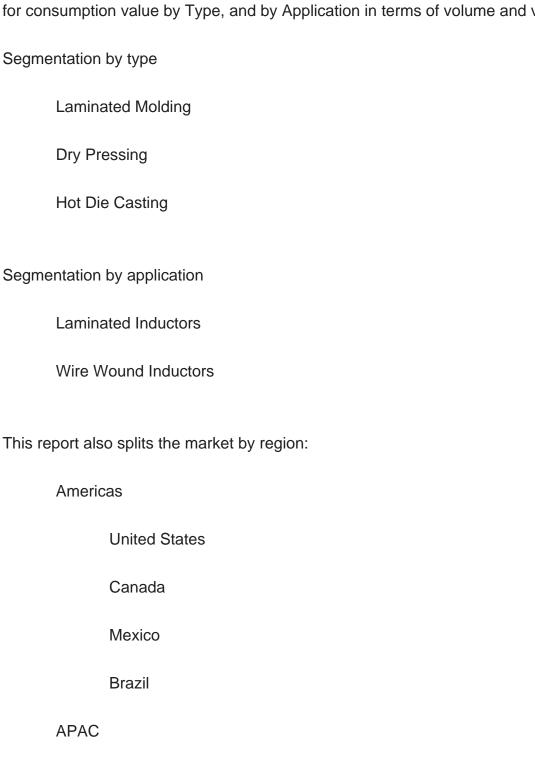
Market Forecasts and Future Outlook: Based on the analysis conducted, the research report provide market forecasts and outlook for the Nickel-Zinc Ferrite Material industry. This includes projections of market size, growth rates, regional trends, and predictions on technological advancements and policy developments.

Recommendations and Opportunities: The report conclude with recommendations for industry stakeholders, policymakers, and investors. It highlights potential opportunities for market players to capitalize on emerging trends, overcome challenges, and contribute to the growth and development of the Nickel-Zinc Ferrite Material market.



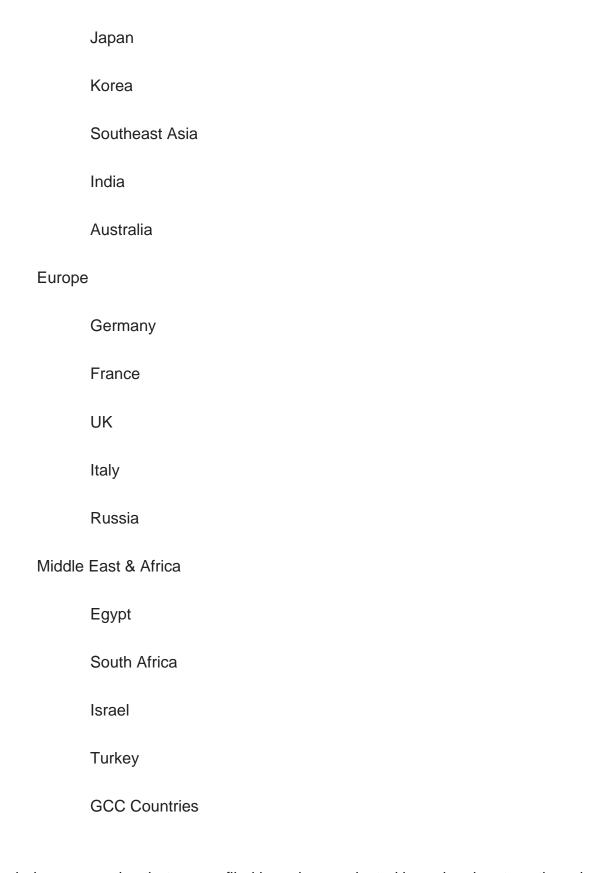
Market Segmentation:

Nickel-Zinc Ferrite Material market is split by Type and by Application. For the period 2019-2030, the growth among segments provides accurate calculations and forecasts for consumption value by Type, and by Application in terms of volume and value.



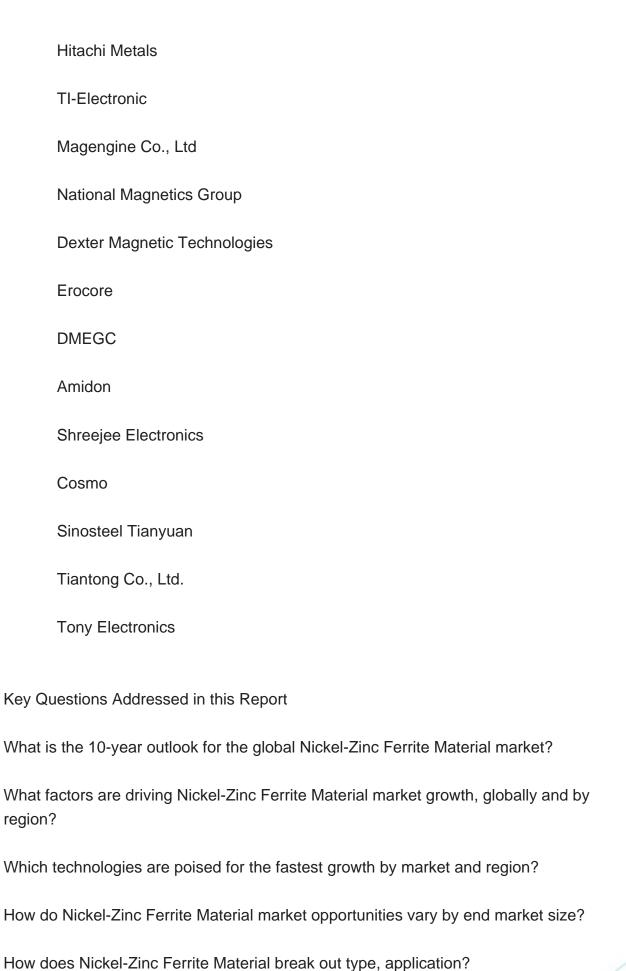
China





The below companies that are profiled have been selected based on inputs gathered from primary experts and analyzing the company's coverage, product portfolio, its market penetration.







Contents

1 SCOPE OF THE REPORT

- 1.1 Market Introduction
- 1.2 Years Considered
- 1.3 Research Objectives
- 1.4 Market Research Methodology
- 1.5 Research Process and Data Source
- 1.6 Economic Indicators
- 1.7 Currency Considered
- 1.8 Market Estimation Caveats

2 EXECUTIVE SUMMARY

- 2.1 World Market Overview
- 2.1.1 Global Nickel-Zinc Ferrite Material Annual Sales 2019-2030
- 2.1.2 World Current & Future Analysis for Nickel-Zinc Ferrite Material by Geographic Region, 2019, 2023 & 2030
- 2.1.3 World Current & Future Analysis for Nickel-Zinc Ferrite Material by Country/Region, 2019, 2023 & 2030
- 2.2 Nickel-Zinc Ferrite Material Segment by Type
 - 2.2.1 Laminated Molding
 - 2.2.2 Dry Pressing
 - 2.2.3 Hot Die Casting
- 2.3 Nickel-Zinc Ferrite Material Sales by Type
 - 2.3.1 Global Nickel-Zinc Ferrite Material Sales Market Share by Type (2019-2024)
- 2.3.2 Global Nickel-Zinc Ferrite Material Revenue and Market Share by Type (2019-2024)
 - 2.3.3 Global Nickel-Zinc Ferrite Material Sale Price by Type (2019-2024)
- 2.4 Nickel-Zinc Ferrite Material Segment by Application
 - 2.4.1 Laminated Inductors
 - 2.4.2 Wire Wound Inductors
- 2.5 Nickel-Zinc Ferrite Material Sales by Application
 - 2.5.1 Global Nickel-Zinc Ferrite Material Sale Market Share by Application (2019-2024)
- 2.5.2 Global Nickel-Zinc Ferrite Material Revenue and Market Share by Application (2019-2024)
 - 2.5.3 Global Nickel-Zinc Ferrite Material Sale Price by Application (2019-2024)



3 GLOBAL NICKEL-ZINC FERRITE MATERIAL BY COMPANY

- 3.1 Global Nickel-Zinc Ferrite Material Breakdown Data by Company
 - 3.1.1 Global Nickel-Zinc Ferrite Material Annual Sales by Company (2019-2024)
 - 3.1.2 Global Nickel-Zinc Ferrite Material Sales Market Share by Company (2019-2024)
- 3.2 Global Nickel-Zinc Ferrite Material Annual Revenue by Company (2019-2024)
 - 3.2.1 Global Nickel-Zinc Ferrite Material Revenue by Company (2019-2024)
- 3.2.2 Global Nickel-Zinc Ferrite Material Revenue Market Share by Company (2019-2024)
- 3.3 Global Nickel-Zinc Ferrite Material Sale Price by Company
- 3.4 Key Manufacturers Nickel-Zinc Ferrite Material Producing Area Distribution, Sales Area, Product Type
 - 3.4.1 Key Manufacturers Nickel-Zinc Ferrite Material Product Location Distribution
 - 3.4.2 Players Nickel-Zinc Ferrite Material Products Offered
- 3.5 Market Concentration Rate Analysis
 - 3.5.1 Competition Landscape Analysis
 - 3.5.2 Concentration Ratio (CR3, CR5 and CR10) & (2019-2024)
- 3.6 New Products and Potential Entrants
- 3.7 Mergers & Acquisitions, Expansion

4 WORLD HISTORIC REVIEW FOR NICKEL-ZINC FERRITE MATERIAL BY GEOGRAPHIC REGION

- 4.1 World Historic Nickel-Zinc Ferrite Material Market Size by Geographic Region (2019-2024)
- 4.1.1 Global Nickel-Zinc Ferrite Material Annual Sales by Geographic Region (2019-2024)
- 4.1.2 Global Nickel-Zinc Ferrite Material Annual Revenue by Geographic Region (2019-2024)
- 4.2 World Historic Nickel-Zinc Ferrite Material Market Size by Country/Region (2019-2024)
 - 4.2.1 Global Nickel-Zinc Ferrite Material Annual Sales by Country/Region (2019-2024)
- 4.2.2 Global Nickel-Zinc Ferrite Material Annual Revenue by Country/Region (2019-2024)
- 4.3 Americas Nickel-Zinc Ferrite Material Sales Growth
- 4.4 APAC Nickel-Zinc Ferrite Material Sales Growth
- 4.5 Europe Nickel-Zinc Ferrite Material Sales Growth
- 4.6 Middle East & Africa Nickel-Zinc Ferrite Material Sales Growth



5 AMERICAS

- 5.1 Americas Nickel-Zinc Ferrite Material Sales by Country
 - 5.1.1 Americas Nickel-Zinc Ferrite Material Sales by Country (2019-2024)
 - 5.1.2 Americas Nickel-Zinc Ferrite Material Revenue by Country (2019-2024)
- 5.2 Americas Nickel-Zinc Ferrite Material Sales by Type
- 5.3 Americas Nickel-Zinc Ferrite Material Sales by Application
- 5.4 United States
- 5.5 Canada
- 5.6 Mexico
- 5.7 Brazil

6 APAC

- 6.1 APAC Nickel-Zinc Ferrite Material Sales by Region
 - 6.1.1 APAC Nickel-Zinc Ferrite Material Sales by Region (2019-2024)
 - 6.1.2 APAC Nickel-Zinc Ferrite Material Revenue by Region (2019-2024)
- 6.2 APAC Nickel-Zinc Ferrite Material Sales by Type
- 6.3 APAC Nickel-Zinc Ferrite Material Sales by Application
- 6.4 China
- 6.5 Japan
- 6.6 South Korea
- 6.7 Southeast Asia
- 6.8 India
- 6.9 Australia
- 6.10 China Taiwan

7 EUROPE

- 7.1 Europe Nickel-Zinc Ferrite Material by Country
 - 7.1.1 Europe Nickel-Zinc Ferrite Material Sales by Country (2019-2024)
 - 7.1.2 Europe Nickel-Zinc Ferrite Material Revenue by Country (2019-2024)
- 7.2 Europe Nickel-Zinc Ferrite Material Sales by Type
- 7.3 Europe Nickel-Zinc Ferrite Material Sales by Application
- 7.4 Germany
- 7.5 France
- 7.6 UK
- 7.7 Italy
- 7.8 Russia



8 MIDDLE EAST & AFRICA

- 8.1 Middle East & Africa Nickel-Zinc Ferrite Material by Country
 - 8.1.1 Middle East & Africa Nickel-Zinc Ferrite Material Sales by Country (2019-2024)
- 8.1.2 Middle East & Africa Nickel-Zinc Ferrite Material Revenue by Country (2019-2024)
- 8.2 Middle East & Africa Nickel-Zinc Ferrite Material Sales by Type
- 8.3 Middle East & Africa Nickel-Zinc Ferrite Material Sales by Application
- 8.4 Egypt
- 8.5 South Africa
- 8.6 Israel
- 8.7 Turkey
- 8.8 GCC Countries

9 MARKET DRIVERS, CHALLENGES AND TRENDS

- 9.1 Market Drivers & Growth Opportunities
- 9.2 Market Challenges & Risks
- 9.3 Industry Trends

10 MANUFACTURING COST STRUCTURE ANALYSIS

- 10.1 Raw Material and Suppliers
- 10.2 Manufacturing Cost Structure Analysis of Nickel-Zinc Ferrite Material
- 10.3 Manufacturing Process Analysis of Nickel-Zinc Ferrite Material
- 10.4 Industry Chain Structure of Nickel-Zinc Ferrite Material

11 MARKETING, DISTRIBUTORS AND CUSTOMER

- 11.1 Sales Channel
 - 11.1.1 Direct Channels
 - 11.1.2 Indirect Channels
- 11.2 Nickel-Zinc Ferrite Material Distributors
- 11.3 Nickel-Zinc Ferrite Material Customer

12 WORLD FORECAST REVIEW FOR NICKEL-ZINC FERRITE MATERIAL BY GEOGRAPHIC REGION



- 12.1 Global Nickel-Zinc Ferrite Material Market Size Forecast by Region
 - 12.1.1 Global Nickel-Zinc Ferrite Material Forecast by Region (2025-2030)
- 12.1.2 Global Nickel-Zinc Ferrite Material Annual Revenue Forecast by Region (2025-2030)
- 12.2 Americas Forecast by Country
- 12.3 APAC Forecast by Region
- 12.4 Europe Forecast by Country
- 12.5 Middle East & Africa Forecast by Country
- 12.6 Global Nickel-Zinc Ferrite Material Forecast by Type
- 12.7 Global Nickel-Zinc Ferrite Material Forecast by Application

13 KEY PLAYERS ANALYSIS

- 13.1 Hitachi Metals
 - 13.1.1 Hitachi Metals Company Information
- 13.1.2 Hitachi Metals Nickel-Zinc Ferrite Material Product Portfolios and Specifications
- 13.1.3 Hitachi Metals Nickel-Zinc Ferrite Material Sales, Revenue, Price and Gross Margin (2019-2024)
 - 13.1.4 Hitachi Metals Main Business Overview
 - 13.1.5 Hitachi Metals Latest Developments
- 13.2 TI-Electronic
 - 13.2.1 TI-Electronic Company Information
 - 13.2.2 TI-Electronic Nickel-Zinc Ferrite Material Product Portfolios and Specifications
- 13.2.3 TI-Electronic Nickel-Zinc Ferrite Material Sales, Revenue, Price and Gross Margin (2019-2024)
 - 13.2.4 TI-Electronic Main Business Overview
 - 13.2.5 TI-Electronic Latest Developments
- 13.3 Magengine Co., Ltd
 - 13.3.1 Magengine Co., Ltd Company Information
- 13.3.2 Magengine Co., Ltd Nickel-Zinc Ferrite Material Product Portfolios and Specifications
- 13.3.3 Magengine Co., Ltd Nickel-Zinc Ferrite Material Sales, Revenue, Price and Gross Margin (2019-2024)
 - 13.3.4 Magengine Co., Ltd Main Business Overview
 - 13.3.5 Magengine Co., Ltd Latest Developments
- 13.4 National Magnetics Group
 - 13.4.1 National Magnetics Group Company Information
- 13.4.2 National Magnetics Group Nickel-Zinc Ferrite Material Product Portfolios and Specifications



- 13.4.3 National Magnetics Group Nickel-Zinc Ferrite Material Sales, Revenue, Price and Gross Margin (2019-2024)
 - 13.4.4 National Magnetics Group Main Business Overview
 - 13.4.5 National Magnetics Group Latest Developments
- 13.5 Dexter Magnetic Technologies
 - 13.5.1 Dexter Magnetic Technologies Company Information
- 13.5.2 Dexter Magnetic Technologies Nickel-Zinc Ferrite Material Product Portfolios and Specifications
- 13.5.3 Dexter Magnetic Technologies Nickel-Zinc Ferrite Material Sales, Revenue, Price and Gross Margin (2019-2024)
 - 13.5.4 Dexter Magnetic Technologies Main Business Overview
 - 13.5.5 Dexter Magnetic Technologies Latest Developments
- 13.6 Erocore
 - 13.6.1 Erocore Company Information
 - 13.6.2 Erocore Nickel-Zinc Ferrite Material Product Portfolios and Specifications
- 13.6.3 Erocore Nickel-Zinc Ferrite Material Sales, Revenue, Price and Gross Margin (2019-2024)
 - 13.6.4 Erocore Main Business Overview
 - 13.6.5 Erocore Latest Developments
- **13.7 DMEGC**
 - 13.7.1 DMEGC Company Information
 - 13.7.2 DMEGC Nickel-Zinc Ferrite Material Product Portfolios and Specifications
- 13.7.3 DMEGC Nickel-Zinc Ferrite Material Sales, Revenue, Price and Gross Margin (2019-2024)
 - 13.7.4 DMEGC Main Business Overview
 - 13.7.5 DMEGC Latest Developments
- 13.8 Amidon
 - 13.8.1 Amidon Company Information
 - 13.8.2 Amidon Nickel-Zinc Ferrite Material Product Portfolios and Specifications
- 13.8.3 Amidon Nickel-Zinc Ferrite Material Sales, Revenue, Price and Gross Margin (2019-2024)
 - 13.8.4 Amidon Main Business Overview
 - 13.8.5 Amidon Latest Developments
- 13.9 Shreejee Electronics
 - 13.9.1 Shreejee Electronics Company Information
- 13.9.2 Shreejee Electronics Nickel-Zinc Ferrite Material Product Portfolios and Specifications
- 13.9.3 Shreejee Electronics Nickel-Zinc Ferrite Material Sales, Revenue, Price and Gross Margin (2019-2024)



- 13.9.4 Shreejee Electronics Main Business Overview
- 13.9.5 Shreejee Electronics Latest Developments
- 13.10 Cosmo
 - 13.10.1 Cosmo Company Information
 - 13.10.2 Cosmo Nickel-Zinc Ferrite Material Product Portfolios and Specifications
- 13.10.3 Cosmo Nickel-Zinc Ferrite Material Sales, Revenue, Price and Gross Margin (2019-2024)
 - 13.10.4 Cosmo Main Business Overview
 - 13.10.5 Cosmo Latest Developments
- 13.11 Sinosteel Tianyuan
- 13.11.1 Sinosteel Tianyuan Company Information
- 13.11.2 Sinosteel Tianyuan Nickel-Zinc Ferrite Material Product Portfolios and Specifications
- 13.11.3 Sinosteel Tianyuan Nickel-Zinc Ferrite Material Sales, Revenue, Price and Gross Margin (2019-2024)
 - 13.11.4 Sinosteel Tianyuan Main Business Overview
 - 13.11.5 Sinosteel Tianyuan Latest Developments
- 13.12 Tiantong Co., Ltd.
 - 13.12.1 Tiantong Co., Ltd. Company Information
- 13.12.2 Tiantong Co., Ltd. Nickel-Zinc Ferrite Material Product Portfolios and Specifications
- 13.12.3 Tiantong Co., Ltd. Nickel-Zinc Ferrite Material Sales, Revenue, Price and Gross Margin (2019-2024)
 - 13.12.4 Tiantong Co., Ltd. Main Business Overview
 - 13.12.5 Tiantong Co., Ltd. Latest Developments
- 13.13 Tony Electronics
 - 13.13.1 Tony Electronics Company Information
- 13.13.2 Tony Electronics Nickel-Zinc Ferrite Material Product Portfolios and Specifications
- 13.13.3 Tony Electronics Nickel-Zinc Ferrite Material Sales, Revenue, Price and Gross Margin (2019-2024)
 - 13.13.4 Tony Electronics Main Business Overview
 - 13.13.5 Tony Electronics Latest Developments

14 RESEARCH FINDINGS AND CONCLUSION



List Of Tables

LIST OF TABLES

- Table 1. Nickel-Zinc Ferrite Material Annual Sales CAGR by Geographic Region (2019, 2023 & 2030) & (\$ millions)
- Table 2. Nickel-Zinc Ferrite Material Annual Sales CAGR by Country/Region (2019, 2023 & 2030) & (\$ millions)
- Table 3. Major Players of Laminated Molding
- Table 4. Major Players of Dry Pressing
- Table 5. Major Players of Hot Die Casting
- Table 6. Global Nickel-Zinc Ferrite Material Sales by Type (2019-2024) & (Units)
- Table 7. Global Nickel-Zinc Ferrite Material Sales Market Share by Type (2019-2024)
- Table 8. Global Nickel-Zinc Ferrite Material Revenue by Type (2019-2024) & (\$ million)
- Table 9. Global Nickel-Zinc Ferrite Material Revenue Market Share by Type (2019-2024)
- Table 10. Global Nickel-Zinc Ferrite Material Sale Price by Type (2019-2024) & (US\$/Unit)
- Table 11. Global Nickel-Zinc Ferrite Material Sales by Application (2019-2024) & (Units)
- Table 12. Global Nickel-Zinc Ferrite Material Sales Market Share by Application (2019-2024)
- Table 13. Global Nickel-Zinc Ferrite Material Revenue by Application (2019-2024)
- Table 14. Global Nickel-Zinc Ferrite Material Revenue Market Share by Application (2019-2024)
- Table 15. Global Nickel-Zinc Ferrite Material Sale Price by Application (2019-2024) & (US\$/Unit)
- Table 16. Global Nickel-Zinc Ferrite Material Sales by Company (2019-2024) & (Units)
- Table 17. Global Nickel-Zinc Ferrite Material Sales Market Share by Company (2019-2024)
- Table 18. Global Nickel-Zinc Ferrite Material Revenue by Company (2019-2024) (\$ Millions)
- Table 19. Global Nickel-Zinc Ferrite Material Revenue Market Share by Company (2019-2024)
- Table 20. Global Nickel-Zinc Ferrite Material Sale Price by Company (2019-2024) & (US\$/Unit)
- Table 21. Key Manufacturers Nickel-Zinc Ferrite Material Producing Area Distribution and Sales Area
- Table 22. Players Nickel-Zinc Ferrite Material Products Offered
- Table 23. Nickel-Zinc Ferrite Material Concentration Ratio (CR3, CR5 and CR10) &



- (2019-2024)
- Table 24. New Products and Potential Entrants
- Table 25. Mergers & Acquisitions, Expansion
- Table 26. Global Nickel-Zinc Ferrite Material Sales by Geographic Region (2019-2024) & (Units)
- Table 27. Global Nickel-Zinc Ferrite Material Sales Market Share Geographic Region (2019-2024)
- Table 28. Global Nickel-Zinc Ferrite Material Revenue by Geographic Region (2019-2024) & (\$ millions)
- Table 29. Global Nickel-Zinc Ferrite Material Revenue Market Share by Geographic Region (2019-2024)
- Table 30. Global Nickel-Zinc Ferrite Material Sales by Country/Region (2019-2024) & (Units)
- Table 31. Global Nickel-Zinc Ferrite Material Sales Market Share by Country/Region (2019-2024)
- Table 32. Global Nickel-Zinc Ferrite Material Revenue by Country/Region (2019-2024) & (\$ millions)
- Table 33. Global Nickel-Zinc Ferrite Material Revenue Market Share by Country/Region (2019-2024)
- Table 34. Americas Nickel-Zinc Ferrite Material Sales by Country (2019-2024) & (Units)
- Table 35. Americas Nickel-Zinc Ferrite Material Sales Market Share by Country (2019-2024)
- Table 36. Americas Nickel-Zinc Ferrite Material Revenue by Country (2019-2024) & (\$ Millions)
- Table 37. Americas Nickel-Zinc Ferrite Material Revenue Market Share by Country (2019-2024)
- Table 38. Americas Nickel-Zinc Ferrite Material Sales by Type (2019-2024) & (Units)
- Table 39. Americas Nickel-Zinc Ferrite Material Sales by Application (2019-2024) & (Units)
- Table 40. APAC Nickel-Zinc Ferrite Material Sales by Region (2019-2024) & (Units)
- Table 41. APAC Nickel-Zinc Ferrite Material Sales Market Share by Region (2019-2024)
- Table 42. APAC Nickel-Zinc Ferrite Material Revenue by Region (2019-2024) & (\$ Millions)
- Table 43. APAC Nickel-Zinc Ferrite Material Revenue Market Share by Region (2019-2024)
- Table 44. APAC Nickel-Zinc Ferrite Material Sales by Type (2019-2024) & (Units)
- Table 45. APAC Nickel-Zinc Ferrite Material Sales by Application (2019-2024) & (Units)
- Table 46. Europe Nickel-Zinc Ferrite Material Sales by Country (2019-2024) & (Units)
- Table 47. Europe Nickel-Zinc Ferrite Material Sales Market Share by Country



(2019-2024)

Table 48. Europe Nickel-Zinc Ferrite Material Revenue by Country (2019-2024) & (\$ Millions)

Table 49. Europe Nickel-Zinc Ferrite Material Revenue Market Share by Country (2019-2024)

Table 50. Europe Nickel-Zinc Ferrite Material Sales by Type (2019-2024) & (Units)

Table 51. Europe Nickel-Zinc Ferrite Material Sales by Application (2019-2024) & (Units)

Table 52. Middle East & Africa Nickel-Zinc Ferrite Material Sales by Country (2019-2024) & (Units)

Table 53. Middle East & Africa Nickel-Zinc Ferrite Material Sales Market Share by Country (2019-2024)

Table 54. Middle East & Africa Nickel-Zinc Ferrite Material Revenue by Country (2019-2024) & (\$ Millions)

Table 55. Middle East & Africa Nickel-Zinc Ferrite Material Revenue Market Share by Country (2019-2024)

Table 56. Middle East & Africa Nickel-Zinc Ferrite Material Sales by Type (2019-2024) & (Units)

Table 57. Middle East & Africa Nickel-Zinc Ferrite Material Sales by Application (2019-2024) & (Units)

Table 58. Key Market Drivers & Growth Opportunities of Nickel-Zinc Ferrite Material

Table 59. Key Market Challenges & Risks of Nickel-Zinc Ferrite Material

Table 60. Key Industry Trends of Nickel-Zinc Ferrite Material

Table 61. Nickel-Zinc Ferrite Material Raw Material

Table 62. Key Suppliers of Raw Materials

Table 63. Nickel-Zinc Ferrite Material Distributors List

Table 64. Nickel-Zinc Ferrite Material Customer List

Table 65. Global Nickel-Zinc Ferrite Material Sales Forecast by Region (2025-2030) & (Units)

Table 66. Global Nickel-Zinc Ferrite Material Revenue Forecast by Region (2025-2030) & (\$ millions)

Table 67. Americas Nickel-Zinc Ferrite Material Sales Forecast by Country (2025-2030) & (Units)

Table 68. Americas Nickel-Zinc Ferrite Material Revenue Forecast by Country (2025-2030) & (\$ millions)

Table 69. APAC Nickel-Zinc Ferrite Material Sales Forecast by Region (2025-2030) & (Units)

Table 70. APAC Nickel-Zinc Ferrite Material Revenue Forecast by Region (2025-2030) & (\$ millions)



Table 71. Europe Nickel-Zinc Ferrite Material Sales Forecast by Country (2025-2030) & (Units)

Table 72. Europe Nickel-Zinc Ferrite Material Revenue Forecast by Country (2025-2030) & (\$ millions)

Table 73. Middle East & Africa Nickel-Zinc Ferrite Material Sales Forecast by Country (2025-2030) & (Units)

Table 74. Middle East & Africa Nickel-Zinc Ferrite Material Revenue Forecast by Country (2025-2030) & (\$ millions)

Table 75. Global Nickel-Zinc Ferrite Material Sales Forecast by Type (2025-2030) & (Units)

Table 76. Global Nickel-Zinc Ferrite Material Revenue Forecast by Type (2025-2030) & (\$ Millions)

Table 77. Global Nickel-Zinc Ferrite Material Sales Forecast by Application (2025-2030) & (Units)

Table 78. Global Nickel-Zinc Ferrite Material Revenue Forecast by Application (2025-2030) & (\$ Millions)

Table 79. Hitachi Metals Basic Information, Nickel-Zinc Ferrite Material Manufacturing Base, Sales Area and Its Competitors

Table 80. Hitachi Metals Nickel-Zinc Ferrite Material Product Portfolios and Specifications

Table 81. Hitachi Metals Nickel-Zinc Ferrite Material Sales (Units), Revenue (\$ Million), Price (US\$/Unit) and Gross Margin (2019-2024)

Table 82. Hitachi Metals Main Business

Table 83. Hitachi Metals Latest Developments

Table 84. TI-Electronic Basic Information, Nickel-Zinc Ferrite Material Manufacturing Base, Sales Area and Its Competitors

Table 85. TI-Electronic Nickel-Zinc Ferrite Material Product Portfolios and Specifications

Table 86. TI-Electronic Nickel-Zinc Ferrite Material Sales (Units), Revenue (\$ Million),

Price (US\$/Unit) and Gross Margin (2019-2024)

Table 87. TI-Electronic Main Business

Table 88. TI-Electronic Latest Developments

Table 89. Magengine Co., Ltd Basic Information, Nickel-Zinc Ferrite Material

Manufacturing Base, Sales Area and Its Competitors

Table 90. Magengine Co., Ltd Nickel-Zinc Ferrite Material Product Portfolios and Specifications

Table 91. Magengine Co., Ltd Nickel-Zinc Ferrite Material Sales (Units), Revenue (\$ Million), Price (US\$/Unit) and Gross Margin (2019-2024)

Table 92. Magengine Co., Ltd Main Business

Table 93. Magengine Co., Ltd Latest Developments



Table 94. National Magnetics Group Basic Information, Nickel-Zinc Ferrite Material Manufacturing Base, Sales Area and Its Competitors

Table 95. National Magnetics Group Nickel-Zinc Ferrite Material Product Portfolios and Specifications

Table 96. National Magnetics Group Nickel-Zinc Ferrite Material Sales (Units), Revenue (\$ Million), Price (US\$/Unit) and Gross Margin (2019-2024)

Table 97. National Magnetics Group Main Business

Table 98. National Magnetics Group Latest Developments

Table 99. Dexter Magnetic Technologies Basic Information, Nickel-Zinc Ferrite Material Manufacturing Base, Sales Area and Its Competitors

Table 100. Dexter Magnetic Technologies Nickel-Zinc Ferrite Material Product Portfolios and Specifications

Table 101. Dexter Magnetic Technologies Nickel-Zinc Ferrite Material Sales (Units),

Revenue (\$ Million), Price (US\$/Unit) and Gross Margin (2019-2024)

Table 102. Dexter Magnetic Technologies Main Business

Table 103. Dexter Magnetic Technologies Latest Developments

Table 104. Erocore Basic Information, Nickel-Zinc Ferrite Material Manufacturing Base, Sales Area and Its Competitors

Table 105. Erocore Nickel-Zinc Ferrite Material Product Portfolios and Specifications

Table 106. Erocore Nickel-Zinc Ferrite Material Sales (Units), Revenue (\$ Million), Price (US\$/Unit) and Gross Margin (2019-2024)

Table 107. Erocore Main Business

Table 108. Erocore Latest Developments

Table 109. DMEGC Basic Information, Nickel-Zinc Ferrite Material Manufacturing Base, Sales Area and Its Competitors

Table 110. DMEGC Nickel-Zinc Ferrite Material Product Portfolios and Specifications

Table 111. DMEGC Nickel-Zinc Ferrite Material Sales (Units), Revenue (\$ Million), Price (US\$/Unit) and Gross Margin (2019-2024)

Table 112. DMEGC Main Business

Table 113. DMEGC Latest Developments

Table 114. Amidon Basic Information, Nickel-Zinc Ferrite Material Manufacturing Base, Sales Area and Its Competitors

Table 115. Amidon Nickel-Zinc Ferrite Material Product Portfolios and Specifications

Table 116. Amidon Nickel-Zinc Ferrite Material Sales (Units), Revenue (\$ Million), Price (US\$/Unit) and Gross Margin (2019-2024)

Table 117. Amidon Main Business

Table 118. Amidon Latest Developments

Table 119. Shreejee Electronics Basic Information, Nickel-Zinc Ferrite Material Manufacturing Base, Sales Area and Its Competitors



Table 120. Shreejee Electronics Nickel-Zinc Ferrite Material Product Portfolios and Specifications

Table 121. Shreejee Electronics Nickel-Zinc Ferrite Material Sales (Units), Revenue (\$ Million), Price (US\$/Unit) and Gross Margin (2019-2024)

Table 122. Shreejee Electronics Main Business

Table 123. Shreejee Electronics Latest Developments

Table 124. Cosmo Basic Information, Nickel-Zinc Ferrite Material Manufacturing Base,

Sales Area and Its Competitors

Table 125. Cosmo Nickel-Zinc Ferrite Material Product Portfolios and Specifications

Table 126. Cosmo Nickel-Zinc Ferrite Material Sales (Units), Revenue (\$ Million), Price

(US\$/Unit) and Gross Margin (2019-2024)

Table 127. Cosmo Main Business

Table 128. Cosmo Latest Developments

Table 129. Sinosteel Tianyuan Basic Information, Nickel-Zinc Ferrite Material

Manufacturing Base, Sales Area and Its Competitors

Table 130. Sinosteel Tianyuan Nickel-Zinc Ferrite Material Product Portfolios and Specifications

Table 131. Sinosteel Tianyuan Nickel-Zinc Ferrite Material Sales (Units), Revenue (\$

Million), Price (US\$/Unit) and Gross Margin (2019-2024)

Table 132. Sinosteel Tianyuan Main Business

Table 133. Sinosteel Tianyuan Latest Developments

Table 134. Tiantong Co., Ltd. Basic Information, Nickel-Zinc Ferrite Material

Manufacturing Base, Sales Area and Its Competitors

Table 135. Tiantong Co., Ltd. Nickel-Zinc Ferrite Material Product Portfolios and Specifications

Table 136. Tiantong Co., Ltd. Nickel-Zinc Ferrite Material Sales (Units), Revenue (\$

Million), Price (US\$/Unit) and Gross Margin (2019-2024)

Table 137. Tiantong Co., Ltd. Main Business

Table 138. Tiantong Co., Ltd. Latest Developments

Table 139. Tony Electronics Basic Information, Nickel-Zinc Ferrite Material

Manufacturing Base, Sales Area and Its Competitors

Table 140. Tony Electronics Nickel-Zinc Ferrite Material Product Portfolios and Specifications

Table 141. Tony Electronics Nickel-Zinc Ferrite Material Sales (Units), Revenue (\$

Million), Price (US\$/Unit) and Gross Margin (2019-2024)

Table 142. Tony Electronics Main Business

Table 143. Tony Electronics Latest Developments



List Of Figures

LIST OF FIGURES

- Figure 1. Picture of Nickel-Zinc Ferrite Material
- Figure 2. Nickel-Zinc Ferrite Material Report Years Considered
- Figure 3. Research Objectives
- Figure 4. Research Methodology
- Figure 5. Research Process and Data Source
- Figure 6. Global Nickel-Zinc Ferrite Material Sales Growth Rate 2019-2030 (Units)
- Figure 7. Global Nickel-Zinc Ferrite Material Revenue Growth Rate 2019-2030 (\$ Millions)
- Figure 8. Nickel-Zinc Ferrite Material Sales by Region (2019, 2023 & 2030) & (\$ Millions)
- Figure 9. Product Picture of Laminated Molding
- Figure 10. Product Picture of Dry Pressing
- Figure 11. Product Picture of Hot Die Casting
- Figure 12. Global Nickel-Zinc Ferrite Material Sales Market Share by Type in 2023
- Figure 13. Global Nickel-Zinc Ferrite Material Revenue Market Share by Type (2019-2024)
- Figure 14. Nickel-Zinc Ferrite Material Consumed in Laminated Inductors
- Figure 15. Global Nickel-Zinc Ferrite Material Market: Laminated Inductors (2019-2024) & (Units)
- Figure 16. Nickel-Zinc Ferrite Material Consumed in Wire Wound Inductors
- Figure 17. Global Nickel-Zinc Ferrite Material Market: Wire Wound Inductors (2019-2024) & (Units)
- Figure 18. Global Nickel-Zinc Ferrite Material Sales Market Share by Application (2023)
- Figure 19. Global Nickel-Zinc Ferrite Material Revenue Market Share by Application in 2023
- Figure 20. Nickel-Zinc Ferrite Material Sales Market by Company in 2023 (Units)
- Figure 21. Global Nickel-Zinc Ferrite Material Sales Market Share by Company in 2023
- Figure 22. Nickel-Zinc Ferrite Material Revenue Market by Company in 2023 (\$ Million)
- Figure 23. Global Nickel-Zinc Ferrite Material Revenue Market Share by Company in 2023
- Figure 24. Global Nickel-Zinc Ferrite Material Sales Market Share by Geographic Region (2019-2024)
- Figure 25. Global Nickel-Zinc Ferrite Material Revenue Market Share by Geographic Region in 2023
- Figure 26. Americas Nickel-Zinc Ferrite Material Sales 2019-2024 (Units)



- Figure 27. Americas Nickel-Zinc Ferrite Material Revenue 2019-2024 (\$ Millions)
- Figure 28. APAC Nickel-Zinc Ferrite Material Sales 2019-2024 (Units)
- Figure 29. APAC Nickel-Zinc Ferrite Material Revenue 2019-2024 (\$ Millions)
- Figure 30. Europe Nickel-Zinc Ferrite Material Sales 2019-2024 (Units)
- Figure 31. Europe Nickel-Zinc Ferrite Material Revenue 2019-2024 (\$ Millions)
- Figure 32. Middle East & Africa Nickel-Zinc Ferrite Material Sales 2019-2024 (Units)
- Figure 33. Middle East & Africa Nickel-Zinc Ferrite Material Revenue 2019-2024 (\$ Millions)
- Figure 34. Americas Nickel-Zinc Ferrite Material Sales Market Share by Country in 2023
- Figure 35. Americas Nickel-Zinc Ferrite Material Revenue Market Share by Country in 2023
- Figure 36. Americas Nickel-Zinc Ferrite Material Sales Market Share by Type (2019-2024)
- Figure 37. Americas Nickel-Zinc Ferrite Material Sales Market Share by Application (2019-2024)
- Figure 38. United States Nickel-Zinc Ferrite Material Revenue Growth 2019-2024 (\$ Millions)
- Figure 39. Canada Nickel-Zinc Ferrite Material Revenue Growth 2019-2024 (\$ Millions)
- Figure 40. Mexico Nickel-Zinc Ferrite Material Revenue Growth 2019-2024 (\$ Millions)
- Figure 41. Brazil Nickel-Zinc Ferrite Material Revenue Growth 2019-2024 (\$ Millions)
- Figure 42. APAC Nickel-Zinc Ferrite Material Sales Market Share by Region in 2023
- Figure 43. APAC Nickel-Zinc Ferrite Material Revenue Market Share by Regions in 2023
- Figure 44. APAC Nickel-Zinc Ferrite Material Sales Market Share by Type (2019-2024)
- Figure 45. APAC Nickel-Zinc Ferrite Material Sales Market Share by Application (2019-2024)
- Figure 46. China Nickel-Zinc Ferrite Material Revenue Growth 2019-2024 (\$ Millions)
- Figure 47. Japan Nickel-Zinc Ferrite Material Revenue Growth 2019-2024 (\$ Millions)
- Figure 48. South Korea Nickel-Zinc Ferrite Material Revenue Growth 2019-2024 (\$ Millions)
- Figure 49. Southeast Asia Nickel-Zinc Ferrite Material Revenue Growth 2019-2024 (\$ Millions)
- Figure 50. India Nickel-Zinc Ferrite Material Revenue Growth 2019-2024 (\$ Millions)
- Figure 51. Australia Nickel-Zinc Ferrite Material Revenue Growth 2019-2024 (\$ Millions)
- Figure 52. China Taiwan Nickel-Zinc Ferrite Material Revenue Growth 2019-2024 (\$ Millions)
- Figure 53. Europe Nickel-Zinc Ferrite Material Sales Market Share by Country in 2023
- Figure 54. Europe Nickel-Zinc Ferrite Material Revenue Market Share by Country in 2023



- Figure 55. Europe Nickel-Zinc Ferrite Material Sales Market Share by Type (2019-2024)
- Figure 56. Europe Nickel-Zinc Ferrite Material Sales Market Share by Application (2019-2024)
- Figure 57. Germany Nickel-Zinc Ferrite Material Revenue Growth 2019-2024 (\$ Millions)
- Figure 58. France Nickel-Zinc Ferrite Material Revenue Growth 2019-2024 (\$ Millions)
- Figure 59. UK Nickel-Zinc Ferrite Material Revenue Growth 2019-2024 (\$ Millions)
- Figure 60. Italy Nickel-Zinc Ferrite Material Revenue Growth 2019-2024 (\$ Millions)
- Figure 61. Russia Nickel-Zinc Ferrite Material Revenue Growth 2019-2024 (\$ Millions)
- Figure 62. Middle East & Africa Nickel-Zinc Ferrite Material Sales Market Share by Country in 2023
- Figure 63. Middle East & Africa Nickel-Zinc Ferrite Material Revenue Market Share by Country in 2023
- Figure 64. Middle East & Africa Nickel-Zinc Ferrite Material Sales Market Share by Type (2019-2024)
- Figure 65. Middle East & Africa Nickel-Zinc Ferrite Material Sales Market Share by Application (2019-2024)
- Figure 66. Egypt Nickel-Zinc Ferrite Material Revenue Growth 2019-2024 (\$ Millions)
- Figure 67. South Africa Nickel-Zinc Ferrite Material Revenue Growth 2019-2024 (\$ Millions)
- Figure 68. Israel Nickel-Zinc Ferrite Material Revenue Growth 2019-2024 (\$ Millions)
- Figure 69. Turkey Nickel-Zinc Ferrite Material Revenue Growth 2019-2024 (\$ Millions)
- Figure 70. GCC Country Nickel-Zinc Ferrite Material Revenue Growth 2019-2024 (\$ Millions)
- Figure 71. Manufacturing Cost Structure Analysis of Nickel-Zinc Ferrite Material in 2023
- Figure 72. Manufacturing Process Analysis of Nickel-Zinc Ferrite Material
- Figure 73. Industry Chain Structure of Nickel-Zinc Ferrite Material
- Figure 74. Channels of Distribution
- Figure 75. Global Nickel-Zinc Ferrite Material Sales Market Forecast by Region (2025-2030)
- Figure 76. Global Nickel-Zinc Ferrite Material Revenue Market Share Forecast by Region (2025-2030)
- Figure 77. Global Nickel-Zinc Ferrite Material Sales Market Share Forecast by Type (2025-2030)
- Figure 78. Global Nickel-Zinc Ferrite Material Revenue Market Share Forecast by Type (2025-2030)
- Figure 79. Global Nickel-Zinc Ferrite Material Sales Market Share Forecast by Application (2025-2030)
- Figure 80. Global Nickel-Zinc Ferrite Material Revenue Market Share Forecast by



Application (2025-2030)



I would like to order

Product name: Global Nickel-Zinc Ferrite Material Market Growth 2024-2030

Product link: https://marketpublishers.com/r/GAF26669747DEN.html

Price: US\$ 3,660.00 (Single User License / Electronic Delivery)

If you want to order Corporate License or Hard Copy, please, contact our Customer

Service:

info@marketpublishers.com

Payment

To pay by Credit Card (Visa, MasterCard, American Express, PayPal), please, click button on product page https://marketpublishers.com/r/GAF26669747DEN.html

To pay by Wire Transfer, please, fill in your contact details in the form below:

First name:	
Last name:	
Email:	
Company:	
Address:	
City:	
Zip code:	
Country:	
Tel:	
Fax:	
Your message:	
	**All fields are required
	Custumer signature

Please, note that by ordering from marketpublishers.com you are agreeing to our Terms & Conditions at https://marketpublishers.com/docs/terms.html

To place an order via fax simply print this form, fill in the information below and fax the completed form to +44 20 7900 3970