

Global Nickel Plated Plastic Market Growth 2023-2029

https://marketpublishers.com/r/G06838424FACEN.html

Date: March 2023

Pages: 112

Price: US\$ 3,660.00 (Single User License)

ID: G06838424FACEN

Abstracts

The report requires updating with new data and is sent in 48 hours after order is placed.

LPI (LP Information)' newest research report, the "Nickel Plated Plastic Industry Forecast" looks at past sales and reviews total world Nickel Plated Plastic sales in 2022, providing a comprehensive analysis by region and market sector of projected Nickel Plated Plastic sales for 2023 through 2029. With Nickel Plated Plastic sales broken down by region, market sector and sub-sector, this report provides a detailed analysis in US\$ millions of the world Nickel Plated Plastic industry.

This Insight Report provides a comprehensive analysis of the global Nickel Plated Plastic landscape and highlights key trends related to product segmentation, company formation, revenue, and market share, latest development, and M&A activity. This report also analyzes the strategies of leading global companies with a focus on Nickel Plated Plastic portfolios and capabilities, market entry strategies, market positions, and geographic footprints, to better understand these firms' unique position in an accelerating global Nickel Plated Plastic market.

This Insight Report evaluates the key market trends, drivers, and affecting factors shaping the global outlook for Nickel Plated Plastic and breaks down the forecast by type, by application, geography, and market size to highlight emerging pockets of opportunity. With a transparent methodology based on hundreds of bottom-up qualitative and quantitative market inputs, this study forecast offers a highly nuanced view of the current state and future trajectory in the global Nickel Plated Plastic.

The global Nickel Plated Plastic market size is projected to grow from US\$ million in 2022 to US\$ million in 2029; it is expected to grow at a CAGR of % from 2023 to 2029.

United States market for Nickel Plated Plastic is estimated to increase from US\$ million



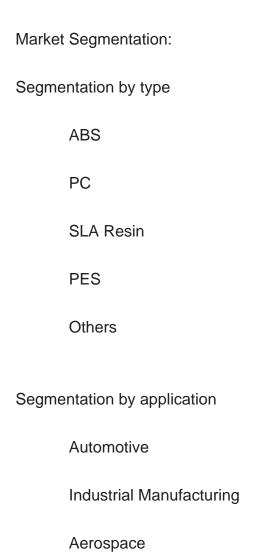
in 2022 to US\$ million by 2029, at a CAGR of % from 2023 through 2029.

China market for Nickel Plated Plastic is estimated to increase from US\$ million in 2022 to US\$ million by 2029, at a CAGR of % from 2023 through 2029.

Europe market for Nickel Plated Plastic is estimated to increase from US\$ million in 2022 to US\$ million by 2029, at a CAGR of % from 2023 through 2029.

Global key Nickel Plated Plastic players cover DoPont, Cybershield, Quality Plated Products, Atotech, SHARRETTS, ENS Technology, SAT Plating, P.O.P Plating On Plastic AB and Phillips Plating, etc. In terms of revenue, the global two largest companies occupied for a share nearly % in 2022.

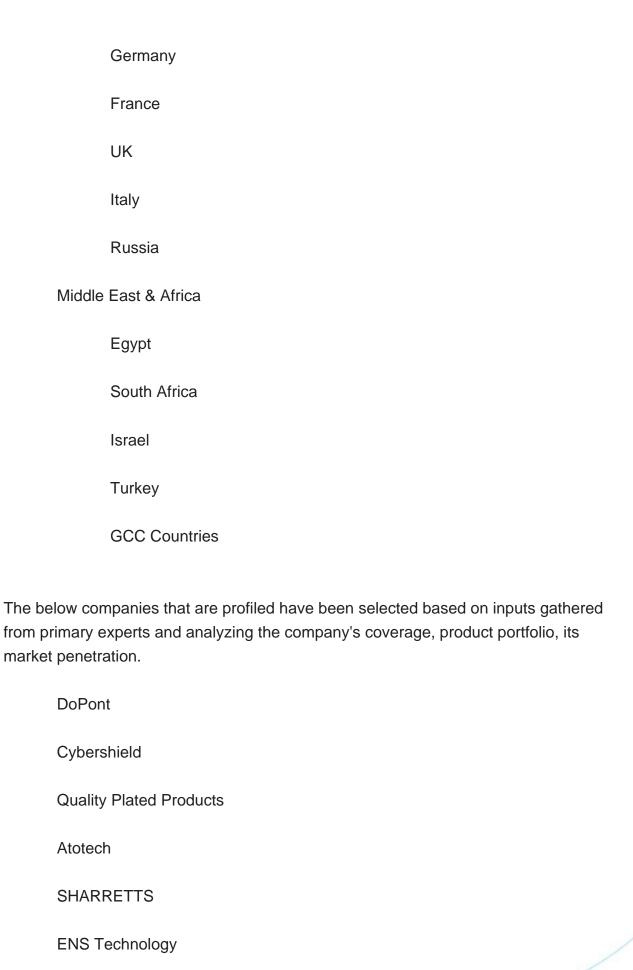
This report presents a comprehensive overview, market shares, and growth opportunities of Nickel Plated Plastic market by product type, application, key manufacturers and key regions and countries.



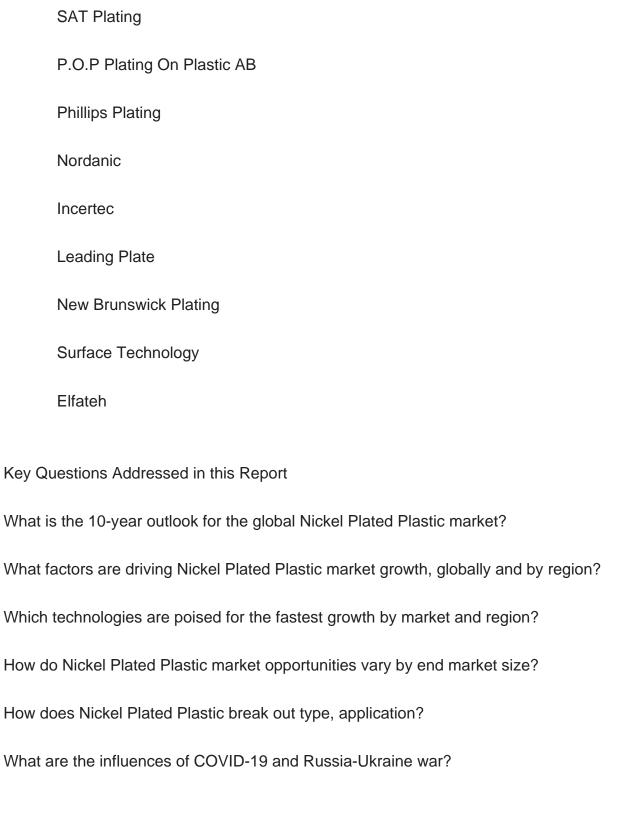


Electro	NICS
Clothin	g
Housel	nold Retails
Military	and Defense
Others	
This report also	o splits the market by region:
Americ	as
	United States
	Canada
	Mexico
	Brazil
APAC	
	China
	Japan
	Korea
	Southeast Asia
	India
	Australia











Contents

1 SCOPE OF THE REPORT

- 1.1 Market Introduction
- 1.2 Years Considered
- 1.3 Research Objectives
- 1.4 Market Research Methodology
- 1.5 Research Process and Data Source
- 1.6 Economic Indicators
- 1.7 Currency Considered
- 1.8 Market Estimation Caveats

2 EXECUTIVE SUMMARY

- 2.1 World Market Overview
- 2.1.1 Global Nickel Plated Plastic Annual Sales 2018-2029
- 2.1.2 World Current & Future Analysis for Nickel Plated Plastic by Geographic Region, 2018, 2022 & 2029
- 2.1.3 World Current & Future Analysis for Nickel Plated Plastic by Country/Region, 2018, 2022 & 2029
- 2.2 Nickel Plated Plastic Segment by Type
 - 2.2.1 ABS
 - 2.2.2 PC
 - 2.2.3 SLA Resin
 - 2.2.4 PES
 - 2.2.5 Others
- 2.3 Nickel Plated Plastic Sales by Type
 - 2.3.1 Global Nickel Plated Plastic Sales Market Share by Type (2018-2023)
 - 2.3.2 Global Nickel Plated Plastic Revenue and Market Share by Type (2018-2023)
 - 2.3.3 Global Nickel Plated Plastic Sale Price by Type (2018-2023)
- 2.4 Nickel Plated Plastic Segment by Application
 - 2.4.1 Automotive
 - 2.4.2 Industrial Manufacturing
 - 2.4.3 Aerospace
 - 2.4.4 Electronics
 - 2.4.5 Clothing
 - 2.4.6 Household Retails
 - 2.4.7 Military and Defense



- 2.4.8 Others
- 2.5 Nickel Plated Plastic Sales by Application
 - 2.5.1 Global Nickel Plated Plastic Sale Market Share by Application (2018-2023)
- 2.5.2 Global Nickel Plated Plastic Revenue and Market Share by Application (2018-2023)
 - 2.5.3 Global Nickel Plated Plastic Sale Price by Application (2018-2023)

3 GLOBAL NICKEL PLATED PLASTIC BY COMPANY

- 3.1 Global Nickel Plated Plastic Breakdown Data by Company
 - 3.1.1 Global Nickel Plated Plastic Annual Sales by Company (2018-2023)
 - 3.1.2 Global Nickel Plated Plastic Sales Market Share by Company (2018-2023)
- 3.2 Global Nickel Plated Plastic Annual Revenue by Company (2018-2023)
- 3.2.1 Global Nickel Plated Plastic Revenue by Company (2018-2023)
- 3.2.2 Global Nickel Plated Plastic Revenue Market Share by Company (2018-2023)
- 3.3 Global Nickel Plated Plastic Sale Price by Company
- 3.4 Key Manufacturers Nickel Plated Plastic Producing Area Distribution, Sales Area, Product Type
 - 3.4.1 Key Manufacturers Nickel Plated Plastic Product Location Distribution
 - 3.4.2 Players Nickel Plated Plastic Products Offered
- 3.5 Market Concentration Rate Analysis
 - 3.5.1 Competition Landscape Analysis
 - 3.5.2 Concentration Ratio (CR3, CR5 and CR10) & (2018-2023)
- 3.6 New Products and Potential Entrants
- 3.7 Mergers & Acquisitions, Expansion

4 WORLD HISTORIC REVIEW FOR NICKEL PLATED PLASTIC BY GEOGRAPHIC REGION

- 4.1 World Historic Nickel Plated Plastic Market Size by Geographic Region (2018-2023)
- 4.1.1 Global Nickel Plated Plastic Annual Sales by Geographic Region (2018-2023)
- 4.1.2 Global Nickel Plated Plastic Annual Revenue by Geographic Region (2018-2023)
- 4.2 World Historic Nickel Plated Plastic Market Size by Country/Region (2018-2023)
 - 4.2.1 Global Nickel Plated Plastic Annual Sales by Country/Region (2018-2023)
 - 4.2.2 Global Nickel Plated Plastic Annual Revenue by Country/Region (2018-2023)
- 4.3 Americas Nickel Plated Plastic Sales Growth
- 4.4 APAC Nickel Plated Plastic Sales Growth
- 4.5 Europe Nickel Plated Plastic Sales Growth
- 4.6 Middle East & Africa Nickel Plated Plastic Sales Growth



5 AMERICAS

- 5.1 Americas Nickel Plated Plastic Sales by Country
 - 5.1.1 Americas Nickel Plated Plastic Sales by Country (2018-2023)
 - 5.1.2 Americas Nickel Plated Plastic Revenue by Country (2018-2023)
- 5.2 Americas Nickel Plated Plastic Sales by Type
- 5.3 Americas Nickel Plated Plastic Sales by Application
- 5.4 United States
- 5.5 Canada
- 5.6 Mexico
- 5.7 Brazil

6 APAC

- 6.1 APAC Nickel Plated Plastic Sales by Region
 - 6.1.1 APAC Nickel Plated Plastic Sales by Region (2018-2023)
 - 6.1.2 APAC Nickel Plated Plastic Revenue by Region (2018-2023)
- 6.2 APAC Nickel Plated Plastic Sales by Type
- 6.3 APAC Nickel Plated Plastic Sales by Application
- 6.4 China
- 6.5 Japan
- 6.6 South Korea
- 6.7 Southeast Asia
- 6.8 India
- 6.9 Australia
- 6.10 China Taiwan

7 EUROPE

- 7.1 Europe Nickel Plated Plastic by Country
 - 7.1.1 Europe Nickel Plated Plastic Sales by Country (2018-2023)
 - 7.1.2 Europe Nickel Plated Plastic Revenue by Country (2018-2023)
- 7.2 Europe Nickel Plated Plastic Sales by Type
- 7.3 Europe Nickel Plated Plastic Sales by Application
- 7.4 Germany
- 7.5 France
- 7.6 UK
- 7.7 Italy



7.8 Russia

8 MIDDLE EAST & AFRICA

- 8.1 Middle East & Africa Nickel Plated Plastic by Country
 - 8.1.1 Middle East & Africa Nickel Plated Plastic Sales by Country (2018-2023)
 - 8.1.2 Middle East & Africa Nickel Plated Plastic Revenue by Country (2018-2023)
- 8.2 Middle East & Africa Nickel Plated Plastic Sales by Type
- 8.3 Middle East & Africa Nickel Plated Plastic Sales by Application
- 8.4 Egypt
- 8.5 South Africa
- 8.6 Israel
- 8.7 Turkey
- 8.8 GCC Countries

9 MARKET DRIVERS, CHALLENGES AND TRENDS

- 9.1 Market Drivers & Growth Opportunities
- 9.2 Market Challenges & Risks
- 9.3 Industry Trends

10 MANUFACTURING COST STRUCTURE ANALYSIS

- 10.1 Raw Material and Suppliers
- 10.2 Manufacturing Cost Structure Analysis of Nickel Plated Plastic
- 10.3 Manufacturing Process Analysis of Nickel Plated Plastic
- 10.4 Industry Chain Structure of Nickel Plated Plastic

11 MARKETING, DISTRIBUTORS AND CUSTOMER

- 11.1 Sales Channel
 - 11.1.1 Direct Channels
 - 11.1.2 Indirect Channels
- 11.2 Nickel Plated Plastic Distributors
- 11.3 Nickel Plated Plastic Customer

12 WORLD FORECAST REVIEW FOR NICKEL PLATED PLASTIC BY GEOGRAPHIC REGION



- 12.1 Global Nickel Plated Plastic Market Size Forecast by Region
 - 12.1.1 Global Nickel Plated Plastic Forecast by Region (2024-2029)
 - 12.1.2 Global Nickel Plated Plastic Annual Revenue Forecast by Region (2024-2029)
- 12.2 Americas Forecast by Country
- 12.3 APAC Forecast by Region
- 12.4 Europe Forecast by Country
- 12.5 Middle East & Africa Forecast by Country
- 12.6 Global Nickel Plated Plastic Forecast by Type
- 12.7 Global Nickel Plated Plastic Forecast by Application

13 KEY PLAYERS ANALYSIS

- 13.1 DoPont
 - 13.1.1 DoPont Company Information
 - 13.1.2 DoPont Nickel Plated Plastic Product Portfolios and Specifications
- 13.1.3 DoPont Nickel Plated Plastic Sales, Revenue, Price and Gross Margin (2018-2023)
 - 13.1.4 DoPont Main Business Overview
 - 13.1.5 DoPont Latest Developments
- 13.2 Cybershield
 - 13.2.1 Cybershield Company Information
 - 13.2.2 Cybershield Nickel Plated Plastic Product Portfolios and Specifications
- 13.2.3 Cybershield Nickel Plated Plastic Sales, Revenue, Price and Gross Margin (2018-2023)
 - 13.2.4 Cybershield Main Business Overview
 - 13.2.5 Cybershield Latest Developments
- 13.3 Quality Plated Products
 - 13.3.1 Quality Plated Products Company Information
- 13.3.2 Quality Plated Products Nickel Plated Plastic Product Portfolios and Specifications
- 13.3.3 Quality Plated Products Nickel Plated Plastic Sales, Revenue, Price and Gross Margin (2018-2023)
 - 13.3.4 Quality Plated Products Main Business Overview
 - 13.3.5 Quality Plated Products Latest Developments
- 13.4 Atotech
 - 13.4.1 Atotech Company Information
 - 13.4.2 Atotech Nickel Plated Plastic Product Portfolios and Specifications
- 13.4.3 Atotech Nickel Plated Plastic Sales, Revenue, Price and Gross Margin (2018-2023)



- 13.4.4 Atotech Main Business Overview
- 13.4.5 Atotech Latest Developments
- 13.5 SHARRETTS
- 13.5.1 SHARRETTS Company Information
- 13.5.2 SHARRETTS Nickel Plated Plastic Product Portfolios and Specifications
- 13.5.3 SHARRETTS Nickel Plated Plastic Sales, Revenue, Price and Gross Margin (2018-2023)
 - 13.5.4 SHARRETTS Main Business Overview
 - 13.5.5 SHARRETTS Latest Developments
- 13.6 ENS Technology
- 13.6.1 ENS Technology Company Information
- 13.6.2 ENS Technology Nickel Plated Plastic Product Portfolios and Specifications
- 13.6.3 ENS Technology Nickel Plated Plastic Sales, Revenue, Price and Gross Margin (2018-2023)
 - 13.6.4 ENS Technology Main Business Overview
 - 13.6.5 ENS Technology Latest Developments
- 13.7 SAT Plating
 - 13.7.1 SAT Plating Company Information
 - 13.7.2 SAT Plating Nickel Plated Plastic Product Portfolios and Specifications
- 13.7.3 SAT Plating Nickel Plated Plastic Sales, Revenue, Price and Gross Margin (2018-2023)
 - 13.7.4 SAT Plating Main Business Overview
 - 13.7.5 SAT Plating Latest Developments
- 13.8 P.O.P Plating On Plastic AB
 - 13.8.1 P.O.P Plating On Plastic AB Company Information
- 13.8.2 P.O.P Plating On Plastic AB Nickel Plated Plastic Product Portfolios and Specifications
- 13.8.3 P.O.P Plating On Plastic AB Nickel Plated Plastic Sales, Revenue, Price and Gross Margin (2018-2023)
 - 13.8.4 P.O.P Plating On Plastic AB Main Business Overview
 - 13.8.5 P.O.P Plating On Plastic AB Latest Developments
- 13.9 Phillips Plating
 - 13.9.1 Phillips Plating Company Information
 - 13.9.2 Phillips Plating Nickel Plated Plastic Product Portfolios and Specifications
- 13.9.3 Phillips Plating Nickel Plated Plastic Sales, Revenue, Price and Gross Margin (2018-2023)
 - 13.9.4 Phillips Plating Main Business Overview
 - 13.9.5 Phillips Plating Latest Developments
- 13.10 Nordanic



- 13.10.1 Nordanic Company Information
- 13.10.2 Nordanic Nickel Plated Plastic Product Portfolios and Specifications
- 13.10.3 Nordanic Nickel Plated Plastic Sales, Revenue, Price and Gross Margin (2018-2023)
 - 13.10.4 Nordanic Main Business Overview
 - 13.10.5 Nordanic Latest Developments
- 13.11 Incerted
 - 13.11.1 Incertec Company Information
 - 13.11.2 Incertec Nickel Plated Plastic Product Portfolios and Specifications
- 13.11.3 Incertec Nickel Plated Plastic Sales, Revenue, Price and Gross Margin (2018-2023)
 - 13.11.4 Incertec Main Business Overview
 - 13.11.5 Incertec Latest Developments
- 13.12 Leading Plate
 - 13.12.1 Leading Plate Company Information
 - 13.12.2 Leading Plate Nickel Plated Plastic Product Portfolios and Specifications
- 13.12.3 Leading Plate Nickel Plated Plastic Sales, Revenue, Price and Gross Margin (2018-2023)
 - 13.12.4 Leading Plate Main Business Overview
 - 13.12.5 Leading Plate Latest Developments
- 13.13 New Brunswick Plating
 - 13.13.1 New Brunswick Plating Company Information
- 13.13.2 New Brunswick Plating Nickel Plated Plastic Product Portfolios and Specifications
- 13.13.3 New Brunswick Plating Nickel Plated Plastic Sales, Revenue, Price and Gross Margin (2018-2023)
 - 13.13.4 New Brunswick Plating Main Business Overview
 - 13.13.5 New Brunswick Plating Latest Developments
- 13.14 Surface Technology
 - 13.14.1 Surface Technology Company Information
- 13.14.2 Surface Technology Nickel Plated Plastic Product Portfolios and Specifications
- 13.14.3 Surface Technology Nickel Plated Plastic Sales, Revenue, Price and Gross Margin (2018-2023)
 - 13.14.4 Surface Technology Main Business Overview
 - 13.14.5 Surface Technology Latest Developments
- 13.15 Elfateh
 - 13.15.1 Elfateh Company Information
- 13.15.2 Elfateh Nickel Plated Plastic Product Portfolios and Specifications
- 13.15.3 Elfateh Nickel Plated Plastic Sales, Revenue, Price and Gross Margin



(2018-2023)

13.15.4 Elfateh Main Business Overview

13.15.5 Elfateh Latest Developments

14 RESEARCH FINDINGS AND CONCLUSION



List Of Tables

LIST OF TABLES

- Table 1. Nickel Plated Plastic Annual Sales CAGR by Geographic Region (2018, 2022
- & 2029) & (\$ millions)
- Table 2. Nickel Plated Plastic Annual Sales CAGR by Country/Region (2018, 2022 &
- 2029) & (\$ millions)
- Table 3. Major Players of ABS
- Table 4. Major Players of PC
- Table 5. Major Players of SLA Resin
- Table 6. Major Players of PES
- Table 7. Major Players of Others
- Table 8. Global Nickel Plated Plastic Sales by Type (2018-2023) & (Kiloton)
- Table 9. Global Nickel Plated Plastic Sales Market Share by Type (2018-2023)
- Table 10. Global Nickel Plated Plastic Revenue by Type (2018-2023) & (\$ million)
- Table 11. Global Nickel Plated Plastic Revenue Market Share by Type (2018-2023)
- Table 12. Global Nickel Plated Plastic Sale Price by Type (2018-2023) & (US\$/Ton)
- Table 13. Global Nickel Plated Plastic Sales by Application (2018-2023) & (Kiloton)
- Table 14. Global Nickel Plated Plastic Sales Market Share by Application (2018-2023)
- Table 15. Global Nickel Plated Plastic Revenue by Application (2018-2023)
- Table 16. Global Nickel Plated Plastic Revenue Market Share by Application (2018-2023)
- Table 17. Global Nickel Plated Plastic Sale Price by Application (2018-2023) & (US\$/Ton)
- Table 18. Global Nickel Plated Plastic Sales by Company (2018-2023) & (Kiloton)
- Table 19. Global Nickel Plated Plastic Sales Market Share by Company (2018-2023)
- Table 20. Global Nickel Plated Plastic Revenue by Company (2018-2023) (\$ Millions)
- Table 21. Global Nickel Plated Plastic Revenue Market Share by Company (2018-2023)
- Table 22. Global Nickel Plated Plastic Sale Price by Company (2018-2023) & (US\$/Ton)
- Table 23. Key Manufacturers Nickel Plated Plastic Producing Area Distribution and Sales Area
- Table 24. Players Nickel Plated Plastic Products Offered
- Table 25. Nickel Plated Plastic Concentration Ratio (CR3, CR5 and CR10) & (2018-2023)
- Table 26. New Products and Potential Entrants
- Table 27. Mergers & Acquisitions, Expansion
- Table 28. Global Nickel Plated Plastic Sales by Geographic Region (2018-2023) & (Kiloton)



- Table 29. Global Nickel Plated Plastic Sales Market Share Geographic Region (2018-2023)
- Table 30. Global Nickel Plated Plastic Revenue by Geographic Region (2018-2023) & (\$ millions)
- Table 31. Global Nickel Plated Plastic Revenue Market Share by Geographic Region (2018-2023)
- Table 32. Global Nickel Plated Plastic Sales by Country/Region (2018-2023) & (Kiloton)
- Table 33. Global Nickel Plated Plastic Sales Market Share by Country/Region (2018-2023)
- Table 34. Global Nickel Plated Plastic Revenue by Country/Region (2018-2023) & (\$ millions)
- Table 35. Global Nickel Plated Plastic Revenue Market Share by Country/Region (2018-2023)
- Table 36. Americas Nickel Plated Plastic Sales by Country (2018-2023) & (Kiloton)
- Table 37. Americas Nickel Plated Plastic Sales Market Share by Country (2018-2023)
- Table 38. Americas Nickel Plated Plastic Revenue by Country (2018-2023) & (\$ Millions)
- Table 39. Americas Nickel Plated Plastic Revenue Market Share by Country (2018-2023)
- Table 40. Americas Nickel Plated Plastic Sales by Type (2018-2023) & (Kiloton)
- Table 41. Americas Nickel Plated Plastic Sales by Application (2018-2023) & (Kiloton)
- Table 42. APAC Nickel Plated Plastic Sales by Region (2018-2023) & (Kiloton)
- Table 43. APAC Nickel Plated Plastic Sales Market Share by Region (2018-2023)
- Table 44. APAC Nickel Plated Plastic Revenue by Region (2018-2023) & (\$ Millions)
- Table 45. APAC Nickel Plated Plastic Revenue Market Share by Region (2018-2023)
- Table 46. APAC Nickel Plated Plastic Sales by Type (2018-2023) & (Kiloton)
- Table 47. APAC Nickel Plated Plastic Sales by Application (2018-2023) & (Kiloton)
- Table 48. Europe Nickel Plated Plastic Sales by Country (2018-2023) & (Kiloton)
- Table 49. Europe Nickel Plated Plastic Sales Market Share by Country (2018-2023)
- Table 50. Europe Nickel Plated Plastic Revenue by Country (2018-2023) & (\$ Millions)
- Table 51. Europe Nickel Plated Plastic Revenue Market Share by Country (2018-2023)
- Table 52. Europe Nickel Plated Plastic Sales by Type (2018-2023) & (Kiloton)
- Table 53. Europe Nickel Plated Plastic Sales by Application (2018-2023) & (Kiloton)
- Table 54. Middle East & Africa Nickel Plated Plastic Sales by Country (2018-2023) & (Kiloton)
- Table 55. Middle East & Africa Nickel Plated Plastic Sales Market Share by Country (2018-2023)
- Table 56. Middle East & Africa Nickel Plated Plastic Revenue by Country (2018-2023) & (\$ Millions)



- Table 57. Middle East & Africa Nickel Plated Plastic Revenue Market Share by Country (2018-2023)
- Table 58. Middle East & Africa Nickel Plated Plastic Sales by Type (2018-2023) & (Kiloton)
- Table 59. Middle East & Africa Nickel Plated Plastic Sales by Application (2018-2023) & (Kiloton)
- Table 60. Key Market Drivers & Growth Opportunities of Nickel Plated Plastic
- Table 61. Key Market Challenges & Risks of Nickel Plated Plastic
- Table 62. Key Industry Trends of Nickel Plated Plastic
- Table 63. Nickel Plated Plastic Raw Material
- Table 64. Key Suppliers of Raw Materials
- Table 65. Nickel Plated Plastic Distributors List
- Table 66. Nickel Plated Plastic Customer List
- Table 67. Global Nickel Plated Plastic Sales Forecast by Region (2024-2029) & (Kiloton)
- Table 68. Global Nickel Plated Plastic Revenue Forecast by Region (2024-2029) & (\$ millions)
- Table 69. Americas Nickel Plated Plastic Sales Forecast by Country (2024-2029) & (Kiloton)
- Table 70. Americas Nickel Plated Plastic Revenue Forecast by Country (2024-2029) & (\$ millions)
- Table 71. APAC Nickel Plated Plastic Sales Forecast by Region (2024-2029) & (Kiloton)
- Table 72. APAC Nickel Plated Plastic Revenue Forecast by Region (2024-2029) & (\$ millions)
- Table 73. Europe Nickel Plated Plastic Sales Forecast by Country (2024-2029) & (Kiloton)
- Table 74. Europe Nickel Plated Plastic Revenue Forecast by Country (2024-2029) & (\$ millions)
- Table 75. Middle East & Africa Nickel Plated Plastic Sales Forecast by Country (2024-2029) & (Kiloton)
- Table 76. Middle East & Africa Nickel Plated Plastic Revenue Forecast by Country (2024-2029) & (\$ millions)
- Table 77. Global Nickel Plated Plastic Sales Forecast by Type (2024-2029) & (Kiloton)
- Table 78. Global Nickel Plated Plastic Revenue Forecast by Type (2024-2029) & (\$ Millions)
- Table 79. Global Nickel Plated Plastic Sales Forecast by Application (2024-2029) & (Kiloton)
- Table 80. Global Nickel Plated Plastic Revenue Forecast by Application (2024-2029) & (\$ Millions)



Table 81. DoPont Basic Information, Nickel Plated Plastic Manufacturing Base, Sales Area and Its Competitors

Table 82. DoPont Nickel Plated Plastic Product Portfolios and Specifications

Table 83. DoPont Nickel Plated Plastic Sales (Kiloton), Revenue (\$ Million), Price (US\$/Ton) and Gross Margin (2018-2023)

Table 84. DoPont Main Business

Table 85. DoPont Latest Developments

Table 86. Cybershield Basic Information, Nickel Plated Plastic Manufacturing Base,

Sales Area and Its Competitors

Table 87. Cybershield Nickel Plated Plastic Product Portfolios and Specifications

Table 88. Cybershield Nickel Plated Plastic Sales (Kiloton), Revenue (\$ Million), Price (US\$/Ton) and Gross Margin (2018-2023)

Table 89. Cybershield Main Business

Table 90. Cybershield Latest Developments

Table 91. Quality Plated Products Basic Information, Nickel Plated Plastic

Manufacturing Base, Sales Area and Its Competitors

Table 92. Quality Plated Products Nickel Plated Plastic Product Portfolios and Specifications

Table 93. Quality Plated Products Nickel Plated Plastic Sales (Kiloton), Revenue (\$

Million), Price (US\$/Ton) and Gross Margin (2018-2023)

Table 94. Quality Plated Products Main Business

Table 95. Quality Plated Products Latest Developments

Table 96. Atotech Basic Information, Nickel Plated Plastic Manufacturing Base, Sales Area and Its Competitors

Table 97. Atotech Nickel Plated Plastic Product Portfolios and Specifications

Table 98. Atotech Nickel Plated Plastic Sales (Kiloton), Revenue (\$ Million), Price (US\$/Ton) and Gross Margin (2018-2023)

Table 99. Atotech Main Business

Table 100. Atotech Latest Developments

Table 101. SHARRETTS Basic Information, Nickel Plated Plastic Manufacturing Base,

Sales Area and Its Competitors

Table 102. SHARRETTS Nickel Plated Plastic Product Portfolios and Specifications

Table 103. SHARRETTS Nickel Plated Plastic Sales (Kiloton), Revenue (\$ Million),

Price (US\$/Ton) and Gross Margin (2018-2023)

Table 104. SHARRETTS Main Business

Table 105. SHARRETTS Latest Developments

Table 106. ENS Technology Basic Information, Nickel Plated Plastic Manufacturing

Base, Sales Area and Its Competitors

Table 107. ENS Technology Nickel Plated Plastic Product Portfolios and Specifications



Table 108. ENS Technology Nickel Plated Plastic Sales (Kiloton), Revenue (\$ Million),

Price (US\$/Ton) and Gross Margin (2018-2023)

Table 109. ENS Technology Main Business

Table 110. ENS Technology Latest Developments

Table 111. SAT Plating Basic Information, Nickel Plated Plastic Manufacturing Base,

Sales Area and Its Competitors

Table 112. SAT Plating Nickel Plated Plastic Product Portfolios and Specifications

Table 113. SAT Plating Nickel Plated Plastic Sales (Kiloton), Revenue (\$ Million), Price

(US\$/Ton) and Gross Margin (2018-2023)

Table 114. SAT Plating Main Business

Table 115. SAT Plating Latest Developments

Table 116. P.O.P Plating On Plastic AB Basic Information, Nickel Plated Plastic

Manufacturing Base, Sales Area and Its Competitors

Table 117. P.O.P Plating On Plastic AB Nickel Plated Plastic Product Portfolios and Specifications

Table 118. P.O.P Plating On Plastic AB Nickel Plated Plastic Sales (Kiloton), Revenue

(\$ Million), Price (US\$/Ton) and Gross Margin (2018-2023)

Table 119. P.O.P Plating On Plastic AB Main Business

Table 120. P.O.P Plating On Plastic AB Latest Developments

Table 121. Phillips Plating Basic Information, Nickel Plated Plastic Manufacturing Base,

Sales Area and Its Competitors

Table 122. Phillips Plating Nickel Plated Plastic Product Portfolios and Specifications

Table 123. Phillips Plating Nickel Plated Plastic Sales (Kiloton), Revenue (\$ Million),

Price (US\$/Ton) and Gross Margin (2018-2023)

Table 124. Phillips Plating Main Business

Table 125. Phillips Plating Latest Developments

Table 126. Nordanic Basic Information, Nickel Plated Plastic Manufacturing Base, Sales

Area and Its Competitors

Table 127. Nordanic Nickel Plated Plastic Product Portfolios and Specifications

Table 128. Nordanic Nickel Plated Plastic Sales (Kiloton), Revenue (\$ Million), Price

(US\$/Ton) and Gross Margin (2018-2023)

Table 129. Nordanic Main Business

Table 130. Nordanic Latest Developments

Table 131. Incertec Basic Information, Nickel Plated Plastic Manufacturing Base, Sales

Area and Its Competitors

Table 132. Incertec Nickel Plated Plastic Product Portfolios and Specifications

Table 133. Incertec Nickel Plated Plastic Sales (Kiloton), Revenue (\$ Million), Price

(US\$/Ton) and Gross Margin (2018-2023)

Table 134. Incertec Main Business



Table 135. Incertec Latest Developments

Table 136. Leading Plate Basic Information, Nickel Plated Plastic Manufacturing Base,

Sales Area and Its Competitors

Table 137. Leading Plate Nickel Plated Plastic Product Portfolios and Specifications

Table 138. Leading Plate Nickel Plated Plastic Sales (Kiloton), Revenue (\$ Million),

Price (US\$/Ton) and Gross Margin (2018-2023)

Table 139. Leading Plate Main Business

Table 140. Leading Plate Latest Developments

Table 141. New Brunswick Plating Basic Information, Nickel Plated Plastic

Manufacturing Base, Sales Area and Its Competitors

Table 142. New Brunswick Plating Nickel Plated Plastic Product Portfolios and

Specifications

Table 143. New Brunswick Plating Nickel Plated Plastic Sales (Kiloton), Revenue (\$

Million), Price (US\$/Ton) and Gross Margin (2018-2023)

Table 144. New Brunswick Plating Main Business

Table 145. New Brunswick Plating Latest Developments

Table 146. Surface Technology Basic Information, Nickel Plated Plastic Manufacturing

Base, Sales Area and Its Competitors

Table 147. Surface Technology Nickel Plated Plastic Product Portfolios and

Specifications

Table 148. Surface Technology Nickel Plated Plastic Sales (Kiloton), Revenue (\$

Million), Price (US\$/Ton) and Gross Margin (2018-2023)

Table 149. Surface Technology Main Business

Table 150. Surface Technology Latest Developments

Table 151. Elfateh Basic Information, Nickel Plated Plastic Manufacturing Base, Sales

Area and Its Competitors

Table 152. Elfateh Nickel Plated Plastic Product Portfolios and Specifications

Table 153. Elfateh Nickel Plated Plastic Sales (Kiloton), Revenue (\$ Million), Price

(US\$/Ton) and Gross Margin (2018-2023)

Table 154. Elfateh Main Business

Table 155. Elfateh Latest Developments



List Of Figures

LIST OF FIGURES

- Figure 1. Picture of Nickel Plated Plastic
- Figure 2. Nickel Plated Plastic Report Years Considered
- Figure 3. Research Objectives
- Figure 4. Research Methodology
- Figure 5. Research Process and Data Source
- Figure 6. Global Nickel Plated Plastic Sales Growth Rate 2018-2029 (Kiloton)
- Figure 7. Global Nickel Plated Plastic Revenue Growth Rate 2018-2029 (\$ Millions)
- Figure 8. Nickel Plated Plastic Sales by Region (2018, 2022 & 2029) & (\$ Millions)
- Figure 9. Product Picture of ABS
- Figure 10. Product Picture of PC
- Figure 11. Product Picture of SLA Resin
- Figure 12. Product Picture of PES
- Figure 13. Product Picture of Others
- Figure 14. Global Nickel Plated Plastic Sales Market Share by Type in 2022
- Figure 15. Global Nickel Plated Plastic Revenue Market Share by Type (2018-2023)
- Figure 16. Nickel Plated Plastic Consumed in Automotive
- Figure 17. Global Nickel Plated Plastic Market: Automotive (2018-2023) & (Kiloton)
- Figure 18. Nickel Plated Plastic Consumed in Industrial Manufacturing
- Figure 19. Global Nickel Plated Plastic Market: Industrial Manufacturing (2018-2023) & (Kiloton)
- Figure 20. Nickel Plated Plastic Consumed in Aerospace
- Figure 21. Global Nickel Plated Plastic Market: Aerospace (2018-2023) & (Kiloton)
- Figure 22. Nickel Plated Plastic Consumed in Electronics
- Figure 23. Global Nickel Plated Plastic Market: Electronics (2018-2023) & (Kiloton)
- Figure 24. Nickel Plated Plastic Consumed in Clothing
- Figure 25. Global Nickel Plated Plastic Market: Clothing (2018-2023) & (Kiloton)
- Figure 26. Nickel Plated Plastic Consumed in Household Retails
- Figure 27. Global Nickel Plated Plastic Market: Household Retails (2018-2023) & (Kiloton)
- Figure 28. Nickel Plated Plastic Consumed in Military and Defense
- Figure 29. Global Nickel Plated Plastic Market: Military and Defense (2018-2023) & (Kiloton)
- Figure 30. Nickel Plated Plastic Consumed in Others
- Figure 31. Global Nickel Plated Plastic Market: Others (2018-2023) & (Kiloton)
- Figure 32. Global Nickel Plated Plastic Sales Market Share by Application (2022)



- Figure 33. Global Nickel Plated Plastic Revenue Market Share by Application in 2022
- Figure 34. Nickel Plated Plastic Sales Market by Company in 2022 (Kiloton)
- Figure 35. Global Nickel Plated Plastic Sales Market Share by Company in 2022
- Figure 36. Nickel Plated Plastic Revenue Market by Company in 2022 (\$ Million)
- Figure 37. Global Nickel Plated Plastic Revenue Market Share by Company in 2022
- Figure 38. Global Nickel Plated Plastic Sales Market Share by Geographic Region (2018-2023)
- Figure 39. Global Nickel Plated Plastic Revenue Market Share by Geographic Region in 2022
- Figure 40. Americas Nickel Plated Plastic Sales 2018-2023 (Kiloton)
- Figure 41. Americas Nickel Plated Plastic Revenue 2018-2023 (\$ Millions)
- Figure 42. APAC Nickel Plated Plastic Sales 2018-2023 (Kiloton)
- Figure 43. APAC Nickel Plated Plastic Revenue 2018-2023 (\$ Millions)
- Figure 44. Europe Nickel Plated Plastic Sales 2018-2023 (Kiloton)
- Figure 45. Europe Nickel Plated Plastic Revenue 2018-2023 (\$ Millions)
- Figure 46. Middle East & Africa Nickel Plated Plastic Sales 2018-2023 (Kiloton)
- Figure 47. Middle East & Africa Nickel Plated Plastic Revenue 2018-2023 (\$ Millions)
- Figure 48. Americas Nickel Plated Plastic Sales Market Share by Country in 2022
- Figure 49. Americas Nickel Plated Plastic Revenue Market Share by Country in 2022
- Figure 50. Americas Nickel Plated Plastic Sales Market Share by Type (2018-2023)
- Figure 51. Americas Nickel Plated Plastic Sales Market Share by Application (2018-2023)
- Figure 52. United States Nickel Plated Plastic Revenue Growth 2018-2023 (\$ Millions)
- Figure 53. Canada Nickel Plated Plastic Revenue Growth 2018-2023 (\$ Millions)
- Figure 54. Mexico Nickel Plated Plastic Revenue Growth 2018-2023 (\$ Millions)
- Figure 55. Brazil Nickel Plated Plastic Revenue Growth 2018-2023 (\$ Millions)
- Figure 56. APAC Nickel Plated Plastic Sales Market Share by Region in 2022
- Figure 57. APAC Nickel Plated Plastic Revenue Market Share by Regions in 2022
- Figure 58. APAC Nickel Plated Plastic Sales Market Share by Type (2018-2023)
- Figure 59. APAC Nickel Plated Plastic Sales Market Share by Application (2018-2023)
- Figure 60. China Nickel Plated Plastic Revenue Growth 2018-2023 (\$ Millions)
- Figure 61. Japan Nickel Plated Plastic Revenue Growth 2018-2023 (\$ Millions)
- Figure 62. South Korea Nickel Plated Plastic Revenue Growth 2018-2023 (\$ Millions)
- Figure 63. Southeast Asia Nickel Plated Plastic Revenue Growth 2018-2023 (\$ Millions)
- Figure 64. India Nickel Plated Plastic Revenue Growth 2018-2023 (\$ Millions)
- Figure 65. Australia Nickel Plated Plastic Revenue Growth 2018-2023 (\$ Millions)
- Figure 66. China Taiwan Nickel Plated Plastic Revenue Growth 2018-2023 (\$ Millions)
- Figure 67. Europe Nickel Plated Plastic Sales Market Share by Country in 2022
- Figure 68. Europe Nickel Plated Plastic Revenue Market Share by Country in 2022



- Figure 69. Europe Nickel Plated Plastic Sales Market Share by Type (2018-2023)
- Figure 70. Europe Nickel Plated Plastic Sales Market Share by Application (2018-2023)
- Figure 71. Germany Nickel Plated Plastic Revenue Growth 2018-2023 (\$ Millions)
- Figure 72. France Nickel Plated Plastic Revenue Growth 2018-2023 (\$ Millions)
- Figure 73. UK Nickel Plated Plastic Revenue Growth 2018-2023 (\$ Millions)
- Figure 74. Italy Nickel Plated Plastic Revenue Growth 2018-2023 (\$ Millions)
- Figure 75. Russia Nickel Plated Plastic Revenue Growth 2018-2023 (\$ Millions)
- Figure 76. Middle East & Africa Nickel Plated Plastic Sales Market Share by Country in 2022
- Figure 77. Middle East & Africa Nickel Plated Plastic Revenue Market Share by Country in 2022
- Figure 78. Middle East & Africa Nickel Plated Plastic Sales Market Share by Type (2018-2023)
- Figure 79. Middle East & Africa Nickel Plated Plastic Sales Market Share by Application (2018-2023)
- Figure 80. Egypt Nickel Plated Plastic Revenue Growth 2018-2023 (\$ Millions)
- Figure 81. South Africa Nickel Plated Plastic Revenue Growth 2018-2023 (\$ Millions)
- Figure 82. Israel Nickel Plated Plastic Revenue Growth 2018-2023 (\$ Millions)
- Figure 83. Turkey Nickel Plated Plastic Revenue Growth 2018-2023 (\$ Millions)
- Figure 84. GCC Country Nickel Plated Plastic Revenue Growth 2018-2023 (\$ Millions)
- Figure 85. Manufacturing Cost Structure Analysis of Nickel Plated Plastic in 2022
- Figure 86. Manufacturing Process Analysis of Nickel Plated Plastic
- Figure 87. Industry Chain Structure of Nickel Plated Plastic
- Figure 88. Channels of Distribution
- Figure 89. Global Nickel Plated Plastic Sales Market Forecast by Region (2024-2029)
- Figure 90. Global Nickel Plated Plastic Revenue Market Share Forecast by Region (2024-2029)
- Figure 91. Global Nickel Plated Plastic Sales Market Share Forecast by Type (2024-2029)
- Figure 92. Global Nickel Plated Plastic Revenue Market Share Forecast by Type (2024-2029)
- Figure 93. Global Nickel Plated Plastic Sales Market Share Forecast by Application (2024-2029)
- Figure 94. Global Nickel Plated Plastic Revenue Market Share Forecast by Application (2024-2029)



I would like to order

Product name: Global Nickel Plated Plastic Market Growth 2023-2029
Product link: https://marketpublishers.com/r/G06838424FACEN.html

Price: US\$ 3,660.00 (Single User License / Electronic Delivery)

If you want to order Corporate License or Hard Copy, please, contact our Customer

Service:

info@marketpublishers.com

Payment

To pay by Credit Card (Visa, MasterCard, American Express, PayPal), please, click button on product page https://marketpublishers.com/r/G06838424FACEN.html

To pay by Wire Transfer, please, fill in your contact details in the form below:

First name:	
Last name:	
Email:	
Company:	
Address:	
City:	
Zip code:	
Country:	
Tel:	
Fax:	
Your message:	
	**All fields are required
	Custumer signature

Please, note that by ordering from marketpublishers.com you are agreeing to our Terms & Conditions at https://marketpublishers.com/docs/terms.html

To place an order via fax simply print this form, fill in the information below and fax the completed form to +44 20 7900 3970