

Global Nickel Plated Copper Busbar Market Growth 2023-2029

https://marketpublishers.com/r/GBE0BCAF5655EN.html

Date: December 2023

Pages: 115

Price: US\$ 3,660.00 (Single User License)

ID: GBE0BCAF5655EN

Abstracts

The report requires updating with new data and is sent in 48 hours after order is placed.

According to our LPI (LP Information) latest study, the global Nickel Plated Copper Busbar market size was valued at US\$ million in 2022. With growing demand in downstream market, the Nickel Plated Copper Busbar is forecast to a readjusted size of US\$ million by 2029 with a CAGR of % during review period.

The research report highlights the growth potential of the global Nickel Plated Copper Busbar market. Nickel Plated Copper Busbar are expected to show stable growth in the future market. However, product differentiation, reducing costs, and supply chain optimization remain crucial for the widespread adoption of Nickel Plated Copper Busbar. Market players need to invest in research and development, forge strategic partnerships, and align their offerings with evolving consumer preferences to capitalize on the immense opportunities presented by the Nickel Plated Copper Busbar market.

Key Features:

The report on Nickel Plated Copper Busbar market reflects various aspects and provide valuable insights into the industry.

Market Size and Growth: The research report provide an overview of the current size and growth of the Nickel Plated Copper Busbar market. It may include historical data, market segmentation by Type (e.g., Thickness ? 0.1mm, Thickness ?0.1mm), and regional breakdowns.

Market Drivers and Challenges: The report can identify and analyse the factors driving



the growth of the Nickel Plated Copper Busbar market, such as government regulations, environmental concerns, technological advancements, and changing consumer preferences. It can also highlight the challenges faced by the industry, including infrastructure limitations, range anxiety, and high upfront costs.

Competitive Landscape: The research report provides analysis of the competitive landscape within the Nickel Plated Copper Busbar market. It includes profiles of key players, their market share, strategies, and product offerings. The report can also highlight emerging players and their potential impact on the market.

Technological Developments: The research report can delve into the latest technological developments in the Nickel Plated Copper Busbar industry. This include advancements in Nickel Plated Copper Busbar technology, Nickel Plated Copper Busbar new entrants, Nickel Plated Copper Busbar new investment, and other innovations that are shaping the future of Nickel Plated Copper Busbar.

Downstream Procumbent Preference: The report can shed light on customer procumbent behaviour and adoption trends in the Nickel Plated Copper Busbar market. It includes factors influencing customer 'purchasing decisions, preferences for Nickel Plated Copper Busbar product.

Government Policies and Incentives: The research report analyse the impact of government policies and incentives on the Nickel Plated Copper Busbar market. This may include an assessment of regulatory frameworks, subsidies, tax incentives, and other measures aimed at promoting Nickel Plated Copper Busbar market. The report also evaluates the effectiveness of these policies in driving market growth.

Environmental Impact and Sustainability: The research report assess the environmental impact and sustainability aspects of the Nickel Plated Copper Busbar market.

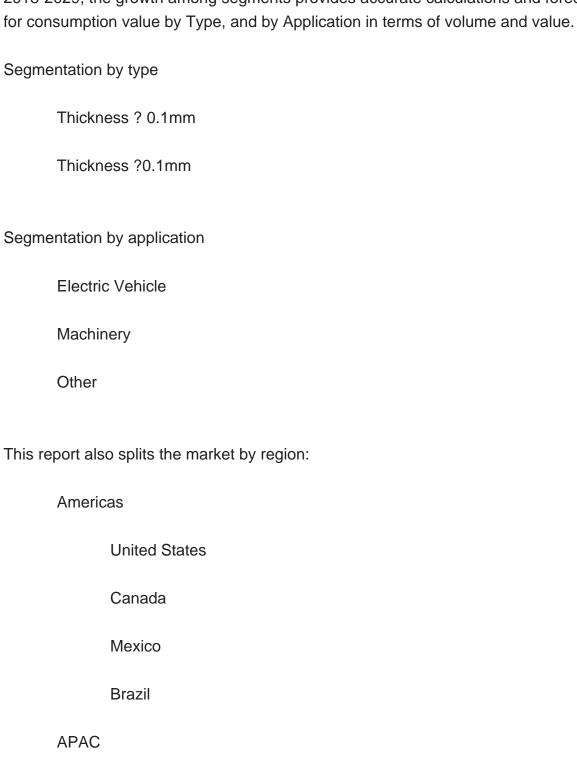
Market Forecasts and Future Outlook: Based on the analysis conducted, the research report provide market forecasts and outlook for the Nickel Plated Copper Busbar industry. This includes projections of market size, growth rates, regional trends, and predictions on technological advancements and policy developments.

Recommendations and Opportunities: The report conclude with recommendations for industry stakeholders, policymakers, and investors. It highlights potential opportunities for market players to capitalize on emerging trends, overcome challenges, and contribute to the growth and development of the Nickel Plated Copper Busbar market.



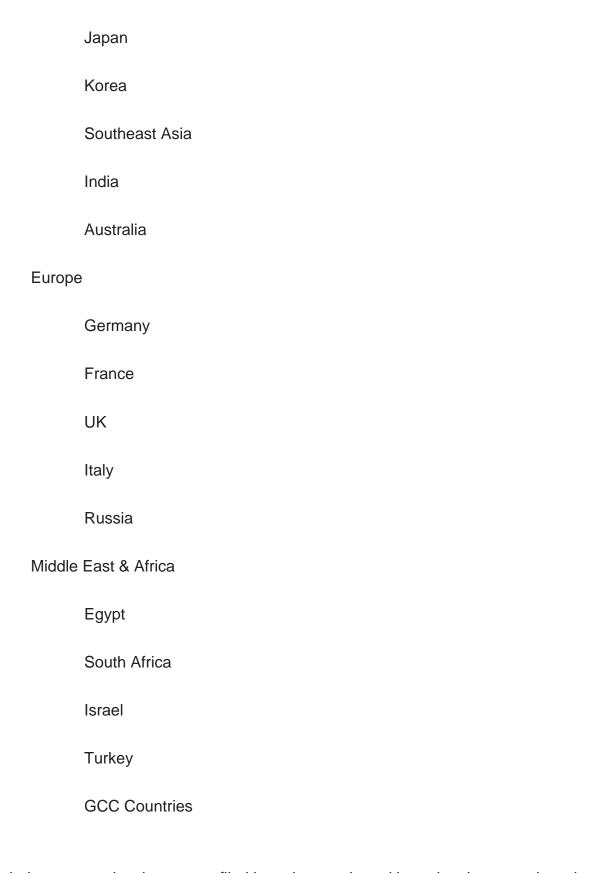
Market Segmentation:

Nickel Plated Copper Busbar market is split by Type and by Application. For the period 2018-2029, the growth among segments provides accurate calculations and forecasts for consumption value by Type, and by Application in terms of volume and value.



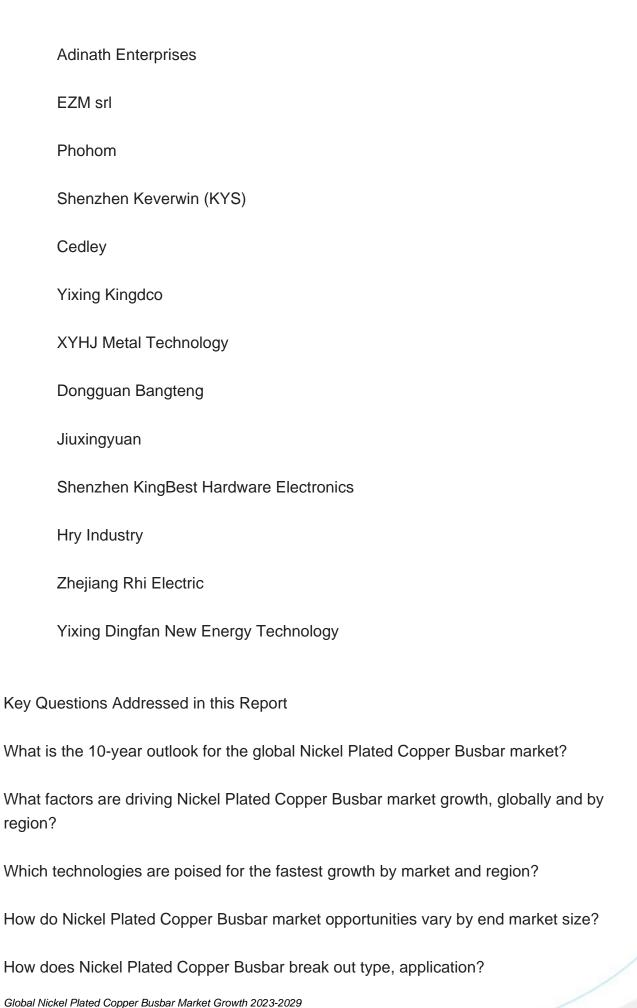
China





The below companies that are profiled have been selected based on inputs gathered from primary experts and analyzing the company's coverage, product portfolio, its market penetration.







Contents

1 SCOPE OF THE REPORT

- 1.1 Market Introduction
- 1.2 Years Considered
- 1.3 Research Objectives
- 1.4 Market Research Methodology
- 1.5 Research Process and Data Source
- 1.6 Economic Indicators
- 1.7 Currency Considered
- 1.8 Market Estimation Caveats

2 EXECUTIVE SUMMARY

- 2.1 World Market Overview
 - 2.1.1 Global Nickel Plated Copper Busbar Annual Sales 2018-2029
- 2.1.2 World Current & Future Analysis for Nickel Plated Copper Busbar by Geographic Region, 2018, 2022 & 2029
- 2.1.3 World Current & Future Analysis for Nickel Plated Copper Busbar by Country/Region, 2018, 2022 & 2029
- 2.2 Nickel Plated Copper Busbar Segment by Type
 - 2.2.1 Thickness ? 0.1mm
 - 2.2.2 Thickness ?0.1mm
- 2.3 Nickel Plated Copper Busbar Sales by Type
 - 2.3.1 Global Nickel Plated Copper Busbar Sales Market Share by Type (2018-2023)
- 2.3.2 Global Nickel Plated Copper Busbar Revenue and Market Share by Type (2018-2023)
- 2.3.3 Global Nickel Plated Copper Busbar Sale Price by Type (2018-2023)
- 2.4 Nickel Plated Copper Busbar Segment by Application
 - 2.4.1 Electric Vehicle
 - 2.4.2 Machinery
 - 2.4.3 Other
- 2.5 Nickel Plated Copper Busbar Sales by Application
- 2.5.1 Global Nickel Plated Copper Busbar Sale Market Share by Application (2018-2023)
- 2.5.2 Global Nickel Plated Copper Busbar Revenue and Market Share by Application (2018-2023)
- 2.5.3 Global Nickel Plated Copper Busbar Sale Price by Application (2018-2023)



3 GLOBAL NICKEL PLATED COPPER BUSBAR BY COMPANY

- 3.1 Global Nickel Plated Copper Busbar Breakdown Data by Company
 - 3.1.1 Global Nickel Plated Copper Busbar Annual Sales by Company (2018-2023)
- 3.1.2 Global Nickel Plated Copper Busbar Sales Market Share by Company (2018-2023)
- 3.2 Global Nickel Plated Copper Busbar Annual Revenue by Company (2018-2023)
 - 3.2.1 Global Nickel Plated Copper Busbar Revenue by Company (2018-2023)
- 3.2.2 Global Nickel Plated Copper Busbar Revenue Market Share by Company (2018-2023)
- 3.3 Global Nickel Plated Copper Busbar Sale Price by Company
- 3.4 Key Manufacturers Nickel Plated Copper Busbar Producing Area Distribution, Sales Area, Product Type
 - 3.4.1 Key Manufacturers Nickel Plated Copper Busbar Product Location Distribution
 - 3.4.2 Players Nickel Plated Copper Busbar Products Offered
- 3.5 Market Concentration Rate Analysis
 - 3.5.1 Competition Landscape Analysis
 - 3.5.2 Concentration Ratio (CR3, CR5 and CR10) & (2018-2023)
- 3.6 New Products and Potential Entrants
- 3.7 Mergers & Acquisitions, Expansion

4 WORLD HISTORIC REVIEW FOR NICKEL PLATED COPPER BUSBAR BY GEOGRAPHIC REGION

- 4.1 World Historic Nickel Plated Copper Busbar Market Size by Geographic Region (2018-2023)
- 4.1.1 Global Nickel Plated Copper Busbar Annual Sales by Geographic Region (2018-2023)
- 4.1.2 Global Nickel Plated Copper Busbar Annual Revenue by Geographic Region (2018-2023)
- 4.2 World Historic Nickel Plated Copper Busbar Market Size by Country/Region (2018-2023)
- 4.2.1 Global Nickel Plated Copper Busbar Annual Sales by Country/Region (2018-2023)
- 4.2.2 Global Nickel Plated Copper Busbar Annual Revenue by Country/Region (2018-2023)
- 4.3 Americas Nickel Plated Copper Busbar Sales Growth
- 4.4 APAC Nickel Plated Copper Busbar Sales Growth



- 4.5 Europe Nickel Plated Copper Busbar Sales Growth
- 4.6 Middle East & Africa Nickel Plated Copper Busbar Sales Growth

5 AMERICAS

- 5.1 Americas Nickel Plated Copper Busbar Sales by Country
 - 5.1.1 Americas Nickel Plated Copper Busbar Sales by Country (2018-2023)
- 5.1.2 Americas Nickel Plated Copper Busbar Revenue by Country (2018-2023)
- 5.2 Americas Nickel Plated Copper Busbar Sales by Type
- 5.3 Americas Nickel Plated Copper Busbar Sales by Application
- 5.4 United States
- 5.5 Canada
- 5.6 Mexico
- 5.7 Brazil

6 APAC

- 6.1 APAC Nickel Plated Copper Busbar Sales by Region
 - 6.1.1 APAC Nickel Plated Copper Busbar Sales by Region (2018-2023)
 - 6.1.2 APAC Nickel Plated Copper Busbar Revenue by Region (2018-2023)
- 6.2 APAC Nickel Plated Copper Busbar Sales by Type
- 6.3 APAC Nickel Plated Copper Busbar Sales by Application
- 6.4 China
- 6.5 Japan
- 6.6 South Korea
- 6.7 Southeast Asia
- 6.8 India
- 6.9 Australia
- 6.10 China Taiwan

7 EUROPE

- 7.1 Europe Nickel Plated Copper Busbar by Country
 - 7.1.1 Europe Nickel Plated Copper Busbar Sales by Country (2018-2023)
 - 7.1.2 Europe Nickel Plated Copper Busbar Revenue by Country (2018-2023)
- 7.2 Europe Nickel Plated Copper Busbar Sales by Type
- 7.3 Europe Nickel Plated Copper Busbar Sales by Application
- 7.4 Germany
- 7.5 France



- 7.6 UK
- 7.7 Italy
- 7.8 Russia

8 MIDDLE EAST & AFRICA

- 8.1 Middle East & Africa Nickel Plated Copper Busbar by Country
 - 8.1.1 Middle East & Africa Nickel Plated Copper Busbar Sales by Country (2018-2023)
- 8.1.2 Middle East & Africa Nickel Plated Copper Busbar Revenue by Country (2018-2023)
- 8.2 Middle East & Africa Nickel Plated Copper Busbar Sales by Type
- 8.3 Middle East & Africa Nickel Plated Copper Busbar Sales by Application
- 8.4 Egypt
- 8.5 South Africa
- 8.6 Israel
- 8.7 Turkey
- 8.8 GCC Countries

9 MARKET DRIVERS, CHALLENGES AND TRENDS

- 9.1 Market Drivers & Growth Opportunities
- 9.2 Market Challenges & Risks
- 9.3 Industry Trends

10 MANUFACTURING COST STRUCTURE ANALYSIS

- 10.1 Raw Material and Suppliers
- 10.2 Manufacturing Cost Structure Analysis of Nickel Plated Copper Busbar
- 10.3 Manufacturing Process Analysis of Nickel Plated Copper Busbar
- 10.4 Industry Chain Structure of Nickel Plated Copper Busbar

11 MARKETING, DISTRIBUTORS AND CUSTOMER

- 11.1 Sales Channel
 - 11.1.1 Direct Channels
 - 11.1.2 Indirect Channels
- 11.2 Nickel Plated Copper Busbar Distributors
- 11.3 Nickel Plated Copper Busbar Customer



12 WORLD FORECAST REVIEW FOR NICKEL PLATED COPPER BUSBAR BY GEOGRAPHIC REGION

- 12.1 Global Nickel Plated Copper Busbar Market Size Forecast by Region
- 12.1.1 Global Nickel Plated Copper Busbar Forecast by Region (2024-2029)
- 12.1.2 Global Nickel Plated Copper Busbar Annual Revenue Forecast by Region (2024-2029)
- 12.2 Americas Forecast by Country
- 12.3 APAC Forecast by Region
- 12.4 Europe Forecast by Country
- 12.5 Middle East & Africa Forecast by Country
- 12.6 Global Nickel Plated Copper Busbar Forecast by Type
- 12.7 Global Nickel Plated Copper Busbar Forecast by Application

13 KEY PLAYERS ANALYSIS

- 13.1 Adinath Enterprises
 - 13.1.1 Adinath Enterprises Company Information
- 13.1.2 Adinath Enterprises Nickel Plated Copper Busbar Product Portfolios and Specifications
- 13.1.3 Adinath Enterprises Nickel Plated Copper Busbar Sales, Revenue, Price and Gross Margin (2018-2023)
 - 13.1.4 Adinath Enterprises Main Business Overview
 - 13.1.5 Adinath Enterprises Latest Developments
- 13.2 EZM srl
 - 13.2.1 EZM srl Company Information
 - 13.2.2 EZM srl Nickel Plated Copper Busbar Product Portfolios and Specifications
- 13.2.3 EZM srl Nickel Plated Copper Busbar Sales, Revenue, Price and Gross Margin (2018-2023)
 - 13.2.4 EZM srl Main Business Overview
 - 13.2.5 EZM srl Latest Developments
- 13.3 Phohom
 - 13.3.1 Phohom Company Information
 - 13.3.2 Phohom Nickel Plated Copper Busbar Product Portfolios and Specifications
- 13.3.3 Phohom Nickel Plated Copper Busbar Sales, Revenue, Price and Gross Margin (2018-2023)
 - 13.3.4 Phohom Main Business Overview
 - 13.3.5 Phohom Latest Developments
- 13.4 Shenzhen Keverwin (KYS)



- 13.4.1 Shenzhen Keverwin (KYS) Company Information
- 13.4.2 Shenzhen Keverwin (KYS) Nickel Plated Copper Busbar Product Portfolios and Specifications
- 13.4.3 Shenzhen Keverwin (KYS) Nickel Plated Copper Busbar Sales, Revenue, Price and Gross Margin (2018-2023)
 - 13.4.4 Shenzhen Keverwin (KYS) Main Business Overview
 - 13.4.5 Shenzhen Keverwin (KYS) Latest Developments
- 13.5 Cedley
 - 13.5.1 Cedley Company Information
 - 13.5.2 Cedley Nickel Plated Copper Busbar Product Portfolios and Specifications
- 13.5.3 Cedley Nickel Plated Copper Busbar Sales, Revenue, Price and Gross Margin (2018-2023)
 - 13.5.4 Cedley Main Business Overview
 - 13.5.5 Cedley Latest Developments
- 13.6 Yixing Kingdco
 - 13.6.1 Yixing Kingdco Company Information
- 13.6.2 Yixing Kingdco Nickel Plated Copper Busbar Product Portfolios and Specifications
- 13.6.3 Yixing Kingdco Nickel Plated Copper Busbar Sales, Revenue, Price and Gross Margin (2018-2023)
 - 13.6.4 Yixing Kingdco Main Business Overview
 - 13.6.5 Yixing Kingdco Latest Developments
- 13.7 XYHJ Metal Technology
 - 13.7.1 XYHJ Metal Technology Company Information
- 13.7.2 XYHJ Metal Technology Nickel Plated Copper Busbar Product Portfolios and Specifications
- 13.7.3 XYHJ Metal Technology Nickel Plated Copper Busbar Sales, Revenue, Price and Gross Margin (2018-2023)
 - 13.7.4 XYHJ Metal Technology Main Business Overview
 - 13.7.5 XYHJ Metal Technology Latest Developments
- 13.8 Dongguan Bangteng
 - 13.8.1 Dongguan Bangteng Company Information
- 13.8.2 Dongguan Bangteng Nickel Plated Copper Busbar Product Portfolios and Specifications
- 13.8.3 Dongguan Bangteng Nickel Plated Copper Busbar Sales, Revenue, Price and Gross Margin (2018-2023)
 - 13.8.4 Dongguan Bangteng Main Business Overview
 - 13.8.5 Dongguan Bangteng Latest Developments
- 13.9 Jiuxingyuan



- 13.9.1 Jiuxingyuan Company Information
- 13.9.2 Jiuxingyuan Nickel Plated Copper Busbar Product Portfolios and Specifications
- 13.9.3 Jiuxingyuan Nickel Plated Copper Busbar Sales, Revenue, Price and Gross Margin (2018-2023)
 - 13.9.4 Jiuxingyuan Main Business Overview
 - 13.9.5 Jiuxingyuan Latest Developments
- 13.10 Shenzhen KingBest Hardware Electronics
 - 13.10.1 Shenzhen KingBest Hardware Electronics Company Information
- 13.10.2 Shenzhen KingBest Hardware Electronics Nickel Plated Copper Busbar Product Portfolios and Specifications
- 13.10.3 Shenzhen KingBest Hardware Electronics Nickel Plated Copper Busbar Sales, Revenue, Price and Gross Margin (2018-2023)
 - 13.10.4 Shenzhen KingBest Hardware Electronics Main Business Overview
 - 13.10.5 Shenzhen KingBest Hardware Electronics Latest Developments
- 13.11 Hry Industry
 - 13.11.1 Hry Industry Company Information
- 13.11.2 Hry Industry Nickel Plated Copper Busbar Product Portfolios and Specifications
- 13.11.3 Hry Industry Nickel Plated Copper Busbar Sales, Revenue, Price and Gross Margin (2018-2023)
 - 13.11.4 Hry Industry Main Business Overview
 - 13.11.5 Hry Industry Latest Developments
- 13.12 Zhejiang Rhi Electric
 - 13.12.1 Zhejiang Rhi Electric Company Information
- 13.12.2 Zhejiang Rhi Electric Nickel Plated Copper Busbar Product Portfolios and Specifications
- 13.12.3 Zhejiang Rhi Electric Nickel Plated Copper Busbar Sales, Revenue, Price and Gross Margin (2018-2023)
 - 13.12.4 Zhejiang Rhi Electric Main Business Overview
 - 13.12.5 Zhejiang Rhi Electric Latest Developments
- 13.13 Yixing Dingfan New Energy Technology
 - 13.13.1 Yixing Dingfan New Energy Technology Company Information
- 13.13.2 Yixing Dingfan New Energy Technology Nickel Plated Copper Busbar Product Portfolios and Specifications
- 13.13.3 Yixing Dingfan New Energy Technology Nickel Plated Copper Busbar Sales, Revenue, Price and Gross Margin (2018-2023)
 - 13.13.4 Yixing Dingfan New Energy Technology Main Business Overview
 - 13.13.5 Yixing Dingfan New Energy Technology Latest Developments



14 RESEARCH FINDINGS AND CONCLUSION



List Of Tables

LIST OF TABLES

- Table 1. Nickel Plated Copper Busbar Annual Sales CAGR by Geographic Region (2018, 2022 & 2029) & (\$ millions)
- Table 2. Nickel Plated Copper Busbar Annual Sales CAGR by Country/Region (2018, 2022 & 2029) & (\$ millions)
- Table 3. Major Players of Thickness? 0.1mm
- Table 4. Major Players of Thickness ?0.1mm
- Table 5. Global Nickel Plated Copper Busbar Sales by Type (2018-2023) & (K Units)
- Table 6. Global Nickel Plated Copper Busbar Sales Market Share by Type (2018-2023)
- Table 7. Global Nickel Plated Copper Busbar Revenue by Type (2018-2023) & (\$ million)
- Table 8. Global Nickel Plated Copper Busbar Revenue Market Share by Type (2018-2023)
- Table 9. Global Nickel Plated Copper Busbar Sale Price by Type (2018-2023) & (US\$/Unit)
- Table 10. Global Nickel Plated Copper Busbar Sales by Application (2018-2023) & (K Units)
- Table 11. Global Nickel Plated Copper Busbar Sales Market Share by Application (2018-2023)
- Table 12. Global Nickel Plated Copper Busbar Revenue by Application (2018-2023)
- Table 13. Global Nickel Plated Copper Busbar Revenue Market Share by Application (2018-2023)
- Table 14. Global Nickel Plated Copper Busbar Sale Price by Application (2018-2023) & (US\$/Unit)
- Table 15. Global Nickel Plated Copper Busbar Sales by Company (2018-2023) & (K Units)
- Table 16. Global Nickel Plated Copper Busbar Sales Market Share by Company (2018-2023)
- Table 17. Global Nickel Plated Copper Busbar Revenue by Company (2018-2023) (\$ Millions)
- Table 18. Global Nickel Plated Copper Busbar Revenue Market Share by Company (2018-2023)
- Table 19. Global Nickel Plated Copper Busbar Sale Price by Company (2018-2023) & (US\$/Unit)
- Table 20. Key Manufacturers Nickel Plated Copper Busbar Producing Area Distribution and Sales Area



- Table 21. Players Nickel Plated Copper Busbar Products Offered
- Table 22. Nickel Plated Copper Busbar Concentration Ratio (CR3, CR5 and CR10) & (2018-2023)
- Table 23. New Products and Potential Entrants
- Table 24. Mergers & Acquisitions, Expansion
- Table 25. Global Nickel Plated Copper Busbar Sales by Geographic Region (2018-2023) & (K Units)
- Table 26. Global Nickel Plated Copper Busbar Sales Market Share Geographic Region (2018-2023)
- Table 27. Global Nickel Plated Copper Busbar Revenue by Geographic Region (2018-2023) & (\$ millions)
- Table 28. Global Nickel Plated Copper Busbar Revenue Market Share by Geographic Region (2018-2023)
- Table 29. Global Nickel Plated Copper Busbar Sales by Country/Region (2018-2023) & (K Units)
- Table 30. Global Nickel Plated Copper Busbar Sales Market Share by Country/Region (2018-2023)
- Table 31. Global Nickel Plated Copper Busbar Revenue by Country/Region (2018-2023) & (\$ millions)
- Table 32. Global Nickel Plated Copper Busbar Revenue Market Share by Country/Region (2018-2023)
- Table 33. Americas Nickel Plated Copper Busbar Sales by Country (2018-2023) & (K Units)
- Table 34. Americas Nickel Plated Copper Busbar Sales Market Share by Country (2018-2023)
- Table 35. Americas Nickel Plated Copper Busbar Revenue by Country (2018-2023) & (\$ Millions)
- Table 36. Americas Nickel Plated Copper Busbar Revenue Market Share by Country (2018-2023)
- Table 37. Americas Nickel Plated Copper Busbar Sales by Type (2018-2023) & (K Units)
- Table 38. Americas Nickel Plated Copper Busbar Sales by Application (2018-2023) & (K Units)
- Table 39. APAC Nickel Plated Copper Busbar Sales by Region (2018-2023) & (K Units)
- Table 40. APAC Nickel Plated Copper Busbar Sales Market Share by Region (2018-2023)
- Table 41. APAC Nickel Plated Copper Busbar Revenue by Region (2018-2023) & (\$ Millions)
- Table 42. APAC Nickel Plated Copper Busbar Revenue Market Share by Region



(2018-2023)

Table 43. APAC Nickel Plated Copper Busbar Sales by Type (2018-2023) & (K Units)

Table 44. APAC Nickel Plated Copper Busbar Sales by Application (2018-2023) & (K Units)

Table 45. Europe Nickel Plated Copper Busbar Sales by Country (2018-2023) & (K Units)

Table 46. Europe Nickel Plated Copper Busbar Sales Market Share by Country (2018-2023)

Table 47. Europe Nickel Plated Copper Busbar Revenue by Country (2018-2023) & (\$ Millions)

Table 48. Europe Nickel Plated Copper Busbar Revenue Market Share by Country (2018-2023)

Table 49. Europe Nickel Plated Copper Busbar Sales by Type (2018-2023) & (K Units)

Table 50. Europe Nickel Plated Copper Busbar Sales by Application (2018-2023) & (K Units)

Table 51. Middle East & Africa Nickel Plated Copper Busbar Sales by Country (2018-2023) & (K Units)

Table 52. Middle East & Africa Nickel Plated Copper Busbar Sales Market Share by Country (2018-2023)

Table 53. Middle East & Africa Nickel Plated Copper Busbar Revenue by Country (2018-2023) & (\$ Millions)

Table 54. Middle East & Africa Nickel Plated Copper Busbar Revenue Market Share by Country (2018-2023)

Table 55. Middle East & Africa Nickel Plated Copper Busbar Sales by Type (2018-2023) & (K Units)

Table 56. Middle East & Africa Nickel Plated Copper Busbar Sales by Application (2018-2023) & (K Units)

Table 57. Key Market Drivers & Growth Opportunities of Nickel Plated Copper Busbar

Table 58. Key Market Challenges & Risks of Nickel Plated Copper Busbar

Table 59. Key Industry Trends of Nickel Plated Copper Busbar

Table 60. Nickel Plated Copper Busbar Raw Material

Table 61. Key Suppliers of Raw Materials

Table 62. Nickel Plated Copper Busbar Distributors List

Table 63. Nickel Plated Copper Busbar Customer List

Table 64. Global Nickel Plated Copper Busbar Sales Forecast by Region (2024-2029) & (K Units)

Table 65. Global Nickel Plated Copper Busbar Revenue Forecast by Region (2024-2029) & (\$ millions)

Table 66. Americas Nickel Plated Copper Busbar Sales Forecast by Country



(2024-2029) & (K Units)

Table 67. Americas Nickel Plated Copper Busbar Revenue Forecast by Country (2024-2029) & (\$ millions)

Table 68. APAC Nickel Plated Copper Busbar Sales Forecast by Region (2024-2029) & (K Units)

Table 69. APAC Nickel Plated Copper Busbar Revenue Forecast by Region (2024-2029) & (\$ millions)

Table 70. Europe Nickel Plated Copper Busbar Sales Forecast by Country (2024-2029) & (K Units)

Table 71. Europe Nickel Plated Copper Busbar Revenue Forecast by Country (2024-2029) & (\$ millions)

Table 72. Middle East & Africa Nickel Plated Copper Busbar Sales Forecast by Country (2024-2029) & (K Units)

Table 73. Middle East & Africa Nickel Plated Copper Busbar Revenue Forecast by Country (2024-2029) & (\$ millions)

Table 74. Global Nickel Plated Copper Busbar Sales Forecast by Type (2024-2029) & (K Units)

Table 75. Global Nickel Plated Copper Busbar Revenue Forecast by Type (2024-2029) & (\$ Millions)

Table 76. Global Nickel Plated Copper Busbar Sales Forecast by Application (2024-2029) & (K Units)

Table 77. Global Nickel Plated Copper Busbar Revenue Forecast by Application (2024-2029) & (\$ Millions)

Table 78. Adinath Enterprises Basic Information, Nickel Plated Copper Busbar Manufacturing Base, Sales Area and Its Competitors

Table 79. Adinath Enterprises Nickel Plated Copper Busbar Product Portfolios and Specifications

Table 80. Adinath Enterprises Nickel Plated Copper Busbar Sales (K Units), Revenue (\$ Million), Price (US\$/Unit) and Gross Margin (2018-2023)

Table 81. Adinath Enterprises Main Business

Table 82. Adinath Enterprises Latest Developments

Table 83. EZM srl Basic Information, Nickel Plated Copper Busbar Manufacturing Base, Sales Area and Its Competitors

Table 84. EZM srl Nickel Plated Copper Busbar Product Portfolios and Specifications

Table 85. EZM srl Nickel Plated Copper Busbar Sales (K Units), Revenue (\$ Million),

Price (US\$/Unit) and Gross Margin (2018-2023)

Table 86. EZM srl Main Business

Table 87. EZM srl Latest Developments

Table 88. Phohom Basic Information, Nickel Plated Copper Busbar Manufacturing



Base, Sales Area and Its Competitors

Table 89. Phohom Nickel Plated Copper Busbar Product Portfolios and Specifications

Table 90. Phohom Nickel Plated Copper Busbar Sales (K Units), Revenue (\$ Million),

Price (US\$/Unit) and Gross Margin (2018-2023)

Table 91. Phohom Main Business

Table 92. Phohom Latest Developments

Table 93. Shenzhen Keverwin (KYS) Basic Information, Nickel Plated Copper Busbar

Manufacturing Base, Sales Area and Its Competitors

Table 94. Shenzhen Keverwin (KYS) Nickel Plated Copper Busbar Product Portfolios and Specifications

Table 95. Shenzhen Keverwin (KYS) Nickel Plated Copper Busbar Sales (K Units),

Revenue (\$ Million), Price (US\$/Unit) and Gross Margin (2018-2023)

Table 96. Shenzhen Keverwin (KYS) Main Business

Table 97. Shenzhen Keverwin (KYS) Latest Developments

Table 98. Cedley Basic Information, Nickel Plated Copper Busbar Manufacturing Base,

Sales Area and Its Competitors

Table 99. Cedley Nickel Plated Copper Busbar Product Portfolios and Specifications

Table 100. Cedley Nickel Plated Copper Busbar Sales (K Units), Revenue (\$ Million),

Price (US\$/Unit) and Gross Margin (2018-2023)

Table 101. Cedley Main Business

Table 102. Cedley Latest Developments

Table 103. Yixing Kingdco Basic Information, Nickel Plated Copper Busbar

Manufacturing Base, Sales Area and Its Competitors

Table 104. Yixing Kingdco Nickel Plated Copper Busbar Product Portfolios and

Specifications

Table 105. Yixing Kingdco Nickel Plated Copper Busbar Sales (K Units), Revenue (\$

Million), Price (US\$/Unit) and Gross Margin (2018-2023)

Table 106. Yixing Kingdco Main Business

Table 107. Yixing Kingdco Latest Developments

Table 108. XYHJ Metal Technology Basic Information, Nickel Plated Copper Busbar

Manufacturing Base, Sales Area and Its Competitors

Table 109. XYHJ Metal Technology Nickel Plated Copper Busbar Product Portfolios and

Specifications

Table 110. XYHJ Metal Technology Nickel Plated Copper Busbar Sales (K Units),

Revenue (\$ Million), Price (US\$/Unit) and Gross Margin (2018-2023)

Table 111. XYHJ Metal Technology Main Business

Table 112. XYHJ Metal Technology Latest Developments

Table 113. Dongguan Bangteng Basic Information, Nickel Plated Copper Busbar

Manufacturing Base, Sales Area and Its Competitors



Table 114. Dongguan Bangteng Nickel Plated Copper Busbar Product Portfolios and Specifications

Table 115. Dongguan Bangteng Nickel Plated Copper Busbar Sales (K Units), Revenue (\$ Million), Price (US\$/Unit) and Gross Margin (2018-2023)

Table 116. Dongguan Bangteng Main Business

Table 117. Dongguan Bangteng Latest Developments

Table 118. Jiuxingyuan Basic Information, Nickel Plated Copper Busbar Manufacturing Base, Sales Area and Its Competitors

Table 119. Jiuxingyuan Nickel Plated Copper Busbar Product Portfolios and Specifications

Table 120. Jiuxingyuan Nickel Plated Copper Busbar Sales (K Units), Revenue (\$ Million), Price (US\$/Unit) and Gross Margin (2018-2023)

Table 121. Jiuxingyuan Main Business

Table 122. Jiuxingyuan Latest Developments

Table 123. Shenzhen KingBest Hardware Electronics Basic Information, Nickel Plated Copper Busbar Manufacturing Base, Sales Area and Its Competitors

Table 124. Shenzhen KingBest Hardware Electronics Nickel Plated Copper Busbar Product Portfolios and Specifications

Table 125. Shenzhen KingBest Hardware Electronics Nickel Plated Copper Busbar

Sales (K Units), Revenue (\$ Million), Price (US\$/Unit) and Gross Margin (2018-2023)

Table 126. Shenzhen KingBest Hardware Electronics Main Business

Table 127. Shenzhen KingBest Hardware Electronics Latest Developments

Table 128. Hry Industry Basic Information, Nickel Plated Copper Busbar Manufacturing Base, Sales Area and Its Competitors

Table 129. Hry Industry Nickel Plated Copper Busbar Product Portfolios and Specifications

Table 130. Hry Industry Nickel Plated Copper Busbar Sales (K Units), Revenue (\$ Million), Price (US\$/Unit) and Gross Margin (2018-2023)

Table 131. Hry Industry Main Business

Table 132. Hry Industry Latest Developments

Table 133. Zhejiang Rhi Electric Basic Information, Nickel Plated Copper Busbar Manufacturing Base, Sales Area and Its Competitors

Table 134. Zhejiang Rhi Electric Nickel Plated Copper Busbar Product Portfolios and Specifications

Table 135. Zhejiang Rhi Electric Nickel Plated Copper Busbar Sales (K Units), Revenue (\$ Million), Price (US\$/Unit) and Gross Margin (2018-2023)

Table 136. Zhejiang Rhi Electric Main Business

Table 137. Zhejiang Rhi Electric Latest Developments

Table 138. Yixing Dingfan New Energy Technology Basic Information, Nickel Plated



Copper Busbar Manufacturing Base, Sales Area and Its Competitors
Table 139. Yixing Dingfan New Energy Technology Nickel Plated Copper Busbar
Product Portfolios and Specifications

Table 140. Yixing Dingfan New Energy Technology Nickel Plated Copper Busbar Sales (K Units), Revenue (\$ Million), Price (US\$/Unit) and Gross Margin (2018-2023)

Table 141. Yixing Dingfan New Energy Technology Main Business

Table 142. Yixing Dingfan New Energy Technology Latest Developments



List Of Figures

LIST OF FIGURES

- Figure 1. Picture of Nickel Plated Copper Busbar
- Figure 2. Nickel Plated Copper Busbar Report Years Considered
- Figure 3. Research Objectives
- Figure 4. Research Methodology
- Figure 5. Research Process and Data Source
- Figure 6. Global Nickel Plated Copper Busbar Sales Growth Rate 2018-2029 (K Units)
- Figure 7. Global Nickel Plated Copper Busbar Revenue Growth Rate 2018-2029 (\$ Millions)
- Figure 8. Nickel Plated Copper Busbar Sales by Region (2018, 2022 & 2029) & (\$ Millions)
- Figure 9. Product Picture of Thickness? 0.1mm
- Figure 10. Product Picture of Thickness ?0.1mm
- Figure 11. Global Nickel Plated Copper Busbar Sales Market Share by Type in 2022
- Figure 12. Global Nickel Plated Copper Busbar Revenue Market Share by Type (2018-2023)
- Figure 13. Nickel Plated Copper Busbar Consumed in Electric Vehicle
- Figure 14. Global Nickel Plated Copper Busbar Market: Electric Vehicle (2018-2023) & (K Units)
- Figure 15. Nickel Plated Copper Busbar Consumed in Machinery
- Figure 16. Global Nickel Plated Copper Busbar Market: Machinery (2018-2023) & (K Units)
- Figure 17. Nickel Plated Copper Busbar Consumed in Other
- Figure 18. Global Nickel Plated Copper Busbar Market: Other (2018-2023) & (K Units)
- Figure 19. Global Nickel Plated Copper Busbar Sales Market Share by Application (2022)
- Figure 20. Global Nickel Plated Copper Busbar Revenue Market Share by Application in 2022
- Figure 21. Nickel Plated Copper Busbar Sales Market by Company in 2022 (K Units)
- Figure 22. Global Nickel Plated Copper Busbar Sales Market Share by Company in 2022
- Figure 23. Nickel Plated Copper Busbar Revenue Market by Company in 2022 (\$ Million)
- Figure 24. Global Nickel Plated Copper Busbar Revenue Market Share by Company in 2022
- Figure 25. Global Nickel Plated Copper Busbar Sales Market Share by Geographic



Region (2018-2023)

Figure 26. Global Nickel Plated Copper Busbar Revenue Market Share by Geographic Region in 2022

Figure 27. Americas Nickel Plated Copper Busbar Sales 2018-2023 (K Units)

Figure 28. Americas Nickel Plated Copper Busbar Revenue 2018-2023 (\$ Millions)

Figure 29. APAC Nickel Plated Copper Busbar Sales 2018-2023 (K Units)

Figure 30. APAC Nickel Plated Copper Busbar Revenue 2018-2023 (\$ Millions)

Figure 31. Europe Nickel Plated Copper Busbar Sales 2018-2023 (K Units)

Figure 32. Europe Nickel Plated Copper Busbar Revenue 2018-2023 (\$ Millions)

Figure 33. Middle East & Africa Nickel Plated Copper Busbar Sales 2018-2023 (K Units)

Figure 34. Middle East & Africa Nickel Plated Copper Busbar Revenue 2018-2023 (\$ Millions)

Figure 35. Americas Nickel Plated Copper Busbar Sales Market Share by Country in 2022

Figure 36. Americas Nickel Plated Copper Busbar Revenue Market Share by Country in 2022

Figure 37. Americas Nickel Plated Copper Busbar Sales Market Share by Type (2018-2023)

Figure 38. Americas Nickel Plated Copper Busbar Sales Market Share by Application (2018-2023)

Figure 39. United States Nickel Plated Copper Busbar Revenue Growth 2018-2023 (\$ Millions)

Figure 40. Canada Nickel Plated Copper Busbar Revenue Growth 2018-2023 (\$ Millions)

Figure 41. Mexico Nickel Plated Copper Busbar Revenue Growth 2018-2023 (\$ Millions)

Figure 42. Brazil Nickel Plated Copper Busbar Revenue Growth 2018-2023 (\$ Millions)

Figure 43. APAC Nickel Plated Copper Busbar Sales Market Share by Region in 2022

Figure 44. APAC Nickel Plated Copper Busbar Revenue Market Share by Regions in 2022

Figure 45. APAC Nickel Plated Copper Busbar Sales Market Share by Type (2018-2023)

Figure 46. APAC Nickel Plated Copper Busbar Sales Market Share by Application (2018-2023)

Figure 47. China Nickel Plated Copper Busbar Revenue Growth 2018-2023 (\$ Millions)

Figure 48. Japan Nickel Plated Copper Busbar Revenue Growth 2018-2023 (\$ Millions)

Figure 49. South Korea Nickel Plated Copper Busbar Revenue Growth 2018-2023 (\$ Millions)

Figure 50. Southeast Asia Nickel Plated Copper Busbar Revenue Growth 2018-2023 (\$



Millions)

- Figure 51. India Nickel Plated Copper Busbar Revenue Growth 2018-2023 (\$ Millions)
- Figure 52. Australia Nickel Plated Copper Busbar Revenue Growth 2018-2023 (\$ Millions)
- Figure 53. China Taiwan Nickel Plated Copper Busbar Revenue Growth 2018-2023 (\$ Millions)
- Figure 54. Europe Nickel Plated Copper Busbar Sales Market Share by Country in 2022
- Figure 55. Europe Nickel Plated Copper Busbar Revenue Market Share by Country in 2022
- Figure 56. Europe Nickel Plated Copper Busbar Sales Market Share by Type (2018-2023)
- Figure 57. Europe Nickel Plated Copper Busbar Sales Market Share by Application (2018-2023)
- Figure 58. Germany Nickel Plated Copper Busbar Revenue Growth 2018-2023 (\$ Millions)
- Figure 59. France Nickel Plated Copper Busbar Revenue Growth 2018-2023 (\$ Millions)
- Figure 60. UK Nickel Plated Copper Busbar Revenue Growth 2018-2023 (\$ Millions)
- Figure 61. Italy Nickel Plated Copper Busbar Revenue Growth 2018-2023 (\$ Millions)
- Figure 62. Russia Nickel Plated Copper Busbar Revenue Growth 2018-2023 (\$ Millions)
- Figure 63. Middle East & Africa Nickel Plated Copper Busbar Sales Market Share by Country in 2022
- Figure 64. Middle East & Africa Nickel Plated Copper Busbar Revenue Market Share by Country in 2022
- Figure 65. Middle East & Africa Nickel Plated Copper Busbar Sales Market Share by Type (2018-2023)
- Figure 66. Middle East & Africa Nickel Plated Copper Busbar Sales Market Share by Application (2018-2023)
- Figure 67. Egypt Nickel Plated Copper Busbar Revenue Growth 2018-2023 (\$ Millions)
- Figure 68. South Africa Nickel Plated Copper Busbar Revenue Growth 2018-2023 (\$ Millions)
- Figure 69. Israel Nickel Plated Copper Busbar Revenue Growth 2018-2023 (\$ Millions)
- Figure 70. Turkey Nickel Plated Copper Busbar Revenue Growth 2018-2023 (\$ Millions)
- Figure 71. GCC Country Nickel Plated Copper Busbar Revenue Growth 2018-2023 (\$ Millions)
- Figure 72. Manufacturing Cost Structure Analysis of Nickel Plated Copper Busbar in 2022
- Figure 73. Manufacturing Process Analysis of Nickel Plated Copper Busbar
- Figure 74. Industry Chain Structure of Nickel Plated Copper Busbar
- Figure 75. Channels of Distribution



Figure 76. Global Nickel Plated Copper Busbar Sales Market Forecast by Region (2024-2029)

Figure 77. Global Nickel Plated Copper Busbar Revenue Market Share Forecast by Region (2024-2029)

Figure 78. Global Nickel Plated Copper Busbar Sales Market Share Forecast by Type (2024-2029)

Figure 79. Global Nickel Plated Copper Busbar Revenue Market Share Forecast by Type (2024-2029)

Figure 80. Global Nickel Plated Copper Busbar Sales Market Share Forecast by Application (2024-2029)

Figure 81. Global Nickel Plated Copper Busbar Revenue Market Share Forecast by Application (2024-2029)



I would like to order

Product name: Global Nickel Plated Copper Busbar Market Growth 2023-2029

Product link: https://marketpublishers.com/r/GBE0BCAF5655EN.html

Price: US\$ 3,660.00 (Single User License / Electronic Delivery)

If you want to order Corporate License or Hard Copy, please, contact our Customer

Service:

info@marketpublishers.com

Payment

First name:

To pay by Credit Card (Visa, MasterCard, American Express, PayPal), please, click button on product page https://marketpublishers.com/r/GBE0BCAF5655EN.html

To pay by Wire Transfer, please, fill in your contact details in the form below:

Last name:	
Email:	
Company:	
Address:	
City:	
Zip code:	
Country:	
Tel:	
Fax:	
Your message:	
	**All fields are required
	Custumer signature
	-

To place an order via fax simply print this form, fill in the information below and fax the completed form to +44 20 7900 3970

& Conditions at https://marketpublishers.com/docs/terms.html

Please, note that by ordering from marketpublishers.com you are agreeing to our Terms