

Global Network Operating System Market Growth (Status and Outlook) 2024-2030

https://marketpublishers.com/r/GD4051EAA2DCEN.html

Date: June 2024

Pages: 107

Price: US\$ 3,660.00 (Single User License)

ID: GD4051EAA2DCEN

Abstracts

The report requires updating with new data and is sent in 48 hours after order is placed.

According to our LPI (LP Information) latest study, the global Network Operating System market size was valued at US\$ million in 2023. With growing demand in downstream market, the Network Operating System is forecast to a readjusted size of US\$ million by 2030 with a CAGR of % during review period.

The research report highlights the growth potential of the global Network Operating System market. Network Operating System are expected to show stable growth in the future market. However, product differentiation, reducing costs, and supply chain optimization remain crucial for the widespread adoption of Network Operating System. Market players need to invest in research and development, forge strategic partnerships, and align their offerings with evolving consumer preferences to capitalize on the immense opportunities presented by the Network Operating System market.

Key Features:

The report on Network Operating System market reflects various aspects and provide valuable insights into the industry.

Market Size and Growth: The research report provide an overview of the current size and growth of the Network Operating System market. It may include historical data, market segmentation by Type (e.g., Windows, Linux), and regional breakdowns.

Market Drivers and Challenges: The report can identify and analyse the factors driving the growth of the Network Operating System market, such as government regulations,



environmental concerns, technological advancements, and changing consumer preferences. It can also highlight the challenges faced by the industry, including infrastructure limitations, range anxiety, and high upfront costs.

Competitive Landscape: The research report provides analysis of the competitive landscape within the Network Operating System market. It includes profiles of key players, their market share, strategies, and product offerings. The report can also highlight emerging players and their potential impact on the market.

Technological Developments: The research report can delve into the latest technological developments in the Network Operating System industry. This include advancements in Network Operating System technology, Network Operating System new entrants, Network Operating System new investment, and other innovations that are shaping the future of Network Operating System.

Downstream Procumbent Preference: The report can shed light on customer procumbent behaviour and adoption trends in the Network Operating System market. It includes factors influencing customer 'purchasing decisions, preferences for Network Operating System product.

Government Policies and Incentives: The research report analyse the impact of government policies and incentives on the Network Operating System market. This may include an assessment of regulatory frameworks, subsidies, tax incentives, and other measures aimed at promoting Network Operating System market. The report also evaluates the effectiveness of these policies in driving market growth.

Environmental Impact and Sustainability: The research report assess the environmental impact and sustainability aspects of the Network Operating System market.

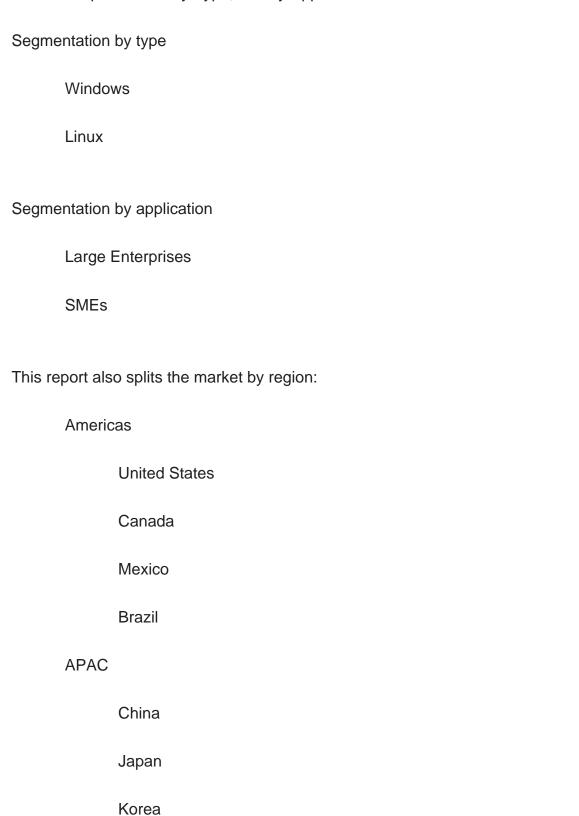
Market Forecasts and Future Outlook: Based on the analysis conducted, the research report provide market forecasts and outlook for the Network Operating System industry. This includes projections of market size, growth rates, regional trends, and predictions on technological advancements and policy developments.

Recommendations and Opportunities: The report conclude with recommendations for industry stakeholders, policymakers, and investors. It highlights potential opportunities for market players to capitalize on emerging trends, overcome challenges, and contribute to the growth and development of the Network Operating System market.




Market Segmentation:

Network Operating System market is split by Type and by Application. For the period 2019-2030, the growth among segments provides accurate calculations and forecasts for consumption value by Type, and by Application in terms of value.



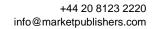




The below companies that are profiled have been selected based on inputs gathered from primary experts and analyzing the company's coverage, product portfolio, its market penetration.

Cisco

Arista Networks





Infinera	
Juniper Networks	
Dell	
IP Infusion	
HPE	
HUAWEI	
Tencent	
Alibaba	



Contents

1 SCOPE OF THE REPORT

- 1.1 Market Introduction
- 1.2 Years Considered
- 1.3 Research Objectives
- 1.4 Market Research Methodology
- 1.5 Research Process and Data Source
- 1.6 Economic Indicators
- 1.7 Currency Considered
- 1.8 Market Estimation Caveats

2 EXECUTIVE SUMMARY

- 2.1 World Market Overview
- 2.1.1 Global Network Operating System Market Size 2019-2030
- 2.1.2 Network Operating System Market Size CAGR by Region 2019 VS 2023 VS 2030
- 2.2 Network Operating System Segment by Type
 - 2.2.1 Windows
 - 2.2.2 Linux
- 2.3 Network Operating System Market Size by Type
 - 2.3.1 Network Operating System Market Size CAGR by Type (2019 VS 2023 VS 2030)
- 2.3.2 Global Network Operating System Market Size Market Share by Type (2019-2024)
- 2.4 Network Operating System Segment by Application
 - 2.4.1 Large Enterprises
 - 2.4.2 SMEs
- 2.5 Network Operating System Market Size by Application
- 2.5.1 Network Operating System Market Size CAGR by Application (2019 VS 2023 VS 2030)
- 2.5.2 Global Network Operating System Market Size Market Share by Application (2019-2024)

3 NETWORK OPERATING SYSTEM MARKET SIZE BY PLAYER

- 3.1 Network Operating System Market Size Market Share by Players
 - 3.1.1 Global Network Operating System Revenue by Players (2019-2024)



- 3.1.2 Global Network Operating System Revenue Market Share by Players (2019-2024)
- 3.2 Global Network Operating System Key Players Head office and Products Offered
- 3.3 Market Concentration Rate Analysis
 - 3.3.1 Competition Landscape Analysis
 - 3.3.2 Concentration Ratio (CR3, CR5 and CR10) & (2022-2024)
- 3.4 New Products and Potential Entrants
- 3.5 Mergers & Acquisitions, Expansion

4 NETWORK OPERATING SYSTEM BY REGIONS

- 4.1 Network Operating System Market Size by Regions (2019-2024)
- 4.2 Americas Network Operating System Market Size Growth (2019-2024)
- 4.3 APAC Network Operating System Market Size Growth (2019-2024)
- 4.4 Europe Network Operating System Market Size Growth (2019-2024)
- 4.5 Middle East & Africa Network Operating System Market Size Growth (2019-2024)

5 AMERICAS

- 5.1 Americas Network Operating System Market Size by Country (2019-2024)
- 5.2 Americas Network Operating System Market Size by Type (2019-2024)
- 5.3 Americas Network Operating System Market Size by Application (2019-2024)
- 5.4 United States
- 5.5 Canada
- 5.6 Mexico
- 5.7 Brazil

6 APAC

- 6.1 APAC Network Operating System Market Size by Region (2019-2024)
- 6.2 APAC Network Operating System Market Size by Type (2019-2024)
- 6.3 APAC Network Operating System Market Size by Application (2019-2024)
- 6.4 China
- 6.5 Japan
- 6.6 Korea
- 6.7 Southeast Asia
- 6.8 India
- 6.9 Australia



7 EUROPE

- 7.1 Europe Network Operating System by Country (2019-2024)
- 7.2 Europe Network Operating System Market Size by Type (2019-2024)
- 7.3 Europe Network Operating System Market Size by Application (2019-2024)
- 7.4 Germany
- 7.5 France
- 7.6 UK
- 7.7 Italy
- 7.8 Russia

8 MIDDLE EAST & AFRICA

- 8.1 Middle East & Africa Network Operating System by Region (2019-2024)
- 8.2 Middle East & Africa Network Operating System Market Size by Type (2019-2024)
- 8.3 Middle East & Africa Network Operating System Market Size by Application (2019-2024)
- 8.4 Egypt
- 8.5 South Africa
- 8.6 Israel
- 8.7 Turkey
- 8.8 GCC Countries

9 MARKET DRIVERS, CHALLENGES AND TRENDS

- 9.1 Market Drivers & Growth Opportunities
- 9.2 Market Challenges & Risks
- 9.3 Industry Trends

10 GLOBAL NETWORK OPERATING SYSTEM MARKET FORECAST

- 10.1 Global Network Operating System Forecast by Regions (2025-2030)
 - 10.1.1 Global Network Operating System Forecast by Regions (2025-2030)
 - 10.1.2 Americas Network Operating System Forecast
 - 10.1.3 APAC Network Operating System Forecast
 - 10.1.4 Europe Network Operating System Forecast
 - 10.1.5 Middle East & Africa Network Operating System Forecast
- 10.2 Americas Network Operating System Forecast by Country (2025-2030)
 - 10.2.1 United States Network Operating System Market Forecast



- 10.2.2 Canada Network Operating System Market Forecast
- 10.2.3 Mexico Network Operating System Market Forecast
- 10.2.4 Brazil Network Operating System Market Forecast
- 10.3 APAC Network Operating System Forecast by Region (2025-2030)
 - 10.3.1 China Network Operating System Market Forecast
 - 10.3.2 Japan Network Operating System Market Forecast
 - 10.3.3 Korea Network Operating System Market Forecast
 - 10.3.4 Southeast Asia Network Operating System Market Forecast
 - 10.3.5 India Network Operating System Market Forecast
 - 10.3.6 Australia Network Operating System Market Forecast
- 10.4 Europe Network Operating System Forecast by Country (2025-2030)
 - 10.4.1 Germany Network Operating System Market Forecast
 - 10.4.2 France Network Operating System Market Forecast
 - 10.4.3 UK Network Operating System Market Forecast
 - 10.4.4 Italy Network Operating System Market Forecast
- 10.4.5 Russia Network Operating System Market Forecast
- 10.5 Middle East & Africa Network Operating System Forecast by Region (2025-2030)
 - 10.5.1 Egypt Network Operating System Market Forecast
 - 10.5.2 South Africa Network Operating System Market Forecast
 - 10.5.3 Israel Network Operating System Market Forecast
- 10.5.4 Turkey Network Operating System Market Forecast
- 10.5.5 GCC Countries Network Operating System Market Forecast
- 10.6 Global Network Operating System Forecast by Type (2025-2030)
- 10.7 Global Network Operating System Forecast by Application (2025-2030)

11 KEY PLAYERS ANALYSIS

- 11.1 Cisco
- 11.1.1 Cisco Company Information
- 11.1.2 Cisco Network Operating System Product Offered
- 11.1.3 Cisco Network Operating System Revenue, Gross Margin and Market Share (2019-2024)
 - 11.1.4 Cisco Main Business Overview
 - 11.1.5 Cisco Latest Developments
- 11.2 Arista Networks
 - 11.2.1 Arista Networks Company Information
 - 11.2.2 Arista Networks Network Operating System Product Offered
- 11.2.3 Arista Networks Network Operating System Revenue, Gross Margin and Market Share (2019-2024)



- 11.2.4 Arista Networks Main Business Overview
- 11.2.5 Arista Networks Latest Developments
- 11.3 Infinera
 - 11.3.1 Infinera Company Information
 - 11.3.2 Infinera Network Operating System Product Offered
- 11.3.3 Infinera Network Operating System Revenue, Gross Margin and Market Share (2019-2024)
 - 11.3.4 Infinera Main Business Overview
 - 11.3.5 Infinera Latest Developments
- 11.4 Juniper Networks
 - 11.4.1 Juniper Networks Company Information
- 11.4.2 Juniper Networks Network Operating System Product Offered
- 11.4.3 Juniper Networks Network Operating System Revenue, Gross Margin and Market Share (2019-2024)
 - 11.4.4 Juniper Networks Main Business Overview
 - 11.4.5 Juniper Networks Latest Developments
- 11.5 Dell
 - 11.5.1 Dell Company Information
 - 11.5.2 Dell Network Operating System Product Offered
- 11.5.3 Dell Network Operating System Revenue, Gross Margin and Market Share (2019-2024)
 - 11.5.4 Dell Main Business Overview
 - 11.5.5 Dell Latest Developments
- 11.6 IP Infusion
 - 11.6.1 IP Infusion Company Information
 - 11.6.2 IP Infusion Network Operating System Product Offered
- 11.6.3 IP Infusion Network Operating System Revenue, Gross Margin and Market Share (2019-2024)
 - 11.6.4 IP Infusion Main Business Overview
 - 11.6.5 IP Infusion Latest Developments
- 11.7 HPE
 - 11.7.1 HPE Company Information
 - 11.7.2 HPE Network Operating System Product Offered
- 11.7.3 HPE Network Operating System Revenue, Gross Margin and Market Share (2019-2024)
 - 11.7.4 HPE Main Business Overview
 - 11.7.5 HPE Latest Developments
- **11.8 HUAWEI**
- 11.8.1 HUAWEI Company Information



- 11.8.2 HUAWEI Network Operating System Product Offered
- 11.8.3 HUAWEI Network Operating System Revenue, Gross Margin and Market Share (2019-2024)
 - 11.8.4 HUAWEI Main Business Overview
- 11.8.5 HUAWEI Latest Developments
- 11.9 Tencent
 - 11.9.1 Tencent Company Information
 - 11.9.2 Tencent Network Operating System Product Offered
- 11.9.3 Tencent Network Operating System Revenue, Gross Margin and Market Share (2019-2024)
 - 11.9.4 Tencent Main Business Overview
 - 11.9.5 Tencent Latest Developments
- 11.10 Alibaba
 - 11.10.1 Alibaba Company Information
 - 11.10.2 Alibaba Network Operating System Product Offered
- 11.10.3 Alibaba Network Operating System Revenue, Gross Margin and Market Share (2019-2024)
 - 11.10.4 Alibaba Main Business Overview
 - 11.10.5 Alibaba Latest Developments

12 RESEARCH FINDINGS AND CONCLUSION



List Of Tables

LIST OF TABLES

- Table 1. Network Operating System Market Size CAGR by Region (2019 VS 2023 VS
- 2030) & (\$ Millions)
- Table 2. Major Players of Windows
- Table 3. Major Players of Linux
- Table 4. Network Operating System Market Size CAGR by Type (2019 VS 2023 VS
- 2030) & (\$ Millions)
- Table 5. Global Network Operating System Market Size by Type (2019-2024) & (\$ Millions)
- Table 6. Global Network Operating System Market Size Market Share by Type (2019-2024)
- Table 7. Network Operating System Market Size CAGR by Application (2019 VS 2023 VS 2030) & (\$ Millions)
- Table 8. Global Network Operating System Market Size by Application (2019-2024) & (\$ Millions)
- Table 9. Global Network Operating System Market Size Market Share by Application (2019-2024)
- Table 10. Global Network Operating System Revenue by Players (2019-2024) & (\$ Millions)
- Table 11. Global Network Operating System Revenue Market Share by Player (2019-2024)
- Table 12. Network Operating System Key Players Head office and Products Offered
- Table 13. Network Operating System Concentration Ratio (CR3, CR5 and CR10) & (2022-2024)
- Table 14. New Products and Potential Entrants
- Table 15. Mergers & Acquisitions, Expansion
- Table 16. Global Network Operating System Market Size by Regions 2019-2024 & (\$ Millions)
- Table 17. Global Network Operating System Market Size Market Share by Regions (2019-2024)
- Table 18. Global Network Operating System Revenue by Country/Region (2019-2024) & (\$ millions)
- Table 19. Global Network Operating System Revenue Market Share by Country/Region (2019-2024)
- Table 20. Americas Network Operating System Market Size by Country (2019-2024) & (\$ Millions)



- Table 21. Americas Network Operating System Market Size Market Share by Country (2019-2024)
- Table 22. Americas Network Operating System Market Size by Type (2019-2024) & (\$ Millions)
- Table 23. Americas Network Operating System Market Size Market Share by Type (2019-2024)
- Table 24. Americas Network Operating System Market Size by Application (2019-2024) & (\$ Millions)
- Table 25. Americas Network Operating System Market Size Market Share by Application (2019-2024)
- Table 26. APAC Network Operating System Market Size by Region (2019-2024) & (\$ Millions)
- Table 27. APAC Network Operating System Market Size Market Share by Region (2019-2024)
- Table 28. APAC Network Operating System Market Size by Type (2019-2024) & (\$ Millions)
- Table 29. APAC Network Operating System Market Size Market Share by Type (2019-2024)
- Table 30. APAC Network Operating System Market Size by Application (2019-2024) & (\$ Millions)
- Table 31. APAC Network Operating System Market Size Market Share by Application (2019-2024)
- Table 32. Europe Network Operating System Market Size by Country (2019-2024) & (\$ Millions)
- Table 33. Europe Network Operating System Market Size Market Share by Country (2019-2024)
- Table 34. Europe Network Operating System Market Size by Type (2019-2024) & (\$ Millions)
- Table 35. Europe Network Operating System Market Size Market Share by Type (2019-2024)
- Table 36. Europe Network Operating System Market Size by Application (2019-2024) & (\$ Millions)
- Table 37. Europe Network Operating System Market Size Market Share by Application (2019-2024)
- Table 38. Middle East & Africa Network Operating System Market Size by Region (2019-2024) & (\$ Millions)
- Table 39. Middle East & Africa Network Operating System Market Size Market Share by Region (2019-2024)
- Table 40. Middle East & Africa Network Operating System Market Size by Type



(2019-2024) & (\$ Millions)

Table 41. Middle East & Africa Network Operating System Market Size Market Share by Type (2019-2024)

Table 42. Middle East & Africa Network Operating System Market Size by Application (2019-2024) & (\$ Millions)

Table 43. Middle East & Africa Network Operating System Market Size Market Share by Application (2019-2024)

Table 44. Key Market Drivers & Growth Opportunities of Network Operating System

Table 45. Key Market Challenges & Risks of Network Operating System

Table 46. Key Industry Trends of Network Operating System

Table 47. Global Network Operating System Market Size Forecast by Regions (2025-2030) & (\$ Millions)

Table 48. Global Network Operating System Market Size Market Share Forecast by Regions (2025-2030)

Table 49. Global Network Operating System Market Size Forecast by Type (2025-2030) & (\$ Millions)

Table 50. Global Network Operating System Market Size Forecast by Application (2025-2030) & (\$ Millions)

Table 51. Cisco Details, Company Type, Network Operating System Area Served and Its Competitors

Table 52. Cisco Network Operating System Product Offered

Table 53. Cisco Network Operating System Revenue (\$ million), Gross Margin and Market Share (2019-2024)

Table 54. Cisco Main Business

Table 55. Cisco Latest Developments

Table 56. Arista Networks Details, Company Type, Network Operating System Area Served and Its Competitors

Table 57. Arista Networks Network Operating System Product Offered

Table 58. Arista Networks Main Business

Table 59. Arista Networks Network Operating System Revenue (\$ million), Gross Margin and Market Share (2019-2024)

Table 60. Arista Networks Latest Developments

Table 61. Infinera Details, Company Type, Network Operating System Area Served and Its Competitors

Table 62. Infinera Network Operating System Product Offered

Table 63. Infinera Main Business

Table 64. Infinera Network Operating System Revenue (\$ million), Gross Margin and Market Share (2019-2024)

Table 65. Infinera Latest Developments



Table 66. Juniper Networks Details, Company Type, Network Operating System Area Served and Its Competitors

Table 67. Juniper Networks Network Operating System Product Offered

Table 68. Juniper Networks Main Business

Table 69. Juniper Networks Network Operating System Revenue (\$ million), Gross Margin and Market Share (2019-2024)

Table 70. Juniper Networks Latest Developments

Table 71. Dell Details, Company Type, Network Operating System Area Served and Its Competitors

Table 72. Dell Network Operating System Product Offered

Table 73. Dell Main Business

Table 74. Dell Network Operating System Revenue (\$ million), Gross Margin and Market Share (2019-2024)

Table 75. Dell Latest Developments

Table 76. IP Infusion Details, Company Type, Network Operating System Area Served and Its Competitors

Table 77. IP Infusion Network Operating System Product Offered

Table 78. IP Infusion Main Business

Table 79. IP Infusion Network Operating System Revenue (\$ million), Gross Margin and Market Share (2019-2024)

Table 80. IP Infusion Latest Developments

Table 81. HPE Details, Company Type, Network Operating System Area Served and Its Competitors

Table 82. HPE Network Operating System Product Offered

Table 83. HPE Main Business

Table 84. HPE Network Operating System Revenue (\$ million), Gross Margin and Market Share (2019-2024)

Table 85. HPE Latest Developments

Table 86. HUAWEI Details, Company Type, Network Operating System Area Served and Its Competitors

Table 87. HUAWEI Network Operating System Product Offered

Table 88. HUAWEI Main Business

Table 89. HUAWEI Network Operating System Revenue (\$ million), Gross Margin and Market Share (2019-2024)

Table 90. HUAWEI Latest Developments

Table 91. Tencent Details, Company Type, Network Operating System Area Served and Its Competitors

Table 92. Tencent Network Operating System Product Offered

Table 93. Tencent Main Business



Table 94. Tencent Network Operating System Revenue (\$ million), Gross Margin and Market Share (2019-2024)

Table 95. Tencent Latest Developments

Table 96. Alibaba Details, Company Type, Network Operating System Area Served and Its Competitors

Table 97. Alibaba Network Operating System Product Offered

Table 98. Alibaba Main Business

Table 99. Alibaba Network Operating System Revenue (\$ million), Gross Margin and Market Share (2019-2024)

Table 100. Alibaba Latest Developments



List Of Figures

LIST OF FIGURES

- Figure 1. Network Operating System Report Years Considered
- Figure 2. Research Objectives
- Figure 3. Research Methodology
- Figure 4. Research Process and Data Source
- Figure 5. Global Network Operating System Market Size Growth Rate 2019-2030 (\$ Millions)
- Figure 6. Network Operating System Sales by Geographic Region (2019, 2023 & 2030) & (\$ millions)
- Figure 7. Network Operating System Sales Market Share by Country/Region (2023)
- Figure 8. Network Operating System Sales Market Share by Country/Region (2019, 2023 & 2030)
- Figure 9. Global Network Operating System Market Size Market Share by Type in 2023
- Figure 10. Network Operating System in Large Enterprises
- Figure 11. Global Network Operating System Market: Large Enterprises (2019-2024) & (\$ Millions)
- Figure 12. Network Operating System in SMEs
- Figure 13. Global Network Operating System Market: SMEs (2019-2024) & (\$ Millions)
- Figure 14. Global Network Operating System Market Size Market Share by Application in 2023
- Figure 15. Global Network Operating System Revenue Market Share by Player in 2023
- Figure 16. Global Network Operating System Market Size Market Share by Regions (2019-2024)
- Figure 17. Americas Network Operating System Market Size 2019-2024 (\$ Millions)
- Figure 18. APAC Network Operating System Market Size 2019-2024 (\$ Millions)
- Figure 19. Europe Network Operating System Market Size 2019-2024 (\$ Millions)
- Figure 20. Middle East & Africa Network Operating System Market Size 2019-2024 (\$ Millions)
- Figure 21. Americas Network Operating System Value Market Share by Country in 2023
- Figure 22. United States Network Operating System Market Size Growth 2019-2024 (\$ Millions)
- Figure 23. Canada Network Operating System Market Size Growth 2019-2024 (\$ Millions)
- Figure 24. Mexico Network Operating System Market Size Growth 2019-2024 (\$ Millions)
- Figure 25. Brazil Network Operating System Market Size Growth 2019-2024 (\$ Millions)



- Figure 26. APAC Network Operating System Market Size Market Share by Region in 2023
- Figure 27. APAC Network Operating System Market Size Market Share by Type in 2023
- Figure 28. APAC Network Operating System Market Size Market Share by Application in 2023
- Figure 29. China Network Operating System Market Size Growth 2019-2024 (\$ Millions)
- Figure 30. Japan Network Operating System Market Size Growth 2019-2024 (\$ Millions)
- Figure 31. Korea Network Operating System Market Size Growth 2019-2024 (\$ Millions)
- Figure 32. Southeast Asia Network Operating System Market Size Growth 2019-2024 (\$ Millions)
- Figure 33. India Network Operating System Market Size Growth 2019-2024 (\$ Millions)
- Figure 34. Australia Network Operating System Market Size Growth 2019-2024 (\$ Millions)
- Figure 35. Europe Network Operating System Market Size Market Share by Country in 2023
- Figure 36. Europe Network Operating System Market Size Market Share by Type (2019-2024)
- Figure 37. Europe Network Operating System Market Size Market Share by Application (2019-2024)
- Figure 38. Germany Network Operating System Market Size Growth 2019-2024 (\$ Millions)
- Figure 39. France Network Operating System Market Size Growth 2019-2024 (\$ Millions)
- Figure 40. UK Network Operating System Market Size Growth 2019-2024 (\$ Millions)
- Figure 41. Italy Network Operating System Market Size Growth 2019-2024 (\$ Millions)
- Figure 42. Russia Network Operating System Market Size Growth 2019-2024 (\$ Millions)
- Figure 43. Middle East & Africa Network Operating System Market Size Market Share by Region (2019-2024)
- Figure 44. Middle East & Africa Network Operating System Market Size Market Share by Type (2019-2024)
- Figure 45. Middle East & Africa Network Operating System Market Size Market Share by Application (2019-2024)
- Figure 46. Egypt Network Operating System Market Size Growth 2019-2024 (\$ Millions)
- Figure 47. South Africa Network Operating System Market Size Growth 2019-2024 (\$ Millions)
- Figure 48. Israel Network Operating System Market Size Growth 2019-2024 (\$ Millions)
- Figure 49. Turkey Network Operating System Market Size Growth 2019-2024 (\$ Millions)



- Figure 50. GCC Country Network Operating System Market Size Growth 2019-2024 (\$ Millions)
- Figure 51. Americas Network Operating System Market Size 2025-2030 (\$ Millions)
- Figure 52. APAC Network Operating System Market Size 2025-2030 (\$ Millions)
- Figure 53. Europe Network Operating System Market Size 2025-2030 (\$ Millions)
- Figure 54. Middle East & Africa Network Operating System Market Size 2025-2030 (\$ Millions)
- Figure 55. United States Network Operating System Market Size 2025-2030 (\$ Millions)
- Figure 56. Canada Network Operating System Market Size 2025-2030 (\$ Millions)
- Figure 57. Mexico Network Operating System Market Size 2025-2030 (\$ Millions)
- Figure 58. Brazil Network Operating System Market Size 2025-2030 (\$ Millions)
- Figure 59. China Network Operating System Market Size 2025-2030 (\$ Millions)
- Figure 60. Japan Network Operating System Market Size 2025-2030 (\$ Millions)
- Figure 61. Korea Network Operating System Market Size 2025-2030 (\$ Millions)
- Figure 62. Southeast Asia Network Operating System Market Size 2025-2030 (\$ Millions)
- Figure 63. India Network Operating System Market Size 2025-2030 (\$ Millions)
- Figure 64. Australia Network Operating System Market Size 2025-2030 (\$ Millions)
- Figure 65. Germany Network Operating System Market Size 2025-2030 (\$ Millions)
- Figure 66. France Network Operating System Market Size 2025-2030 (\$ Millions)
- Figure 67. UK Network Operating System Market Size 2025-2030 (\$ Millions)
- Figure 68. Italy Network Operating System Market Size 2025-2030 (\$ Millions)
- Figure 69. Russia Network Operating System Market Size 2025-2030 (\$ Millions)
- Figure 70. Spain Network Operating System Market Size 2025-2030 (\$ Millions)
- Figure 71. Egypt Network Operating System Market Size 2025-2030 (\$ Millions)
- Figure 72. South Africa Network Operating System Market Size 2025-2030 (\$ Millions)
- Figure 73. Israel Network Operating System Market Size 2025-2030 (\$ Millions)
- Figure 74. Turkey Network Operating System Market Size 2025-2030 (\$ Millions)
- Figure 75. GCC Countries Network Operating System Market Size 2025-2030 (\$ Millions)
- Figure 76. Global Network Operating System Market Size Market Share Forecast by Type (2025-2030)
- Figure 77. Global Network Operating System Market Size Market Share Forecast by Application (2025-2030)



I would like to order

Product name: Global Network Operating System Market Growth (Status and Outlook) 2024-2030

Product link: https://marketpublishers.com/r/GD4051EAA2DCEN.html

Price: US\$ 3,660.00 (Single User License / Electronic Delivery)

If you want to order Corporate License or Hard Copy, please, contact our Customer

Service:

info@marketpublishers.com

Payment

To pay by Credit Card (Visa, MasterCard, American Express, PayPal), please, click button on product page https://marketpublishers.com/r/GD4051EAA2DCEN.html

To pay by Wire Transfer, please, fill in your contact details in the form below:

First name:		
Last name:		
Email:		
Company:		
Address:		
City:		
Zip code:		
Country:		
Tel:		
Fax:		
Your message:		
	**All fields are required	
	Custumer signature	

Please, note that by ordering from marketpublishers.com you are agreeing to our Terms & Conditions at https://marketpublishers.com/docs/terms.html

To place an order via fax simply print this form, fill in the information below and fax the completed form to +44 20 7900 3970