

Global Network Music Streamers and Audio Players Market Growth 2024-2030

https://marketpublishers.com/r/GD12C1E94E8DEN.html

Date: November 2024

Pages: 113

Price: US\$ 3,660.00 (Single User License)

ID: GD12C1E94E8DEN

Abstracts

The report requires updating with new data and is sent in 48 hours after order is placed.

Network Music Streamers and Audio Players are devices designed to play high-fidelity (HiFi) audio by streaming digital music files from the internet or a local network to a HiFi audio system. They allow users to access a vast library of music, including streaming services, internet radio, and locally stored files, providing a seamless and immersive listening experience. Network streamers and audio players are an essential component for audiophiles looking to integrate modern streaming capabilities with their traditional HiFi systems.

The global Network Music Streamers and Audio Players market size is projected to grow from US\$ million in 2024 to US\$ million in 2030; it is expected to grow at a CAGR of %from 2024 to 2030.

LP Information, Inc. (LPI) 'newest research report, the "Network Music Streamers and Audio Players Industry Forecast" looks at past sales and reviews total world Network Music Streamers and Audio Players sales in 2023, providing a comprehensive analysis by region and market sector of projected Network Music Streamers and Audio Players sales for 2024 through 2030. With Network Music Streamers and Audio Players sales broken down by region, market sector and sub-sector, this report provides a detailed analysis in US\$ millions of the world Network Music Streamers and Audio Players industry.

This Insight Report provides a comprehensive analysis of the global Network Music Streamers and Audio Players landscape and highlights key trends related to product segmentation, company formation, revenue, and market share, latest development, and



M&A activity. This report also analyzes the strategies of leading global companies with a focus on Network Music Streamers and Audio Players portfolios and capabilities, market entry strategies, market positions, and geographic footprints, to better understand these firms' unique position in an accelerating global Network Music Streamers and Audio Players market.

This Insight Report evaluates the key market trends, drivers, and affecting factors shaping the global outlook for Network Music Streamers and Audio Players and breaks down the forecast by Type, by Application, geography, and market size to highlight emerging pockets of opportunity. With a transparent methodology based on hundreds of bottom-up qualitative and quantitative market inputs, this study forecast offers a highly nuanced view of the current state and future trajectory in the global Network Music Streamers and Audio Players.

United States market for Network Music Streamers and Audio Players is estimated to increase from US\$ million in 2023 to US\$ million by 2030, at a CAGR of % from 2024 through 2030.

China market for Network Music Streamers and Audio Players is estimated to increase from US\$ million in 2023 to US\$ million by 2030, at a CAGR of % from 2024 through 2030.

Europe market for Network Music Streamers and Audio Players is estimated to increase from US\$ million in 2023 to US\$ million by 2030, at a CAGR of % from 2024 through 2030.

Global key Network Music Streamers and Audio Players players cover Bluesound, Cambridge Audio, Audiolab, HiFi Rose, Arcam (Harman), etc. In terms of revenue, the global two largest companies occupied for a share nearly

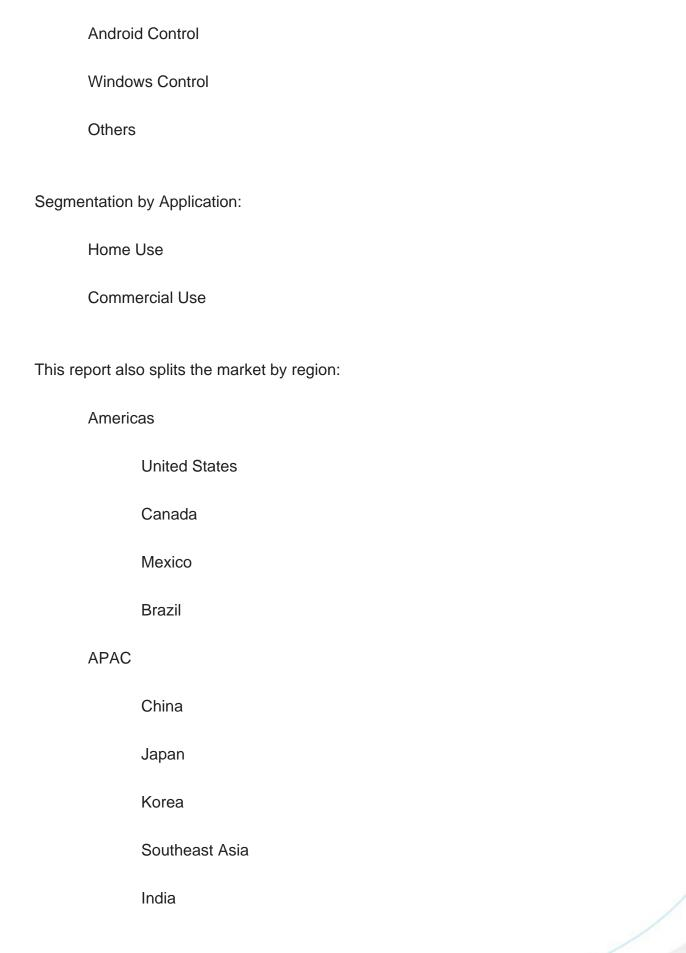
% in 2023.

This report presents a comprehensive overview, market shares, and growth opportunities of Network Music Streamers and Audio Players market by product type, application, key manufacturers and key regions and countries.

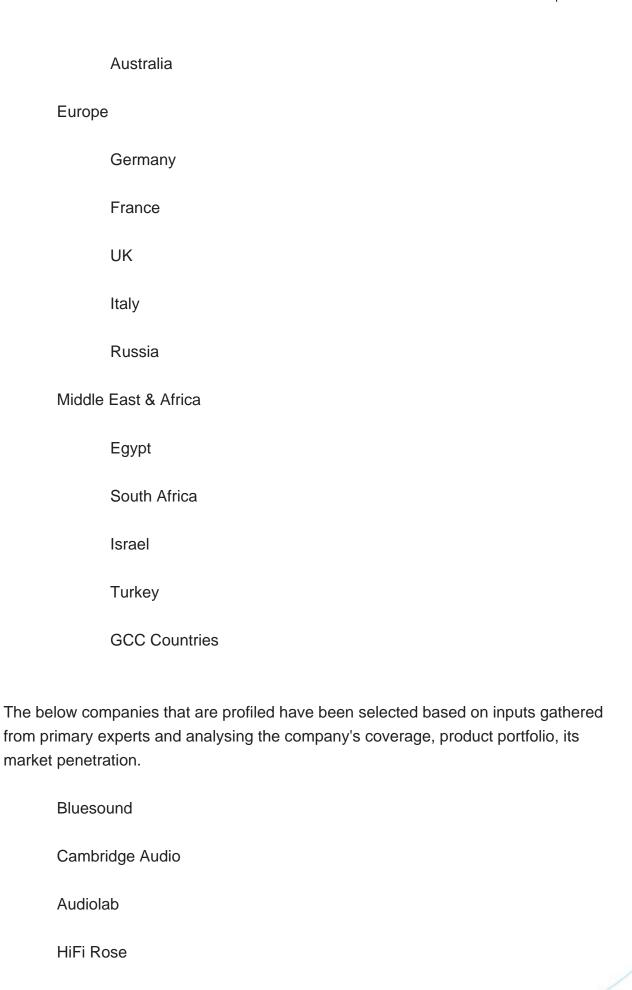
Segmentation by Type:

iOS Control

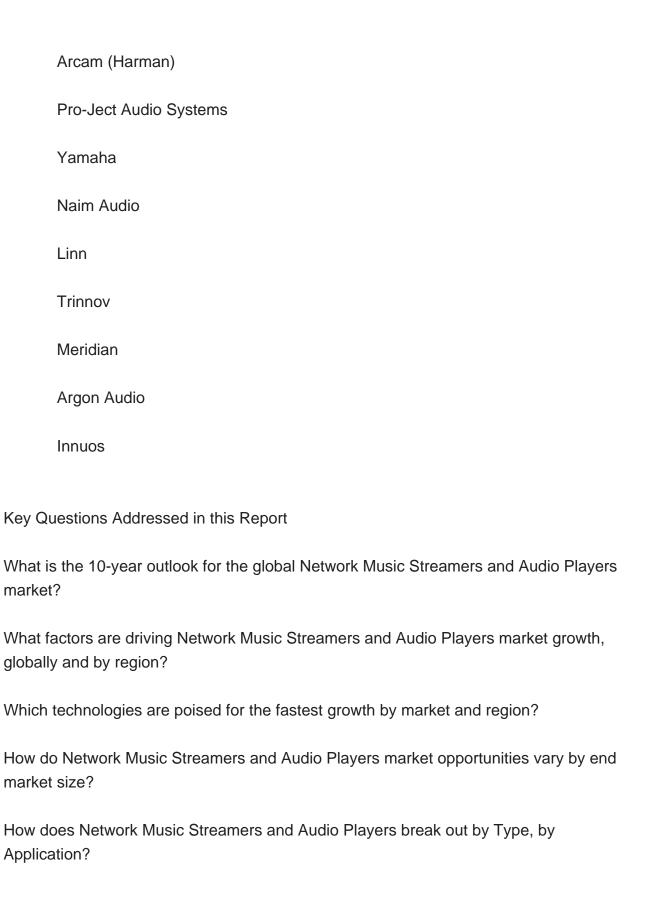














Contents

1 SCOPE OF THE REPORT

- 1.1 Market Introduction
- 1.2 Years Considered
- 1.3 Research Objectives
- 1.4 Market Research Methodology
- 1.5 Research Process and Data Source
- 1.6 Economic Indicators
- 1.7 Currency Considered
- 1.8 Market Estimation Caveats

2 EXECUTIVE SUMMARY

- 2.1 World Market Overview
 - 2.1.1 Global Network Music Streamers and Audio Players Annual Sales 2019-2030
- 2.1.2 World Current & Future Analysis for Network Music Streamers and Audio Players by Geographic Region, 2019, 2023 & 2030
- 2.1.3 World Current & Future Analysis for Network Music Streamers and Audio Players by Country/Region, 2019, 2023 & 2030
- 2.2 Network Music Streamers and Audio Players Segment by Type
 - 2.2.1 iOS Control
 - 2.2.2 Android Control
 - 2.2.3 Windows Control
 - 2.2.4 Others
- 2.3 Network Music Streamers and Audio Players Sales by Type
- 2.3.1 Global Network Music Streamers and Audio Players Sales Market Share by Type (2019-2024)
- 2.3.2 Global Network Music Streamers and Audio Players Revenue and Market Share by Type (2019-2024)
- 2.3.3 Global Network Music Streamers and Audio Players Sale Price by Type (2019-2024)
- 2.4 Network Music Streamers and Audio Players Segment by Application
 - 2.4.1 Home Use
 - 2.4.2 Commercial Use
- 2.5 Network Music Streamers and Audio Players Sales by Application
- 2.5.1 Global Network Music Streamers and Audio Players Sale Market Share by Application (2019-2024)



- 2.5.2 Global Network Music Streamers and Audio Players Revenue and Market Share by Application (2019-2024)
- 2.5.3 Global Network Music Streamers and Audio Players Sale Price by Application (2019-2024)

3 GLOBAL BY COMPANY

- 3.1 Global Network Music Streamers and Audio Players Breakdown Data by Company
- 3.1.1 Global Network Music Streamers and Audio Players Annual Sales by Company (2019-2024)
- 3.1.2 Global Network Music Streamers and Audio Players Sales Market Share by Company (2019-2024)
- 3.2 Global Network Music Streamers and Audio Players Annual Revenue by Company (2019-2024)
- 3.2.1 Global Network Music Streamers and Audio Players Revenue by Company (2019-2024)
- 3.2.2 Global Network Music Streamers and Audio Players Revenue Market Share by Company (2019-2024)
- 3.3 Global Network Music Streamers and Audio Players Sale Price by Company
- 3.4 Key Manufacturers Network Music Streamers and Audio Players Producing Area Distribution, Sales Area, Product Type
- 3.4.1 Key Manufacturers Network Music Streamers and Audio Players Product Location Distribution
- 3.4.2 Players Network Music Streamers and Audio Players Products Offered
- 3.5 Market Concentration Rate Analysis
 - 3.5.1 Competition Landscape Analysis
 - 3.5.2 Concentration Ratio (CR3, CR5 and CR10) & (2019-2024)
- 3.6 New Products and Potential Entrants
- 3.7 Market M&A Activity & Strategy

4 WORLD HISTORIC REVIEW FOR NETWORK MUSIC STREAMERS AND AUDIO PLAYERS BY GEOGRAPHIC REGION

- 4.1 World Historic Network Music Streamers and Audio Players Market Size by Geographic Region (2019-2024)
- 4.1.1 Global Network Music Streamers and Audio Players Annual Sales by Geographic Region (2019-2024)
- 4.1.2 Global Network Music Streamers and Audio Players Annual Revenue by Geographic Region (2019-2024)



- 4.2 World Historic Network Music Streamers and Audio Players Market Size by Country/Region (2019-2024)
- 4.2.1 Global Network Music Streamers and Audio Players Annual Sales by Country/Region (2019-2024)
- 4.2.2 Global Network Music Streamers and Audio Players Annual Revenue by Country/Region (2019-2024)
- 4.3 Americas Network Music Streamers and Audio Players Sales Growth
- 4.4 APAC Network Music Streamers and Audio Players Sales Growth
- 4.5 Europe Network Music Streamers and Audio Players Sales Growth
- 4.6 Middle East & Africa Network Music Streamers and Audio Players Sales Growth

5 AMERICAS

- 5.1 Americas Network Music Streamers and Audio Players Sales by Country
- 5.1.1 Americas Network Music Streamers and Audio Players Sales by Country (2019-2024)
- 5.1.2 Americas Network Music Streamers and Audio Players Revenue by Country (2019-2024)
- 5.2 Americas Network Music Streamers and Audio Players Sales by Type (2019-2024)
- 5.3 Americas Network Music Streamers and Audio Players Sales by Application (2019-2024)
- 5.4 United States
- 5.5 Canada
- 5.6 Mexico
- 5.7 Brazil

6 APAC

- 6.1 APAC Network Music Streamers and Audio Players Sales by Region
- 6.1.1 APAC Network Music Streamers and Audio Players Sales by Region (2019-2024)
- 6.1.2 APAC Network Music Streamers and Audio Players Revenue by Region (2019-2024)
- 6.2 APAC Network Music Streamers and Audio Players Sales by Type (2019-2024)
- 6.3 APAC Network Music Streamers and Audio Players Sales by Application (2019-2024)
- 6.4 China
- 6.5 Japan
- 6.6 South Korea



- 6.7 Southeast Asia
- 6.8 India
- 6.9 Australia
- 6.10 China Taiwan

7 EUROPE

- 7.1 Europe Network Music Streamers and Audio Players by Country
- 7.1.1 Europe Network Music Streamers and Audio Players Sales by Country (2019-2024)
- 7.1.2 Europe Network Music Streamers and Audio Players Revenue by Country (2019-2024)
- 7.2 Europe Network Music Streamers and Audio Players Sales by Type (2019-2024)
- 7.3 Europe Network Music Streamers and Audio Players Sales by Application (2019-2024)
- 7.4 Germany
- 7.5 France
- 7.6 UK
- 7.7 Italy
- 7.8 Russia

8 MIDDLE EAST & AFRICA

- 8.1 Middle East & Africa Network Music Streamers and Audio Players by Country
- 8.1.1 Middle East & Africa Network Music Streamers and Audio Players Sales by Country (2019-2024)
- 8.1.2 Middle East & Africa Network Music Streamers and Audio Players Revenue by Country (2019-2024)
- 8.2 Middle East & Africa Network Music Streamers and Audio Players Sales by Type (2019-2024)
- 8.3 Middle East & Africa Network Music Streamers and Audio Players Sales by Application (2019-2024)
- 8.4 Egypt
- 8.5 South Africa
- 8.6 Israel
- 8.7 Turkey
- 8.8 GCC Countries

9 MARKET DRIVERS, CHALLENGES AND TRENDS



- 9.1 Market Drivers & Growth Opportunities
- 9.2 Market Challenges & Risks
- 9.3 Industry Trends

10 MANUFACTURING COST STRUCTURE ANALYSIS

- 10.1 Raw Material and Suppliers
- 10.2 Manufacturing Cost Structure Analysis of Network Music Streamers and Audio Players
- 10.3 Manufacturing Process Analysis of Network Music Streamers and Audio Players
- 10.4 Industry Chain Structure of Network Music Streamers and Audio Players

11 MARKETING, DISTRIBUTORS AND CUSTOMER

- 11.1 Sales Channel
- 11.1.1 Direct Channels
- 11.1.2 Indirect Channels
- 11.2 Network Music Streamers and Audio Players Distributors
- 11.3 Network Music Streamers and Audio Players Customer

12 WORLD FORECAST REVIEW FOR NETWORK MUSIC STREAMERS AND AUDIO PLAYERS BY GEOGRAPHIC REGION

- 12.1 Global Network Music Streamers and Audio Players Market Size Forecast by Region
- 12.1.1 Global Network Music Streamers and Audio Players Forecast by Region (2025-2030)
- 12.1.2 Global Network Music Streamers and Audio Players Annual Revenue Forecast by Region (2025-2030)
- 12.2 Americas Forecast by Country (2025-2030)
- 12.3 APAC Forecast by Region (2025-2030)
- 12.4 Europe Forecast by Country (2025-2030)
- 12.5 Middle East & Africa Forecast by Country (2025-2030)
- 12.6 Global Network Music Streamers and Audio Players Forecast by Type (2025-2030)
- 12.7 Global Network Music Streamers and Audio Players Forecast by Application (2025-2030)

13 KEY PLAYERS ANALYSIS



- 13.1 Bluesound
 - 13.1.1 Bluesound Company Information
- 13.1.2 Bluesound Network Music Streamers and Audio Players Product Portfolios and Specifications
- 13.1.3 Bluesound Network Music Streamers and Audio Players Sales, Revenue, Price and Gross Margin (2019-2024)
 - 13.1.4 Bluesound Main Business Overview
 - 13.1.5 Bluesound Latest Developments
- 13.2 Cambridge Audio
 - 13.2.1 Cambridge Audio Company Information
- 13.2.2 Cambridge Audio Network Music Streamers and Audio Players Product Portfolios and Specifications
- 13.2.3 Cambridge Audio Network Music Streamers and Audio Players Sales, Revenue, Price and Gross Margin (2019-2024)
 - 13.2.4 Cambridge Audio Main Business Overview
 - 13.2.5 Cambridge Audio Latest Developments
- 13.3 Audiolab
 - 13.3.1 Audiolab Company Information
- 13.3.2 Audiolab Network Music Streamers and Audio Players Product Portfolios and Specifications
- 13.3.3 Audiolab Network Music Streamers and Audio Players Sales, Revenue, Price and Gross Margin (2019-2024)
 - 13.3.4 Audiolab Main Business Overview
 - 13.3.5 Audiolab Latest Developments
- 13.4 HiFi Rose
 - 13.4.1 HiFi Rose Company Information
- 13.4.2 HiFi Rose Network Music Streamers and Audio Players Product Portfolios and Specifications
- 13.4.3 HiFi Rose Network Music Streamers and Audio Players Sales, Revenue, Price and Gross Margin (2019-2024)
 - 13.4.4 HiFi Rose Main Business Overview
 - 13.4.5 HiFi Rose Latest Developments
- 13.5 Arcam (Harman)
 - 13.5.1 Arcam (Harman) Company Information
- 13.5.2 Arcam (Harman) Network Music Streamers and Audio Players Product
- Portfolios and Specifications
- 13.5.3 Arcam (Harman) Network Music Streamers and Audio Players Sales, Revenue, Price and Gross Margin (2019-2024)



- 13.5.4 Arcam (Harman) Main Business Overview
- 13.5.5 Arcam (Harman) Latest Developments
- 13.6 Pro-Ject Audio Systems
 - 13.6.1 Pro-Ject Audio Systems Company Information
- 13.6.2 Pro-Ject Audio Systems Network Music Streamers and Audio Players Product Portfolios and Specifications
- 13.6.3 Pro-Ject Audio Systems Network Music Streamers and Audio Players Sales, Revenue, Price and Gross Margin (2019-2024)
 - 13.6.4 Pro-Ject Audio Systems Main Business Overview
 - 13.6.5 Pro-Ject Audio Systems Latest Developments
- 13.7 Yamaha
 - 13.7.1 Yamaha Company Information
- 13.7.2 Yamaha Network Music Streamers and Audio Players Product Portfolios and Specifications
- 13.7.3 Yamaha Network Music Streamers and Audio Players Sales, Revenue, Price and Gross Margin (2019-2024)
 - 13.7.4 Yamaha Main Business Overview
 - 13.7.5 Yamaha Latest Developments
- 13.8 Naim Audio
 - 13.8.1 Naim Audio Company Information
- 13.8.2 Naim Audio Network Music Streamers and Audio Players Product Portfolios and Specifications
- 13.8.3 Naim Audio Network Music Streamers and Audio Players Sales, Revenue, Price and Gross Margin (2019-2024)
 - 13.8.4 Naim Audio Main Business Overview
 - 13.8.5 Naim Audio Latest Developments
- 13.9 Linn
 - 13.9.1 Linn Company Information
- 13.9.2 Linn Network Music Streamers and Audio Players Product Portfolios and Specifications
- 13.9.3 Linn Network Music Streamers and Audio Players Sales, Revenue, Price and Gross Margin (2019-2024)
 - 13.9.4 Linn Main Business Overview
 - 13.9.5 Linn Latest Developments
- 13.10 Trinnov
 - 13.10.1 Trinnov Company Information
- 13.10.2 Trinnov Network Music Streamers and Audio Players Product Portfolios and Specifications
 - 13.10.3 Trinnov Network Music Streamers and Audio Players Sales, Revenue, Price



- and Gross Margin (2019-2024)
 - 13.10.4 Trinnov Main Business Overview
 - 13.10.5 Trinnov Latest Developments
- 13.11 Meridian
- 13.11.1 Meridian Company Information
- 13.11.2 Meridian Network Music Streamers and Audio Players Product Portfolios and Specifications
- 13.11.3 Meridian Network Music Streamers and Audio Players Sales, Revenue, Price and Gross Margin (2019-2024)
 - 13.11.4 Meridian Main Business Overview
 - 13.11.5 Meridian Latest Developments
- 13.12 Argon Audio
- 13.12.1 Argon Audio Company Information
- 13.12.2 Argon Audio Network Music Streamers and Audio Players Product Portfolios and Specifications
- 13.12.3 Argon Audio Network Music Streamers and Audio Players Sales, Revenue, Price and Gross Margin (2019-2024)
 - 13.12.4 Argon Audio Main Business Overview
 - 13.12.5 Argon Audio Latest Developments
- 13.13 Innuos
 - 13.13.1 Innuos Company Information
- 13.13.2 Innuos Network Music Streamers and Audio Players Product Portfolios and Specifications
- 13.13.3 Innuos Network Music Streamers and Audio Players Sales, Revenue, Price and Gross Margin (2019-2024)
 - 13.13.4 Innuos Main Business Overview
 - 13.13.5 Innuos Latest Developments

14 RESEARCH FINDINGS AND CONCLUSION

LIST OFTABLES

- Table 1. Network Music Streamers and Audio Players Annual Sales CAGR by Geographic Region (2019, 2023 & 2030) & (\$ millions)
- Table 2. Network Music Streamers and Audio Players Annual Sales CAGR by Country/Region (2019, 2023 & 2030) & (\$ millions)
- Table 3. Major Players of iOS Control
- Table 4. Major Players of Android Control



- Table 5. Major Players of Windows Control
- Table 6. Major Players of Others
- Table 7. Global Network Music Streamers and Audio Players Sales byType (2019-2024) & (Units)
- Table 8. Global Network Music Streamers and Audio Players Sales Market Share byType (2019-2024)
- Table 9. Global Network Music Streamers and Audio Players Revenue byType (2019-2024) & (\$ million)
- Table 10. Global Network Music Streamers and Audio Players Revenue Market Share byType (2019-2024)
- Table 11. Global Network Music Streamers and Audio Players Sale Price byType (2019-2024) & (US\$/Unit)
- Table 12. Global Network Music Streamers and Audio Players Sale by Application (2019-2024) & (Units)
- Table 13. Global Network Music Streamers and Audio Players Sale Market Share by Application (2019-2024)
- Table 14. Global Network Music Streamers and Audio Players Revenue by Application (2019-2024) & (\$ million)
- Table 15. Global Network Music Streamers and Audio Players Revenue Market Share by Application (2019-2024)
- Table 16. Global Network Music Streamers and Audio Players Sale Price by Application (2019-2024) & (US\$/Unit)
- Table 17. Global Network Music Streamers and Audio Players Sales by Company (2019-2024) & (Units)
- Table 18. Global Network Music Streamers and Audio Players Sales Market Share by Company (2019-2024)
- Table 19. Global Network Music Streamers and Audio Players Revenue by Company (2019-2024) & (\$ millions)
- Table 20. Global Network Music Streamers and Audio Players Revenue Market Share by Company (2019-2024)
- Table 21. Global Network Music Streamers and Audio Players Sale Price by Company (2019-2024) & (US\$/Unit)
- Table 22. Key Manufacturers Network Music Streamers and Audio Players Producing Area Distribution and Sales Area
- Table 23. Players Network Music Streamers and Audio Players Products Offered
- Table 24. Network Music Streamers and Audio Players Concentration Ratio (CR3, CR5 and CR10) & (2019-2024)
- Table 25. New Products and Potential Entrants
- Table 26. Market M&A Activity & Strategy



- Table 27. Global Network Music Streamers and Audio Players Sales by Geographic Region (2019-2024) & (Units)
- Table 28. Global Network Music Streamers and Audio Players Sales Market Share Geographic Region (2019-2024)
- Table 29. Global Network Music Streamers and Audio Players Revenue by Geographic Region (2019-2024) & (\$ millions)
- Table 30. Global Network Music Streamers and Audio Players Revenue Market Share by Geographic Region (2019-2024)
- Table 31. Global Network Music Streamers and Audio Players Sales by Country/Region (2019-2024) & (Units)
- Table 32. Global Network Music Streamers and Audio Players Sales Market Share by Country/Region (2019-2024)
- Table 33. Global Network Music Streamers and Audio Players Revenue by Country/Region (2019-2024) & (\$ millions)
- Table 34. Global Network Music Streamers and Audio Players Revenue Market Share by Country/Region (2019-2024)
- Table 35. Americas Network Music Streamers and Audio Players Sales by Country (2019-2024) & (Units)
- Table 36. Americas Network Music Streamers and Audio Players Sales Market Share by Country (2019-2024)
- Table 37. Americas Network Music Streamers and Audio Players Revenue by Country (2019-2024) & (\$ millions)
- Table 38. Americas Network Music Streamers and Audio Players Sales byType (2019-2024) & (Units)
- Table 39. Americas Network Music Streamers and Audio Players Sales by Application (2019-2024) & (Units)
- Table 40. APAC Network Music Streamers and Audio Players Sales by Region (2019-2024) & (Units)
- Table 41. APAC Network Music Streamers and Audio Players Sales Market Share by Region (2019-2024)
- Table 42. APAC Network Music Streamers and Audio Players Revenue by Region (2019-2024) & (\$ millions)
- Table 43. APAC Network Music Streamers and Audio Players Sales byType (2019-2024) & (Units)
- Table 44. APAC Network Music Streamers and Audio Players Sales by Application (2019-2024) & (Units)
- Table 45. Europe Network Music Streamers and Audio Players Sales by Country (2019-2024) & (Units)
- Table 46. Europe Network Music Streamers and Audio Players Revenue by Country



(2019-2024) & (\$ millions)

Table 47. Europe Network Music Streamers and Audio Players Sales byType (2019-2024) & (Units)

Table 48. Europe Network Music Streamers and Audio Players Sales by Application (2019-2024) & (Units)

Table 49. Middle East & Africa Network Music Streamers and Audio Players Sales by Country (2019-2024) & (Units)

Table 50. Middle East & Africa Network Music Streamers and Audio Players Revenue Market Share by Country (2019-2024)

Table 51. Middle East & Africa Network Music Streamers and Audio Players Sales byType (2019-2024) & (Units)

Table 52. Middle East & Africa Network Music Streamers and Audio Players Sales by Application (2019-2024) & (Units)

Table 53. Key Market Drivers & Growth Opportunities of Network Music Streamers and Audio Players

Table 54. Key Market Challenges & Risks of Network Music Streamers and Audio Players

Table 55. Key IndustryTrends of Network Music Streamers and Audio Players

Table 56. Network Music Streamers and Audio Players Raw Material

Table 57. Key Suppliers of Raw Materials

Table 58. Network Music Streamers and Audio Players Distributors List

Table 59. Network Music Streamers and Audio Players Customer List

Table 60. Global Network Music Streamers and Audio Players SalesForecast by Region (2025-2030) & (Units)

Table 61. Global Network Music Streamers and Audio Players RevenueForecast by Region (2025-2030) & (\$ millions)

Table 62. Americas Network Music Streamers and Audio Players SalesForecast by Country (2025-2030) & (Units)

Table 63. Americas Network Music Streamers and Audio Players Annual RevenueForecast by Country (2025-2030) & (\$ millions)

Table 64. APAC Network Music Streamers and Audio Players SalesForecast by Region (2025-2030) & (Units)

Table 65. APAC Network Music Streamers and Audio Players Annual RevenueForecast by Region (2025-2030) & (\$ millions)

Table 66. Europe Network Music Streamers and Audio Players SalesForecast by Country (2025-2030) & (Units)

Table 67. Europe Network Music Streamers and Audio Players RevenueForecast by Country (2025-2030) & (\$ millions)

Table 68. Middle East & Africa Network Music Streamers and Audio Players



SalesForecast by Country (2025-2030) & (Units)

Table 69. Middle East & Africa Network Music Streamers and Audio Players RevenueForecast by Country (2025-2030) & (\$ millions)

Table 70. Global Network Music Streamers and Audio Players SalesForecast byType (2025-2030) & (Units)

Table 71. Global Network Music Streamers and Audio Players RevenueForecast byType (2025-2030) & (\$ millions)

Table 72. Global Network Music Streamers and Audio Players SalesForecast by Application (2025-2030) & (Units)

Table 73. Global Network Music Streamers and Audio Players RevenueForecast by Application (2025-2030) & (\$ millions)

Table 74. Bluesound Basic Information, Network Music Streamers and Audio Players Manufacturing Base, Sales Area and Its Competitors

Table 75. Bluesound Network Music Streamers and Audio Players Product Portfolios and Specifications

Table 76. Bluesound Network Music Streamers and Audio Players Sales (Units),

Revenue (\$ Million), Price (US\$/Unit) and Gross Margin (2019-2024)

Table 77. Bluesound Main Business

Table 78. Bluesound Latest Developments

Table 79. Cambridge Audio Basic Information, Network Music Streamers and Audio Players Manufacturing Base, Sales Area and Its Competitors

Table 80. Cambridge Audio Network Music Streamers and Audio Players Product Portfolios and Specifications

Table 81. Cambridge Audio Network Music Streamers and Audio Players Sales (Units),

Revenue (\$ Million), Price (US\$/Unit) and Gross Margin (2019-2024)

Table 82. Cambridge Audio Main Business

Table 83. Cambridge Audio Latest Developments

Table 84. Audiolab Basic Information, Network Music Streamers and Audio Players Manufacturing Base, Sales Area and Its Competitors

Table 85. Audiolab Network Music Streamers and Audio Players Product Portfolios and Specifications

Table 86. Audiolab Network Music Streamers and Audio Players Sales (Units),

Revenue (\$ Million), Price (US\$/Unit) and Gross Margin (2019-2024)

Table 87. Audiolab Main Business

Table 88. Audiolab Latest Developments

Table 89. HiFi Rose Basic Information, Network Music Streamers and Audio Players Manufacturing Base, Sales Area and Its Competitors

Table 90. HiFi Rose Network Music Streamers and Audio Players Product Portfolios and Specifications



Table 91. HiFi Rose Network Music Streamers and Audio Players Sales (Units),

Revenue (\$ Million), Price (US\$/Unit) and Gross Margin (2019-2024)

Table 92. HiFi Rose Main Business

Table 93. HiFi Rose Latest Developments

Table 94. Arcam (Harman) Basic Information, Network Music Streamers and Audio

Players Manufacturing Base, Sales Area and Its Competitors

Table 95. Arcam (Harman) Network Music Streamers and Audio Players Product

Portfolios and Specifications

Table 96. Arcam (Harman) Network Music Streamers and Audio Players Sales (Units),

Revenue (\$ Million), Price (US\$/Unit) and Gross Margin (2019-2024)

Table 97. Arcam (Harman) Main Business

Table 98. Arcam (Harman) Latest Developments

Table 99. Pro-Ject Audio Systems Basic Information, Network Music Streamers and

Audio Players Manufacturing Base, Sales Area and Its Competitors

Table 100. Pro-Ject Audio Systems Network Music Streamers and Audio Players

Product Portfolios and Specifications

Table 101. Pro-Ject Audio Systems Network Music Streamers and Audio Players Sales

(Units), Revenue (\$ Million), Price (US\$/Unit) and Gross Margin (2019-2024)

Table 102. Pro-Ject Audio Systems Main Business

Table 103. Pro-Ject Audio Systems Latest Developments

Table 104. Yamaha Basic Information, Network Music Streamers and Audio Players

Manufacturing Base, Sales Area and Its Competitors

Table 105. Yamaha Network Music Streamers and Audio Players Product Portfolios and

Specifications

Table 106. Yamaha Network Music Streamers and Audio Players Sales (Units),

Revenue (\$ Million), Price (US\$/Unit) and Gross Margin (2019-2024)

Table 107. Yamaha Main Business

Table 108. Yamaha Latest Developments

Table 109. Naim Audio Basic Information, Network Music Streamers and Audio Players

Manufacturing Base, Sales Area and Its Competitors

Table 110. Naim Audio Network Music Streamers and Audio Players Product Portfolios

and Specifications

Table 111. Naim Audio Network Music Streamers and Audio Players Sales (Units),

Revenue (\$ Million), Price (US\$/Unit) and Gross Margin (2019-2024)

Table 112. Naim Audio Main Business

Table 113. Naim Audio Latest Developments

Table 114. Linn Basic Information, Network Music Streamers and Audio Players

Manufacturing Base, Sales Area and Its Competitors

Table 115. Linn Network Music Streamers and Audio Players Product Portfolios and



Specifications

Table 116. Linn Network Music Streamers and Audio Players Sales (Units), Revenue (\$ Million), Price (US\$/Unit) and Gross Margin (2019-2024)

Table 117. Linn Main Business

Table 118. Linn Latest Developments

Table 119.Trinnov Basic Information, Network Music Streamers and Audio Players Manufacturing Base, Sales Area and Its Competitors

Table 120. Trinnov Network Music Streamers and Audio Players Product Portfolios and Specifications

Table 121.Trinnov Network Music Streamers and Audio Players Sales (Units), Revenue (\$ Million), Price (US\$/Unit) and Gross Margin (2019-2024)

Table 122. Trinnov Main Business

Table 123. Trinnov Latest Developments

Table 124. Meridian Basic Information, Network Music Streamers and Audio Players Manufacturing Base, Sales Area and Its Competitors

Table 125. Meridian Network Music Streamers and Audio Players Product Portfolios and Specifications

Table 126. Meridian Network Music Streamers and Audio Players Sales (Units),

Revenue (\$ Million), Price (US\$/Unit) and Gross Margin (2019-2024)

Table 127. Meridian Main Business

Table 128. Meridian Latest Developments

Table 129. Argon Audio Basic Information, Network Music Streamers and Audio Players Manufacturing Base, Sales Area and Its Competitors

Table 130. Argon Audio Network Music Streamers and Audio Players Product Portfolios and Specifications

Table 131. Argon Audio Network Music Streamers and Audio Players Sales (Units),

Revenue (\$ Million), Price (US\$/Unit) and Gross Margin (2019-2024)

Table 132. Argon Audio Main Business

Table 133. Argon Audio Latest Developments

Table 134. Innuos Basic Information, Network Music Streamers and Audio Players Manufacturing Base, Sales Area and Its Competitors

Table 135. Innuos Network Music Streamers and Audio Players Product Portfolios and Specifications

Table 136. Innuos Network Music Streamers and Audio Players Sales (Units), Revenue (\$ Million), Price (US\$/Unit) and Gross Margin (2019-2024)

Table 137. Innuos Main Business

Table 138. Innuos Latest Developments



LIST OFFIGURES

- Figure 1. Picture of Network Music Streamers and Audio Players
- Figure 2. Network Music Streamers and Audio Players Report Years Considered
- Figure 3. Research Objectives
- Figure 4. Research Methodology
- Figure 5. Research Process and Data Source
- Figure 6. Global Network Music Streamers and Audio Players Sales Growth Rate 2019-2030 (Units)
- Figure 7. Global Network Music Streamers and Audio Players Revenue Growth Rate 2019-2030 (\$ millions)
- Figure 8. Network Music Streamers and Audio Players Sales by Geographic Region (2019, 2023 & 2030) & (\$ millions)
- Figure 9. Network Music Streamers and Audio Players Sales Market Share by Country/Region (2023)
- Figure 10. Network Music Streamers and Audio Players Sales Market Share by Country/Region (2019, 2023 & 2030)
- Figure 11. Product Picture of iOS Control
- Figure 12. Product Picture of Android Control
- Figure 13. Product Picture of Windows Control
- Figure 14. Product Picture of Others
- Figure 15. Global Network Music Streamers and Audio Players Sales Market Share byType in 2023
- Figure 16. Global Network Music Streamers and Audio Players Revenue Market Share byType (2019-2024)
- Figure 17. Network Music Streamers and Audio Players Consumed in Home Use
- Figure 18. Global Network Music Streamers and Audio Players Market: Home Use (2019-2024) & (Units)
- Figure 19. Network Music Streamers and Audio Players Consumed in Commercial Use
- Figure 20. Global Network Music Streamers and Audio Players Market: Commercial Use (2019-2024) & (Units)
- Figure 21. Global Network Music Streamers and Audio Players Sale Market Share by Application (2023)
- Figure 22. Global Network Music Streamers and Audio Players Revenue Market Share by Application in 2023
- Figure 23. Network Music Streamers and Audio Players Sales by Company in 2023 (Units)
- Figure 24. Global Network Music Streamers and Audio Players Sales Market Share by



Company in 2023

Figure 25. Network Music Streamers and Audio Players Revenue by Company in 2023 (\$ millions)

Figure 26. Global Network Music Streamers and Audio Players Revenue Market Share by Company in 2023

Figure 27. Global Network Music Streamers and Audio Players Sales Market Share by Geographic Region (2019-2024)

Figure 28. Global Network Music Streamers and Audio Players Revenue Market Share by Geographic Region in 2023

Figure 29. Americas Network Music Streamers and Audio Players Sales 2019-2024 (Units)

Figure 30. Americas Network Music Streamers and Audio Players Revenue 2019-2024 (\$ millions)

Figure 31. APAC Network Music Streamers and Audio Players Sales 2019-2024 (Units)

Figure 32. APAC Network Music Streamers and Audio Players Revenue 2019-2024 (\$ millions)

Figure 33. Europe Network Music Streamers and Audio Players Sales 2019-2024 (Units)

Figure 34. Europe Network Music Streamers and Audio Players Revenue 2019-2024 (\$ millions)

Figure 35. Middle East & Africa Network Music Streamers and Audio Players Sales 2019-2024 (Units)

Figure 36. Middle East & Africa Network Music Streamers and Audio Players Revenue 2019-2024 (\$ millions)

Figure 37. Americas Network Music Streamers and Audio Players Sales Market Share by Country in 2023

Figure 38. Americas Network Music Streamers and Audio Players Revenue Market Share by Country (2019-2024)

Figure 39. Americas Network Music Streamers and Audio Players Sales Market Share byType (2019-2024)

Figure 40. Americas Network Music Streamers and Audio Players Sales Market Share by Application (2019-2024)

Figure 41. United States Network Music Streamers and Audio Players Revenue Growth 2019-2024 (\$ millions)

Figure 42. Canada Network Music Streamers and Audio Players Revenue Growth 2019-2024 (\$ millions)

Figure 43. Mexico Network Music Streamers and Audio Players Revenue Growth 2019-2024 (\$ millions)

Figure 44. Brazil Network Music Streamers and Audio Players Revenue Growth



2019-2024 (\$ millions)

Figure 45. APAC Network Music Streamers and Audio Players Sales Market Share by Region in 2023

Figure 46. APAC Network Music Streamers and Audio Players Revenue Market Share by Region (2019-2024)

Figure 47. APAC Network Music Streamers and Audio Players Sales Market Share byType (2019-2024)

Figure 48. APAC Network Music Streamers and Audio Players Sales Market Share by Application (2019-2024)

Figure 49. China Network Music Streamers and Audio Players Revenue Growth 2019-2024 (\$ millions)

Figure 50. Japan Network Music Streamers and Audio Players Revenue Growth 2019-2024 (\$ millions)

Figure 51. South Korea Network Music Streamers and Audio Players Revenue Growth 2019-2024 (\$ millions)

Figure 52. Southeast Asia Network Music Streamers and Audio Players Revenue Growth 2019-2024 (\$ millions)

Figure 53. India Network Music Streamers and Audio Players Revenue Growth 2019-2024 (\$ millions)

Figure 54. Australia Network Music Streamers and Audio Players Revenue Growth 2019-2024 (\$ millions)

Figure 55. ChinaTaiwan Network Music Streamers and Audio Players Revenue Growth 2019-2024 (\$ millions)

Figure 56. Europe Network Music Streamers and Audio Players Sales Market Share by Country in 2023

Figure 57. Europe Network Music Streamers and Audio Players Revenue Market Share by Country (2019-2024)

Figure 58. Europe Network Music Streamers and Audio Players Sales Market Share byType (2019-2024)

Figure 59. Europe Network Music Streamers and Audio Players Sales Market Share by Application (2019-2024)

Figure 60. Germany Network Music Streamers and Audio Players Revenue Growth 2019-2024 (\$ millions)

Figure 61.France Network Music Streamers and Audio Players Revenue Growth 2019-2024 (\$ millions)

Figure 62. UK Network Music Streamers and Audio Players Revenue Growth 2019-2024 (\$ millions)

Figure 63. Italy Network Music Streamers and Audio Players Revenue Growth 2019-2024 (\$ millions)



Figure 64. Russia Network Music Streamers and Audio Players Revenue Growth 2019-2024 (\$ millions)

Figure 65. Middle East & Africa Network Music Streamers and Audio Players Sales Market Share by Country (2019-2024)

Figure 66. Middle East & Africa Network Music Streamers and Audio Players Sales Market Share byType (2019-2024)

Figure 67. Middle East & Africa Network Music Streamers and Audio Players Sales Market Share by Application (2019-2024)

Figure 68. Egypt Network Music Streamers and Audio Players Revenue Growth 2019-2024 (\$ millions)

Figure 69. South Africa Network Music Streamers and Audio Players Revenue Growth 2019-2024 (\$ millions)

Figure 70. Israel Network Music Streamers and Audio Players Revenue Growth 2019-2024 (\$ millions)

Figure 71.Turkey Network Music Streamers and Audio Players Revenue Growth 2019-2024 (\$ millions)

Figure 72. GCC Countries Network Music Streamers and Audio Players Revenue Growth 2019-2024 (\$ millions)

Figure 73. Manufacturing Cost Structure Analysis of Network Music Streamers and Audio Players in 2023

Figure 74. Manufacturing Process Analysis of Network Music Streamers and Audio Players

Figure 75. Industry Chain Structure of Network Music Streamers and Audio Players Figure 76. Channels of Distribution

Figure 77. Global Network Music Streamers and Audio Players Sales MarketForecast by Region (2025-2030)

Figure 78. Global Network Music Streamers and Audio Players Revenue Market ShareForecast by Region (2025-2030)

Figure 79. Global Network Music Streamers and Audio Players Sales Market ShareForecast byType (2025-2030)

Figure 80. Global Network Music Streamers and Audio Players Revenue Market ShareForecast byType (2025-2030)

Figure 81. Global Network Music Streamers and Audio Players Sales Market ShareForecast by Application (2025-2030)

Figure 82. Global Network Music Streamers and Audio Players Revenue Market ShareForecast by Application (2025-2030)



I would like to order

Product name: Global Network Music Streamers and Audio Players Market Growth 2024-2030

Product link: https://marketpublishers.com/r/GD12C1E94E8DEN.html

Price: US\$ 3,660.00 (Single User License / Electronic Delivery)

If you want to order Corporate License or Hard Copy, please, contact our Customer

Service:

info@marketpublishers.com

Payment

To pay by Credit Card (Visa, MasterCard, American Express, PayPal), please, click button on product page https://marketpublishers.com/r/GD12C1E94E8DEN.html

To pay by Wire Transfer, please, fill in your contact details in the form below:

First name:	
Last name:	
Email:	
Company:	
Address:	
City:	
Zip code:	
Country:	
Tel:	
Fax:	
Your message:	
	**All fields are required
	Custumer signature

Please, note that by ordering from marketpublishers.com you are agreeing to our Terms & Conditions at https://marketpublishers.com/docs/terms.html

To place an order via fax simply print this form, fill in the information below and fax the completed form to +44 20 7900 3970