

# Global Neoprene Diving Socks Market Growth 2024-2030

https://marketpublishers.com/r/G773C8A6C0DBEN.html

Date: February 2024

Pages: 133

Price: US\$ 3,660.00 (Single User License)

ID: G773C8A6C0DBEN

# **Abstracts**

The report requires updating with new data and is sent in 48 hours after order is placed.

According to our LPI (LP Information) latest study, the global Neoprene Diving Socks market size was valued at US\$ million in 2023. With growing demand in downstream market, the Neoprene Diving Socks is forecast to a readjusted size of US\$ million by 2030 with a CAGR of % during review period.

The research report highlights the growth potential of the global Neoprene Diving Socks market. Neoprene Diving Socks are expected to show stable growth in the future market. However, product differentiation, reducing costs, and supply chain optimization remain crucial for the widespread adoption of Neoprene Diving Socks. Market players need to invest in research and development, forge strategic partnerships, and align their offerings with evolving consumer preferences to capitalize on the immense opportunities presented by the Neoprene Diving Socks market.

#### Key Features:

The report on Neoprene Diving Socks market reflects various aspects and provide valuable insights into the industry.

Market Size and Growth: The research report provide an overview of the current size and growth of the Neoprene Diving Socks market. It may include historical data, market segmentation by Type (e.g., Dry Diving Socks, General Diving Socks), and regional breakdowns.

Market Drivers and Challenges: The report can identify and analyse the factors driving



the growth of the Neoprene Diving Socks market, such as government regulations, environmental concerns, technological advancements, and changing consumer preferences. It can also highlight the challenges faced by the industry, including infrastructure limitations, range anxiety, and high upfront costs.

Competitive Landscape: The research report provides analysis of the competitive landscape within the Neoprene Diving Socks market. It includes profiles of key players, their market share, strategies, and product offerings. The report can also highlight emerging players and their potential impact on the market.

Technological Developments: The research report can delve into the latest technological developments in the Neoprene Diving Socks industry. This include advancements in Neoprene Diving Socks technology, Neoprene Diving Socks new entrants, Neoprene Diving Socks new investment, and other innovations that are shaping the future of Neoprene Diving Socks.

Downstream Procumbent Preference: The report can shed light on customer procumbent behaviour and adoption trends in the Neoprene Diving Socks market. It includes factors influencing customer 'purchasing decisions, preferences for Neoprene Diving Socks product.

Government Policies and Incentives: The research report analyse the impact of government policies and incentives on the Neoprene Diving Socks market. This may include an assessment of regulatory frameworks, subsidies, tax incentives, and other measures aimed at promoting Neoprene Diving Socks market. The report also evaluates the effectiveness of these policies in driving market growth.

Environmental Impact and Sustainability: The research report assess the environmental impact and sustainability aspects of the Neoprene Diving Socks market.

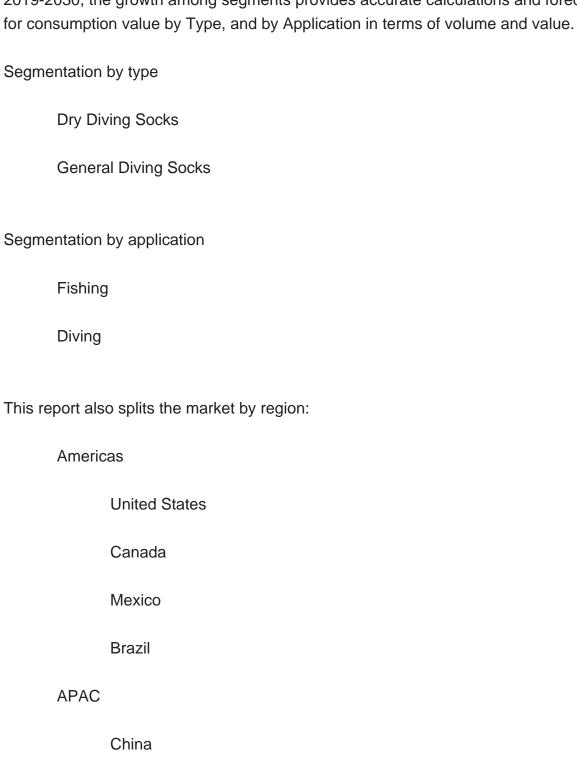
Market Forecasts and Future Outlook: Based on the analysis conducted, the research report provide market forecasts and outlook for the Neoprene Diving Socks industry. This includes projections of market size, growth rates, regional trends, and predictions on technological advancements and policy developments.

Recommendations and Opportunities: The report conclude with recommendations for industry stakeholders, policymakers, and investors. It highlights potential opportunities for market players to capitalize on emerging trends, overcome challenges, and contribute to the growth and development of the Neoprene Diving Socks market.



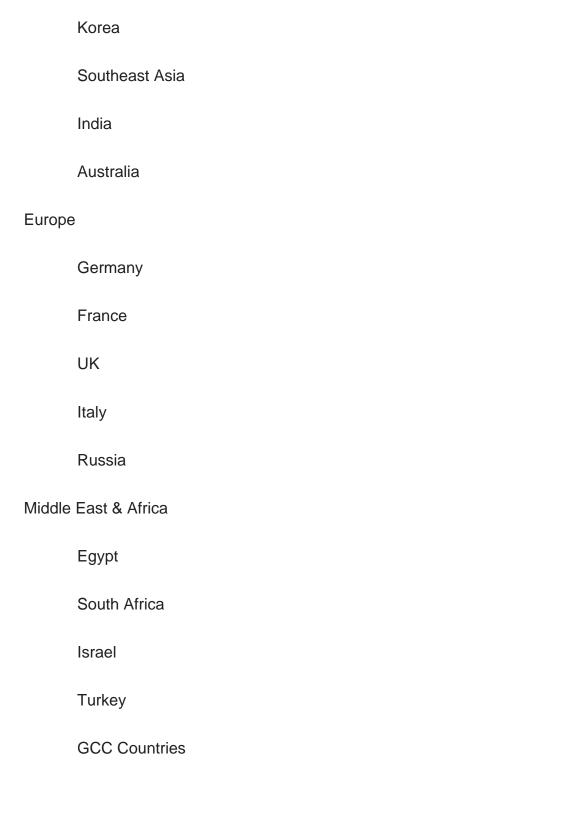
# Market Segmentation:

Neoprene Diving Socks market is split by Type and by Application. For the period 2019-2030, the growth among segments provides accurate calculations and forecasts for consumption value by Type, and by Application in terms of volume and value.



Japan

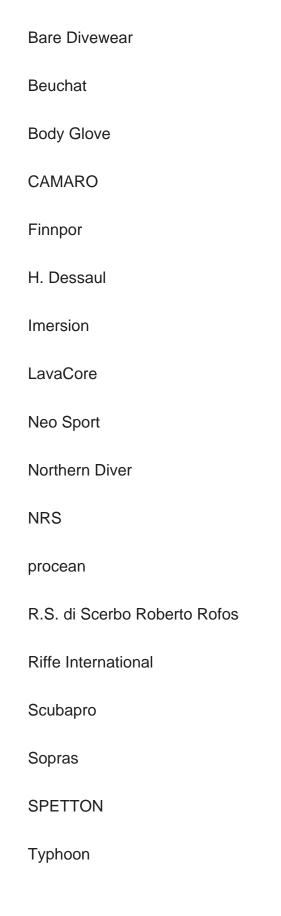




The below companies that are profiled have been selected based on inputs gathered from primary experts and analyzing the company's coverage, product portfolio, its market penetration.

Aqua Lung





Key Questions Addressed in this Report



What is the 10-year outlook for the global Neoprene Diving Socks market?

What factors are driving Neoprene Diving Socks market growth, globally and by region?

Which technologies are poised for the fastest growth by market and region?

How do Neoprene Diving Socks market opportunities vary by end market size?

How does Neoprene Diving Socks break out type, application?



# **Contents**

#### 1 SCOPE OF THE REPORT

- 1.1 Market Introduction
- 1.2 Years Considered
- 1.3 Research Objectives
- 1.4 Market Research Methodology
- 1.5 Research Process and Data Source
- 1.6 Economic Indicators
- 1.7 Currency Considered
- 1.8 Market Estimation Caveats

#### 2 EXECUTIVE SUMMARY

- 2.1 World Market Overview
  - 2.1.1 Global Neoprene Diving Socks Annual Sales 2019-2030
- 2.1.2 World Current & Future Analysis for Neoprene Diving Socks by Geographic Region, 2019, 2023 & 2030
- 2.1.3 World Current & Future Analysis for Neoprene Diving Socks by Country/Region, 2019, 2023 & 2030
- 2.2 Neoprene Diving Socks Segment by Type
  - 2.2.1 Dry Diving Socks
  - 2.2.2 General Diving Socks
- 2.3 Neoprene Diving Socks Sales by Type
  - 2.3.1 Global Neoprene Diving Socks Sales Market Share by Type (2019-2024)
  - 2.3.2 Global Neoprene Diving Socks Revenue and Market Share by Type (2019-2024)
  - 2.3.3 Global Neoprene Diving Socks Sale Price by Type (2019-2024)
- 2.4 Neoprene Diving Socks Segment by Application
  - 2.4.1 Fishing
  - 2.4.2 Diving
- 2.5 Neoprene Diving Socks Sales by Application
  - 2.5.1 Global Neoprene Diving Socks Sale Market Share by Application (2019-2024)
- 2.5.2 Global Neoprene Diving Socks Revenue and Market Share by Application (2019-2024)
  - 2.5.3 Global Neoprene Diving Socks Sale Price by Application (2019-2024)

#### 3 GLOBAL NEOPRENE DIVING SOCKS BY COMPANY



- 3.1 Global Neoprene Diving Socks Breakdown Data by Company
  - 3.1.1 Global Neoprene Diving Socks Annual Sales by Company (2019-2024)
  - 3.1.2 Global Neoprene Diving Socks Sales Market Share by Company (2019-2024)
- 3.2 Global Neoprene Diving Socks Annual Revenue by Company (2019-2024)
  - 3.2.1 Global Neoprene Diving Socks Revenue by Company (2019-2024)
- 3.2.2 Global Neoprene Diving Socks Revenue Market Share by Company (2019-2024)
- 3.3 Global Neoprene Diving Socks Sale Price by Company
- 3.4 Key Manufacturers Neoprene Diving Socks Producing Area Distribution, Sales Area, Product Type
  - 3.4.1 Key Manufacturers Neoprene Diving Socks Product Location Distribution
  - 3.4.2 Players Neoprene Diving Socks Products Offered
- 3.5 Market Concentration Rate Analysis
  - 3.5.1 Competition Landscape Analysis
  - 3.5.2 Concentration Ratio (CR3, CR5 and CR10) & (2019-2024)
- 3.6 New Products and Potential Entrants
- 3.7 Mergers & Acquisitions, Expansion

# 4 WORLD HISTORIC REVIEW FOR NEOPRENE DIVING SOCKS BY GEOGRAPHIC REGION

- 4.1 World Historic Neoprene Diving Socks Market Size by Geographic Region (2019-2024)
- 4.1.1 Global Neoprene Diving Socks Annual Sales by Geographic Region (2019-2024)
- 4.1.2 Global Neoprene Diving Socks Annual Revenue by Geographic Region (2019-2024)
- 4.2 World Historic Neoprene Diving Socks Market Size by Country/Region (2019-2024)
  - 4.2.1 Global Neoprene Diving Socks Annual Sales by Country/Region (2019-2024)
  - 4.2.2 Global Neoprene Diving Socks Annual Revenue by Country/Region (2019-2024)
- 4.3 Americas Neoprene Diving Socks Sales Growth
- 4.4 APAC Neoprene Diving Socks Sales Growth
- 4.5 Europe Neoprene Diving Socks Sales Growth
- 4.6 Middle East & Africa Neoprene Diving Socks Sales Growth

#### **5 AMERICAS**

- 5.1 Americas Neoprene Diving Socks Sales by Country
  - 5.1.1 Americas Neoprene Diving Socks Sales by Country (2019-2024)
  - 5.1.2 Americas Neoprene Diving Socks Revenue by Country (2019-2024)
- 5.2 Americas Neoprene Diving Socks Sales by Type



- 5.3 Americas Neoprene Diving Socks Sales by Application
- 5.4 United States
- 5.5 Canada
- 5.6 Mexico
- 5.7 Brazil

#### 6 APAC

- 6.1 APAC Neoprene Diving Socks Sales by Region
  - 6.1.1 APAC Neoprene Diving Socks Sales by Region (2019-2024)
  - 6.1.2 APAC Neoprene Diving Socks Revenue by Region (2019-2024)
- 6.2 APAC Neoprene Diving Socks Sales by Type
- 6.3 APAC Neoprene Diving Socks Sales by Application
- 6.4 China
- 6.5 Japan
- 6.6 South Korea
- 6.7 Southeast Asia
- 6.8 India
- 6.9 Australia
- 6.10 China Taiwan

#### **7 EUROPE**

- 7.1 Europe Neoprene Diving Socks by Country
- 7.1.1 Europe Neoprene Diving Socks Sales by Country (2019-2024)
- 7.1.2 Europe Neoprene Diving Socks Revenue by Country (2019-2024)
- 7.2 Europe Neoprene Diving Socks Sales by Type
- 7.3 Europe Neoprene Diving Socks Sales by Application
- 7.4 Germany
- 7.5 France
- 7.6 UK
- 7.7 Italy
- 7.8 Russia

### **8 MIDDLE EAST & AFRICA**

- 8.1 Middle East & Africa Neoprene Diving Socks by Country
  - 8.1.1 Middle East & Africa Neoprene Diving Socks Sales by Country (2019-2024)
  - 8.1.2 Middle East & Africa Neoprene Diving Socks Revenue by Country (2019-2024)



- 8.2 Middle East & Africa Neoprene Diving Socks Sales by Type
- 8.3 Middle East & Africa Neoprene Diving Socks Sales by Application
- 8.4 Egypt
- 8.5 South Africa
- 8.6 Israel
- 8.7 Turkey
- 8.8 GCC Countries

#### 9 MARKET DRIVERS, CHALLENGES AND TRENDS

- 9.1 Market Drivers & Growth Opportunities
- 9.2 Market Challenges & Risks
- 9.3 Industry Trends

#### 10 MANUFACTURING COST STRUCTURE ANALYSIS

- 10.1 Raw Material and Suppliers
- 10.2 Manufacturing Cost Structure Analysis of Neoprene Diving Socks
- 10.3 Manufacturing Process Analysis of Neoprene Diving Socks
- 10.4 Industry Chain Structure of Neoprene Diving Socks

#### 11 MARKETING, DISTRIBUTORS AND CUSTOMER

- 11.1 Sales Channel
  - 11.1.1 Direct Channels
  - 11.1.2 Indirect Channels
- 11.2 Neoprene Diving Socks Distributors
- 11.3 Neoprene Diving Socks Customer

# 12 WORLD FORECAST REVIEW FOR NEOPRENE DIVING SOCKS BY GEOGRAPHIC REGION

- 12.1 Global Neoprene Diving Socks Market Size Forecast by Region
  - 12.1.1 Global Neoprene Diving Socks Forecast by Region (2025-2030)
- 12.1.2 Global Neoprene Diving Socks Annual Revenue Forecast by Region (2025-2030)
- 12.2 Americas Forecast by Country
- 12.3 APAC Forecast by Region
- 12.4 Europe Forecast by Country



- 12.5 Middle East & Africa Forecast by Country
- 12.6 Global Neoprene Diving Socks Forecast by Type
- 12.7 Global Neoprene Diving Socks Forecast by Application

#### 13 KEY PLAYERS ANALYSIS

- 13.1 Aqua Lung
  - 13.1.1 Aqua Lung Company Information
  - 13.1.2 Aqua Lung Neoprene Diving Socks Product Portfolios and Specifications
- 13.1.3 Aqua Lung Neoprene Diving Socks Sales, Revenue, Price and Gross Margin (2019-2024)
  - 13.1.4 Aqua Lung Main Business Overview
  - 13.1.5 Aqua Lung Latest Developments
- 13.2 Bare Divewear
  - 13.2.1 Bare Divewear Company Information
- 13.2.2 Bare Divewear Neoprene Diving Socks Product Portfolios and Specifications
- 13.2.3 Bare Divewear Neoprene Diving Socks Sales, Revenue, Price and Gross Margin (2019-2024)
  - 13.2.4 Bare Divewear Main Business Overview
  - 13.2.5 Bare Divewear Latest Developments
- 13.3 Beuchat
  - 13.3.1 Beuchat Company Information
  - 13.3.2 Beuchat Neoprene Diving Socks Product Portfolios and Specifications
- 13.3.3 Beuchat Neoprene Diving Socks Sales, Revenue, Price and Gross Margin (2019-2024)
  - 13.3.4 Beuchat Main Business Overview
  - 13.3.5 Beuchat Latest Developments
- 13.4 Body Glove
  - 13.4.1 Body Glove Company Information
  - 13.4.2 Body Glove Neoprene Diving Socks Product Portfolios and Specifications
- 13.4.3 Body Glove Neoprene Diving Socks Sales, Revenue, Price and Gross Margin (2019-2024)
  - 13.4.4 Body Glove Main Business Overview
  - 13.4.5 Body Glove Latest Developments
- 13.5 CAMARO
  - 13.5.1 CAMARO Company Information
  - 13.5.2 CAMARO Neoprene Diving Socks Product Portfolios and Specifications
- 13.5.3 CAMARO Neoprene Diving Socks Sales, Revenue, Price and Gross Margin (2019-2024)



- 13.5.4 CAMARO Main Business Overview
- 13.5.5 CAMARO Latest Developments
- 13.6 Finnpor
  - 13.6.1 Finnpor Company Information
  - 13.6.2 Finnpor Neoprene Diving Socks Product Portfolios and Specifications
- 13.6.3 Finnpor Neoprene Diving Socks Sales, Revenue, Price and Gross Margin (2019-2024)
  - 13.6.4 Finnpor Main Business Overview
  - 13.6.5 Finnpor Latest Developments
- 13.7 H. Dessaul
  - 13.7.1 H. Dessaul Company Information
  - 13.7.2 H. Dessaul Neoprene Diving Socks Product Portfolios and Specifications
- 13.7.3 H. Dessaul Neoprene Diving Socks Sales, Revenue, Price and Gross Margin (2019-2024)
  - 13.7.4 H. Dessaul Main Business Overview
  - 13.7.5 H. Dessaul Latest Developments
- 13.8 Imersion
  - 13.8.1 Imersion Company Information
  - 13.8.2 Imersion Neoprene Diving Socks Product Portfolios and Specifications
- 13.8.3 Imersion Neoprene Diving Socks Sales, Revenue, Price and Gross Margin (2019-2024)
  - 13.8.4 Imersion Main Business Overview
  - 13.8.5 Imersion Latest Developments
- 13.9 LavaCore
  - 13.9.1 LavaCore Company Information
  - 13.9.2 LavaCore Neoprene Diving Socks Product Portfolios and Specifications
- 13.9.3 LavaCore Neoprene Diving Socks Sales, Revenue, Price and Gross Margin (2019-2024)
  - 13.9.4 LavaCore Main Business Overview
  - 13.9.5 LavaCore Latest Developments
- 13.10 Neo Sport
  - 13.10.1 Neo Sport Company Information
  - 13.10.2 Neo Sport Neoprene Diving Socks Product Portfolios and Specifications
- 13.10.3 Neo Sport Neoprene Diving Socks Sales, Revenue, Price and Gross Margin (2019-2024)
  - 13.10.4 Neo Sport Main Business Overview
  - 13.10.5 Neo Sport Latest Developments
- 13.11 Northern Diver
- 13.11.1 Northern Diver Company Information



- 13.11.2 Northern Diver Neoprene Diving Socks Product Portfolios and Specifications
- 13.11.3 Northern Diver Neoprene Diving Socks Sales, Revenue, Price and Gross Margin (2019-2024)
  - 13.11.4 Northern Diver Main Business Overview
  - 13.11.5 Northern Diver Latest Developments
- 13.12 NRS
  - 13.12.1 NRS Company Information
  - 13.12.2 NRS Neoprene Diving Socks Product Portfolios and Specifications
- 13.12.3 NRS Neoprene Diving Socks Sales, Revenue, Price and Gross Margin (2019-2024)
  - 13.12.4 NRS Main Business Overview
  - 13.12.5 NRS Latest Developments
- 13.13 procean
  - 13.13.1 procean Company Information
- 13.13.2 procean Neoprene Diving Socks Product Portfolios and Specifications
- 13.13.3 procean Neoprene Diving Socks Sales, Revenue, Price and Gross Margin (2019-2024)
  - 13.13.4 procean Main Business Overview
  - 13.13.5 procean Latest Developments
- 13.14 R.S. di Scerbo Roberto Rofos
  - 13.14.1 R.S. di Scerbo Roberto Rofos Company Information
- 13.14.2 R.S. di Scerbo Roberto Rofos Neoprene Diving Socks Product Portfolios and Specifications
- 13.14.3 R.S. di Scerbo Roberto Rofos Neoprene Diving Socks Sales, Revenue, Price and Gross Margin (2019-2024)
  - 13.14.4 R.S. di Scerbo Roberto Rofos Main Business Overview
  - 13.14.5 R.S. di Scerbo Roberto Rofos Latest Developments
- 13.15 Riffe International
  - 13.15.1 Riffe International Company Information
- 13.15.2 Riffe International Neoprene Diving Socks Product Portfolios and Specifications
- 13.15.3 Riffe International Neoprene Diving Socks Sales, Revenue, Price and Gross Margin (2019-2024)
  - 13.15.4 Riffe International Main Business Overview
  - 13.15.5 Riffe International Latest Developments
- 13.16 Scubapro
  - 13.16.1 Scubapro Company Information
  - 13.16.2 Scubapro Neoprene Diving Socks Product Portfolios and Specifications
- 13.16.3 Scubapro Neoprene Diving Socks Sales, Revenue, Price and Gross Margin



#### (2019-2024)

- 13.16.4 Scubapro Main Business Overview
- 13.16.5 Scubapro Latest Developments
- 13.17 Sopras
  - 13.17.1 Sopras Company Information
  - 13.17.2 Sopras Neoprene Diving Socks Product Portfolios and Specifications
- 13.17.3 Sopras Neoprene Diving Socks Sales, Revenue, Price and Gross Margin (2019-2024)
  - 13.17.4 Sopras Main Business Overview
  - 13.17.5 Sopras Latest Developments
- **13.18 SPETTON** 
  - 13.18.1 SPETTON Company Information
  - 13.18.2 SPETTON Neoprene Diving Socks Product Portfolios and Specifications
- 13.18.3 SPETTON Neoprene Diving Socks Sales, Revenue, Price and Gross Margin (2019-2024)
  - 13.18.4 SPETTON Main Business Overview
  - 13.18.5 SPETTON Latest Developments
- 13.19 Typhoon
  - 13.19.1 Typhoon Company Information
  - 13.19.2 Typhoon Neoprene Diving Socks Product Portfolios and Specifications
- 13.19.3 Typhoon Neoprene Diving Socks Sales, Revenue, Price and Gross Margin (2019-2024)
  - 13.19.4 Typhoon Main Business Overview
  - 13.19.5 Typhoon Latest Developments

#### 14 RESEARCH FINDINGS AND CONCLUSION



# **List Of Tables**

#### LIST OF TABLES

- Table 1. Neoprene Diving Socks Annual Sales CAGR by Geographic Region (2019, 2023 & 2030) & (\$ millions)
- Table 2. Neoprene Diving Socks Annual Sales CAGR by Country/Region (2019, 2023 & 2030) & (\$ millions)
- Table 3. Major Players of Dry Diving Socks
- Table 4. Major Players of General Diving Socks
- Table 5. Global Neoprene Diving Socks Sales by Type (2019-2024) & (K Pairs)
- Table 6. Global Neoprene Diving Socks Sales Market Share by Type (2019-2024)
- Table 7. Global Neoprene Diving Socks Revenue by Type (2019-2024) & (\$ million)
- Table 8. Global Neoprene Diving Socks Revenue Market Share by Type (2019-2024)
- Table 9. Global Neoprene Diving Socks Sale Price by Type (2019-2024) & (USD/Pair)
- Table 10. Global Neoprene Diving Socks Sales by Application (2019-2024) & (K Pairs)
- Table 11. Global Neoprene Diving Socks Sales Market Share by Application (2019-2024)
- Table 12. Global Neoprene Diving Socks Revenue by Application (2019-2024)
- Table 13. Global Neoprene Diving Socks Revenue Market Share by Application (2019-2024)
- Table 14. Global Neoprene Diving Socks Sale Price by Application (2019-2024) & (USD/Pair)
- Table 15. Global Neoprene Diving Socks Sales by Company (2019-2024) & (K Pairs)
- Table 16. Global Neoprene Diving Socks Sales Market Share by Company (2019-2024)
- Table 17. Global Neoprene Diving Socks Revenue by Company (2019-2024) (\$ Millions)
- Table 18. Global Neoprene Diving Socks Revenue Market Share by Company (2019-2024)
- Table 19. Global Neoprene Diving Socks Sale Price by Company (2019-2024) & (USD/Pair)
- Table 20. Key Manufacturers Neoprene Diving Socks Producing Area Distribution and Sales Area
- Table 21. Players Neoprene Diving Socks Products Offered
- Table 22. Neoprene Diving Socks Concentration Ratio (CR3, CR5 and CR10) & (2019-2024)
- Table 23. New Products and Potential Entrants
- Table 24. Mergers & Acquisitions, Expansion
- Table 25. Global Neoprene Diving Socks Sales by Geographic Region (2019-2024) &



#### (K Pairs)

- Table 26. Global Neoprene Diving Socks Sales Market Share Geographic Region (2019-2024)
- Table 27. Global Neoprene Diving Socks Revenue by Geographic Region (2019-2024) & (\$ millions)
- Table 28. Global Neoprene Diving Socks Revenue Market Share by Geographic Region (2019-2024)
- Table 29. Global Neoprene Diving Socks Sales by Country/Region (2019-2024) & (K Pairs)
- Table 30. Global Neoprene Diving Socks Sales Market Share by Country/Region (2019-2024)
- Table 31. Global Neoprene Diving Socks Revenue by Country/Region (2019-2024) & (\$ millions)
- Table 32. Global Neoprene Diving Socks Revenue Market Share by Country/Region (2019-2024)
- Table 33. Americas Neoprene Diving Socks Sales by Country (2019-2024) & (K Pairs)
- Table 34. Americas Neoprene Diving Socks Sales Market Share by Country (2019-2024)
- Table 35. Americas Neoprene Diving Socks Revenue by Country (2019-2024) & (\$ Millions)
- Table 36. Americas Neoprene Diving Socks Revenue Market Share by Country (2019-2024)
- Table 37. Americas Neoprene Diving Socks Sales by Type (2019-2024) & (K Pairs)
- Table 38. Americas Neoprene Diving Socks Sales by Application (2019-2024) & (K Pairs)
- Table 39. APAC Neoprene Diving Socks Sales by Region (2019-2024) & (K Pairs)
- Table 40. APAC Neoprene Diving Socks Sales Market Share by Region (2019-2024)
- Table 41. APAC Neoprene Diving Socks Revenue by Region (2019-2024) & (\$ Millions)
- Table 42. APAC Neoprene Diving Socks Revenue Market Share by Region (2019-2024)
- Table 43. APAC Neoprene Diving Socks Sales by Type (2019-2024) & (K Pairs)
- Table 44. APAC Neoprene Diving Socks Sales by Application (2019-2024) & (K Pairs)
- Table 45. Europe Neoprene Diving Socks Sales by Country (2019-2024) & (K Pairs)
- Table 46. Europe Neoprene Diving Socks Sales Market Share by Country (2019-2024)
- Table 47. Europe Neoprene Diving Socks Revenue by Country (2019-2024) & (\$ Millions)
- Table 48. Europe Neoprene Diving Socks Revenue Market Share by Country (2019-2024)
- Table 49. Europe Neoprene Diving Socks Sales by Type (2019-2024) & (K Pairs)
- Table 50. Europe Neoprene Diving Socks Sales by Application (2019-2024) & (K Pairs)



- Table 51. Middle East & Africa Neoprene Diving Socks Sales by Country (2019-2024) & (K Pairs)
- Table 52. Middle East & Africa Neoprene Diving Socks Sales Market Share by Country (2019-2024)
- Table 53. Middle East & Africa Neoprene Diving Socks Revenue by Country (2019-2024) & (\$ Millions)
- Table 54. Middle East & Africa Neoprene Diving Socks Revenue Market Share by Country (2019-2024)
- Table 55. Middle East & Africa Neoprene Diving Socks Sales by Type (2019-2024) & (K Pairs)
- Table 56. Middle East & Africa Neoprene Diving Socks Sales by Application (2019-2024) & (K Pairs)
- Table 57. Key Market Drivers & Growth Opportunities of Neoprene Diving Socks
- Table 58. Key Market Challenges & Risks of Neoprene Diving Socks
- Table 59. Key Industry Trends of Neoprene Diving Socks
- Table 60. Neoprene Diving Socks Raw Material
- Table 61. Key Suppliers of Raw Materials
- Table 62. Neoprene Diving Socks Distributors List
- Table 63. Neoprene Diving Socks Customer List
- Table 64. Global Neoprene Diving Socks Sales Forecast by Region (2025-2030) & (K Pairs)
- Table 65. Global Neoprene Diving Socks Revenue Forecast by Region (2025-2030) & (\$ millions)
- Table 66. Americas Neoprene Diving Socks Sales Forecast by Country (2025-2030) & (K Pairs)
- Table 67. Americas Neoprene Diving Socks Revenue Forecast by Country (2025-2030) & (\$ millions)
- Table 68. APAC Neoprene Diving Socks Sales Forecast by Region (2025-2030) & (K Pairs)
- Table 69. APAC Neoprene Diving Socks Revenue Forecast by Region (2025-2030) & (\$ millions)
- Table 70. Europe Neoprene Diving Socks Sales Forecast by Country (2025-2030) & (K Pairs)
- Table 71. Europe Neoprene Diving Socks Revenue Forecast by Country (2025-2030) & (\$ millions)
- Table 72. Middle East & Africa Neoprene Diving Socks Sales Forecast by Country (2025-2030) & (K Pairs)
- Table 73. Middle East & Africa Neoprene Diving Socks Revenue Forecast by Country (2025-2030) & (\$ millions)



Table 74. Global Neoprene Diving Socks Sales Forecast by Type (2025-2030) & (K Pairs)

Table 75. Global Neoprene Diving Socks Revenue Forecast by Type (2025-2030) & (\$ Millions)

Table 76. Global Neoprene Diving Socks Sales Forecast by Application (2025-2030) & (K Pairs)

Table 77. Global Neoprene Diving Socks Revenue Forecast by Application (2025-2030) & (\$ Millions)

Table 78. Aqua Lung Basic Information, Neoprene Diving Socks Manufacturing Base, Sales Area and Its Competitors

Table 79. Aqua Lung Neoprene Diving Socks Product Portfolios and Specifications

Table 80. Aqua Lung Neoprene Diving Socks Sales (K Pairs), Revenue (\$ Million), Price (USD/Pair) and Gross Margin (2019-2024)

Table 81. Aqua Lung Main Business

Table 82. Aqua Lung Latest Developments

Table 83. Bare Divewear Basic Information, Neoprene Diving Socks Manufacturing

Base, Sales Area and Its Competitors

Table 84. Bare Divewear Neoprene Diving Socks Product Portfolios and Specifications

Table 85. Bare Divewear Neoprene Diving Socks Sales (K Pairs), Revenue (\$ Million),

Price (USD/Pair) and Gross Margin (2019-2024)

Table 86. Bare Divewear Main Business

Table 87. Bare Divewear Latest Developments

Table 88. Beuchat Basic Information, Neoprene Diving Socks Manufacturing Base,

Sales Area and Its Competitors

Table 89. Beuchat Neoprene Diving Socks Product Portfolios and Specifications

Table 90. Beuchat Neoprene Diving Socks Sales (K Pairs), Revenue (\$ Million), Price (USD/Pair) and Gross Margin (2019-2024)

Table 91. Beuchat Main Business

Table 92. Beuchat Latest Developments

Table 93. Body Glove Basic Information, Neoprene Diving Socks Manufacturing Base,

Sales Area and Its Competitors

Table 94. Body Glove Neoprene Diving Socks Product Portfolios and Specifications

Table 95. Body Glove Neoprene Diving Socks Sales (K Pairs), Revenue (\$ Million),

Price (USD/Pair) and Gross Margin (2019-2024)

Table 96. Body Glove Main Business

Table 97. Body Glove Latest Developments

Table 98. CAMARO Basic Information, Neoprene Diving Socks Manufacturing Base,

Sales Area and Its Competitors

Table 99. CAMARO Neoprene Diving Socks Product Portfolios and Specifications



Table 100. CAMARO Neoprene Diving Socks Sales (K Pairs), Revenue (\$ Million),

Price (USD/Pair) and Gross Margin (2019-2024)

Table 101. CAMARO Main Business

Table 102. CAMARO Latest Developments

Table 103. Finnpor Basic Information, Neoprene Diving Socks Manufacturing Base,

Sales Area and Its Competitors

Table 104. Finnpor Neoprene Diving Socks Product Portfolios and Specifications

Table 105. Finnpor Neoprene Diving Socks Sales (K Pairs), Revenue (\$ Million), Price

(USD/Pair) and Gross Margin (2019-2024)

Table 106. Finnpor Main Business

Table 107. Finnpor Latest Developments

Table 108. H. Dessaul Basic Information, Neoprene Diving Socks Manufacturing Base,

Sales Area and Its Competitors

Table 109. H. Dessaul Neoprene Diving Socks Product Portfolios and Specifications

Table 110. H. Dessaul Neoprene Diving Socks Sales (K Pairs), Revenue (\$ Million),

Price (USD/Pair) and Gross Margin (2019-2024)

Table 111. H. Dessaul Main Business

Table 112. H. Dessaul Latest Developments

Table 113. Imersion Basic Information, Neoprene Diving Socks Manufacturing Base,

Sales Area and Its Competitors

Table 114. Imersion Neoprene Diving Socks Product Portfolios and Specifications

Table 115. Imersion Neoprene Diving Socks Sales (K Pairs), Revenue (\$ Million), Price

(USD/Pair) and Gross Margin (2019-2024)

Table 116. Imersion Main Business

Table 117. Imersion Latest Developments

Table 118. LavaCore Basic Information, Neoprene Diving Socks Manufacturing Base,

Sales Area and Its Competitors

Table 119. LavaCore Neoprene Diving Socks Product Portfolios and Specifications

Table 120. LavaCore Neoprene Diving Socks Sales (K Pairs), Revenue (\$ Million),

Price (USD/Pair) and Gross Margin (2019-2024)

Table 121. LavaCore Main Business

Table 122. LavaCore Latest Developments

Table 123. Neo Sport Basic Information, Neoprene Diving Socks Manufacturing Base,

Sales Area and Its Competitors

Table 124. Neo Sport Neoprene Diving Socks Product Portfolios and Specifications

Table 125. Neo Sport Neoprene Diving Socks Sales (K Pairs), Revenue (\$ Million),

Price (USD/Pair) and Gross Margin (2019-2024)

Table 126. Neo Sport Main Business

Table 127. Neo Sport Latest Developments



Table 128. Northern Diver Basic Information, Neoprene Diving Socks Manufacturing Base, Sales Area and Its Competitors

Table 129. Northern Diver Neoprene Diving Socks Product Portfolios and Specifications

Table 130. Northern Diver Neoprene Diving Socks Sales (K Pairs), Revenue (\$ Million),

Price (USD/Pair) and Gross Margin (2019-2024)

Table 131. Northern Diver Main Business

Table 132. Northern Diver Latest Developments

Table 133. NRS Basic Information, Neoprene Diving Socks Manufacturing Base, Sales Area and Its Competitors

Table 134. NRS Neoprene Diving Socks Product Portfolios and Specifications

Table 135. NRS Neoprene Diving Socks Sales (K Pairs), Revenue (\$ Million), Price (USD/Pair) and Gross Margin (2019-2024)

Table 136. NRS Main Business

Table 137. NRS Latest Developments

Table 138. procean Basic Information, Neoprene Diving Socks Manufacturing Base,

Sales Area and Its Competitors

Table 139. procean Neoprene Diving Socks Product Portfolios and Specifications

Table 140. procean Neoprene Diving Socks Sales (K Pairs), Revenue (\$ Million), Price (USD/Pair) and Gross Margin (2019-2024)

Table 141. procean Main Business

Table 142. procean Latest Developments

Table 143. R.S. di Scerbo Roberto Rofos Basic Information, Neoprene Diving Socks Manufacturing Base, Sales Area and Its Competitors

Table 144. R.S. di Scerbo Roberto Rofos Neoprene Diving Socks Product Portfolios and Specifications

Table 145. R.S. di Scerbo Roberto Rofos Neoprene Diving Socks Sales (K Pairs),

Revenue (\$ Million), Price (USD/Pair) and Gross Margin (2019-2024)

Table 146. R.S. di Scerbo Roberto Rofos Main Business

Table 147. R.S. di Scerbo Roberto Rofos Latest Developments

Table 148. Riffe International Basic Information, Neoprene Diving Socks Manufacturing Base, Sales Area and Its Competitors

Table 149. Riffe International Neoprene Diving Socks Product Portfolios and Specifications

Table 150. Riffe International Neoprene Diving Socks Sales (K Pairs), Revenue (\$

Million), Price (USD/Pair) and Gross Margin (2019-2024)

Table 151. Riffe International Main Business

Table 152. Riffe International Latest Developments

Table 153. Scubapro Basic Information, Neoprene Diving Socks Manufacturing Base,

Sales Area and Its Competitors



Table 154. Scubapro Neoprene Diving Socks Product Portfolios and Specifications

Table 155. Scubapro Neoprene Diving Socks Sales (K Pairs), Revenue (\$ Million), Price

(USD/Pair) and Gross Margin (2019-2024)

Table 156. Scubapro Main Business

Table 157. Scubapro Latest Developments

Table 158. Sopras Basic Information, Neoprene Diving Socks Manufacturing Base,

Sales Area and Its Competitors

Table 159. Sopras Neoprene Diving Socks Product Portfolios and Specifications

Table 160. Sopras Neoprene Diving Socks Sales (K Pairs), Revenue (\$ Million), Price

(USD/Pair) and Gross Margin (2019-2024)

Table 161. Sopras Main Business

Table 162. Sopras Latest Developments

Table 163. SPETTON Basic Information, Neoprene Diving Socks Manufacturing Base,

Sales Area and Its Competitors

Table 164. SPETTON Neoprene Diving Socks Product Portfolios and Specifications

Table 165. SPETTON Neoprene Diving Socks Sales (K Pairs), Revenue (\$ Million),

Price (USD/Pair) and Gross Margin (2019-2024)

Table 166. SPETTON Main Business

Table 167. SPETTON Latest Developments

Table 168. Typhoon Basic Information, Neoprene Diving Socks Manufacturing Base,

Sales Area and Its Competitors

Table 169. Typhoon Neoprene Diving Socks Product Portfolios and Specifications

Table 170. Typhoon Neoprene Diving Socks Sales (K Pairs), Revenue (\$ Million), Price

(USD/Pair) and Gross Margin (2019-2024)

Table 171. Typhoon Main Business

Table 172. Typhoon Latest Developments



# **List Of Figures**

#### **LIST OF FIGURES**

- Figure 1. Picture of Neoprene Diving Socks
- Figure 2. Neoprene Diving Socks Report Years Considered
- Figure 3. Research Objectives
- Figure 4. Research Methodology
- Figure 5. Research Process and Data Source
- Figure 6. Global Neoprene Diving Socks Sales Growth Rate 2019-2030 (K Pairs)
- Figure 7. Global Neoprene Diving Socks Revenue Growth Rate 2019-2030 (\$ Millions)
- Figure 8. Neoprene Diving Socks Sales by Region (2019, 2023 & 2030) & (\$ Millions)
- Figure 9. Product Picture of Dry Diving Socks
- Figure 10. Product Picture of General Diving Socks
- Figure 11. Global Neoprene Diving Socks Sales Market Share by Type in 2023
- Figure 12. Global Neoprene Diving Socks Revenue Market Share by Type (2019-2024)
- Figure 13. Neoprene Diving Socks Consumed in Fishing
- Figure 14. Global Neoprene Diving Socks Market: Fishing (2019-2024) & (K Pairs)
- Figure 15. Neoprene Diving Socks Consumed in Diving
- Figure 16. Global Neoprene Diving Socks Market: Diving (2019-2024) & (K Pairs)
- Figure 17. Global Neoprene Diving Socks Sales Market Share by Application (2023)
- Figure 18. Global Neoprene Diving Socks Revenue Market Share by Application in 2023
- Figure 19. Neoprene Diving Socks Sales Market by Company in 2023 (K Pairs)
- Figure 20. Global Neoprene Diving Socks Sales Market Share by Company in 2023
- Figure 21. Neoprene Diving Socks Revenue Market by Company in 2023 (\$ Million)
- Figure 22. Global Neoprene Diving Socks Revenue Market Share by Company in 2023
- Figure 23. Global Neoprene Diving Socks Sales Market Share by Geographic Region (2019-2024)
- Figure 24. Global Neoprene Diving Socks Revenue Market Share by Geographic Region in 2023
- Figure 25. Americas Neoprene Diving Socks Sales 2019-2024 (K Pairs)
- Figure 26. Americas Neoprene Diving Socks Revenue 2019-2024 (\$ Millions)
- Figure 27. APAC Neoprene Diving Socks Sales 2019-2024 (K Pairs)
- Figure 28. APAC Neoprene Diving Socks Revenue 2019-2024 (\$ Millions)
- Figure 29. Europe Neoprene Diving Socks Sales 2019-2024 (K Pairs)
- Figure 30. Europe Neoprene Diving Socks Revenue 2019-2024 (\$ Millions)
- Figure 31. Middle East & Africa Neoprene Diving Socks Sales 2019-2024 (K Pairs)
- Figure 32. Middle East & Africa Neoprene Diving Socks Revenue 2019-2024 (\$ Millions)



- Figure 33. Americas Neoprene Diving Socks Sales Market Share by Country in 2023
- Figure 34. Americas Neoprene Diving Socks Revenue Market Share by Country in 2023
- Figure 35. Americas Neoprene Diving Socks Sales Market Share by Type (2019-2024)
- Figure 36. Americas Neoprene Diving Socks Sales Market Share by Application (2019-2024)
- Figure 37. United States Neoprene Diving Socks Revenue Growth 2019-2024 (\$ Millions)
- Figure 38. Canada Neoprene Diving Socks Revenue Growth 2019-2024 (\$ Millions)
- Figure 39. Mexico Neoprene Diving Socks Revenue Growth 2019-2024 (\$ Millions)
- Figure 40. Brazil Neoprene Diving Socks Revenue Growth 2019-2024 (\$ Millions)
- Figure 41. APAC Neoprene Diving Socks Sales Market Share by Region in 2023
- Figure 42. APAC Neoprene Diving Socks Revenue Market Share by Regions in 2023
- Figure 43. APAC Neoprene Diving Socks Sales Market Share by Type (2019-2024)
- Figure 44. APAC Neoprene Diving Socks Sales Market Share by Application (2019-2024)
- Figure 45. China Neoprene Diving Socks Revenue Growth 2019-2024 (\$ Millions)
- Figure 46. Japan Neoprene Diving Socks Revenue Growth 2019-2024 (\$ Millions)
- Figure 47. South Korea Neoprene Diving Socks Revenue Growth 2019-2024 (\$ Millions)
- Figure 48. Southeast Asia Neoprene Diving Socks Revenue Growth 2019-2024 (\$ Millions)
- Figure 49. India Neoprene Diving Socks Revenue Growth 2019-2024 (\$ Millions)
- Figure 50. Australia Neoprene Diving Socks Revenue Growth 2019-2024 (\$ Millions)
- Figure 51. China Taiwan Neoprene Diving Socks Revenue Growth 2019-2024 (\$ Millions)
- Figure 52. Europe Neoprene Diving Socks Sales Market Share by Country in 2023
- Figure 53. Europe Neoprene Diving Socks Revenue Market Share by Country in 2023
- Figure 54. Europe Neoprene Diving Socks Sales Market Share by Type (2019-2024)
- Figure 55. Europe Neoprene Diving Socks Sales Market Share by Application (2019-2024)
- Figure 56. Germany Neoprene Diving Socks Revenue Growth 2019-2024 (\$ Millions)
- Figure 57. France Neoprene Diving Socks Revenue Growth 2019-2024 (\$ Millions)
- Figure 58. UK Neoprene Diving Socks Revenue Growth 2019-2024 (\$ Millions)
- Figure 59. Italy Neoprene Diving Socks Revenue Growth 2019-2024 (\$ Millions)
- Figure 60. Russia Neoprene Diving Socks Revenue Growth 2019-2024 (\$ Millions)
- Figure 61. Middle East & Africa Neoprene Diving Socks Sales Market Share by Country in 2023
- Figure 62. Middle East & Africa Neoprene Diving Socks Revenue Market Share by Country in 2023



Figure 63. Middle East & Africa Neoprene Diving Socks Sales Market Share by Type (2019-2024)

Figure 64. Middle East & Africa Neoprene Diving Socks Sales Market Share by Application (2019-2024)

Figure 65. Egypt Neoprene Diving Socks Revenue Growth 2019-2024 (\$ Millions)

Figure 66. South Africa Neoprene Diving Socks Revenue Growth 2019-2024 (\$ Millions)

Figure 67. Israel Neoprene Diving Socks Revenue Growth 2019-2024 (\$ Millions)

Figure 68. Turkey Neoprene Diving Socks Revenue Growth 2019-2024 (\$ Millions)

Figure 69. GCC Country Neoprene Diving Socks Revenue Growth 2019-2024 (\$ Millions)

Figure 70. Manufacturing Cost Structure Analysis of Neoprene Diving Socks in 2023

Figure 71. Manufacturing Process Analysis of Neoprene Diving Socks

Figure 72. Industry Chain Structure of Neoprene Diving Socks

Figure 73. Channels of Distribution

Figure 74. Global Neoprene Diving Socks Sales Market Forecast by Region (2025-2030)

Figure 75. Global Neoprene Diving Socks Revenue Market Share Forecast by Region (2025-2030)

Figure 76. Global Neoprene Diving Socks Sales Market Share Forecast by Type (2025-2030)

Figure 77. Global Neoprene Diving Socks Revenue Market Share Forecast by Type (2025-2030)

Figure 78. Global Neoprene Diving Socks Sales Market Share Forecast by Application (2025-2030)

Figure 79. Global Neoprene Diving Socks Revenue Market Share Forecast by Application (2025-2030)



#### I would like to order

Product name: Global Neoprene Diving Socks Market Growth 2024-2030 Product link: <a href="https://marketpublishers.com/r/G773C8A6C0DBEN.html">https://marketpublishers.com/r/G773C8A6C0DBEN.html</a>

Price: US\$ 3,660.00 (Single User License / Electronic Delivery)

If you want to order Corporate License or Hard Copy, please, contact our Customer

Service:

info@marketpublishers.com

# **Payment**

First name:

To pay by Credit Card (Visa, MasterCard, American Express, PayPal), please, click button on product page <a href="https://marketpublishers.com/r/G773C8A6C0DBEN.html">https://marketpublishers.com/r/G773C8A6C0DBEN.html</a>

To pay by Wire Transfer, please, fill in your contact details in the form below:

Last name:	
Email:	
Company:	
Address:	
City:	
Zip code:	
Country:	
Tel:	
Fax:	
Your message:	
	**All fields are required
	Custumer signature

& Conditions at https://marketpublishers.com/docs/terms.html

To place an order via fax simply print this form, fill in the information below

Please, note that by ordering from marketpublishers.com you are agreeing to our Terms

and fax the completed form to +44 20 7900 3970