

# Global Natural Sugar-Free Ice Cream Market Growth 2023-2029

https://marketpublishers.com/r/G0D9D91F7D2DEN.html

Date: December 2023

Pages: 109

Price: US\$ 3,660.00 (Single User License)

ID: G0D9D91F7D2DEN

#### **Abstracts**

The report requires updating with new data and is sent in 48 hours after order is placed.

According to our LPI (LP Information) latest study, the global Natural Sugar-Free Ice Cream market size was valued at US\$ million in 2022. With growing demand in downstream market, the Natural Sugar-Free Ice Cream is forecast to a readjusted size of US\$ million by 2029 with a CAGR of % during review period.

The research report highlights the growth potential of the global Natural Sugar-Free Ice Cream market. Natural Sugar-Free Ice Cream are expected to show stable growth in the future market. However, product differentiation, reducing costs, and supply chain optimization remain crucial for the widespread adoption of Natural Sugar-Free Ice Cream. Market players need to invest in research and development, forge strategic partnerships, and align their offerings with evolving consumer preferences to capitalize on the immense opportunities presented by the Natural Sugar-Free Ice Cream market.

#### Key Features:

The report on Natural Sugar-Free Ice Cream market reflects various aspects and provide valuable insights into the industry.

Market Size and Growth: The research report provide an overview of the current size and growth of the Natural Sugar-Free Ice Cream market. It may include historical data, market segmentation by Type (e.g., Hard Ice Cream, Soft Ice Cream), and regional breakdowns.

Market Drivers and Challenges: The report can identify and analyse the factors driving



the growth of the Natural Sugar-Free Ice Cream market, such as government regulations, environmental concerns, technological advancements, and changing consumer preferences. It can also highlight the challenges faced by the industry, including infrastructure limitations, range anxiety, and high upfront costs.

Competitive Landscape: The research report provides analysis of the competitive landscape within the Natural Sugar-Free Ice Cream market. It includes profiles of key players, their market share, strategies, and product offerings. The report can also highlight emerging players and their potential impact on the market.

Technological Developments: The research report can delve into the latest technological developments in the Natural Sugar-Free Ice Cream industry. This include advancements in Natural Sugar-Free Ice Cream technology, Natural Sugar-Free Ice Cream new entrants, Natural Sugar-Free Ice Cream new investment, and other innovations that are shaping the future of Natural Sugar-Free Ice Cream.

Downstream Procumbent Preference: The report can shed light on customer procumbent behaviour and adoption trends in the Natural Sugar-Free Ice Cream market. It includes factors influencing customer 'purchasing decisions, preferences for Natural Sugar-Free Ice Cream product.

Government Policies and Incentives: The research report analyse the impact of government policies and incentives on the Natural Sugar-Free Ice Cream market. This may include an assessment of regulatory frameworks, subsidies, tax incentives, and other measures aimed at promoting Natural Sugar-Free Ice Cream market. The report also evaluates the effectiveness of these policies in driving market growth.

Environmental Impact and Sustainability: The research report assess the environmental impact and sustainability aspects of the Natural Sugar-Free Ice Cream market.

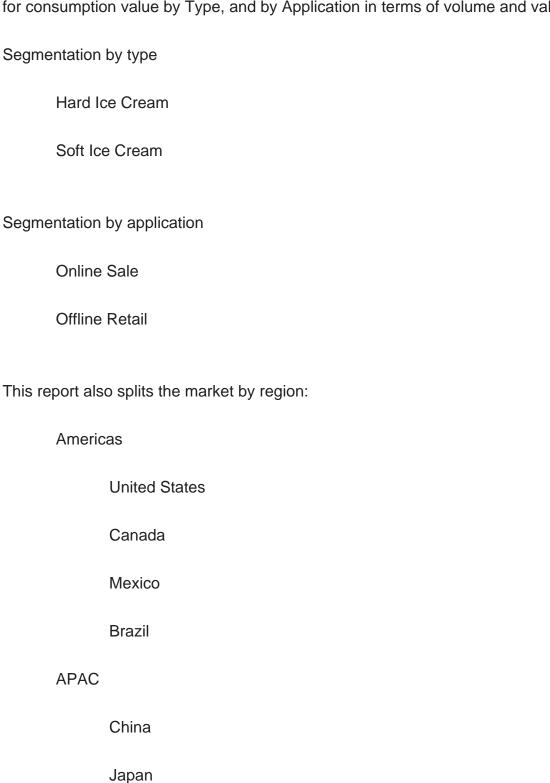
Market Forecasts and Future Outlook: Based on the analysis conducted, the research report provide market forecasts and outlook for the Natural Sugar-Free Ice Cream industry. This includes projections of market size, growth rates, regional trends, and predictions on technological advancements and policy developments.

Recommendations and Opportunities: The report conclude with recommendations for industry stakeholders, policymakers, and investors. It highlights potential opportunities for market players to capitalize on emerging trends, overcome challenges, and contribute to the growth and development of the Natural Sugar-Free Ice Cream market.

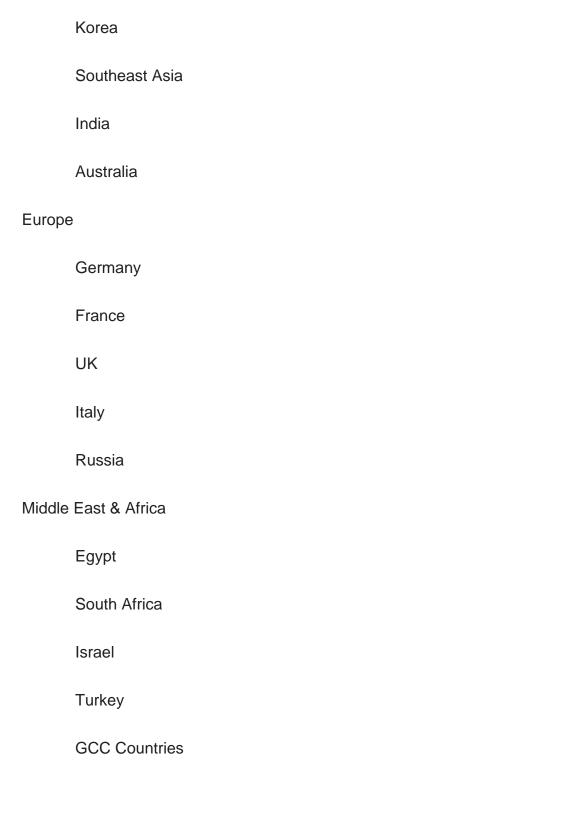


#### Market Segmentation:

Natural Sugar-Free Ice Cream market is split by Type and by Application. For the period 2018-2029, the growth among segments provides accurate calculations and forecasts for consumption value by Type, and by Application in terms of volume and value.



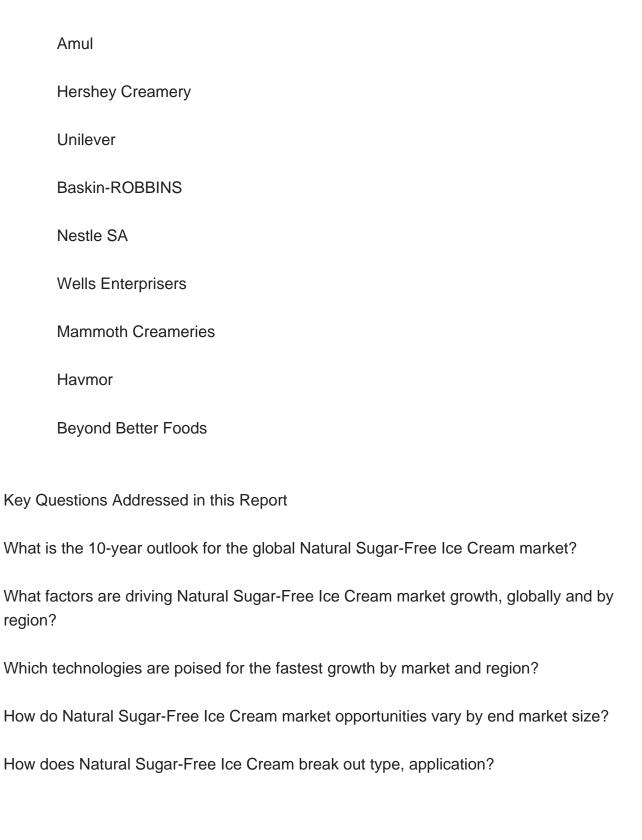




The below companies that are profiled have been selected based on inputs gathered from primary experts and analyzing the company's coverage, product portfolio, its market penetration.

**Turkey Hill Dairy** 







#### **Contents**

#### 1 SCOPE OF THE REPORT

- 1.1 Market Introduction
- 1.2 Years Considered
- 1.3 Research Objectives
- 1.4 Market Research Methodology
- 1.5 Research Process and Data Source
- 1.6 Economic Indicators
- 1.7 Currency Considered
- 1.8 Market Estimation Caveats

#### **2 EXECUTIVE SUMMARY**

- 2.1 World Market Overview
  - 2.1.1 Global Natural Sugar-Free Ice Cream Annual Sales 2018-2029
- 2.1.2 World Current & Future Analysis for Natural Sugar-Free Ice Cream by Geographic Region, 2018, 2022 & 2029
- 2.1.3 World Current & Future Analysis for Natural Sugar-Free Ice Cream by Country/Region, 2018, 2022 & 2029
- 2.2 Natural Sugar-Free Ice Cream Segment by Type
  - 2.2.1 Hard Ice Cream
  - 2.2.2 Soft Ice Cream
- 2.3 Natural Sugar-Free Ice Cream Sales by Type
  - 2.3.1 Global Natural Sugar-Free Ice Cream Sales Market Share by Type (2018-2023)
- 2.3.2 Global Natural Sugar-Free Ice Cream Revenue and Market Share by Type (2018-2023)
- 2.3.3 Global Natural Sugar-Free Ice Cream Sale Price by Type (2018-2023)
- 2.4 Natural Sugar-Free Ice Cream Segment by Application
  - 2.4.1 Online Sale
  - 2.4.2 Offline Retail
- 2.5 Natural Sugar-Free Ice Cream Sales by Application
- 2.5.1 Global Natural Sugar-Free Ice Cream Sale Market Share by Application (2018-2023)
- 2.5.2 Global Natural Sugar-Free Ice Cream Revenue and Market Share by Application (2018-2023)
  - 2.5.3 Global Natural Sugar-Free Ice Cream Sale Price by Application (2018-2023)



#### 3 GLOBAL NATURAL SUGAR-FREE ICE CREAM BY COMPANY

- 3.1 Global Natural Sugar-Free Ice Cream Breakdown Data by Company
  - 3.1.1 Global Natural Sugar-Free Ice Cream Annual Sales by Company (2018-2023)
- 3.1.2 Global Natural Sugar-Free Ice Cream Sales Market Share by Company (2018-2023)
- 3.2 Global Natural Sugar-Free Ice Cream Annual Revenue by Company (2018-2023)
- 3.2.1 Global Natural Sugar-Free Ice Cream Revenue by Company (2018-2023)
- 3.2.2 Global Natural Sugar-Free Ice Cream Revenue Market Share by Company (2018-2023)
- 3.3 Global Natural Sugar-Free Ice Cream Sale Price by Company
- 3.4 Key Manufacturers Natural Sugar-Free Ice Cream Producing Area Distribution, Sales Area, Product Type
  - 3.4.1 Key Manufacturers Natural Sugar-Free Ice Cream Product Location Distribution
  - 3.4.2 Players Natural Sugar-Free Ice Cream Products Offered
- 3.5 Market Concentration Rate Analysis
  - 3.5.1 Competition Landscape Analysis
  - 3.5.2 Concentration Ratio (CR3, CR5 and CR10) & (2018-2023)
- 3.6 New Products and Potential Entrants
- 3.7 Mergers & Acquisitions, Expansion

# 4 WORLD HISTORIC REVIEW FOR NATURAL SUGAR-FREE ICE CREAM BY GEOGRAPHIC REGION

- 4.1 World Historic Natural Sugar-Free Ice Cream Market Size by Geographic Region (2018-2023)
- 4.1.1 Global Natural Sugar-Free Ice Cream Annual Sales by Geographic Region (2018-2023)
- 4.1.2 Global Natural Sugar-Free Ice Cream Annual Revenue by Geographic Region (2018-2023)
- 4.2 World Historic Natural Sugar-Free Ice Cream Market Size by Country/Region (2018-2023)
- 4.2.1 Global Natural Sugar-Free Ice Cream Annual Sales by Country/Region (2018-2023)
- 4.2.2 Global Natural Sugar-Free Ice Cream Annual Revenue by Country/Region (2018-2023)
- 4.3 Americas Natural Sugar-Free Ice Cream Sales Growth
- 4.4 APAC Natural Sugar-Free Ice Cream Sales Growth
- 4.5 Europe Natural Sugar-Free Ice Cream Sales Growth



#### 4.6 Middle East & Africa Natural Sugar-Free Ice Cream Sales Growth

#### **5 AMERICAS**

- 5.1 Americas Natural Sugar-Free Ice Cream Sales by Country
  - 5.1.1 Americas Natural Sugar-Free Ice Cream Sales by Country (2018-2023)
  - 5.1.2 Americas Natural Sugar-Free Ice Cream Revenue by Country (2018-2023)
- 5.2 Americas Natural Sugar-Free Ice Cream Sales by Type
- 5.3 Americas Natural Sugar-Free Ice Cream Sales by Application
- 5.4 United States
- 5.5 Canada
- 5.6 Mexico
- 5.7 Brazil

#### 6 APAC

- 6.1 APAC Natural Sugar-Free Ice Cream Sales by Region
  - 6.1.1 APAC Natural Sugar-Free Ice Cream Sales by Region (2018-2023)
  - 6.1.2 APAC Natural Sugar-Free Ice Cream Revenue by Region (2018-2023)
- 6.2 APAC Natural Sugar-Free Ice Cream Sales by Type
- 6.3 APAC Natural Sugar-Free Ice Cream Sales by Application
- 6.4 China
- 6.5 Japan
- 6.6 South Korea
- 6.7 Southeast Asia
- 6.8 India
- 6.9 Australia
- 6.10 China Taiwan

#### **7 EUROPE**

- 7.1 Europe Natural Sugar-Free Ice Cream by Country
  - 7.1.1 Europe Natural Sugar-Free Ice Cream Sales by Country (2018-2023)
  - 7.1.2 Europe Natural Sugar-Free Ice Cream Revenue by Country (2018-2023)
- 7.2 Europe Natural Sugar-Free Ice Cream Sales by Type
- 7.3 Europe Natural Sugar-Free Ice Cream Sales by Application
- 7.4 Germany
- 7.5 France
- 7.6 UK



- 7.7 Italy
- 7.8 Russia

#### **8 MIDDLE EAST & AFRICA**

- 8.1 Middle East & Africa Natural Sugar-Free Ice Cream by Country
- 8.1.1 Middle East & Africa Natural Sugar-Free Ice Cream Sales by Country (2018-2023)
- 8.1.2 Middle East & Africa Natural Sugar-Free Ice Cream Revenue by Country (2018-2023)
- 8.2 Middle East & Africa Natural Sugar-Free Ice Cream Sales by Type
- 8.3 Middle East & Africa Natural Sugar-Free Ice Cream Sales by Application
- 8.4 Egypt
- 8.5 South Africa
- 8.6 Israel
- 8.7 Turkey
- 8.8 GCC Countries

#### 9 MARKET DRIVERS, CHALLENGES AND TRENDS

- 9.1 Market Drivers & Growth Opportunities
- 9.2 Market Challenges & Risks
- 9.3 Industry Trends

#### 10 MANUFACTURING COST STRUCTURE ANALYSIS

- 10.1 Raw Material and Suppliers
- 10.2 Manufacturing Cost Structure Analysis of Natural Sugar-Free Ice Cream
- 10.3 Manufacturing Process Analysis of Natural Sugar-Free Ice Cream
- 10.4 Industry Chain Structure of Natural Sugar-Free Ice Cream

#### 11 MARKETING, DISTRIBUTORS AND CUSTOMER

- 11.1 Sales Channel
  - 11.1.1 Direct Channels
  - 11.1.2 Indirect Channels
- 11.2 Natural Sugar-Free Ice Cream Distributors
- 11.3 Natural Sugar-Free Ice Cream Customer



# 12 WORLD FORECAST REVIEW FOR NATURAL SUGAR-FREE ICE CREAM BY GEOGRAPHIC REGION

- 12.1 Global Natural Sugar-Free Ice Cream Market Size Forecast by Region
- 12.1.1 Global Natural Sugar-Free Ice Cream Forecast by Region (2024-2029)
- 12.1.2 Global Natural Sugar-Free Ice Cream Annual Revenue Forecast by Region (2024-2029)
- 12.2 Americas Forecast by Country
- 12.3 APAC Forecast by Region
- 12.4 Europe Forecast by Country
- 12.5 Middle East & Africa Forecast by Country
- 12.6 Global Natural Sugar-Free Ice Cream Forecast by Type
- 12.7 Global Natural Sugar-Free Ice Cream Forecast by Application

#### 13 KEY PLAYERS ANALYSIS

- 13.1 Turkey Hill Dairy
  - 13.1.1 Turkey Hill Dairy Company Information
- 13.1.2 Turkey Hill Dairy Natural Sugar-Free Ice Cream Product Portfolios and Specifications
- 13.1.3 Turkey Hill Dairy Natural Sugar-Free Ice Cream Sales, Revenue, Price and Gross Margin (2018-2023)
  - 13.1.4 Turkey Hill Dairy Main Business Overview
  - 13.1.5 Turkey Hill Dairy Latest Developments
- 13.2 Amul
  - 13.2.1 Amul Company Information
  - 13.2.2 Amul Natural Sugar-Free Ice Cream Product Portfolios and Specifications
- 13.2.3 Amul Natural Sugar-Free Ice Cream Sales, Revenue, Price and Gross Margin (2018-2023)
  - 13.2.4 Amul Main Business Overview
  - 13.2.5 Amul Latest Developments
- 13.3 Hershey Creamery
  - 13.3.1 Hershey Creamery Company Information
- 13.3.2 Hershey Creamery Natural Sugar-Free Ice Cream Product Portfolios and Specifications
- 13.3.3 Hershey Creamery Natural Sugar-Free Ice Cream Sales, Revenue, Price and Gross Margin (2018-2023)
  - 13.3.4 Hershey Creamery Main Business Overview
  - 13.3.5 Hershey Creamery Latest Developments



- 13.4 Unilever
  - 13.4.1 Unilever Company Information
  - 13.4.2 Unilever Natural Sugar-Free Ice Cream Product Portfolios and Specifications
- 13.4.3 Unilever Natural Sugar-Free Ice Cream Sales, Revenue, Price and Gross Margin (2018-2023)
  - 13.4.4 Unilever Main Business Overview
  - 13.4.5 Unilever Latest Developments
- 13.5 Baskin-ROBBINS
  - 13.5.1 Baskin-ROBBINS Company Information
- 13.5.2 Baskin-ROBBINS Natural Sugar-Free Ice Cream Product Portfolios and Specifications
- 13.5.3 Baskin-ROBBINS Natural Sugar-Free Ice Cream Sales, Revenue, Price and Gross Margin (2018-2023)
  - 13.5.4 Baskin-ROBBINS Main Business Overview
  - 13.5.5 Baskin-ROBBINS Latest Developments
- 13.6 Nestle SA
  - 13.6.1 Nestle SA Company Information
  - 13.6.2 Nestle SA Natural Sugar-Free Ice Cream Product Portfolios and Specifications
- 13.6.3 Nestle SA Natural Sugar-Free Ice Cream Sales, Revenue, Price and Gross Margin (2018-2023)
  - 13.6.4 Nestle SA Main Business Overview
  - 13.6.5 Nestle SA Latest Developments
- 13.7 Wells Enterprisers
  - 13.7.1 Wells Enterprisers Company Information
- 13.7.2 Wells Enterprisers Natural Sugar-Free Ice Cream Product Portfolios and Specifications
- 13.7.3 Wells Enterprisers Natural Sugar-Free Ice Cream Sales, Revenue, Price and Gross Margin (2018-2023)
  - 13.7.4 Wells Enterprisers Main Business Overview
  - 13.7.5 Wells Enterprisers Latest Developments
- 13.8 Mammoth Creameries
  - 13.8.1 Mammoth Creameries Company Information
- 13.8.2 Mammoth Creameries Natural Sugar-Free Ice Cream Product Portfolios and Specifications
- 13.8.3 Mammoth Creameries Natural Sugar-Free Ice Cream Sales, Revenue, Price and Gross Margin (2018-2023)
  - 13.8.4 Mammoth Creameries Main Business Overview
  - 13.8.5 Mammoth Creameries Latest Developments
- 13.9 Havmor



- 13.9.1 Havmor Company Information
- 13.9.2 Havmor Natural Sugar-Free Ice Cream Product Portfolios and Specifications
- 13.9.3 Havmor Natural Sugar-Free Ice Cream Sales, Revenue, Price and Gross Margin (2018-2023)
  - 13.9.4 Havmor Main Business Overview
  - 13.9.5 Havmor Latest Developments
- 13.10 Beyond Better Foods
  - 13.10.1 Beyond Better Foods Company Information
- 13.10.2 Beyond Better Foods Natural Sugar-Free Ice Cream Product Portfolios and Specifications
- 13.10.3 Beyond Better Foods Natural Sugar-Free Ice Cream Sales, Revenue, Price and Gross Margin (2018-2023)
  - 13.10.4 Beyond Better Foods Main Business Overview
  - 13.10.5 Beyond Better Foods Latest Developments

#### 14 RESEARCH FINDINGS AND CONCLUSION



#### **List Of Tables**

#### LIST OF TABLES

- Table 1. Natural Sugar-Free Ice Cream Annual Sales CAGR by Geographic Region (2018, 2022 & 2029) & (\$ millions)
- Table 2. Natural Sugar-Free Ice Cream Annual Sales CAGR by Country/Region (2018, 2022 & 2029) & (\$ millions)
- Table 3. Major Players of Hard Ice Cream
- Table 4. Major Players of Soft Ice Cream
- Table 5. Global Natural Sugar-Free Ice Cream Sales by Type (2018-2023) & (Kilotons)
- Table 6. Global Natural Sugar-Free Ice Cream Sales Market Share by Type (2018-2023)
- Table 7. Global Natural Sugar-Free Ice Cream Revenue by Type (2018-2023) & (\$million)
- Table 8. Global Natural Sugar-Free Ice Cream Revenue Market Share by Type (2018-2023)
- Table 9. Global Natural Sugar-Free Ice Cream Sale Price by Type (2018-2023) & (US\$/Ton)
- Table 10. Global Natural Sugar-Free Ice Cream Sales by Application (2018-2023) & (Kilotons)
- Table 11. Global Natural Sugar-Free Ice Cream Sales Market Share by Application (2018-2023)
- Table 12. Global Natural Sugar-Free Ice Cream Revenue by Application (2018-2023)
- Table 13. Global Natural Sugar-Free Ice Cream Revenue Market Share by Application (2018-2023)
- Table 14. Global Natural Sugar-Free Ice Cream Sale Price by Application (2018-2023) & (US\$/Ton)
- Table 15. Global Natural Sugar-Free Ice Cream Sales by Company (2018-2023) & (Kilotons)
- Table 16. Global Natural Sugar-Free Ice Cream Sales Market Share by Company (2018-2023)
- Table 17. Global Natural Sugar-Free Ice Cream Revenue by Company (2018-2023) (\$ Millions)
- Table 18. Global Natural Sugar-Free Ice Cream Revenue Market Share by Company (2018-2023)
- Table 19. Global Natural Sugar-Free Ice Cream Sale Price by Company (2018-2023) & (US\$/Ton)
- Table 20. Key Manufacturers Natural Sugar-Free Ice Cream Producing Area



Distribution and Sales Area

Table 21. Players Natural Sugar-Free Ice Cream Products Offered

Table 22. Natural Sugar-Free Ice Cream Concentration Ratio (CR3, CR5 and CR10) & (2018-2023)

Table 23. New Products and Potential Entrants

Table 24. Mergers & Acquisitions, Expansion

Table 25. Global Natural Sugar-Free Ice Cream Sales by Geographic Region (2018-2023) & (Kilotons)

Table 26. Global Natural Sugar-Free Ice Cream Sales Market Share Geographic Region (2018-2023)

Table 27. Global Natural Sugar-Free Ice Cream Revenue by Geographic Region (2018-2023) & (\$ millions)

Table 28. Global Natural Sugar-Free Ice Cream Revenue Market Share by Geographic Region (2018-2023)

Table 29. Global Natural Sugar-Free Ice Cream Sales by Country/Region (2018-2023) & (Kilotons)

Table 30. Global Natural Sugar-Free Ice Cream Sales Market Share by Country/Region (2018-2023)

Table 31. Global Natural Sugar-Free Ice Cream Revenue by Country/Region (2018-2023) & (\$ millions)

Table 32. Global Natural Sugar-Free Ice Cream Revenue Market Share by Country/Region (2018-2023)

Table 33. Americas Natural Sugar-Free Ice Cream Sales by Country (2018-2023) & (Kilotons)

Table 34. Americas Natural Sugar-Free Ice Cream Sales Market Share by Country (2018-2023)

Table 35. Americas Natural Sugar-Free Ice Cream Revenue by Country (2018-2023) & (\$ Millions)

Table 36. Americas Natural Sugar-Free Ice Cream Revenue Market Share by Country (2018-2023)

Table 37. Americas Natural Sugar-Free Ice Cream Sales by Type (2018-2023) & (Kilotons)

Table 38. Americas Natural Sugar-Free Ice Cream Sales by Application (2018-2023) & (Kilotons)

Table 39. APAC Natural Sugar-Free Ice Cream Sales by Region (2018-2023) & (Kilotons)

Table 40. APAC Natural Sugar-Free Ice Cream Sales Market Share by Region (2018-2023)

Table 41. APAC Natural Sugar-Free Ice Cream Revenue by Region (2018-2023) & (\$



#### Millions)

- Table 42. APAC Natural Sugar-Free Ice Cream Revenue Market Share by Region (2018-2023)
- Table 43. APAC Natural Sugar-Free Ice Cream Sales by Type (2018-2023) & (Kilotons)
- Table 44. APAC Natural Sugar-Free Ice Cream Sales by Application (2018-2023) & (Kilotons)
- Table 45. Europe Natural Sugar-Free Ice Cream Sales by Country (2018-2023) & (Kilotons)
- Table 46. Europe Natural Sugar-Free Ice Cream Sales Market Share by Country (2018-2023)
- Table 47. Europe Natural Sugar-Free Ice Cream Revenue by Country (2018-2023) & (\$ Millions)
- Table 48. Europe Natural Sugar-Free Ice Cream Revenue Market Share by Country (2018-2023)
- Table 49. Europe Natural Sugar-Free Ice Cream Sales by Type (2018-2023) & (Kilotons)
- Table 50. Europe Natural Sugar-Free Ice Cream Sales by Application (2018-2023) & (Kilotons)
- Table 51. Middle East & Africa Natural Sugar-Free Ice Cream Sales by Country (2018-2023) & (Kilotons)
- Table 52. Middle East & Africa Natural Sugar-Free Ice Cream Sales Market Share by Country (2018-2023)
- Table 53. Middle East & Africa Natural Sugar-Free Ice Cream Revenue by Country (2018-2023) & (\$ Millions)
- Table 54. Middle East & Africa Natural Sugar-Free Ice Cream Revenue Market Share by Country (2018-2023)
- Table 55. Middle East & Africa Natural Sugar-Free Ice Cream Sales by Type (2018-2023) & (Kilotons)
- Table 56. Middle East & Africa Natural Sugar-Free Ice Cream Sales by Application (2018-2023) & (Kilotons)
- Table 57. Key Market Drivers & Growth Opportunities of Natural Sugar-Free Ice Cream
- Table 58. Key Market Challenges & Risks of Natural Sugar-Free Ice Cream
- Table 59. Key Industry Trends of Natural Sugar-Free Ice Cream
- Table 60. Natural Sugar-Free Ice Cream Raw Material
- Table 61. Key Suppliers of Raw Materials
- Table 62. Natural Sugar-Free Ice Cream Distributors List
- Table 63. Natural Sugar-Free Ice Cream Customer List
- Table 64. Global Natural Sugar-Free Ice Cream Sales Forecast by Region (2024-2029) & (Kilotons)



Table 65. Global Natural Sugar-Free Ice Cream Revenue Forecast by Region (2024-2029) & (\$ millions)

Table 66. Americas Natural Sugar-Free Ice Cream Sales Forecast by Country (2024-2029) & (Kilotons)

Table 67. Americas Natural Sugar-Free Ice Cream Revenue Forecast by Country (2024-2029) & (\$ millions)

Table 68. APAC Natural Sugar-Free Ice Cream Sales Forecast by Region (2024-2029) & (Kilotons)

Table 69. APAC Natural Sugar-Free Ice Cream Revenue Forecast by Region (2024-2029) & (\$ millions)

Table 70. Europe Natural Sugar-Free Ice Cream Sales Forecast by Country (2024-2029) & (Kilotons)

Table 71. Europe Natural Sugar-Free Ice Cream Revenue Forecast by Country (2024-2029) & (\$ millions)

Table 72. Middle East & Africa Natural Sugar-Free Ice Cream Sales Forecast by Country (2024-2029) & (Kilotons)

Table 73. Middle East & Africa Natural Sugar-Free Ice Cream Revenue Forecast by Country (2024-2029) & (\$ millions)

Table 74. Global Natural Sugar-Free Ice Cream Sales Forecast by Type (2024-2029) & (Kilotons)

Table 75. Global Natural Sugar-Free Ice Cream Revenue Forecast by Type (2024-2029) & (\$ Millions)

Table 76. Global Natural Sugar-Free Ice Cream Sales Forecast by Application (2024-2029) & (Kilotons)

Table 77. Global Natural Sugar-Free Ice Cream Revenue Forecast by Application (2024-2029) & (\$ Millions)

Table 78. Turkey Hill Dairy Basic Information, Natural Sugar-Free Ice Cream Manufacturing Base, Sales Area and Its Competitors

Table 79. Turkey Hill Dairy Natural Sugar-Free Ice Cream Product Portfolios and Specifications

Table 80. Turkey Hill Dairy Natural Sugar-Free Ice Cream Sales (Kilotons), Revenue (\$ Million), Price (US\$/Ton) and Gross Margin (2018-2023)

Table 81. Turkey Hill Dairy Main Business

Table 82. Turkey Hill Dairy Latest Developments

Table 83. Amul Basic Information, Natural Sugar-Free Ice Cream Manufacturing Base, Sales Area and Its Competitors

Table 84. Amul Natural Sugar-Free Ice Cream Product Portfolios and Specifications

Table 85. Amul Natural Sugar-Free Ice Cream Sales (Kilotons), Revenue (\$ Million),

Price (US\$/Ton) and Gross Margin (2018-2023)



Table 86. Amul Main Business

Table 87. Amul Latest Developments

Table 88. Hershey Creamery Basic Information, Natural Sugar-Free Ice Cream

Manufacturing Base, Sales Area and Its Competitors

Table 89. Hershey Creamery Natural Sugar-Free Ice Cream Product Portfolios and Specifications

Table 90. Hershey Creamery Natural Sugar-Free Ice Cream Sales (Kilotons), Revenue (\$ Million), Price (US\$/Ton) and Gross Margin (2018-2023)

Table 91. Hershey Creamery Main Business

Table 92. Hershey Creamery Latest Developments

Table 93. Unilever Basic Information, Natural Sugar-Free Ice Cream Manufacturing

Base, Sales Area and Its Competitors

Table 94. Unilever Natural Sugar-Free Ice Cream Product Portfolios and Specifications

Table 95. Unilever Natural Sugar-Free Ice Cream Sales (Kilotons), Revenue (\$ Million),

Price (US\$/Ton) and Gross Margin (2018-2023)

Table 96. Unilever Main Business

Table 97. Unilever Latest Developments

Table 98. Baskin-ROBBINS Basic Information, Natural Sugar-Free Ice Cream

Manufacturing Base, Sales Area and Its Competitors

Table 99. Baskin-ROBBINS Natural Sugar-Free Ice Cream Product Portfolios and Specifications

Table 100. Baskin-ROBBINS Natural Sugar-Free Ice Cream Sales (Kilotons), Revenue (\$ Million), Price (US\$/Ton) and Gross Margin (2018-2023)

Table 101. Baskin-ROBBINS Main Business

Table 102. Baskin-ROBBINS Latest Developments

Table 103. Nestle SA Basic Information, Natural Sugar-Free Ice Cream Manufacturing

Base, Sales Area and Its Competitors

Table 104. Nestle SA Natural Sugar-Free Ice Cream Product Portfolios and Specifications

Table 105. Nestle SA Natural Sugar-Free Ice Cream Sales (Kilotons), Revenue (\$

Million), Price (US\$/Ton) and Gross Margin (2018-2023)

Table 106. Nestle SA Main Business

Table 107. Nestle SA Latest Developments

Table 108. Wells Enterprisers Basic Information, Natural Sugar-Free Ice Cream

Manufacturing Base, Sales Area and Its Competitors

Table 109. Wells Enterprisers Natural Sugar-Free Ice Cream Product Portfolios and Specifications

Table 110. Wells Enterprisers Natural Sugar-Free Ice Cream Sales (Kilotons), Revenue (\$ Million), Price (US\$/Ton) and Gross Margin (2018-2023)



Table 111. Wells Enterprisers Main Business

Table 112. Wells Enterprisers Latest Developments

Table 113. Mammoth Creameries Basic Information, Natural Sugar-Free Ice Cream

Manufacturing Base, Sales Area and Its Competitors

Table 114. Mammoth Creameries Natural Sugar-Free Ice Cream Product Portfolios and Specifications

Table 115. Mammoth Creameries Natural Sugar-Free Ice Cream Sales (Kilotons),

Revenue (\$ Million), Price (US\$/Ton) and Gross Margin (2018-2023)

Table 116. Mammoth Creameries Main Business

Table 117. Mammoth Creameries Latest Developments

Table 118. Havmor Basic Information, Natural Sugar-Free Ice Cream Manufacturing

Base, Sales Area and Its Competitors

Table 119. Havmor Natural Sugar-Free Ice Cream Product Portfolios and Specifications

Table 120. Havmor Natural Sugar-Free Ice Cream Sales (Kilotons), Revenue (\$ Million),

Price (US\$/Ton) and Gross Margin (2018-2023)

Table 121. Havmor Main Business

Table 122. Havmor Latest Developments

Table 123. Beyond Better Foods Basic Information, Natural Sugar-Free Ice Cream

Manufacturing Base, Sales Area and Its Competitors

Table 124. Beyond Better Foods Natural Sugar-Free Ice Cream Product Portfolios and Specifications

Table 125. Beyond Better Foods Natural Sugar-Free Ice Cream Sales (Kilotons),

Table 126. Boyona Better I dead Hatarai Bagai 1166 iba Gream Baile (Film

Revenue (\$ Million), Price (US\$/Ton) and Gross Margin (2018-2023)

Table 126. Beyond Better Foods Main Business

Table 127. Beyond Better Foods Latest Developments



### **List Of Figures**

#### LIST OF FIGURES

- Figure 1. Picture of Natural Sugar-Free Ice Cream
- Figure 2. Natural Sugar-Free Ice Cream Report Years Considered
- Figure 3. Research Objectives
- Figure 4. Research Methodology
- Figure 5. Research Process and Data Source
- Figure 6. Global Natural Sugar-Free Ice Cream Sales Growth Rate 2018-2029 (Kilotons)
- Figure 7. Global Natural Sugar-Free Ice Cream Revenue Growth Rate 2018-2029 (\$ Millions)
- Figure 8. Natural Sugar-Free Ice Cream Sales by Region (2018, 2022 & 2029) & (\$ Millions)
- Figure 9. Product Picture of Hard Ice Cream
- Figure 10. Product Picture of Soft Ice Cream
- Figure 11. Global Natural Sugar-Free Ice Cream Sales Market Share by Type in 2022
- Figure 12. Global Natural Sugar-Free Ice Cream Revenue Market Share by Type (2018-2023)
- Figure 13. Natural Sugar-Free Ice Cream Consumed in Online Sale
- Figure 14. Global Natural Sugar-Free Ice Cream Market: Online Sale (2018-2023) & (Kilotons)
- Figure 15. Natural Sugar-Free Ice Cream Consumed in Offline Retail
- Figure 16. Global Natural Sugar-Free Ice Cream Market: Offline Retail (2018-2023) & (Kilotons)
- Figure 17. Global Natural Sugar-Free Ice Cream Sales Market Share by Application (2022)
- Figure 18. Global Natural Sugar-Free Ice Cream Revenue Market Share by Application in 2022
- Figure 19. Natural Sugar-Free Ice Cream Sales Market by Company in 2022 (Kilotons)
- Figure 20. Global Natural Sugar-Free Ice Cream Sales Market Share by Company in 2022
- Figure 21. Natural Sugar-Free Ice Cream Revenue Market by Company in 2022 (\$ Million)
- Figure 22. Global Natural Sugar-Free Ice Cream Revenue Market Share by Company in 2022
- Figure 23. Global Natural Sugar-Free Ice Cream Sales Market Share by Geographic Region (2018-2023)



- Figure 24. Global Natural Sugar-Free Ice Cream Revenue Market Share by Geographic Region in 2022
- Figure 25. Americas Natural Sugar-Free Ice Cream Sales 2018-2023 (Kilotons)
- Figure 26. Americas Natural Sugar-Free Ice Cream Revenue 2018-2023 (\$ Millions)
- Figure 27. APAC Natural Sugar-Free Ice Cream Sales 2018-2023 (Kilotons)
- Figure 28. APAC Natural Sugar-Free Ice Cream Revenue 2018-2023 (\$ Millions)
- Figure 29. Europe Natural Sugar-Free Ice Cream Sales 2018-2023 (Kilotons)
- Figure 30. Europe Natural Sugar-Free Ice Cream Revenue 2018-2023 (\$ Millions)
- Figure 31. Middle East & Africa Natural Sugar-Free Ice Cream Sales 2018-2023 (Kilotons)
- Figure 32. Middle East & Africa Natural Sugar-Free Ice Cream Revenue 2018-2023 (\$ Millions)
- Figure 33. Americas Natural Sugar-Free Ice Cream Sales Market Share by Country in 2022
- Figure 34. Americas Natural Sugar-Free Ice Cream Revenue Market Share by Country in 2022
- Figure 35. Americas Natural Sugar-Free Ice Cream Sales Market Share by Type (2018-2023)
- Figure 36. Americas Natural Sugar-Free Ice Cream Sales Market Share by Application (2018-2023)
- Figure 37. United States Natural Sugar-Free Ice Cream Revenue Growth 2018-2023 (\$ Millions)
- Figure 38. Canada Natural Sugar-Free Ice Cream Revenue Growth 2018-2023 (\$ Millions)
- Figure 39. Mexico Natural Sugar-Free Ice Cream Revenue Growth 2018-2023 (\$ Millions)
- Figure 40. Brazil Natural Sugar-Free Ice Cream Revenue Growth 2018-2023 (\$ Millions)
- Figure 41. APAC Natural Sugar-Free Ice Cream Sales Market Share by Region in 2022
- Figure 42. APAC Natural Sugar-Free Ice Cream Revenue Market Share by Regions in 2022
- Figure 43. APAC Natural Sugar-Free Ice Cream Sales Market Share by Type (2018-2023)
- Figure 44. APAC Natural Sugar-Free Ice Cream Sales Market Share by Application (2018-2023)
- Figure 45. China Natural Sugar-Free Ice Cream Revenue Growth 2018-2023 (\$ Millions)
- Figure 46. Japan Natural Sugar-Free Ice Cream Revenue Growth 2018-2023 (\$ Millions)
- Figure 47. South Korea Natural Sugar-Free Ice Cream Revenue Growth 2018-2023 (\$



#### Millions)

- Figure 48. Southeast Asia Natural Sugar-Free Ice Cream Revenue Growth 2018-2023 (\$ Millions)
- Figure 49. India Natural Sugar-Free Ice Cream Revenue Growth 2018-2023 (\$ Millions)
- Figure 50. Australia Natural Sugar-Free Ice Cream Revenue Growth 2018-2023 (\$ Millions)
- Figure 51. China Taiwan Natural Sugar-Free Ice Cream Revenue Growth 2018-2023 (\$ Millions)
- Figure 52. Europe Natural Sugar-Free Ice Cream Sales Market Share by Country in 2022
- Figure 53. Europe Natural Sugar-Free Ice Cream Revenue Market Share by Country in 2022
- Figure 54. Europe Natural Sugar-Free Ice Cream Sales Market Share by Type (2018-2023)
- Figure 55. Europe Natural Sugar-Free Ice Cream Sales Market Share by Application (2018-2023)
- Figure 56. Germany Natural Sugar-Free Ice Cream Revenue Growth 2018-2023 (\$ Millions)
- Figure 57. France Natural Sugar-Free Ice Cream Revenue Growth 2018-2023 (\$ Millions)
- Figure 58. UK Natural Sugar-Free Ice Cream Revenue Growth 2018-2023 (\$ Millions)
- Figure 59. Italy Natural Sugar-Free Ice Cream Revenue Growth 2018-2023 (\$ Millions)
- Figure 60. Russia Natural Sugar-Free Ice Cream Revenue Growth 2018-2023 (\$ Millions)
- Figure 61. Middle East & Africa Natural Sugar-Free Ice Cream Sales Market Share by Country in 2022
- Figure 62. Middle East & Africa Natural Sugar-Free Ice Cream Revenue Market Share by Country in 2022
- Figure 63. Middle East & Africa Natural Sugar-Free Ice Cream Sales Market Share by Type (2018-2023)
- Figure 64. Middle East & Africa Natural Sugar-Free Ice Cream Sales Market Share by Application (2018-2023)
- Figure 65. Egypt Natural Sugar-Free Ice Cream Revenue Growth 2018-2023 (\$ Millions)
- Figure 66. South Africa Natural Sugar-Free Ice Cream Revenue Growth 2018-2023 (\$ Millions)
- Figure 67. Israel Natural Sugar-Free Ice Cream Revenue Growth 2018-2023 (\$ Millions)
- Figure 68. Turkey Natural Sugar-Free Ice Cream Revenue Growth 2018-2023 (\$ Millions)



Figure 69. GCC Country Natural Sugar-Free Ice Cream Revenue Growth 2018-2023 (\$ Millions)

Figure 70. Manufacturing Cost Structure Analysis of Natural Sugar-Free Ice Cream in 2022

Figure 71. Manufacturing Process Analysis of Natural Sugar-Free Ice Cream

Figure 72. Industry Chain Structure of Natural Sugar-Free Ice Cream

Figure 73. Channels of Distribution

Figure 74. Global Natural Sugar-Free Ice Cream Sales Market Forecast by Region (2024-2029)

Figure 75. Global Natural Sugar-Free Ice Cream Revenue Market Share Forecast by Region (2024-2029)

Figure 76. Global Natural Sugar-Free Ice Cream Sales Market Share Forecast by Type (2024-2029)

Figure 77. Global Natural Sugar-Free Ice Cream Revenue Market Share Forecast by Type (2024-2029)

Figure 78. Global Natural Sugar-Free Ice Cream Sales Market Share Forecast by Application (2024-2029)

Figure 79. Global Natural Sugar-Free Ice Cream Revenue Market Share Forecast by Application (2024-2029)



#### I would like to order

Product name: Global Natural Sugar-Free Ice Cream Market Growth 2023-2029

Product link: https://marketpublishers.com/r/G0D9D91F7D2DEN.html

Price: US\$ 3,660.00 (Single User License / Electronic Delivery)

If you want to order Corporate License or Hard Copy, please, contact our Customer

Service:

info@marketpublishers.com

### **Payment**

First name:

To pay by Credit Card (Visa, MasterCard, American Express, PayPal), please, click button on product page <a href="https://marketpublishers.com/r/G0D9D91F7D2DEN.html">https://marketpublishers.com/r/G0D9D91F7D2DEN.html</a>

To pay by Wire Transfer, please, fill in your contact details in the form below:

Last name:	
Email:	
Company:	
Address:	
City:	
Zip code:	
Country:	
Tel:	
Fax:	
Your message:	
	**All fields are required
	Custumer signature

Please, note that by ordering from marketpublishers.com you are agreeing to our Terms & Conditions at <a href="https://marketpublishers.com/docs/terms.html">https://marketpublishers.com/docs/terms.html</a>

To place an order via fax simply print this form, fill in the information below and fax the completed form to +44 20 7900 3970