

# Global Natural Dog Supplements Market Growth 2023-2029

https://marketpublishers.com/r/GFADF7FDD7EFEN.html

Date: August 2023

Pages: 123

Price: US\$ 3,660.00 (Single User License)

ID: GFADF7FDD7EFEN

#### **Abstracts**

The report requires updating with new data and is sent in 48 hours after order is placed.

According to our (LP Info Research) latest study, the global Natural Dog Supplements market size was valued at US\$ 623.1 million in 2022. With growing demand in downstream market and recovery from influence of COVID-19 and the Russia-Ukraine War, the Natural Dog Supplements is forecast to a readjusted size of US\$ 1031.7 million by 2029 with a CAGR of 7.5% during review period.

The research report highlights the growth potential of the global Natural Dog Supplements market. With recovery from influence of COVID-19 and the Russia-Ukraine War, Natural Dog Supplements are expected to show stable growth in the future market. However, product differentiation, reducing costs, and supply chain optimization remain crucial for the widespread adoption of Natural Dog Supplements. Market players need to invest in research and development, forge strategic partnerships, and align their offerings with evolving consumer preferences to capitalize on the immense opportunities presented by the Natural Dog Supplements market.

#### Key Features:

The report on Natural Dog Supplements market reflects various aspects and provide valuable insights into the industry.

Market Size and Growth: The research report provide an overview of the current size and growth of the Natural Dog Supplements market. It may include historical data, market segmentation by Type (e.g., Eye Care, Dental Care), and regional breakdowns.



Market Drivers and Challenges: The report can identify and analyse the factors driving the growth of the Natural Dog Supplements market, such as government regulations, environmental concerns, technological advancements, and changing consumer preferences. It can also highlight the challenges faced by the industry, including infrastructure limitations, range anxiety, and high upfront costs.

Competitive Landscape: The research report provides analysis of the competitive landscape within the Natural Dog Supplements market. It includes profiles of key players, their market share, strategies, and product offerings. The report can also highlight emerging players and their potential impact on the market.

Technological Developments: The research report can delve into the latest technological developments in the Natural Dog Supplements industry. This include advancements in Natural Dog Supplements technology, Natural Dog Supplements new entrants, Natural Dog Supplements new investment, and other innovations that are shaping the future of Natural Dog Supplements.

Downstream Procumbent Preference: The report can shed light on customer procumbent behaviour and adoption trends in the Natural Dog Supplements market. It includes factors influencing customer 'purchasing decisions, preferences for Natural Dog Supplements product.

Government Policies and Incentives: The research report analyse the impact of government policies and incentives on the Natural Dog Supplements market. This may include an assessment of regulatory frameworks, subsidies, tax incentives, and other measures aimed at promoting Natural Dog Supplements market. The report also evaluates the effectiveness of these policies in driving market growth.

Environmental Impact and Sustainability: The research report assess the environmental impact and sustainability aspects of the Natural Dog Supplements market.

Market Forecasts and Future Outlook: Based on the analysis conducted, the research report provide market forecasts and outlook for the Natural Dog Supplements industry. This includes projections of market size, growth rates, regional trends, and predictions on technological advancements and policy developments.

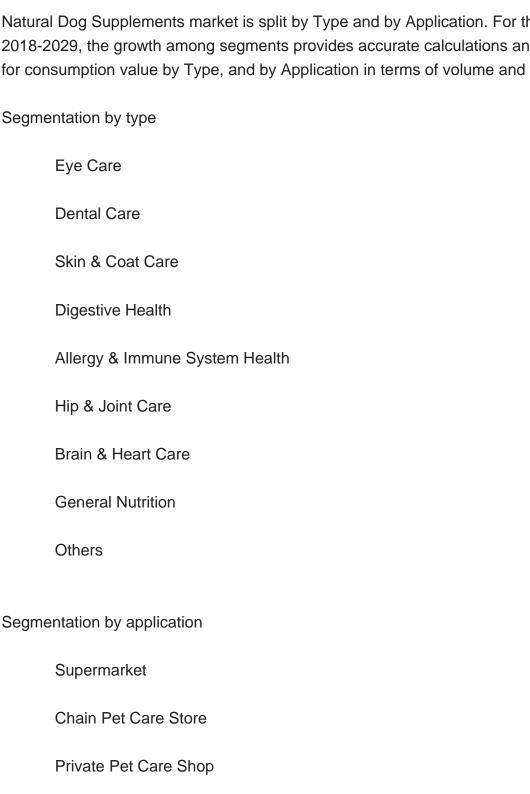
Recommendations and Opportunities: The report conclude with recommendations for industry stakeholders, policymakers, and investors. It highlights potential opportunities for market players to capitalize on emerging trends, overcome challenges, and



contribute to the growth and development of the Natural Dog Supplements market.

Market Segmentation:

Natural Dog Supplements market is split by Type and by Application. For the period 2018-2029, the growth among segments provides accurate calculations and forecasts for consumption value by Type, and by Application in terms of volume and value.



Online Store

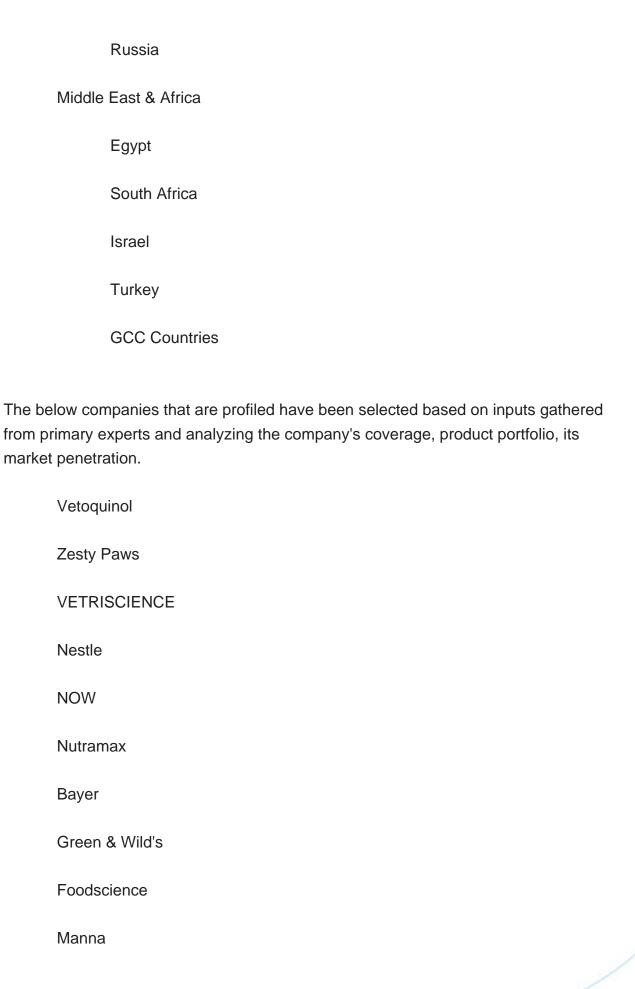


#### Others

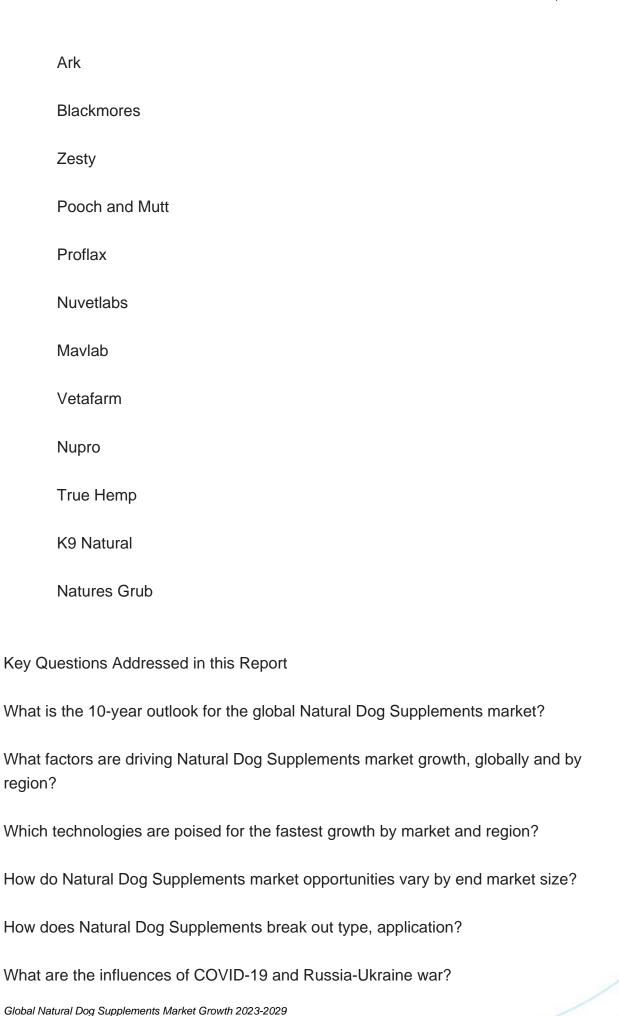
This report also splits the market by region:	This report	also	splits th	ne market	t by region:
---	-------------	------	-----------	-----------	--------------

nis report also splits the market by region:		
Americas		
	United States	
	Canada	
	Mexico	
	Brazil	
APAC		
	China	
	Japan	
	Korea	
	Southeast Asia	
	India	
	Australia	
Europe		
	Germany	
	France	
	UK	
	Italy	











#### **Contents**

#### 1 SCOPE OF THE REPORT

- 1.1 Market Introduction
- 1.2 Years Considered
- 1.3 Research Objectives
- 1.4 Market Research Methodology
- 1.5 Research Process and Data Source
- 1.6 Economic Indicators
- 1.7 Currency Considered
- 1.8 Market Estimation Caveats

#### **2 EXECUTIVE SUMMARY**

- 2.1 World Market Overview
  - 2.1.1 Global Natural Dog Supplements Annual Sales 2018-2029
- 2.1.2 World Current & Future Analysis for Natural Dog Supplements by Geographic Region, 2018, 2022 & 2029
- 2.1.3 World Current & Future Analysis for Natural Dog Supplements by Country/Region, 2018, 2022 & 2029
- 2.2 Natural Dog Supplements Segment by Type
  - 2.2.1 Eye Care
  - 2.2.2 Dental Care
  - 2.2.3 Skin & Coat Care
  - 2.2.4 Digestive Health
  - 2.2.5 Allergy & Immune System Health
  - 2.2.6 Hip & Joint Care
  - 2.2.7 Brain & Heart Care
  - 2.2.8 General Nutrition
  - 2.2.9 Others
- 2.3 Natural Dog Supplements Sales by Type
  - 2.3.1 Global Natural Dog Supplements Sales Market Share by Type (2018-2023)
- 2.3.2 Global Natural Dog Supplements Revenue and Market Share by Type (2018-2023)
- 2.3.3 Global Natural Dog Supplements Sale Price by Type (2018-2023)
- 2.4 Natural Dog Supplements Segment by Application
  - 2.4.1 Supermarket
  - 2.4.2 Chain Pet Care Store



- 2.4.3 Private Pet Care Shop
- 2.4.4 Online Store
- 2.4.5 Others
- 2.5 Natural Dog Supplements Sales by Application
  - 2.5.1 Global Natural Dog Supplements Sale Market Share by Application (2018-2023)
- 2.5.2 Global Natural Dog Supplements Revenue and Market Share by Application (2018-2023)
  - 2.5.3 Global Natural Dog Supplements Sale Price by Application (2018-2023)

#### **3 GLOBAL NATURAL DOG SUPPLEMENTS BY COMPANY**

- 3.1 Global Natural Dog Supplements Breakdown Data by Company
  - 3.1.1 Global Natural Dog Supplements Annual Sales by Company (2018-2023)
  - 3.1.2 Global Natural Dog Supplements Sales Market Share by Company (2018-2023)
- 3.2 Global Natural Dog Supplements Annual Revenue by Company (2018-2023)
  - 3.2.1 Global Natural Dog Supplements Revenue by Company (2018-2023)
- 3.2.2 Global Natural Dog Supplements Revenue Market Share by Company (2018-2023)
- 3.3 Global Natural Dog Supplements Sale Price by Company
- 3.4 Key Manufacturers Natural Dog Supplements Producing Area Distribution, Sales Area, Product Type
  - 3.4.1 Key Manufacturers Natural Dog Supplements Product Location Distribution
  - 3.4.2 Players Natural Dog Supplements Products Offered
- 3.5 Market Concentration Rate Analysis
  - 3.5.1 Competition Landscape Analysis
  - 3.5.2 Concentration Ratio (CR3, CR5 and CR10) & (2018-2023)
- 3.6 New Products and Potential Entrants
- 3.7 Mergers & Acquisitions, Expansion

## 4 WORLD HISTORIC REVIEW FOR NATURAL DOG SUPPLEMENTS BY GEOGRAPHIC REGION

- 4.1 World Historic Natural Dog Supplements Market Size by Geographic Region (2018-2023)
- 4.1.1 Global Natural Dog Supplements Annual Sales by Geographic Region (2018-2023)
- 4.1.2 Global Natural Dog Supplements Annual Revenue by Geographic Region (2018-2023)
- 4.2 World Historic Natural Dog Supplements Market Size by Country/Region



#### (2018-2023)

- 4.2.1 Global Natural Dog Supplements Annual Sales by Country/Region (2018-2023)
- 4.2.2 Global Natural Dog Supplements Annual Revenue by Country/Region (2018-2023)
- 4.3 Americas Natural Dog Supplements Sales Growth
- 4.4 APAC Natural Dog Supplements Sales Growth
- 4.5 Europe Natural Dog Supplements Sales Growth
- 4.6 Middle East & Africa Natural Dog Supplements Sales Growth

#### **5 AMERICAS**

- 5.1 Americas Natural Dog Supplements Sales by Country
  - 5.1.1 Americas Natural Dog Supplements Sales by Country (2018-2023)
- 5.1.2 Americas Natural Dog Supplements Revenue by Country (2018-2023)
- 5.2 Americas Natural Dog Supplements Sales by Type
- 5.3 Americas Natural Dog Supplements Sales by Application
- 5.4 United States
- 5.5 Canada
- 5.6 Mexico
- 5.7 Brazil

#### 6 APAC

- 6.1 APAC Natural Dog Supplements Sales by Region
  - 6.1.1 APAC Natural Dog Supplements Sales by Region (2018-2023)
  - 6.1.2 APAC Natural Dog Supplements Revenue by Region (2018-2023)
- 6.2 APAC Natural Dog Supplements Sales by Type
- 6.3 APAC Natural Dog Supplements Sales by Application
- 6.4 China
- 6.5 Japan
- 6.6 South Korea
- 6.7 Southeast Asia
- 6.8 India
- 6.9 Australia
- 6.10 China Taiwan

#### **7 EUROPE**

7.1 Europe Natural Dog Supplements by Country



- 7.1.1 Europe Natural Dog Supplements Sales by Country (2018-2023)
- 7.1.2 Europe Natural Dog Supplements Revenue by Country (2018-2023)
- 7.2 Europe Natural Dog Supplements Sales by Type
- 7.3 Europe Natural Dog Supplements Sales by Application
- 7.4 Germany
- 7.5 France
- 7.6 UK
- 7.7 Italy
- 7.8 Russia

#### **8 MIDDLE EAST & AFRICA**

- 8.1 Middle East & Africa Natural Dog Supplements by Country
  - 8.1.1 Middle East & Africa Natural Dog Supplements Sales by Country (2018-2023)
- 8.1.2 Middle East & Africa Natural Dog Supplements Revenue by Country (2018-2023)
- 8.2 Middle East & Africa Natural Dog Supplements Sales by Type
- 8.3 Middle East & Africa Natural Dog Supplements Sales by Application
- 8.4 Egypt
- 8.5 South Africa
- 8.6 Israel
- 8.7 Turkey
- 8.8 GCC Countries

#### 9 MARKET DRIVERS, CHALLENGES AND TRENDS

- 9.1 Market Drivers & Growth Opportunities
- 9.2 Market Challenges & Risks
- 9.3 Industry Trends

#### 10 MANUFACTURING COST STRUCTURE ANALYSIS

- 10.1 Raw Material and Suppliers
- 10.2 Manufacturing Cost Structure Analysis of Natural Dog Supplements
- 10.3 Manufacturing Process Analysis of Natural Dog Supplements
- 10.4 Industry Chain Structure of Natural Dog Supplements

#### 11 MARKETING, DISTRIBUTORS AND CUSTOMER

#### 11.1 Sales Channel



- 11.1.1 Direct Channels
- 11.1.2 Indirect Channels
- 11.2 Natural Dog Supplements Distributors
- 11.3 Natural Dog Supplements Customer

# 12 WORLD FORECAST REVIEW FOR NATURAL DOG SUPPLEMENTS BY GEOGRAPHIC REGION

- 12.1 Global Natural Dog Supplements Market Size Forecast by Region
  - 12.1.1 Global Natural Dog Supplements Forecast by Region (2024-2029)
- 12.1.2 Global Natural Dog Supplements Annual Revenue Forecast by Region (2024-2029)
- 12.2 Americas Forecast by Country
- 12.3 APAC Forecast by Region
- 12.4 Europe Forecast by Country
- 12.5 Middle East & Africa Forecast by Country
- 12.6 Global Natural Dog Supplements Forecast by Type
- 12.7 Global Natural Dog Supplements Forecast by Application

#### 13 KEY PLAYERS ANALYSIS

- 13.1 Vetoquinol
  - 13.1.1 Vetoquinol Company Information
- 13.1.2 Vetoquinol Natural Dog Supplements Product Portfolios and Specifications
- 13.1.3 Vetoquinol Natural Dog Supplements Sales, Revenue, Price and Gross Margin (2018-2023)
  - 13.1.4 Vetoquinol Main Business Overview
  - 13.1.5 Vetoquinol Latest Developments
- 13.2 Zesty Paws
  - 13.2.1 Zesty Paws Company Information
  - 13.2.2 Zesty Paws Natural Dog Supplements Product Portfolios and Specifications
- 13.2.3 Zesty Paws Natural Dog Supplements Sales, Revenue, Price and Gross Margin (2018-2023)
  - 13.2.4 Zesty Paws Main Business Overview
  - 13.2.5 Zesty Paws Latest Developments
- 13.3 VETRISCIENCE
  - 13.3.1 VETRISCIENCE Company Information
- 13.3.2 VETRISCIENCE Natural Dog Supplements Product Portfolios and Specifications



- 13.3.3 VETRISCIENCE Natural Dog Supplements Sales, Revenue, Price and Gross Margin (2018-2023)
  - 13.3.4 VETRISCIENCE Main Business Overview
  - 13.3.5 VETRISCIENCE Latest Developments
- 13.4 Nestle
  - 13.4.1 Nestle Company Information
  - 13.4.2 Nestle Natural Dog Supplements Product Portfolios and Specifications
- 13.4.3 Nestle Natural Dog Supplements Sales, Revenue, Price and Gross Margin (2018-2023)
  - 13.4.4 Nestle Main Business Overview
  - 13.4.5 Nestle Latest Developments
- 13.5 NOW
- 13.5.1 NOW Company Information
- 13.5.2 NOW Natural Dog Supplements Product Portfolios and Specifications
- 13.5.3 NOW Natural Dog Supplements Sales, Revenue, Price and Gross Margin (2018-2023)
  - 13.5.4 NOW Main Business Overview
  - 13.5.5 NOW Latest Developments
- 13.6 Nutramax
  - 13.6.1 Nutramax Company Information
  - 13.6.2 Nutramax Natural Dog Supplements Product Portfolios and Specifications
- 13.6.3 Nutramax Natural Dog Supplements Sales, Revenue, Price and Gross Margin (2018-2023)
  - 13.6.4 Nutramax Main Business Overview
  - 13.6.5 Nutramax Latest Developments
- 13.7 Bayer
  - 13.7.1 Bayer Company Information
  - 13.7.2 Bayer Natural Dog Supplements Product Portfolios and Specifications
- 13.7.3 Bayer Natural Dog Supplements Sales, Revenue, Price and Gross Margin (2018-2023)
  - 13.7.4 Bayer Main Business Overview
  - 13.7.5 Bayer Latest Developments
- 13.8 Green & Wild's
  - 13.8.1 Green & Wild's Company Information
  - 13.8.2 Green & Wild's Natural Dog Supplements Product Portfolios and Specifications
- 13.8.3 Green & Wild's Natural Dog Supplements Sales, Revenue, Price and Gross Margin (2018-2023)
  - 13.8.4 Green & Wild's Main Business Overview
  - 13.8.5 Green & Wild's Latest Developments



- 13.9 Foodscience
  - 13.9.1 Foodscience Company Information
  - 13.9.2 Foodscience Natural Dog Supplements Product Portfolios and Specifications
- 13.9.3 Foodscience Natural Dog Supplements Sales, Revenue, Price and Gross Margin (2018-2023)
  - 13.9.4 Foodscience Main Business Overview
  - 13.9.5 Foodscience Latest Developments
- 13.10 Manna
  - 13.10.1 Manna Company Information
  - 13.10.2 Manna Natural Dog Supplements Product Portfolios and Specifications
- 13.10.3 Manna Natural Dog Supplements Sales, Revenue, Price and Gross Margin (2018-2023)
  - 13.10.4 Manna Main Business Overview
  - 13.10.5 Manna Latest Developments
- 13.11 Ark
  - 13.11.1 Ark Company Information
  - 13.11.2 Ark Natural Dog Supplements Product Portfolios and Specifications
- 13.11.3 Ark Natural Dog Supplements Sales, Revenue, Price and Gross Margin (2018-2023)
  - 13.11.4 Ark Main Business Overview
  - 13.11.5 Ark Latest Developments
- 13.12 Blackmores
  - 13.12.1 Blackmores Company Information
  - 13.12.2 Blackmores Natural Dog Supplements Product Portfolios and Specifications
- 13.12.3 Blackmores Natural Dog Supplements Sales, Revenue, Price and Gross Margin (2018-2023)
  - 13.12.4 Blackmores Main Business Overview
  - 13.12.5 Blackmores Latest Developments
- 13.13 Zestv
  - 13.13.1 Zesty Company Information
- 13.13.2 Zesty Natural Dog Supplements Product Portfolios and Specifications
- 13.13.3 Zesty Natural Dog Supplements Sales, Revenue, Price and Gross Margin (2018-2023)
  - 13.13.4 Zesty Main Business Overview
  - 13.13.5 Zesty Latest Developments
- 13.14 Pooch and Mutt
  - 13.14.1 Pooch and Mutt Company Information
- 13.14.2 Pooch and Mutt Natural Dog Supplements Product Portfolios and Specifications



- 13.14.3 Pooch and Mutt Natural Dog Supplements Sales, Revenue, Price and Gross Margin (2018-2023)
  - 13.14.4 Pooch and Mutt Main Business Overview
  - 13.14.5 Pooch and Mutt Latest Developments
- 13.15 Proflax
  - 13.15.1 Proflax Company Information
  - 13.15.2 Proflax Natural Dog Supplements Product Portfolios and Specifications
- 13.15.3 Proflax Natural Dog Supplements Sales, Revenue, Price and Gross Margin (2018-2023)
  - 13.15.4 Proflax Main Business Overview
  - 13.15.5 Proflax Latest Developments
- 13.16 Nuvetlabs
  - 13.16.1 Nuvetlabs Company Information
  - 13.16.2 Nuvetlabs Natural Dog Supplements Product Portfolios and Specifications
- 13.16.3 Nuvetlabs Natural Dog Supplements Sales, Revenue, Price and Gross Margin (2018-2023)
  - 13.16.4 Nuvetlabs Main Business Overview
  - 13.16.5 Nuvetlabs Latest Developments
- 13.17 Maylab
  - 13.17.1 Mavlab Company Information
  - 13.17.2 Mavlab Natural Dog Supplements Product Portfolios and Specifications
- 13.17.3 Mavlab Natural Dog Supplements Sales, Revenue, Price and Gross Margin (2018-2023)
  - 13.17.4 Mavlab Main Business Overview
  - 13.17.5 Maylab Latest Developments
- 13.18 Vetafarm
  - 13.18.1 Vetafarm Company Information
  - 13.18.2 Vetafarm Natural Dog Supplements Product Portfolios and Specifications
- 13.18.3 Vetafarm Natural Dog Supplements Sales, Revenue, Price and Gross Margin (2018-2023)
  - 13.18.4 Vetafarm Main Business Overview
  - 13.18.5 Vetafarm Latest Developments
- 13.19 Nupro
- 13.19.1 Nupro Company Information
- 13.19.2 Nupro Natural Dog Supplements Product Portfolios and Specifications
- 13.19.3 Nupro Natural Dog Supplements Sales, Revenue, Price and Gross Margin (2018-2023)
  - 13.19.4 Nupro Main Business Overview
  - 13.19.5 Nupro Latest Developments



- 13.20 True Hemp
  - 13.20.1 True Hemp Company Information
  - 13.20.2 True Hemp Natural Dog Supplements Product Portfolios and Specifications
- 13.20.3 True Hemp Natural Dog Supplements Sales, Revenue, Price and Gross Margin (2018-2023)
  - 13.20.4 True Hemp Main Business Overview
  - 13.20.5 True Hemp Latest Developments
- 13.21 K9 Natural
  - 13.21.1 K9 Natural Company Information
  - 13.21.2 K9 Natural Natural Dog Supplements Product Portfolios and Specifications
- 13.21.3 K9 Natural Natural Dog Supplements Sales, Revenue, Price and Gross Margin (2018-2023)
  - 13.21.4 K9 Natural Main Business Overview
  - 13.21.5 K9 Natural Latest Developments
- 13.22 Natures Grub
  - 13.22.1 Natures Grub Company Information
  - 13.22.2 Natures Grub Natural Dog Supplements Product Portfolios and Specifications
- 13.22.3 Natures Grub Natural Dog Supplements Sales, Revenue, Price and Gross Margin (2018-2023)
  - 13.22.4 Natures Grub Main Business Overview
  - 13.22.5 Natures Grub Latest Developments

#### 14 RESEARCH FINDINGS AND CONCLUSION



#### **List Of Tables**

#### LIST OF TABLES

- Table 1. Natural Dog Supplements Annual Sales CAGR by Geographic Region (2018, 2022 & 2029) & (\$ millions)
- Table 2. Natural Dog Supplements Annual Sales CAGR by Country/Region (2018, 2022 & 2029) & (\$ millions)
- Table 3. Major Players of Eye Care
- Table 4. Major Players of Dental Care
- Table 5. Major Players of Skin & Coat Care
- Table 6. Major Players of Digestive Health
- Table 7. Major Players of Allergy & Immune System Health
- Table 8. Major Players of Hip & Joint Care
- Table 9. Major Players of Brain & Heart Care
- Table 10. Major Players of General Nutrition
- Table 11. Major Players of Others
- Table 12. Global Natural Dog Supplements Sales by Type (2018-2023) & (K Units)
- Table 13. Global Natural Dog Supplements Sales Market Share by Type (2018-2023)
- Table 14. Global Natural Dog Supplements Revenue by Type (2018-2023) & (\$ million)
- Table 15. Global Natural Dog Supplements Revenue Market Share by Type (2018-2023)
- Table 16. Global Natural Dog Supplements Sale Price by Type (2018-2023) & (US\$/Unit)
- Table 17. Global Natural Dog Supplements Sales by Application (2018-2023) & (K Units)
- Table 18. Global Natural Dog Supplements Sales Market Share by Application (2018-2023)
- Table 19. Global Natural Dog Supplements Revenue by Application (2018-2023)
- Table 20. Global Natural Dog Supplements Revenue Market Share by Application (2018-2023)
- Table 21. Global Natural Dog Supplements Sale Price by Application (2018-2023) & (US\$/Unit)
- Table 22. Global Natural Dog Supplements Sales by Company (2018-2023) & (K Units)
- Table 23. Global Natural Dog Supplements Sales Market Share by Company (2018-2023)
- Table 24. Global Natural Dog Supplements Revenue by Company (2018-2023) (\$ Millions)
- Table 25. Global Natural Dog Supplements Revenue Market Share by Company



(2018-2023)

Table 26. Global Natural Dog Supplements Sale Price by Company (2018-2023) & (US\$/Unit)

Table 27. Key Manufacturers Natural Dog Supplements Producing Area Distribution and Sales Area

Table 28. Players Natural Dog Supplements Products Offered

Table 29. Natural Dog Supplements Concentration Ratio (CR3, CR5 and CR10) & (2018-2023)

Table 30. New Products and Potential Entrants

Table 31. Mergers & Acquisitions, Expansion

Table 32. Global Natural Dog Supplements Sales by Geographic Region (2018-2023) & (K Units)

Table 33. Global Natural Dog Supplements Sales Market Share Geographic Region (2018-2023)

Table 34. Global Natural Dog Supplements Revenue by Geographic Region (2018-2023) & (\$ millions)

Table 35. Global Natural Dog Supplements Revenue Market Share by Geographic Region (2018-2023)

Table 36. Global Natural Dog Supplements Sales by Country/Region (2018-2023) & (K Units)

Table 37. Global Natural Dog Supplements Sales Market Share by Country/Region (2018-2023)

Table 38. Global Natural Dog Supplements Revenue by Country/Region (2018-2023) & (\$ millions)

Table 39. Global Natural Dog Supplements Revenue Market Share by Country/Region (2018-2023)

Table 40. Americas Natural Dog Supplements Sales by Country (2018-2023) & (K Units)

Table 41. Americas Natural Dog Supplements Sales Market Share by Country (2018-2023)

Table 42. Americas Natural Dog Supplements Revenue by Country (2018-2023) & (\$ Millions)

Table 43. Americas Natural Dog Supplements Revenue Market Share by Country (2018-2023)

Table 44. Americas Natural Dog Supplements Sales by Type (2018-2023) & (K Units)

Table 45. Americas Natural Dog Supplements Sales by Application (2018-2023) & (K Units)

Table 46. APAC Natural Dog Supplements Sales by Region (2018-2023) & (K Units)

Table 47. APAC Natural Dog Supplements Sales Market Share by Region (2018-2023)



- Table 48. APAC Natural Dog Supplements Revenue by Region (2018-2023) & (\$ Millions)
- Table 49. APAC Natural Dog Supplements Revenue Market Share by Region (2018-2023)
- Table 50. APAC Natural Dog Supplements Sales by Type (2018-2023) & (K Units)
- Table 51. APAC Natural Dog Supplements Sales by Application (2018-2023) & (K Units)
- Table 52. Europe Natural Dog Supplements Sales by Country (2018-2023) & (K Units)
- Table 53. Europe Natural Dog Supplements Sales Market Share by Country (2018-2023)
- Table 54. Europe Natural Dog Supplements Revenue by Country (2018-2023) & (\$ Millions)
- Table 55. Europe Natural Dog Supplements Revenue Market Share by Country (2018-2023)
- Table 56. Europe Natural Dog Supplements Sales by Type (2018-2023) & (K Units)
- Table 57. Europe Natural Dog Supplements Sales by Application (2018-2023) & (K Units)
- Table 58. Middle East & Africa Natural Dog Supplements Sales by Country (2018-2023) & (K Units)
- Table 59. Middle East & Africa Natural Dog Supplements Sales Market Share by Country (2018-2023)
- Table 60. Middle East & Africa Natural Dog Supplements Revenue by Country (2018-2023) & (\$ Millions)
- Table 61. Middle East & Africa Natural Dog Supplements Revenue Market Share by Country (2018-2023)
- Table 62. Middle East & Africa Natural Dog Supplements Sales by Type (2018-2023) & (K Units)
- Table 63. Middle East & Africa Natural Dog Supplements Sales by Application (2018-2023) & (K Units)
- Table 64. Key Market Drivers & Growth Opportunities of Natural Dog Supplements
- Table 65. Key Market Challenges & Risks of Natural Dog Supplements
- Table 66. Key Industry Trends of Natural Dog Supplements
- Table 67. Natural Dog Supplements Raw Material
- Table 68. Key Suppliers of Raw Materials
- Table 69. Natural Dog Supplements Distributors List
- Table 70. Natural Dog Supplements Customer List
- Table 71. Global Natural Dog Supplements Sales Forecast by Region (2024-2029) & (K Units)
- Table 72. Global Natural Dog Supplements Revenue Forecast by Region (2024-2029) &



(\$ millions)

Table 73. Americas Natural Dog Supplements Sales Forecast by Country (2024-2029) & (K Units)

Table 74. Americas Natural Dog Supplements Revenue Forecast by Country (2024-2029) & (\$ millions)

Table 75. APAC Natural Dog Supplements Sales Forecast by Region (2024-2029) & (K Units)

Table 76. APAC Natural Dog Supplements Revenue Forecast by Region (2024-2029) & (\$ millions)

Table 77. Europe Natural Dog Supplements Sales Forecast by Country (2024-2029) & (K Units)

Table 78. Europe Natural Dog Supplements Revenue Forecast by Country (2024-2029) & (\$ millions)

Table 79. Middle East & Africa Natural Dog Supplements Sales Forecast by Country (2024-2029) & (K Units)

Table 80. Middle East & Africa Natural Dog Supplements Revenue Forecast by Country (2024-2029) & (\$ millions)

Table 81. Global Natural Dog Supplements Sales Forecast by Type (2024-2029) & (K Units)

Table 82. Global Natural Dog Supplements Revenue Forecast by Type (2024-2029) & (\$ Millions)

Table 83. Global Natural Dog Supplements Sales Forecast by Application (2024-2029) & (K Units)

Table 84. Global Natural Dog Supplements Revenue Forecast by Application (2024-2029) & (\$ Millions)

Table 85. Vetoquinol Basic Information, Natural Dog Supplements Manufacturing Base, Sales Area and Its Competitors

Table 86. Vetoquinol Natural Dog Supplements Product Portfolios and Specifications

Table 87. Vetoquinol Natural Dog Supplements Sales (K Units), Revenue (\$ Million),

Price (US\$/Unit) and Gross Margin (2018-2023)

Table 88. Vetoquinol Main Business

Table 89. Vetoquinol Latest Developments

Table 90. Zesty Paws Basic Information, Natural Dog Supplements Manufacturing Base, Sales Area and Its Competitors

Table 91. Zesty Paws Natural Dog Supplements Product Portfolios and Specifications

Table 92. Zesty Paws Natural Dog Supplements Sales (K Units), Revenue (\$ Million),

Price (US\$/Unit) and Gross Margin (2018-2023)

Table 93. Zesty Paws Main Business

Table 94. Zesty Paws Latest Developments



Table 95. VETRISCIENCE Basic Information, Natural Dog Supplements Manufacturing Base, Sales Area and Its Competitors

Table 96. VETRISCIENCE Natural Dog Supplements Product Portfolios and Specifications

Table 97. VETRISCIENCE Natural Dog Supplements Sales (K Units), Revenue (\$ Million), Price (US\$/Unit) and Gross Margin (2018-2023)

Table 98. VETRISCIENCE Main Business

Table 99. VETRISCIENCE Latest Developments

Table 100. Nestle Basic Information, Natural Dog Supplements Manufacturing Base, Sales Area and Its Competitors

Table 101. Nestle Natural Dog Supplements Product Portfolios and Specifications

Table 102. Nestle Natural Dog Supplements Sales (K Units), Revenue (\$ Million), Price (US\$/Unit) and Gross Margin (2018-2023)

Table 103. Nestle Main Business

Table 104. Nestle Latest Developments

Table 105. NOW Basic Information, Natural Dog Supplements Manufacturing Base,

Sales Area and Its Competitors

Table 106. NOW Natural Dog Supplements Product Portfolios and Specifications

Table 107. NOW Natural Dog Supplements Sales (K Units), Revenue (\$ Million), Price (US\$/Unit) and Gross Margin (2018-2023)

Table 108. NOW Main Business

Table 109. NOW Latest Developments

Table 110. Nutramax Basic Information, Natural Dog Supplements Manufacturing Base, Sales Area and Its Competitors

Table 111. Nutramax Natural Dog Supplements Product Portfolios and Specifications

Table 112. Nutramax Natural Dog Supplements Sales (K Units), Revenue (\$ Million),

Price (US\$/Unit) and Gross Margin (2018-2023)

Table 113. Nutramax Main Business

Table 114. Nutramax Latest Developments

Table 115. Bayer Basic Information, Natural Dog Supplements Manufacturing Base,

Sales Area and Its Competitors

Table 116. Bayer Natural Dog Supplements Product Portfolios and Specifications

Table 117. Bayer Natural Dog Supplements Sales (K Units), Revenue (\$ Million), Price (US\$/Unit) and Gross Margin (2018-2023)

Table 118. Bayer Main Business

Table 119. Bayer Latest Developments

Table 120. Green & Wild's Basic Information, Natural Dog Supplements Manufacturing

Base, Sales Area and Its Competitors

Table 121. Green & Wild's Natural Dog Supplements Product Portfolios and



#### **Specifications**

Table 122. Green & Wild's Natural Dog Supplements Sales (K Units), Revenue (\$

Million), Price (US\$/Unit) and Gross Margin (2018-2023)

Table 123. Green & Wild's Main Business

Table 124. Green & Wild's Latest Developments

Table 125. Foodscience Basic Information, Natural Dog Supplements Manufacturing

Base, Sales Area and Its Competitors

Table 126. Foodscience Natural Dog Supplements Product Portfolios and Specifications

Table 127. Foodscience Natural Dog Supplements Sales (K Units), Revenue (\$ Million),

Price (US\$/Unit) and Gross Margin (2018-2023)

Table 128. Foodscience Main Business

Table 129. Foodscience Latest Developments

Table 130. Manna Basic Information, Natural Dog Supplements Manufacturing Base,

Sales Area and Its Competitors

Table 131. Manna Natural Dog Supplements Product Portfolios and Specifications

Table 132. Manna Natural Dog Supplements Sales (K Units), Revenue (\$ Million), Price

(US\$/Unit) and Gross Margin (2018-2023)

Table 133. Manna Main Business

Table 134. Manna Latest Developments

Table 135. Ark Basic Information, Natural Dog Supplements Manufacturing Base, Sales

Area and Its Competitors

Table 136. Ark Natural Dog Supplements Product Portfolios and Specifications

Table 137. Ark Natural Dog Supplements Sales (K Units), Revenue (\$ Million), Price

(US\$/Unit) and Gross Margin (2018-2023)

Table 138. Ark Main Business

Table 139. Ark Latest Developments

Table 140. Blackmores Basic Information, Natural Dog Supplements Manufacturing

Base, Sales Area and Its Competitors

Table 141. Blackmores Natural Dog Supplements Product Portfolios and Specifications

Table 142. Blackmores Natural Dog Supplements Sales (K Units), Revenue (\$ Million),

Price (US\$/Unit) and Gross Margin (2018-2023)

Table 143. Blackmores Main Business

Table 144. Blackmores Latest Developments

Table 145. Zesty Basic Information, Natural Dog Supplements Manufacturing Base,

Sales Area and Its Competitors

Table 146. Zesty Natural Dog Supplements Product Portfolios and Specifications

Table 147. Zesty Natural Dog Supplements Sales (K Units), Revenue (\$ Million), Price

(US\$/Unit) and Gross Margin (2018-2023)

Table 148. Zesty Main Business



Table 149. Zesty Latest Developments

Table 150. Pooch and Mutt Basic Information, Natural Dog Supplements Manufacturing

Base, Sales Area and Its Competitors

Table 151. Pooch and Mutt Natural Dog Supplements Product Portfolios and

Specifications

Table 152. Pooch and Mutt Natural Dog Supplements Sales (K Units), Revenue (\$

Million), Price (US\$/Unit) and Gross Margin (2018-2023)

Table 153. Pooch and Mutt Main Business

Table 154. Pooch and Mutt Latest Developments

Table 155. Proflax Basic Information, Natural Dog Supplements Manufacturing Base,

Sales Area and Its Competitors

Table 156. Proflax Natural Dog Supplements Product Portfolios and Specifications

Table 157. Proflax Natural Dog Supplements Sales (K Units), Revenue (\$ Million), Price

(US\$/Unit) and Gross Margin (2018-2023)

Table 158. Proflax Main Business

Table 159. Proflax Latest Developments

Table 160. Nuvetlabs Basic Information, Natural Dog Supplements Manufacturing Base,

Sales Area and Its Competitors

Table 161. Nuvetlabs Natural Dog Supplements Product Portfolios and Specifications

Table 162. Nuvetlabs Natural Dog Supplements Sales (K Units), Revenue (\$ Million),

Price (US\$/Unit) and Gross Margin (2018-2023)

Table 163. Nuvetlabs Main Business

Table 164. Nuvetlabs Latest Developments

Table 165. Maylab Basic Information, Natural Dog Supplements Manufacturing Base,

Sales Area and Its Competitors

Table 166. Mavlab Natural Dog Supplements Product Portfolios and Specifications

Table 167. Mavlab Natural Dog Supplements Sales (K Units), Revenue (\$ Million), Price

(US\$/Unit) and Gross Margin (2018-2023)

Table 168. Mavlab Main Business

Table 169. Mavlab Latest Developments

Table 170. Vetafarm Basic Information, Natural Dog Supplements Manufacturing Base,

Sales Area and Its Competitors

Table 171. Vetafarm Natural Dog Supplements Product Portfolios and Specifications

Table 172. Vetafarm Natural Dog Supplements Sales (K Units), Revenue (\$ Million),

Price (US\$/Unit) and Gross Margin (2018-2023)

Table 173. Vetafarm Main Business

Table 174. Vetafarm Latest Developments

Table 175. Nupro Basic Information, Natural Dog Supplements Manufacturing Base,

Sales Area and Its Competitors



Table 176. Nupro Natural Dog Supplements Product Portfolios and Specifications

Table 177. Nupro Natural Dog Supplements Sales (K Units), Revenue (\$ Million), Price

(US\$/Unit) and Gross Margin (2018-2023)

Table 178. Nupro Main Business

Table 179. Nupro Latest Developments

Table 180. True Hemp Basic Information, Natural Dog Supplements Manufacturing

Base, Sales Area and Its Competitors

Table 181. True Hemp Natural Dog Supplements Product Portfolios and Specifications

Table 182. True Hemp Natural Dog Supplements Sales (K Units), Revenue (\$ Million),

Price (US\$/Unit) and Gross Margin (2018-2023)

Table 183. True Hemp Main Business

Table 184. True Hemp Latest Developments

Table 185. K9 Natural Basic Information, Natural Dog Supplements Manufacturing

Base, Sales Area and Its Competitors

Table 186. K9 Natural Natural Dog Supplements Product Portfolios and Specifications

Table 187. K9 Natural Natural Dog Supplements Sales (K Units), Revenue (\$ Million),

Price (US\$/Unit) and Gross Margin (2018-2023)

Table 188. K9 Natural Main Business

Table 189. K9 Natural Latest Developments

Table 190. Natures Grub Basic Information, Natural Dog Supplements Manufacturing

Base, Sales Area and Its Competitors

Table 191. Natures Grub Natural Dog Supplements Product Portfolios and

Specifications

Table 192. Natures Grub Natural Dog Supplements Sales (K Units), Revenue (\$

Million), Price (US\$/Unit) and Gross Margin (2018-2023)

Table 193. Natures Grub Main Business

Table 194. Natures Grub Latest Developments



### **List Of Figures**

#### LIST OF FIGURES

- Figure 1. Picture of Natural Dog Supplements
- Figure 2. Natural Dog Supplements Report Years Considered
- Figure 3. Research Objectives
- Figure 4. Research Methodology
- Figure 5. Research Process and Data Source
- Figure 6. Global Natural Dog Supplements Sales Growth Rate 2018-2029 (K Units)
- Figure 7. Global Natural Dog Supplements Revenue Growth Rate 2018-2029 (\$ Millions)
- Figure 8. Natural Dog Supplements Sales by Region (2018, 2022 & 2029) & (\$ Millions)
- Figure 9. Product Picture of Eye Care
- Figure 10. Product Picture of Dental Care
- Figure 11. Product Picture of Skin & Coat Care
- Figure 12. Product Picture of Digestive Health
- Figure 13. Product Picture of Allergy & Immune System Health
- Figure 14. Product Picture of Hip & Joint Care
- Figure 15. Product Picture of Brain & Heart Care
- Figure 16. Product Picture of General Nutrition
- Figure 17. Product Picture of Others
- Figure 18. Global Natural Dog Supplements Sales Market Share by Type in 2022
- Figure 19. Global Natural Dog Supplements Revenue Market Share by Type (2018-2023)
- Figure 20. Natural Dog Supplements Consumed in Supermarket
- Figure 21. Global Natural Dog Supplements Market: Supermarket (2018-2023) & (K Units)
- Figure 22. Natural Dog Supplements Consumed in Chain Pet Care Store
- Figure 23. Global Natural Dog Supplements Market: Chain Pet Care Store (2018-2023) & (K Units)
- Figure 24. Natural Dog Supplements Consumed in Private Pet Care Shop
- Figure 25. Global Natural Dog Supplements Market: Private Pet Care Shop (2018-2023) & (K Units)
- Figure 26. Natural Dog Supplements Consumed in Online Store
- Figure 27. Global Natural Dog Supplements Market: Online Store (2018-2023) & (K Units)
- Figure 28. Natural Dog Supplements Consumed in Others
- Figure 29. Global Natural Dog Supplements Market: Others (2018-2023) & (K Units)



- Figure 30. Global Natural Dog Supplements Sales Market Share by Application (2022)
- Figure 31. Global Natural Dog Supplements Revenue Market Share by Application in 2022
- Figure 32. Natural Dog Supplements Sales Market by Company in 2022 (K Units)
- Figure 33. Global Natural Dog Supplements Sales Market Share by Company in 2022
- Figure 34. Natural Dog Supplements Revenue Market by Company in 2022 (\$ Million)
- Figure 35. Global Natural Dog Supplements Revenue Market Share by Company in 2022
- Figure 36. Global Natural Dog Supplements Sales Market Share by Geographic Region (2018-2023)
- Figure 37. Global Natural Dog Supplements Revenue Market Share by Geographic Region in 2022
- Figure 38. Americas Natural Dog Supplements Sales 2018-2023 (K Units)
- Figure 39. Americas Natural Dog Supplements Revenue 2018-2023 (\$ Millions)
- Figure 40. APAC Natural Dog Supplements Sales 2018-2023 (K Units)
- Figure 41. APAC Natural Dog Supplements Revenue 2018-2023 (\$ Millions)
- Figure 42. Europe Natural Dog Supplements Sales 2018-2023 (K Units)
- Figure 43. Europe Natural Dog Supplements Revenue 2018-2023 (\$ Millions)
- Figure 44. Middle East & Africa Natural Dog Supplements Sales 2018-2023 (K Units)
- Figure 45. Middle East & Africa Natural Dog Supplements Revenue 2018-2023 (\$ Millions)
- Figure 46. Americas Natural Dog Supplements Sales Market Share by Country in 2022
- Figure 47. Americas Natural Dog Supplements Revenue Market Share by Country in 2022
- Figure 48. Americas Natural Dog Supplements Sales Market Share by Type (2018-2023)
- Figure 49. Americas Natural Dog Supplements Sales Market Share by Application (2018-2023)
- Figure 50. United States Natural Dog Supplements Revenue Growth 2018-2023 (\$ Millions)
- Figure 51. Canada Natural Dog Supplements Revenue Growth 2018-2023 (\$ Millions)
- Figure 52. Mexico Natural Dog Supplements Revenue Growth 2018-2023 (\$ Millions)
- Figure 53. Brazil Natural Dog Supplements Revenue Growth 2018-2023 (\$ Millions)
- Figure 54. APAC Natural Dog Supplements Sales Market Share by Region in 2022
- Figure 55. APAC Natural Dog Supplements Revenue Market Share by Regions in 2022
- Figure 56. APAC Natural Dog Supplements Sales Market Share by Type (2018-2023)
- Figure 57. APAC Natural Dog Supplements Sales Market Share by Application (2018-2023)
- Figure 58. China Natural Dog Supplements Revenue Growth 2018-2023 (\$ Millions)



- Figure 59. Japan Natural Dog Supplements Revenue Growth 2018-2023 (\$ Millions)
- Figure 60. South Korea Natural Dog Supplements Revenue Growth 2018-2023 (\$ Millions)
- Figure 61. Southeast Asia Natural Dog Supplements Revenue Growth 2018-2023 (\$ Millions)
- Figure 62. India Natural Dog Supplements Revenue Growth 2018-2023 (\$ Millions)
- Figure 63. Australia Natural Dog Supplements Revenue Growth 2018-2023 (\$ Millions)
- Figure 64. China Taiwan Natural Dog Supplements Revenue Growth 2018-2023 (\$ Millions)
- Figure 65. Europe Natural Dog Supplements Sales Market Share by Country in 2022
- Figure 66. Europe Natural Dog Supplements Revenue Market Share by Country in 2022
- Figure 67. Europe Natural Dog Supplements Sales Market Share by Type (2018-2023)
- Figure 68. Europe Natural Dog Supplements Sales Market Share by Application (2018-2023)
- Figure 69. Germany Natural Dog Supplements Revenue Growth 2018-2023 (\$ Millions)
- Figure 70. France Natural Dog Supplements Revenue Growth 2018-2023 (\$ Millions)
- Figure 71. UK Natural Dog Supplements Revenue Growth 2018-2023 (\$ Millions)
- Figure 72. Italy Natural Dog Supplements Revenue Growth 2018-2023 (\$ Millions)
- Figure 73. Russia Natural Dog Supplements Revenue Growth 2018-2023 (\$ Millions)
- Figure 74. Middle East & Africa Natural Dog Supplements Sales Market Share by Country in 2022
- Figure 75. Middle East & Africa Natural Dog Supplements Revenue Market Share by Country in 2022
- Figure 76. Middle East & Africa Natural Dog Supplements Sales Market Share by Type (2018-2023)
- Figure 77. Middle East & Africa Natural Dog Supplements Sales Market Share by Application (2018-2023)
- Figure 78. Egypt Natural Dog Supplements Revenue Growth 2018-2023 (\$ Millions)
- Figure 79. South Africa Natural Dog Supplements Revenue Growth 2018-2023 (\$ Millions)
- Figure 80. Israel Natural Dog Supplements Revenue Growth 2018-2023 (\$ Millions)
- Figure 81. Turkey Natural Dog Supplements Revenue Growth 2018-2023 (\$ Millions)
- Figure 82. GCC Country Natural Dog Supplements Revenue Growth 2018-2023 (\$ Millions)
- Figure 83. Manufacturing Cost Structure Analysis of Natural Dog Supplements in 2022
- Figure 84. Manufacturing Process Analysis of Natural Dog Supplements
- Figure 85. Industry Chain Structure of Natural Dog Supplements
- Figure 86. Channels of Distribution
- Figure 87. Global Natural Dog Supplements Sales Market Forecast by Region



(2024-2029)

Figure 88. Global Natural Dog Supplements Revenue Market Share Forecast by Region (2024-2029)

Figure 89. Global Natural Dog Supplements Sales Market Share Forecast by Type (2024-2029)

Figure 90. Global Natural Dog Supplements Revenue Market Share Forecast by Type (2024-2029)

Figure 91. Global Natural Dog Supplements Sales Market Share Forecast by Application (2024-2029)

Figure 92. Global Natural Dog Supplements Revenue Market Share Forecast by Application (2024-2029)



#### I would like to order

Product name: Global Natural Dog Supplements Market Growth 2023-2029

Product link: https://marketpublishers.com/r/GFADF7FDD7EFEN.html

Price: US\$ 3,660.00 (Single User License / Electronic Delivery)

If you want to order Corporate License or Hard Copy, please, contact our Customer

Service:

info@marketpublishers.com

### **Payment**

To pay by Credit Card (Visa, MasterCard, American Express, PayPal), please, click button on product page <a href="https://marketpublishers.com/r/GFADF7FDD7EFEN.html">https://marketpublishers.com/r/GFADF7FDD7EFEN.html</a>

To pay by Wire Transfer, please, fill in your contact details in the form below:

First name:	
Last name:	
Email:	
Company:	
Address:	
City:	
Zip code:	
Country:	
Tel:	
Fax:	
Your message:	
	**All fields are required
	Custumer signature

Please, note that by ordering from marketpublishers.com you are agreeing to our Terms & Conditions at <a href="https://marketpublishers.com/docs/terms.html">https://marketpublishers.com/docs/terms.html</a>

To place an order via fax simply print this form, fill in the information below and fax the completed form to +44 20 7900 3970