

Global Nasopharyngeal Airway Market Growth 2024-2030

https://marketpublishers.com/r/GE4B8992ED47EN.html

Date: June 2024

Pages: 110

Price: US\$ 3,660.00 (Single User License)

ID: GE4B8992ED47EN

Abstracts

The report requires updating with new data and is sent in 48 hours after order is placed.

According to our LPI (LP Information) latest study, the global Nasopharyngeal Airway market size was valued at US\$ million in 2023. With growing demand in downstream market, the Nasopharyngeal Airway is forecast to a readjusted size of US\$ million by 2030 with a CAGR of % during review period.

The research report highlights the growth potential of the global Nasopharyngeal Airway market. Nasopharyngeal Airway are expected to show stable growth in the future market. However, product differentiation, reducing costs, and supply chain optimization remain crucial for the widespread adoption of Nasopharyngeal Airway. Market players need to invest in research and development, forge strategic partnerships, and align their offerings with evolving consumer preferences to capitalize on the immense opportunities presented by the Nasopharyngeal Airway market.

Key Features:

The report on Nasopharyngeal Airway market reflects various aspects and provide valuable insights into the industry.

Market Size and Growth: The research report provide an overview of the current size and growth of the Nasopharyngeal Airway market. It may include historical data, market segmentation by Type (e.g., Adult, Infant), and regional breakdowns.

Market Drivers and Challenges: The report can identify and analyse the factors driving the growth of the Nasopharyngeal Airway market, such as government regulations,



environmental concerns, technological advancements, and changing consumer preferences. It can also highlight the challenges faced by the industry, including infrastructure limitations, range anxiety, and high upfront costs.

Competitive Landscape: The research report provides analysis of the competitive landscape within the Nasopharyngeal Airway market. It includes profiles of key players, their market share, strategies, and product offerings. The report can also highlight emerging players and their potential impact on the market.

Technological Developments: The research report can delve into the latest technological developments in the Nasopharyngeal Airway industry. This include advancements in Nasopharyngeal Airway technology, Nasopharyngeal Airway new entrants, Nasopharyngeal Airway new investment, and other innovations that are shaping the future of Nasopharyngeal Airway.

Downstream Procumbent Preference: The report can shed light on customer procumbent behaviour and adoption trends in the Nasopharyngeal Airway market. It includes factors influencing customer 'purchasing decisions, preferences for Nasopharyngeal Airway product.

Government Policies and Incentives: The research report analyse the impact of government policies and incentives on the Nasopharyngeal Airway market. This may include an assessment of regulatory frameworks, subsidies, tax incentives, and other measures aimed at promoting Nasopharyngeal Airway market. The report also evaluates the effectiveness of these policies in driving market growth.

Environmental Impact and Sustainability: The research report assess the environmental impact and sustainability aspects of the Nasopharyngeal Airway market.

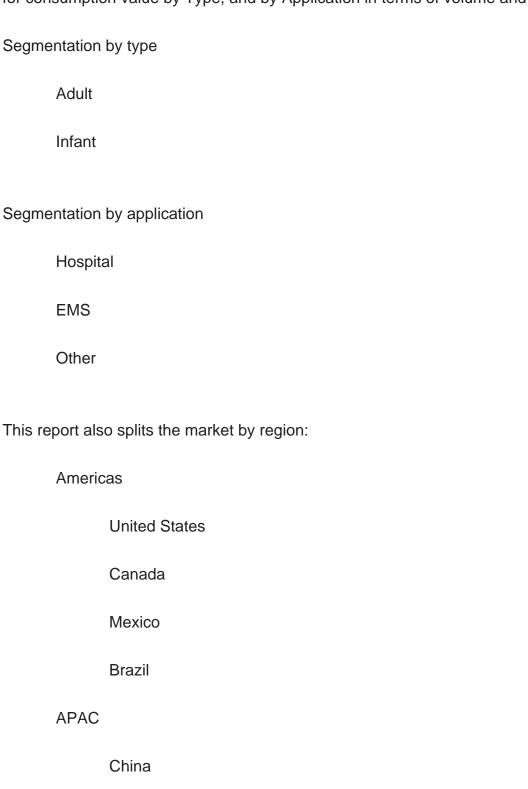
Market Forecasts and Future Outlook: Based on the analysis conducted, the research report provide market forecasts and outlook for the Nasopharyngeal Airway industry. This includes projections of market size, growth rates, regional trends, and predictions on technological advancements and policy developments.

Recommendations and Opportunities: The report conclude with recommendations for industry stakeholders, policymakers, and investors. It highlights potential opportunities for market players to capitalize on emerging trends, overcome challenges, and contribute to the growth and development of the Nasopharyngeal Airway market.



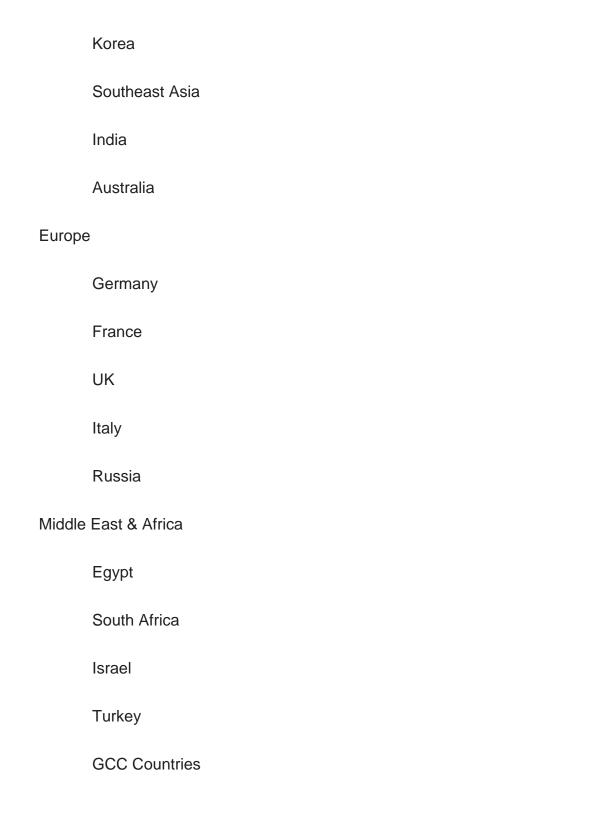
Market Segmentation:

Nasopharyngeal Airway market is split by Type and by Application. For the period 2019-2030, the growth among segments provides accurate calculations and forecasts for consumption value by Type, and by Application in terms of volume and value.



Japan

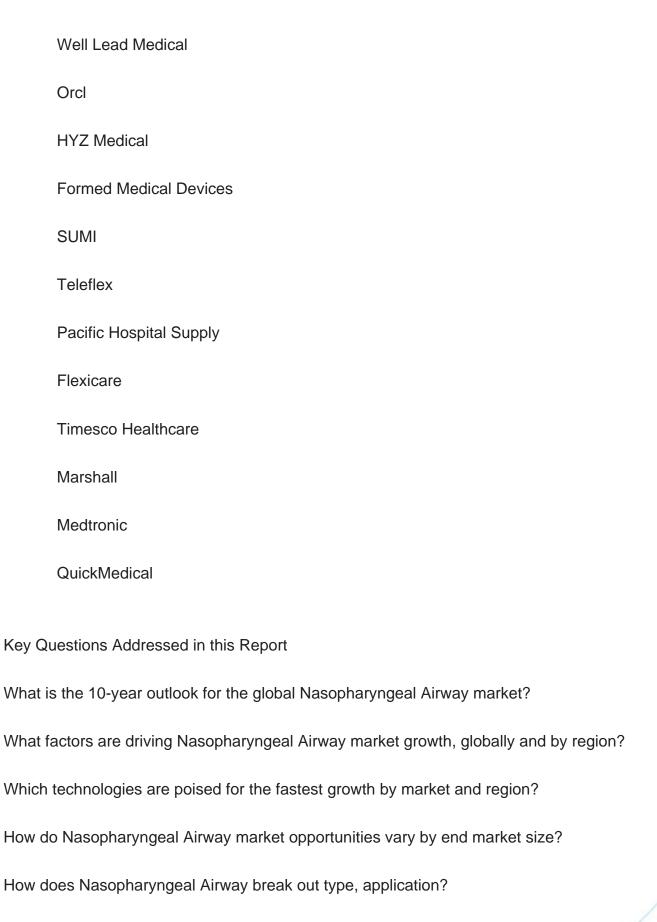




The below companies that are profiled have been selected based on inputs gathered from primary experts and analyzing the company's coverage, product portfolio, its market penetration.

ANGIPLAST







Contents

1 SCOPE OF THE REPORT

- 1.1 Market Introduction
- 1.2 Years Considered
- 1.3 Research Objectives
- 1.4 Market Research Methodology
- 1.5 Research Process and Data Source
- 1.6 Economic Indicators
- 1.7 Currency Considered
- 1.8 Market Estimation Caveats

2 EXECUTIVE SUMMARY

- 2.1 World Market Overview
 - 2.1.1 Global Nasopharyngeal Airway Annual Sales 2019-2030
- 2.1.2 World Current & Future Analysis for Nasopharyngeal Airway by Geographic Region, 2019, 2023 & 2030
- 2.1.3 World Current & Future Analysis for Nasopharyngeal Airway by Country/Region, 2019, 2023 & 2030
- 2.2 Nasopharyngeal Airway Segment by Type
 - 2.2.1 Adult
 - 2.2.2 Infant
- 2.3 Nasopharyngeal Airway Sales by Type
 - 2.3.1 Global Nasopharyngeal Airway Sales Market Share by Type (2019-2024)
 - 2.3.2 Global Nasopharyngeal Airway Revenue and Market Share by Type (2019-2024)
 - 2.3.3 Global Nasopharyngeal Airway Sale Price by Type (2019-2024)
- 2.4 Nasopharyngeal Airway Segment by Application
 - 2.4.1 Hospital
 - 2.4.2 EMS
 - 2.4.3 Other
- 2.5 Nasopharyngeal Airway Sales by Application
 - 2.5.1 Global Nasopharyngeal Airway Sale Market Share by Application (2019-2024)
- 2.5.2 Global Nasopharyngeal Airway Revenue and Market Share by Application (2019-2024)
 - 2.5.3 Global Nasopharyngeal Airway Sale Price by Application (2019-2024)

3 GLOBAL NASOPHARYNGEAL AIRWAY BY COMPANY



- 3.1 Global Nasopharyngeal Airway Breakdown Data by Company
 - 3.1.1 Global Nasopharyngeal Airway Annual Sales by Company (2019-2024)
 - 3.1.2 Global Nasopharyngeal Airway Sales Market Share by Company (2019-2024)
- 3.2 Global Nasopharyngeal Airway Annual Revenue by Company (2019-2024)
 - 3.2.1 Global Nasopharyngeal Airway Revenue by Company (2019-2024)
- 3.2.2 Global Nasopharyngeal Airway Revenue Market Share by Company (2019-2024)
- 3.3 Global Nasopharyngeal Airway Sale Price by Company
- 3.4 Key Manufacturers Nasopharyngeal Airway Producing Area Distribution, Sales Area, Product Type
 - 3.4.1 Key Manufacturers Nasopharyngeal Airway Product Location Distribution
 - 3.4.2 Players Nasopharyngeal Airway Products Offered
- 3.5 Market Concentration Rate Analysis
 - 3.5.1 Competition Landscape Analysis
 - 3.5.2 Concentration Ratio (CR3, CR5 and CR10) & (2019-2024)
- 3.6 New Products and Potential Entrants
- 3.7 Mergers & Acquisitions, Expansion

4 WORLD HISTORIC REVIEW FOR NASOPHARYNGEAL AIRWAY BY GEOGRAPHIC REGION

- 4.1 World Historic Nasopharyngeal Airway Market Size by Geographic Region (2019-2024)
 - 4.1.1 Global Nasopharyngeal Airway Annual Sales by Geographic Region (2019-2024)
- 4.1.2 Global Nasopharyngeal Airway Annual Revenue by Geographic Region (2019-2024)
- 4.2 World Historic Nasopharyngeal Airway Market Size by Country/Region (2019-2024)
- 4.2.1 Global Nasopharyngeal Airway Annual Sales by Country/Region (2019-2024)
- 4.2.2 Global Nasopharyngeal Airway Annual Revenue by Country/Region (2019-2024)
- 4.3 Americas Nasopharyngeal Airway Sales Growth
- 4.4 APAC Nasopharyngeal Airway Sales Growth
- 4.5 Europe Nasopharyngeal Airway Sales Growth
- 4.6 Middle East & Africa Nasopharyngeal Airway Sales Growth

5 AMERICAS

- 5.1 Americas Nasopharyngeal Airway Sales by Country
 - 5.1.1 Americas Nasopharyngeal Airway Sales by Country (2019-2024)
 - 5.1.2 Americas Nasopharyngeal Airway Revenue by Country (2019-2024)



- 5.2 Americas Nasopharyngeal Airway Sales by Type
- 5.3 Americas Nasopharyngeal Airway Sales by Application
- 5.4 United States
- 5.5 Canada
- 5.6 Mexico
- 5.7 Brazil

6 APAC

- 6.1 APAC Nasopharyngeal Airway Sales by Region
- 6.1.1 APAC Nasopharyngeal Airway Sales by Region (2019-2024)
- 6.1.2 APAC Nasopharyngeal Airway Revenue by Region (2019-2024)
- 6.2 APAC Nasopharyngeal Airway Sales by Type
- 6.3 APAC Nasopharyngeal Airway Sales by Application
- 6.4 China
- 6.5 Japan
- 6.6 South Korea
- 6.7 Southeast Asia
- 6.8 India
- 6.9 Australia
- 6.10 China Taiwan

7 EUROPE

- 7.1 Europe Nasopharyngeal Airway by Country
 - 7.1.1 Europe Nasopharyngeal Airway Sales by Country (2019-2024)
 - 7.1.2 Europe Nasopharyngeal Airway Revenue by Country (2019-2024)
- 7.2 Europe Nasopharyngeal Airway Sales by Type
- 7.3 Europe Nasopharyngeal Airway Sales by Application
- 7.4 Germany
- 7.5 France
- 7.6 UK
- 7.7 Italy
- 7.8 Russia

8 MIDDLE EAST & AFRICA

- 8.1 Middle East & Africa Nasopharyngeal Airway by Country
 - 8.1.1 Middle East & Africa Nasopharyngeal Airway Sales by Country (2019-2024)



- 8.1.2 Middle East & Africa Nasopharyngeal Airway Revenue by Country (2019-2024)
- 8.2 Middle East & Africa Nasopharyngeal Airway Sales by Type
- 8.3 Middle East & Africa Nasopharyngeal Airway Sales by Application
- 8.4 Egypt
- 8.5 South Africa
- 8.6 Israel
- 8.7 Turkey
- 8.8 GCC Countries

9 MARKET DRIVERS, CHALLENGES AND TRENDS

- 9.1 Market Drivers & Growth Opportunities
- 9.2 Market Challenges & Risks
- 9.3 Industry Trends

10 MANUFACTURING COST STRUCTURE ANALYSIS

- 10.1 Raw Material and Suppliers
- 10.2 Manufacturing Cost Structure Analysis of Nasopharyngeal Airway
- 10.3 Manufacturing Process Analysis of Nasopharyngeal Airway
- 10.4 Industry Chain Structure of Nasopharyngeal Airway

11 MARKETING, DISTRIBUTORS AND CUSTOMER

- 11.1 Sales Channel
 - 11.1.1 Direct Channels
 - 11.1.2 Indirect Channels
- 11.2 Nasopharyngeal Airway Distributors
- 11.3 Nasopharyngeal Airway Customer

12 WORLD FORECAST REVIEW FOR NASOPHARYNGEAL AIRWAY BY GEOGRAPHIC REGION

- 12.1 Global Nasopharyngeal Airway Market Size Forecast by Region
 - 12.1.1 Global Nasopharyngeal Airway Forecast by Region (2025-2030)
- 12.1.2 Global Nasopharyngeal Airway Annual Revenue Forecast by Region (2025-2030)
- 12.2 Americas Forecast by Country
- 12.3 APAC Forecast by Region



- 12.4 Europe Forecast by Country
- 12.5 Middle East & Africa Forecast by Country
- 12.6 Global Nasopharyngeal Airway Forecast by Type
- 12.7 Global Nasopharyngeal Airway Forecast by Application

13 KEY PLAYERS ANALYSIS

- 13.1 ANGIPLAST
 - 13.1.1 ANGIPLAST Company Information
 - 13.1.2 ANGIPLAST Nasopharyngeal Airway Product Portfolios and Specifications
- 13.1.3 ANGIPLAST Nasopharyngeal Airway Sales, Revenue, Price and Gross Margin (2019-2024)
 - 13.1.4 ANGIPLAST Main Business Overview
 - 13.1.5 ANGIPLAST Latest Developments
- 13.2 Well Lead Medical
 - 13.2.1 Well Lead Medical Company Information
- 13.2.2 Well Lead Medical Nasopharyngeal Airway Product Portfolios and
- Specifications
- 13.2.3 Well Lead Medical Nasopharyngeal Airway Sales, Revenue, Price and Gross Margin (2019-2024)
 - 13.2.4 Well Lead Medical Main Business Overview
 - 13.2.5 Well Lead Medical Latest Developments
- 13.3 Orcl
 - 13.3.1 Orcl Company Information
 - 13.3.2 Orcl Nasopharyngeal Airway Product Portfolios and Specifications
- 13.3.3 Orcl Nasopharyngeal Airway Sales, Revenue, Price and Gross Margin (2019-2024)
 - 13.3.4 Orcl Main Business Overview
 - 13.3.5 Orcl Latest Developments
- 13.4 HYZ Medical
 - 13.4.1 HYZ Medical Company Information
 - 13.4.2 HYZ Medical Nasopharyngeal Airway Product Portfolios and Specifications
- 13.4.3 HYZ Medical Nasopharyngeal Airway Sales, Revenue, Price and Gross Margin (2019-2024)
 - 13.4.4 HYZ Medical Main Business Overview
 - 13.4.5 HYZ Medical Latest Developments
- 13.5 Formed Medical Devices
 - 13.5.1 Formed Medical Devices Company Information
 - 13.5.2 Formed Medical Devices Nasopharyngeal Airway Product Portfolios and



Specifications

- 13.5.3 Formed Medical Devices Nasopharyngeal Airway Sales, Revenue, Price and Gross Margin (2019-2024)
 - 13.5.4 Formed Medical Devices Main Business Overview
 - 13.5.5 Formed Medical Devices Latest Developments
- 13.6 SUMI
 - 13.6.1 SUMI Company Information
 - 13.6.2 SUMI Nasopharyngeal Airway Product Portfolios and Specifications
- 13.6.3 SUMI Nasopharyngeal Airway Sales, Revenue, Price and Gross Margin (2019-2024)
 - 13.6.4 SUMI Main Business Overview
 - 13.6.5 SUMI Latest Developments
- 13.7 Teleflex
 - 13.7.1 Teleflex Company Information
 - 13.7.2 Teleflex Nasopharyngeal Airway Product Portfolios and Specifications
- 13.7.3 Teleflex Nasopharyngeal Airway Sales, Revenue, Price and Gross Margin (2019-2024)
 - 13.7.4 Teleflex Main Business Overview
 - 13.7.5 Teleflex Latest Developments
- 13.8 Pacific Hospital Supply
 - 13.8.1 Pacific Hospital Supply Company Information
- 13.8.2 Pacific Hospital Supply Nasopharyngeal Airway Product Portfolios and Specifications
- 13.8.3 Pacific Hospital Supply Nasopharyngeal Airway Sales, Revenue, Price and Gross Margin (2019-2024)
 - 13.8.4 Pacific Hospital Supply Main Business Overview
 - 13.8.5 Pacific Hospital Supply Latest Developments
- 13.9 Flexicare
 - 13.9.1 Flexicare Company Information
 - 13.9.2 Flexicare Nasopharyngeal Airway Product Portfolios and Specifications
- 13.9.3 Flexicare Nasopharyngeal Airway Sales, Revenue, Price and Gross Margin (2019-2024)
 - 13.9.4 Flexicare Main Business Overview
 - 13.9.5 Flexicare Latest Developments
- 13.10 Timesco Healthcare
 - 13.10.1 Timesco Healthcare Company Information
- 13.10.2 Timesco Healthcare Nasopharyngeal Airway Product Portfolios and Specifications
 - 13.10.3 Timesco Healthcare Nasopharyngeal Airway Sales, Revenue, Price and Gross



Margin (2019-2024)

- 13.10.4 Timesco Healthcare Main Business Overview
- 13.10.5 Timesco Healthcare Latest Developments
- 13.11 Marshall
 - 13.11.1 Marshall Company Information
 - 13.11.2 Marshall Nasopharyngeal Airway Product Portfolios and Specifications
- 13.11.3 Marshall Nasopharyngeal Airway Sales, Revenue, Price and Gross Margin (2019-2024)
 - 13.11.4 Marshall Main Business Overview
 - 13.11.5 Marshall Latest Developments
- 13.12 Medtronic
 - 13.12.1 Medtronic Company Information
 - 13.12.2 Medtronic Nasopharyngeal Airway Product Portfolios and Specifications
- 13.12.3 Medtronic Nasopharyngeal Airway Sales, Revenue, Price and Gross Margin (2019-2024)
 - 13.12.4 Medtronic Main Business Overview
 - 13.12.5 Medtronic Latest Developments
- 13.13 QuickMedical
 - 13.13.1 QuickMedical Company Information
 - 13.13.2 QuickMedical Nasopharyngeal Airway Product Portfolios and Specifications
- 13.13.3 QuickMedical Nasopharyngeal Airway Sales, Revenue, Price and Gross Margin (2019-2024)
 - 13.13.4 QuickMedical Main Business Overview
 - 13.13.5 QuickMedical Latest Developments

14 RESEARCH FINDINGS AND CONCLUSION



List Of Tables

LIST OF TABLES

- Table 1. Nasopharyngeal Airway Annual Sales CAGR by Geographic Region (2019, 2023 & 2030) & (\$ millions)
- Table 2. Nasopharyngeal Airway Annual Sales CAGR by Country/Region (2019, 2023 & 2030) & (\$ millions)
- Table 3. Major Players of Adult
- Table 4. Major Players of Infant
- Table 5. Global Nasopharyngeal Airway Sales by Type (2019-2024) & (K Units)
- Table 6. Global Nasopharyngeal Airway Sales Market Share by Type (2019-2024)
- Table 7. Global Nasopharyngeal Airway Revenue by Type (2019-2024) & (\$ million)
- Table 8. Global Nasopharyngeal Airway Revenue Market Share by Type (2019-2024)
- Table 9. Global Nasopharyngeal Airway Sale Price by Type (2019-2024) & (US\$/Unit)
- Table 10. Global Nasopharyngeal Airway Sales by Application (2019-2024) & (K Units)
- Table 11. Global Nasopharyngeal Airway Sales Market Share by Application (2019-2024)
- Table 12. Global Nasopharyngeal Airway Revenue by Application (2019-2024)
- Table 13. Global Nasopharyngeal Airway Revenue Market Share by Application (2019-2024)
- Table 14. Global Nasopharyngeal Airway Sale Price by Application (2019-2024) & (US\$/Unit)
- Table 15. Global Nasopharyngeal Airway Sales by Company (2019-2024) & (K Units)
- Table 16. Global Nasopharyngeal Airway Sales Market Share by Company (2019-2024)
- Table 17. Global Nasopharyngeal Airway Revenue by Company (2019-2024) (\$ Millions)
- Table 18. Global Nasopharyngeal Airway Revenue Market Share by Company (2019-2024)
- Table 19. Global Nasopharyngeal Airway Sale Price by Company (2019-2024) & (US\$/Unit)
- Table 20. Key Manufacturers Nasopharyngeal Airway Producing Area Distribution and Sales Area
- Table 21. Players Nasopharyngeal Airway Products Offered
- Table 22. Nasopharyngeal Airway Concentration Ratio (CR3, CR5 and CR10) & (2019-2024)
- Table 23. New Products and Potential Entrants
- Table 24. Mergers & Acquisitions, Expansion
- Table 25. Global Nasopharyngeal Airway Sales by Geographic Region (2019-2024) &



(K Units)

- Table 26. Global Nasopharyngeal Airway Sales Market Share Geographic Region (2019-2024)
- Table 27. Global Nasopharyngeal Airway Revenue by Geographic Region (2019-2024) & (\$ millions)
- Table 28. Global Nasopharyngeal Airway Revenue Market Share by Geographic Region (2019-2024)
- Table 29. Global Nasopharyngeal Airway Sales by Country/Region (2019-2024) & (K Units)
- Table 30. Global Nasopharyngeal Airway Sales Market Share by Country/Region (2019-2024)
- Table 31. Global Nasopharyngeal Airway Revenue by Country/Region (2019-2024) & (\$ millions)
- Table 32. Global Nasopharyngeal Airway Revenue Market Share by Country/Region (2019-2024)
- Table 33. Americas Nasopharyngeal Airway Sales by Country (2019-2024) & (K Units)
- Table 34. Americas Nasopharyngeal Airway Sales Market Share by Country (2019-2024)
- Table 35. Americas Nasopharyngeal Airway Revenue by Country (2019-2024) & (\$ Millions)
- Table 36. Americas Nasopharyngeal Airway Revenue Market Share by Country (2019-2024)
- Table 37. Americas Nasopharyngeal Airway Sales by Type (2019-2024) & (K Units)
- Table 38. Americas Nasopharyngeal Airway Sales by Application (2019-2024) & (K Units)
- Table 39. APAC Nasopharyngeal Airway Sales by Region (2019-2024) & (K Units)
- Table 40. APAC Nasopharyngeal Airway Sales Market Share by Region (2019-2024)
- Table 41. APAC Nasopharyngeal Airway Revenue by Region (2019-2024) & (\$ Millions)
- Table 42. APAC Nasopharyngeal Airway Revenue Market Share by Region (2019-2024)
- Table 43. APAC Nasopharyngeal Airway Sales by Type (2019-2024) & (K Units)
- Table 44. APAC Nasopharyngeal Airway Sales by Application (2019-2024) & (K Units)
- Table 45. Europe Nasopharyngeal Airway Sales by Country (2019-2024) & (K Units)
- Table 46. Europe Nasopharyngeal Airway Sales Market Share by Country (2019-2024)
- Table 47. Europe Nasopharyngeal Airway Revenue by Country (2019-2024) & (\$ Millions)
- Table 48. Europe Nasopharyngeal Airway Revenue Market Share by Country (2019-2024)
- Table 49. Europe Nasopharyngeal Airway Sales by Type (2019-2024) & (K Units)



- Table 50. Europe Nasopharyngeal Airway Sales by Application (2019-2024) & (K Units)
- Table 51. Middle East & Africa Nasopharyngeal Airway Sales by Country (2019-2024) & (K Units)
- Table 52. Middle East & Africa Nasopharyngeal Airway Sales Market Share by Country (2019-2024)
- Table 53. Middle East & Africa Nasopharyngeal Airway Revenue by Country (2019-2024) & (\$ Millions)
- Table 54. Middle East & Africa Nasopharyngeal Airway Revenue Market Share by Country (2019-2024)
- Table 55. Middle East & Africa Nasopharyngeal Airway Sales by Type (2019-2024) & (K Units)
- Table 56. Middle East & Africa Nasopharyngeal Airway Sales by Application (2019-2024) & (K Units)
- Table 57. Key Market Drivers & Growth Opportunities of Nasopharyngeal Airway
- Table 58. Key Market Challenges & Risks of Nasopharyngeal Airway
- Table 59. Key Industry Trends of Nasopharyngeal Airway
- Table 60. Nasopharyngeal Airway Raw Material
- Table 61. Key Suppliers of Raw Materials
- Table 62. Nasopharyngeal Airway Distributors List
- Table 63. Nasopharyngeal Airway Customer List
- Table 64. Global Nasopharyngeal Airway Sales Forecast by Region (2025-2030) & (K Units)
- Table 65. Global Nasopharyngeal Airway Revenue Forecast by Region (2025-2030) & (\$ millions)
- Table 66. Americas Nasopharyngeal Airway Sales Forecast by Country (2025-2030) & (K Units)
- Table 67. Americas Nasopharyngeal Airway Revenue Forecast by Country (2025-2030) & (\$ millions)
- Table 68. APAC Nasopharyngeal Airway Sales Forecast by Region (2025-2030) & (K Units)
- Table 69. APAC Nasopharyngeal Airway Revenue Forecast by Region (2025-2030) & (\$ millions)
- Table 70. Europe Nasopharyngeal Airway Sales Forecast by Country (2025-2030) & (K Units)
- Table 71. Europe Nasopharyngeal Airway Revenue Forecast by Country (2025-2030) & (\$ millions)
- Table 72. Middle East & Africa Nasopharyngeal Airway Sales Forecast by Country (2025-2030) & (K Units)
- Table 73. Middle East & Africa Nasopharyngeal Airway Revenue Forecast by Country



(2025-2030) & (\$ millions)

Table 74. Global Nasopharyngeal Airway Sales Forecast by Type (2025-2030) & (K Units)

Table 75. Global Nasopharyngeal Airway Revenue Forecast by Type (2025-2030) & (\$ Millions)

Table 76. Global Nasopharyngeal Airway Sales Forecast by Application (2025-2030) & (K Units)

Table 77. Global Nasopharyngeal Airway Revenue Forecast by Application (2025-2030) & (\$ Millions)

Table 78. ANGIPLAST Basic Information, Nasopharyngeal Airway Manufacturing Base, Sales Area and Its Competitors

Table 79. ANGIPLAST Nasopharyngeal Airway Product Portfolios and Specifications

Table 80. ANGIPLAST Nasopharyngeal Airway Sales (K Units), Revenue (\$ Million),

Price (US\$/Unit) and Gross Margin (2019-2024)

Table 81. ANGIPLAST Main Business

Table 82. ANGIPLAST Latest Developments

Table 83. Well Lead Medical Basic Information, Nasopharyngeal Airway Manufacturing Base, Sales Area and Its Competitors

Table 84. Well Lead Medical Nasopharyngeal Airway Product Portfolios and Specifications

Table 85. Well Lead Medical Nasopharyngeal Airway Sales (K Units), Revenue (\$ Million), Price (US\$/Unit) and Gross Margin (2019-2024)

Table 86. Well Lead Medical Main Business

Table 87. Well Lead Medical Latest Developments

Table 88. Orcl Basic Information, Nasopharyngeal Airway Manufacturing Base, Sales Area and Its Competitors

Table 89. Orcl Nasopharyngeal Airway Product Portfolios and Specifications

Table 90. Orcl Nasopharyngeal Airway Sales (K Units), Revenue (\$ Million), Price (US\$/Unit) and Gross Margin (2019-2024)

Table 91. Orcl Main Business

Table 92. Orcl Latest Developments

Table 93. HYZ Medical Basic Information, Nasopharyngeal Airway Manufacturing Base, Sales Area and Its Competitors

Table 94. HYZ Medical Nasopharyngeal Airway Product Portfolios and Specifications

Table 95. HYZ Medical Nasopharyngeal Airway Sales (K Units), Revenue (\$ Million),

Price (US\$/Unit) and Gross Margin (2019-2024)

Table 96. HYZ Medical Main Business

Table 97. HYZ Medical Latest Developments

Table 98. Formed Medical Devices Basic Information, Nasopharyngeal Airway



Manufacturing Base, Sales Area and Its Competitors

Table 99. Formed Medical Devices Nasopharyngeal Airway Product Portfolios and Specifications

Table 100. Formed Medical Devices Nasopharyngeal Airway Sales (K Units), Revenue (\$ Million), Price (US\$/Unit) and Gross Margin (2019-2024)

Table 101. Formed Medical Devices Main Business

Table 102. Formed Medical Devices Latest Developments

Table 103. SUMI Basic Information, Nasopharyngeal Airway Manufacturing Base, Sales Area and Its Competitors

Table 104. SUMI Nasopharyngeal Airway Product Portfolios and Specifications

Table 105. SUMI Nasopharyngeal Airway Sales (K Units), Revenue (\$ Million), Price (US\$/Unit) and Gross Margin (2019-2024)

Table 106. SUMI Main Business

Table 107. SUMI Latest Developments

Table 108. Teleflex Basic Information, Nasopharyngeal Airway Manufacturing Base,

Sales Area and Its Competitors

Table 109. Teleflex Nasopharyngeal Airway Product Portfolios and Specifications

Table 110. Teleflex Nasopharyngeal Airway Sales (K Units), Revenue (\$ Million), Price (US\$/Unit) and Gross Margin (2019-2024)

Table 111. Teleflex Main Business

Table 112. Teleflex Latest Developments

Table 113. Pacific Hospital Supply Basic Information, Nasopharyngeal Airway Manufacturing Base, Sales Area and Its Competitors

Table 114. Pacific Hospital Supply Nasopharyngeal Airway Product Portfolios and Specifications

Table 115. Pacific Hospital Supply Nasopharyngeal Airway Sales (K Units), Revenue (\$ Million), Price (US\$/Unit) and Gross Margin (2019-2024)

Table 116. Pacific Hospital Supply Main Business

Table 117. Pacific Hospital Supply Latest Developments

Table 118. Flexicare Basic Information, Nasopharyngeal Airway Manufacturing Base, Sales Area and Its Competitors

Table 119. Flexicare Nasopharyngeal Airway Product Portfolios and Specifications

Table 120. Flexicare Nasopharyngeal Airway Sales (K Units), Revenue (\$ Million), Price (US\$/Unit) and Gross Margin (2019-2024)

Table 121. Flexicare Main Business

Table 122. Flexicare Latest Developments

Table 123. Timesco Healthcare Basic Information, Nasopharyngeal Airway

Manufacturing Base, Sales Area and Its Competitors

Table 124. Timesco Healthcare Nasopharyngeal Airway Product Portfolios and



Specifications

Table 125. Timesco Healthcare Nasopharyngeal Airway Sales (K Units), Revenue (\$ Million), Price (US\$/Unit) and Gross Margin (2019-2024)

Table 126. Timesco Healthcare Main Business

Table 127. Timesco Healthcare Latest Developments

Table 128. Marshall Basic Information, Nasopharyngeal Airway Manufacturing Base,

Sales Area and Its Competitors

Table 129. Marshall Nasopharyngeal Airway Product Portfolios and Specifications

Table 130. Marshall Nasopharyngeal Airway Sales (K Units), Revenue (\$ Million), Price

(US\$/Unit) and Gross Margin (2019-2024)

Table 131. Marshall Main Business

Table 132. Marshall Latest Developments

Table 133. Medtronic Basic Information, Nasopharyngeal Airway Manufacturing Base,

Sales Area and Its Competitors

Table 134. Medtronic Nasopharyngeal Airway Product Portfolios and Specifications

Table 135. Medtronic Nasopharyngeal Airway Sales (K Units), Revenue (\$ Million),

Price (US\$/Unit) and Gross Margin (2019-2024)

Table 136. Medtronic Main Business

Table 137. Medtronic Latest Developments

Table 138. QuickMedical Basic Information, Nasopharyngeal Airway Manufacturing

Base, Sales Area and Its Competitors

Table 139. QuickMedical Nasopharyngeal Airway Product Portfolios and Specifications

Table 140. QuickMedical Nasopharyngeal Airway Sales (K Units), Revenue (\$ Million),

Price (US\$/Unit) and Gross Margin (2019-2024)

Table 141. QuickMedical Main Business

Table 142. QuickMedical Latest Developments



List Of Figures

LIST OF FIGURES

- Figure 1. Picture of Nasopharyngeal Airway
- Figure 2. Nasopharyngeal Airway Report Years Considered
- Figure 3. Research Objectives
- Figure 4. Research Methodology
- Figure 5. Research Process and Data Source
- Figure 6. Global Nasopharyngeal Airway Sales Growth Rate 2019-2030 (K Units)
- Figure 7. Global Nasopharyngeal Airway Revenue Growth Rate 2019-2030 (\$ Millions)
- Figure 8. Nasopharyngeal Airway Sales by Region (2019, 2023 & 2030) & (\$ Millions)
- Figure 9. Product Picture of Adult
- Figure 10. Product Picture of Infant
- Figure 11. Global Nasopharyngeal Airway Sales Market Share by Type in 2023
- Figure 12. Global Nasopharyngeal Airway Revenue Market Share by Type (2019-2024)
- Figure 13. Nasopharyngeal Airway Consumed in Hospital
- Figure 14. Global Nasopharyngeal Airway Market: Hospital (2019-2024) & (K Units)
- Figure 15. Nasopharyngeal Airway Consumed in EMS
- Figure 16. Global Nasopharyngeal Airway Market: EMS (2019-2024) & (K Units)
- Figure 17. Nasopharyngeal Airway Consumed in Other
- Figure 18. Global Nasopharyngeal Airway Market: Other (2019-2024) & (K Units)
- Figure 19. Global Nasopharyngeal Airway Sales Market Share by Application (2023)
- Figure 20. Global Nasopharyngeal Airway Revenue Market Share by Application in 2023
- Figure 21. Nasopharyngeal Airway Sales Market by Company in 2023 (K Units)
- Figure 22. Global Nasopharyngeal Airway Sales Market Share by Company in 2023
- Figure 23. Nasopharyngeal Airway Revenue Market by Company in 2023 (\$ Million)
- Figure 24. Global Nasopharyngeal Airway Revenue Market Share by Company in 2023
- Figure 25. Global Nasopharyngeal Airway Sales Market Share by Geographic Region (2019-2024)
- Figure 26. Global Nasopharyngeal Airway Revenue Market Share by Geographic Region in 2023
- Figure 27. Americas Nasopharyngeal Airway Sales 2019-2024 (K Units)
- Figure 28. Americas Nasopharyngeal Airway Revenue 2019-2024 (\$ Millions)
- Figure 29. APAC Nasopharyngeal Airway Sales 2019-2024 (K Units)
- Figure 30. APAC Nasopharyngeal Airway Revenue 2019-2024 (\$ Millions)
- Figure 31. Europe Nasopharyngeal Airway Sales 2019-2024 (K Units)
- Figure 32. Europe Nasopharyngeal Airway Revenue 2019-2024 (\$ Millions)



- Figure 33. Middle East & Africa Nasopharyngeal Airway Sales 2019-2024 (K Units)
- Figure 34. Middle East & Africa Nasopharyngeal Airway Revenue 2019-2024 (\$ Millions)
- Figure 35. Americas Nasopharyngeal Airway Sales Market Share by Country in 2023
- Figure 36. Americas Nasopharyngeal Airway Revenue Market Share by Country in 2023
- Figure 37. Americas Nasopharyngeal Airway Sales Market Share by Type (2019-2024)
- Figure 38. Americas Nasopharyngeal Airway Sales Market Share by Application (2019-2024)
- Figure 39. United States Nasopharyngeal Airway Revenue Growth 2019-2024 (\$ Millions)
- Figure 40. Canada Nasopharyngeal Airway Revenue Growth 2019-2024 (\$ Millions)
- Figure 41. Mexico Nasopharyngeal Airway Revenue Growth 2019-2024 (\$ Millions)
- Figure 42. Brazil Nasopharyngeal Airway Revenue Growth 2019-2024 (\$ Millions)
- Figure 43. APAC Nasopharyngeal Airway Sales Market Share by Region in 2023
- Figure 44. APAC Nasopharyngeal Airway Revenue Market Share by Regions in 2023
- Figure 45. APAC Nasopharyngeal Airway Sales Market Share by Type (2019-2024)
- Figure 46. APAC Nasopharyngeal Airway Sales Market Share by Application (2019-2024)
- Figure 47. China Nasopharyngeal Airway Revenue Growth 2019-2024 (\$ Millions)
- Figure 48. Japan Nasopharyngeal Airway Revenue Growth 2019-2024 (\$ Millions)
- Figure 49. South Korea Nasopharyngeal Airway Revenue Growth 2019-2024 (\$ Millions)
- Figure 50. Southeast Asia Nasopharyngeal Airway Revenue Growth 2019-2024 (\$ Millions)
- Figure 51. India Nasopharyngeal Airway Revenue Growth 2019-2024 (\$ Millions)
- Figure 52. Australia Nasopharyngeal Airway Revenue Growth 2019-2024 (\$ Millions)
- Figure 53. China Taiwan Nasopharyngeal Airway Revenue Growth 2019-2024 (\$ Millions)
- Figure 54. Europe Nasopharyngeal Airway Sales Market Share by Country in 2023
- Figure 55. Europe Nasopharyngeal Airway Revenue Market Share by Country in 2023
- Figure 56. Europe Nasopharyngeal Airway Sales Market Share by Type (2019-2024)
- Figure 57. Europe Nasopharyngeal Airway Sales Market Share by Application (2019-2024)
- Figure 58. Germany Nasopharyngeal Airway Revenue Growth 2019-2024 (\$ Millions)
- Figure 59. France Nasopharyngeal Airway Revenue Growth 2019-2024 (\$ Millions)
- Figure 60. UK Nasopharyngeal Airway Revenue Growth 2019-2024 (\$ Millions)
- Figure 61. Italy Nasopharyngeal Airway Revenue Growth 2019-2024 (\$ Millions)
- Figure 62. Russia Nasopharyngeal Airway Revenue Growth 2019-2024 (\$ Millions)



Figure 63. Middle East & Africa Nasopharyngeal Airway Sales Market Share by Country in 2023

Figure 64. Middle East & Africa Nasopharyngeal Airway Revenue Market Share by Country in 2023

Figure 65. Middle East & Africa Nasopharyngeal Airway Sales Market Share by Type (2019-2024)

Figure 66. Middle East & Africa Nasopharyngeal Airway Sales Market Share by Application (2019-2024)

Figure 67. Egypt Nasopharyngeal Airway Revenue Growth 2019-2024 (\$ Millions)

Figure 68. South Africa Nasopharyngeal Airway Revenue Growth 2019-2024 (\$ Millions)

Figure 69. Israel Nasopharyngeal Airway Revenue Growth 2019-2024 (\$ Millions)

Figure 70. Turkey Nasopharyngeal Airway Revenue Growth 2019-2024 (\$ Millions)

Figure 71. GCC Country Nasopharyngeal Airway Revenue Growth 2019-2024 (\$ Millions)

Figure 72. Manufacturing Cost Structure Analysis of Nasopharyngeal Airway in 2023

Figure 73. Manufacturing Process Analysis of Nasopharyngeal Airway

Figure 74. Industry Chain Structure of Nasopharyngeal Airway

Figure 75. Channels of Distribution

Figure 76. Global Nasopharyngeal Airway Sales Market Forecast by Region (2025-2030)

Figure 77. Global Nasopharyngeal Airway Revenue Market Share Forecast by Region (2025-2030)

Figure 78. Global Nasopharyngeal Airway Sales Market Share Forecast by Type (2025-2030)

Figure 79. Global Nasopharyngeal Airway Revenue Market Share Forecast by Type (2025-2030)

Figure 80. Global Nasopharyngeal Airway Sales Market Share Forecast by Application (2025-2030)

Figure 81. Global Nasopharyngeal Airway Revenue Market Share Forecast by Application (2025-2030)



I would like to order

Product name: Global Nasopharyngeal Airway Market Growth 2024-2030

Product link: https://marketpublishers.com/r/GE4B8992ED47EN.html

Price: US\$ 3,660.00 (Single User License / Electronic Delivery)

If you want to order Corporate License or Hard Copy, please, contact our Customer

Service:

info@marketpublishers.com

Payment

First name:

To pay by Credit Card (Visa, MasterCard, American Express, PayPal), please, click button on product page https://marketpublishers.com/r/GE4B8992ED47EN.html

To pay by Wire Transfer, please, fill in your contact details in the form below:

Last name:	
Email:	
Company:	
Address:	
City:	
Zip code:	
Country:	
Tel:	
Fax:	
Your message:	
	**All fields are required
	Custumer signature

Please, note that by ordering from marketpublishers.com you are agreeing to our Terms & Conditions at https://marketpublishers.com/docs/terms.html

To place an order via fax simply print this form, fill in the information below and fax the completed form to +44 20 7900 3970