

Global Nasal Rasp Market Growth 2023-2029

https://marketpublishers.com/r/G8F653B73BF5EN.html

Date: October 2023

Pages: 101

Price: US\$ 3,660.00 (Single User License)

ID: G8F653B73BF5EN

Abstracts

The report requires updating with new data and is sent in 48 hours after order is placed.

According to our LPI (LP Information) latest study, the global Nasal Rasp market size was valued at US\$ million in 2022. With growing demand in downstream market, the Nasal Rasp is forecast to a readjusted size of US\$ million by 2029 with a CAGR of % during review period.

The research report highlights the growth potential of the global Nasal Rasp market. Nasal Rasp are expected to show stable growth in the future market. However, product differentiation, reducing costs, and supply chain optimization remain crucial for the widespread adoption of Nasal Rasp. Market players need to invest in research and development, forge strategic partnerships, and align their offerings with evolving consumer preferences to capitalize on the immense opportunities presented by the Nasal Rasp market.

Nasal rasp is a surgical instrument used in rhinoplasty or nose surgery procedures to reshape or refine the nasal bones or septum. It typically consists of a long, slender handle with a roughened or textured surface and a small, file-like end. The nasal rasp is carefully guided along the nasal bones or septum to gently remove or reshape excess bone or cartilage. It allows the surgeon to achieve smoother contours and improve nasal alignment or aesthetics during the surgical procedure.

Key Features:

The report on Nasal Rasp market reflects various aspects and provide valuable insights into the industry.

Market Size and Growth: The research report provide an overview of the current size



and growth of the Nasal Rasp market. It may include historical data, market segmentation by Type (e.g., Fine Grit Nasal Rasp, Coarse Grit Nasal Rasp), and regional breakdowns.

Market Drivers and Challenges: The report can identify and analyse the factors driving the growth of the Nasal Rasp market, such as government regulations, environmental concerns, technological advancements, and changing consumer preferences. It can also highlight the challenges faced by the industry, including infrastructure limitations, range anxiety, and high upfront costs.

Competitive Landscape: The research report provides analysis of the competitive landscape within the Nasal Rasp market. It includes profiles of key players, their market share, strategies, and product offerings. The report can also highlight emerging players and their potential impact on the market.

Technological Developments: The research report can delve into the latest technological developments in the Nasal Rasp industry. This include advancements in Nasal Rasp technology, Nasal Rasp new entrants, Nasal Rasp new investment, and other innovations that are shaping the future of Nasal Rasp.

Downstream Procumbent Preference: The report can shed light on customer procumbent behaviour and adoption trends in the Nasal Rasp market. It includes factors influencing customer ' purchasing decisions, preferences for Nasal Rasp product.

Government Policies and Incentives: The research report analyse the impact of government policies and incentives on the Nasal Rasp market. This may include an assessment of regulatory frameworks, subsidies, tax incentives, and other measures aimed at promoting Nasal Rasp market. The report also evaluates the effectiveness of these policies in driving market growth.

Environmental Impact and Sustainability: The research report assess the environmental impact and sustainability aspects of the Nasal Rasp market.

Market Forecasts and Future Outlook: Based on the analysis conducted, the research report provide market forecasts and outlook for the Nasal Rasp industry. This includes projections of market size, growth rates, regional trends, and predictions on technological advancements and policy developments.

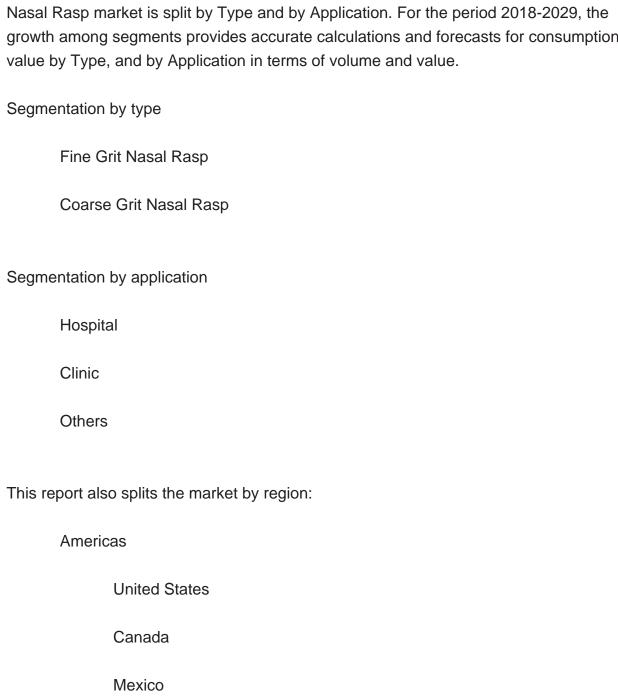
Recommendations and Opportunities: The report conclude with recommendations for



industry stakeholders, policymakers, and investors. It highlights potential opportunities for market players to capitalize on emerging trends, overcome challenges, and contribute to the growth and development of the Nasal Rasp market.

Market Segmentation:

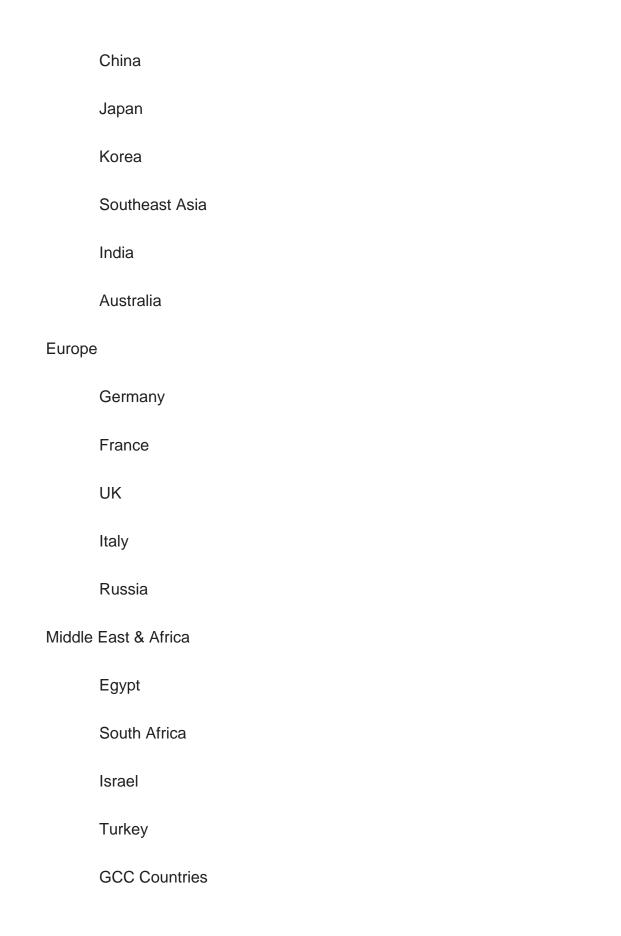
growth among segments provides accurate calculations and forecasts for consumption



APAC

Brazil

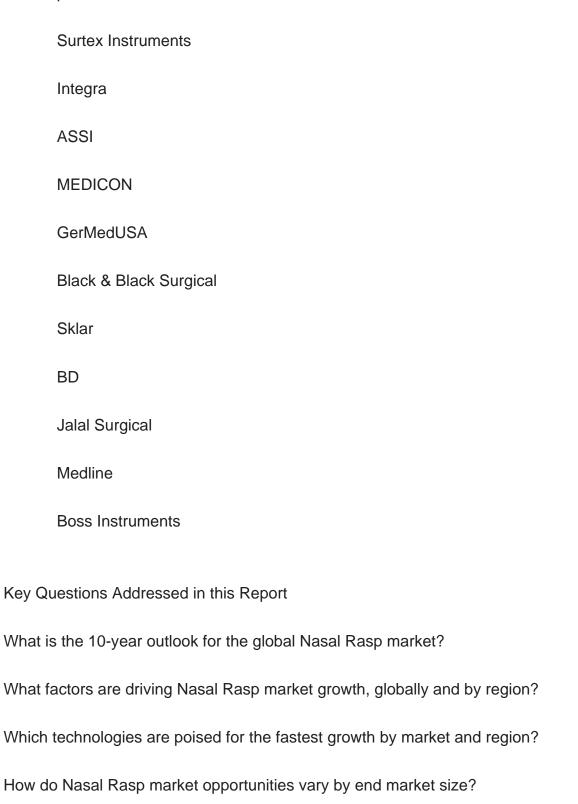




The below companies that are profiled have been selected based on inputs gathered



from primary experts and analyzing the company's coverage, product portfolio, its market penetration.



How does Nasal Rasp break out type, application?



Contents

1 SCOPE OF THE REPORT

- 1.1 Market Introduction
- 1.2 Years Considered
- 1.3 Research Objectives
- 1.4 Market Research Methodology
- 1.5 Research Process and Data Source
- 1.6 Economic Indicators
- 1.7 Currency Considered
- 1.8 Market Estimation Caveats

2 EXECUTIVE SUMMARY

- 2.1 World Market Overview
 - 2.1.1 Global Nasal Rasp Annual Sales 2018-2029
- 2.1.2 World Current & Future Analysis for Nasal Rasp by Geographic Region, 2018, 2022 & 2029
- 2.1.3 World Current & Future Analysis for Nasal Rasp by Country/Region, 2018, 2022 & 2029
- 2.2 Nasal Rasp Segment by Type
 - 2.2.1 Fine Grit Nasal Rasp
 - 2.2.2 Coarse Grit Nasal Rasp
- 2.3 Nasal Rasp Sales by Type
 - 2.3.1 Global Nasal Rasp Sales Market Share by Type (2018-2023)
 - 2.3.2 Global Nasal Rasp Revenue and Market Share by Type (2018-2023)
 - 2.3.3 Global Nasal Rasp Sale Price by Type (2018-2023)
- 2.4 Nasal Rasp Segment by Application
 - 2.4.1 Hospital
 - 2.4.2 Clinic
 - 2.4.3 Others
- 2.5 Nasal Rasp Sales by Application
 - 2.5.1 Global Nasal Rasp Sale Market Share by Application (2018-2023)
 - 2.5.2 Global Nasal Rasp Revenue and Market Share by Application (2018-2023)
 - 2.5.3 Global Nasal Rasp Sale Price by Application (2018-2023)

3 GLOBAL NASAL RASP BY COMPANY



- 3.1 Global Nasal Rasp Breakdown Data by Company
 - 3.1.1 Global Nasal Rasp Annual Sales by Company (2018-2023)
 - 3.1.2 Global Nasal Rasp Sales Market Share by Company (2018-2023)
- 3.2 Global Nasal Rasp Annual Revenue by Company (2018-2023)
 - 3.2.1 Global Nasal Rasp Revenue by Company (2018-2023)
 - 3.2.2 Global Nasal Rasp Revenue Market Share by Company (2018-2023)
- 3.3 Global Nasal Rasp Sale Price by Company
- 3.4 Key Manufacturers Nasal Rasp Producing Area Distribution, Sales Area, Product Type
- 3.4.1 Key Manufacturers Nasal Rasp Product Location Distribution
- 3.4.2 Players Nasal Rasp Products Offered
- 3.5 Market Concentration Rate Analysis
 - 3.5.1 Competition Landscape Analysis
 - 3.5.2 Concentration Ratio (CR3, CR5 and CR10) & (2018-2023)
- 3.6 New Products and Potential Entrants
- 3.7 Mergers & Acquisitions, Expansion

4 WORLD HISTORIC REVIEW FOR NASAL RASP BY GEOGRAPHIC REGION

- 4.1 World Historic Nasal Rasp Market Size by Geographic Region (2018-2023)
- 4.1.1 Global Nasal Rasp Annual Sales by Geographic Region (2018-2023)
- 4.1.2 Global Nasal Rasp Annual Revenue by Geographic Region (2018-2023)
- 4.2 World Historic Nasal Rasp Market Size by Country/Region (2018-2023)
 - 4.2.1 Global Nasal Rasp Annual Sales by Country/Region (2018-2023)
- 4.2.2 Global Nasal Rasp Annual Revenue by Country/Region (2018-2023)
- 4.3 Americas Nasal Rasp Sales Growth
- 4.4 APAC Nasal Rasp Sales Growth
- 4.5 Europe Nasal Rasp Sales Growth
- 4.6 Middle East & Africa Nasal Rasp Sales Growth

5 AMERICAS

- 5.1 Americas Nasal Rasp Sales by Country
 - 5.1.1 Americas Nasal Rasp Sales by Country (2018-2023)
 - 5.1.2 Americas Nasal Rasp Revenue by Country (2018-2023)
- 5.2 Americas Nasal Rasp Sales by Type
- 5.3 Americas Nasal Rasp Sales by Application
- 5.4 United States
- 5.5 Canada



- 5.6 Mexico
- 5.7 Brazil

6 APAC

- 6.1 APAC Nasal Rasp Sales by Region
 - 6.1.1 APAC Nasal Rasp Sales by Region (2018-2023)
- 6.1.2 APAC Nasal Rasp Revenue by Region (2018-2023)
- 6.2 APAC Nasal Rasp Sales by Type
- 6.3 APAC Nasal Rasp Sales by Application
- 6.4 China
- 6.5 Japan
- 6.6 South Korea
- 6.7 Southeast Asia
- 6.8 India
- 6.9 Australia
- 6.10 China Taiwan

7 EUROPE

- 7.1 Europe Nasal Rasp by Country
 - 7.1.1 Europe Nasal Rasp Sales by Country (2018-2023)
 - 7.1.2 Europe Nasal Rasp Revenue by Country (2018-2023)
- 7.2 Europe Nasal Rasp Sales by Type
- 7.3 Europe Nasal Rasp Sales by Application
- 7.4 Germany
- 7.5 France
- 7.6 UK
- 7.7 Italy
- 7.8 Russia

8 MIDDLE EAST & AFRICA

- 8.1 Middle East & Africa Nasal Rasp by Country
 - 8.1.1 Middle East & Africa Nasal Rasp Sales by Country (2018-2023)
 - 8.1.2 Middle East & Africa Nasal Rasp Revenue by Country (2018-2023)
- 8.2 Middle East & Africa Nasal Rasp Sales by Type
- 8.3 Middle East & Africa Nasal Rasp Sales by Application
- 8.4 Egypt



- 8.5 South Africa
- 8.6 Israel
- 8.7 Turkey
- 8.8 GCC Countries

9 MARKET DRIVERS, CHALLENGES AND TRENDS

- 9.1 Market Drivers & Growth Opportunities
- 9.2 Market Challenges & Risks
- 9.3 Industry Trends

10 MANUFACTURING COST STRUCTURE ANALYSIS

- 10.1 Raw Material and Suppliers
- 10.2 Manufacturing Cost Structure Analysis of Nasal Rasp
- 10.3 Manufacturing Process Analysis of Nasal Rasp
- 10.4 Industry Chain Structure of Nasal Rasp

11 MARKETING, DISTRIBUTORS AND CUSTOMER

- 11.1 Sales Channel
 - 11.1.1 Direct Channels
 - 11.1.2 Indirect Channels
- 11.2 Nasal Rasp Distributors
- 11.3 Nasal Rasp Customer

12 WORLD FORECAST REVIEW FOR NASAL RASP BY GEOGRAPHIC REGION

- 12.1 Global Nasal Rasp Market Size Forecast by Region
 - 12.1.1 Global Nasal Rasp Forecast by Region (2024-2029)
- 12.1.2 Global Nasal Rasp Annual Revenue Forecast by Region (2024-2029)
- 12.2 Americas Forecast by Country
- 12.3 APAC Forecast by Region
- 12.4 Europe Forecast by Country
- 12.5 Middle East & Africa Forecast by Country
- 12.6 Global Nasal Rasp Forecast by Type
- 12.7 Global Nasal Rasp Forecast by Application

13 KEY PLAYERS ANALYSIS



13.1 Surtex Instruments

- 13.1.1 Surtex Instruments Company Information
- 13.1.2 Surtex Instruments Nasal Rasp Product Portfolios and Specifications
- 13.1.3 Surtex Instruments Nasal Rasp Sales, Revenue, Price and Gross Margin (2018-2023)
 - 13.1.4 Surtex Instruments Main Business Overview
 - 13.1.5 Surtex Instruments Latest Developments
- 13.2 Integra
 - 13.2.1 Integra Company Information
 - 13.2.2 Integra Nasal Rasp Product Portfolios and Specifications
 - 13.2.3 Integra Nasal Rasp Sales, Revenue, Price and Gross Margin (2018-2023)
 - 13.2.4 Integra Main Business Overview
 - 13.2.5 Integra Latest Developments
- 13.3 ASSI
 - 13.3.1 ASSI Company Information
 - 13.3.2 ASSI Nasal Rasp Product Portfolios and Specifications
 - 13.3.3 ASSI Nasal Rasp Sales, Revenue, Price and Gross Margin (2018-2023)
 - 13.3.4 ASSI Main Business Overview
 - 13.3.5 ASSI Latest Developments
- 13.4 MEDICON
 - 13.4.1 MEDICON Company Information
 - 13.4.2 MEDICON Nasal Rasp Product Portfolios and Specifications
- 13.4.3 MEDICON Nasal Rasp Sales, Revenue, Price and Gross Margin (2018-2023)
- 13.4.4 MEDICON Main Business Overview
- 13.4.5 MEDICON Latest Developments
- 13.5 GerMedUSA
 - 13.5.1 GerMedUSA Company Information
 - 13.5.2 GerMedUSA Nasal Rasp Product Portfolios and Specifications
 - 13.5.3 GerMedUSA Nasal Rasp Sales, Revenue, Price and Gross Margin (2018-2023)
 - 13.5.4 GerMedUSA Main Business Overview
 - 13.5.5 GerMedUSA Latest Developments
- 13.6 Black & Black Surgical
 - 13.6.1 Black & Black Surgical Company Information
 - 13.6.2 Black & Black Surgical Nasal Rasp Product Portfolios and Specifications
- 13.6.3 Black & Black Surgical Nasal Rasp Sales, Revenue, Price and Gross Margin (2018-2023)
 - 13.6.4 Black & Black Surgical Main Business Overview
 - 13.6.5 Black & Black Surgical Latest Developments



- 13.7 Sklar
 - 13.7.1 Sklar Company Information
 - 13.7.2 Sklar Nasal Rasp Product Portfolios and Specifications
 - 13.7.3 Sklar Nasal Rasp Sales, Revenue, Price and Gross Margin (2018-2023)
 - 13.7.4 Sklar Main Business Overview
 - 13.7.5 Sklar Latest Developments
- 13.8 BD
- 13.8.1 BD Company Information
- 13.8.2 BD Nasal Rasp Product Portfolios and Specifications
- 13.8.3 BD Nasal Rasp Sales, Revenue, Price and Gross Margin (2018-2023)
- 13.8.4 BD Main Business Overview
- 13.8.5 BD Latest Developments
- 13.9 Jalal Surgical
 - 13.9.1 Jalal Surgical Company Information
 - 13.9.2 Jalal Surgical Nasal Rasp Product Portfolios and Specifications
- 13.9.3 Jalal Surgical Nasal Rasp Sales, Revenue, Price and Gross Margin (2018-2023)
 - 13.9.4 Jalal Surgical Main Business Overview
 - 13.9.5 Jalal Surgical Latest Developments
- 13.10 Medline
 - 13.10.1 Medline Company Information
 - 13.10.2 Medline Nasal Rasp Product Portfolios and Specifications
 - 13.10.3 Medline Nasal Rasp Sales, Revenue, Price and Gross Margin (2018-2023)
 - 13.10.4 Medline Main Business Overview
- 13.10.5 Medline Latest Developments
- 13.11 Boss Instruments
- 13.11.1 Boss Instruments Company Information
- 13.11.2 Boss Instruments Nasal Rasp Product Portfolios and Specifications
- 13.11.3 Boss Instruments Nasal Rasp Sales, Revenue, Price and Gross Margin (2018-2023)
 - 13.11.4 Boss Instruments Main Business Overview
 - 13.11.5 Boss Instruments Latest Developments

14 RESEARCH FINDINGS AND CONCLUSION



List Of Tables

LIST OF TABLES

- Table 1. Nasal Rasp Annual Sales CAGR by Geographic Region (2018, 2022 & 2029) & (\$ millions)
- Table 2. Nasal Rasp Annual Sales CAGR by Country/Region (2018, 2022 & 2029) & (\$ millions)
- Table 3. Major Players of Fine Grit Nasal Rasp
- Table 4. Major Players of Coarse Grit Nasal Rasp
- Table 5. Global Nasal Rasp Sales by Type (2018-2023) & (K Units)
- Table 6. Global Nasal Rasp Sales Market Share by Type (2018-2023)
- Table 7. Global Nasal Rasp Revenue by Type (2018-2023) & (\$ million)
- Table 8. Global Nasal Rasp Revenue Market Share by Type (2018-2023)
- Table 9. Global Nasal Rasp Sale Price by Type (2018-2023) & (US\$/Unit)
- Table 10. Global Nasal Rasp Sales by Application (2018-2023) & (K Units)
- Table 11. Global Nasal Rasp Sales Market Share by Application (2018-2023)
- Table 12. Global Nasal Rasp Revenue by Application (2018-2023)
- Table 13. Global Nasal Rasp Revenue Market Share by Application (2018-2023)
- Table 14. Global Nasal Rasp Sale Price by Application (2018-2023) & (US\$/Unit)
- Table 15. Global Nasal Rasp Sales by Company (2018-2023) & (K Units)
- Table 16. Global Nasal Rasp Sales Market Share by Company (2018-2023)
- Table 17. Global Nasal Rasp Revenue by Company (2018-2023) (\$ Millions)
- Table 18. Global Nasal Rasp Revenue Market Share by Company (2018-2023)
- Table 19. Global Nasal Rasp Sale Price by Company (2018-2023) & (US\$/Unit)
- Table 20. Key Manufacturers Nasal Rasp Producing Area Distribution and Sales Area
- Table 21. Players Nasal Rasp Products Offered
- Table 22. Nasal Rasp Concentration Ratio (CR3, CR5 and CR10) & (2018-2023)
- Table 23. New Products and Potential Entrants
- Table 24. Mergers & Acquisitions, Expansion
- Table 25. Global Nasal Rasp Sales by Geographic Region (2018-2023) & (K Units)
- Table 26. Global Nasal Rasp Sales Market Share Geographic Region (2018-2023)
- Table 27. Global Nasal Rasp Revenue by Geographic Region (2018-2023) & (\$ millions)
- Table 28. Global Nasal Rasp Revenue Market Share by Geographic Region (2018-2023)
- Table 29. Global Nasal Rasp Sales by Country/Region (2018-2023) & (K Units)
- Table 30. Global Nasal Rasp Sales Market Share by Country/Region (2018-2023)
- Table 31. Global Nasal Rasp Revenue by Country/Region (2018-2023) & (\$ millions)



- Table 32. Global Nasal Rasp Revenue Market Share by Country/Region (2018-2023)
- Table 33. Americas Nasal Rasp Sales by Country (2018-2023) & (K Units)
- Table 34. Americas Nasal Rasp Sales Market Share by Country (2018-2023)
- Table 35. Americas Nasal Rasp Revenue by Country (2018-2023) & (\$ Millions)
- Table 36. Americas Nasal Rasp Revenue Market Share by Country (2018-2023)
- Table 37. Americas Nasal Rasp Sales by Type (2018-2023) & (K Units)
- Table 38. Americas Nasal Rasp Sales by Application (2018-2023) & (K Units)
- Table 39. APAC Nasal Rasp Sales by Region (2018-2023) & (K Units)
- Table 40. APAC Nasal Rasp Sales Market Share by Region (2018-2023)
- Table 41. APAC Nasal Rasp Revenue by Region (2018-2023) & (\$ Millions)
- Table 42. APAC Nasal Rasp Revenue Market Share by Region (2018-2023)
- Table 43. APAC Nasal Rasp Sales by Type (2018-2023) & (K Units)
- Table 44. APAC Nasal Rasp Sales by Application (2018-2023) & (K Units)
- Table 45. Europe Nasal Rasp Sales by Country (2018-2023) & (K Units)
- Table 46. Europe Nasal Rasp Sales Market Share by Country (2018-2023)
- Table 47. Europe Nasal Rasp Revenue by Country (2018-2023) & (\$ Millions)
- Table 48. Europe Nasal Rasp Revenue Market Share by Country (2018-2023)
- Table 49. Europe Nasal Rasp Sales by Type (2018-2023) & (K Units)
- Table 50. Europe Nasal Rasp Sales by Application (2018-2023) & (K Units)
- Table 51. Middle East & Africa Nasal Rasp Sales by Country (2018-2023) & (K Units)
- Table 52. Middle East & Africa Nasal Rasp Sales Market Share by Country (2018-2023)
- Table 53. Middle East & Africa Nasal Rasp Revenue by Country (2018-2023) & (\$ Millions)
- Table 54. Middle East & Africa Nasal Rasp Revenue Market Share by Country (2018-2023)
- Table 55. Middle East & Africa Nasal Rasp Sales by Type (2018-2023) & (K Units)
- Table 56. Middle East & Africa Nasal Rasp Sales by Application (2018-2023) & (K Units)
- Table 57. Key Market Drivers & Growth Opportunities of Nasal Rasp
- Table 58. Key Market Challenges & Risks of Nasal Rasp
- Table 59. Key Industry Trends of Nasal Rasp
- Table 60. Nasal Rasp Raw Material
- Table 61. Key Suppliers of Raw Materials
- Table 62. Nasal Rasp Distributors List
- Table 63. Nasal Rasp Customer List
- Table 64. Global Nasal Rasp Sales Forecast by Region (2024-2029) & (K Units)
- Table 65. Global Nasal Rasp Revenue Forecast by Region (2024-2029) & (\$ millions)
- Table 66. Americas Nasal Rasp Sales Forecast by Country (2024-2029) & (K Units)
- Table 67. Americas Nasal Rasp Revenue Forecast by Country (2024-2029) & (\$



millions)

- Table 68. APAC Nasal Rasp Sales Forecast by Region (2024-2029) & (K Units)
- Table 69. APAC Nasal Rasp Revenue Forecast by Region (2024-2029) & (\$ millions)
- Table 70. Europe Nasal Rasp Sales Forecast by Country (2024-2029) & (K Units)
- Table 71. Europe Nasal Rasp Revenue Forecast by Country (2024-2029) & (\$ millions)
- Table 72. Middle East & Africa Nasal Rasp Sales Forecast by Country (2024-2029) & (K Units)
- Table 73. Middle East & Africa Nasal Rasp Revenue Forecast by Country (2024-2029) & (\$ millions)
- Table 74. Global Nasal Rasp Sales Forecast by Type (2024-2029) & (K Units)
- Table 75. Global Nasal Rasp Revenue Forecast by Type (2024-2029) & (\$ Millions)
- Table 76. Global Nasal Rasp Sales Forecast by Application (2024-2029) & (K Units)
- Table 77. Global Nasal Rasp Revenue Forecast by Application (2024-2029) & (\$ Millions)
- Table 78. Surtex Instruments Basic Information, Nasal Rasp Manufacturing Base, Sales Area and Its Competitors
- Table 79. Surtex Instruments Nasal Rasp Product Portfolios and Specifications
- Table 80. Surtex Instruments Nasal Rasp Sales (K Units), Revenue (\$ Million), Price (US\$/Unit) and Gross Margin (2018-2023)
- Table 81. Surtex Instruments Main Business
- Table 82. Surtex Instruments Latest Developments
- Table 83. Integra Basic Information, Nasal Rasp Manufacturing Base, Sales Area and Its Competitors
- Table 84. Integra Nasal Rasp Product Portfolios and Specifications
- Table 85. Integra Nasal Rasp Sales (K Units), Revenue (\$ Million), Price (US\$/Unit) and Gross Margin (2018-2023)
- Table 86. Integra Main Business
- Table 87. Integra Latest Developments
- Table 88. ASSI Basic Information, Nasal Rasp Manufacturing Base, Sales Area and Its Competitors
- Table 89. ASSI Nasal Rasp Product Portfolios and Specifications
- Table 90. ASSI Nasal Rasp Sales (K Units), Revenue (\$ Million), Price (US\$/Unit) and Gross Margin (2018-2023)
- Table 91. ASSI Main Business
- Table 92. ASSI Latest Developments
- Table 93. MEDICON Basic Information, Nasal Rasp Manufacturing Base, Sales Area and Its Competitors
- Table 94. MEDICON Nasal Rasp Product Portfolios and Specifications
- Table 95. MEDICON Nasal Rasp Sales (K Units), Revenue (\$ Million), Price (US\$/Unit)



and Gross Margin (2018-2023)

Table 96. MEDICON Main Business

Table 97. MEDICON Latest Developments

Table 98. GerMedUSA Basic Information, Nasal Rasp Manufacturing Base, Sales Area and Its Competitors

Table 99. GerMedUSA Nasal Rasp Product Portfolios and Specifications

Table 100. GerMedUSA Nasal Rasp Sales (K Units), Revenue (\$ Million), Price

(US\$/Unit) and Gross Margin (2018-2023)

Table 101. GerMedUSA Main Business

Table 102. GerMedUSA Latest Developments

Table 103. Black & Black Surgical Basic Information, Nasal Rasp Manufacturing Base,

Sales Area and Its Competitors

Table 104. Black & Black Surgical Nasal Rasp Product Portfolios and Specifications

Table 105. Black & Black Surgical Nasal Rasp Sales (K Units), Revenue (\$ Million),

Price (US\$/Unit) and Gross Margin (2018-2023)

Table 106. Black & Black Surgical Main Business

Table 107. Black & Black Surgical Latest Developments

Table 108. Sklar Basic Information, Nasal Rasp Manufacturing Base, Sales Area and Its Competitors

Table 109. Sklar Nasal Rasp Product Portfolios and Specifications

Table 110. Sklar Nasal Rasp Sales (K Units), Revenue (\$ Million), Price (US\$/Unit) and Gross Margin (2018-2023)

Table 111. Sklar Main Business

Table 112. Sklar Latest Developments

Table 113. BD Basic Information, Nasal Rasp Manufacturing Base, Sales Area and Its Competitors

Table 114. BD Nasal Rasp Product Portfolios and Specifications

Table 115. BD Nasal Rasp Sales (K Units), Revenue (\$ Million), Price (US\$/Unit) and Gross Margin (2018-2023)

Table 116. BD Main Business

Table 117. BD Latest Developments

Table 118. Jalal Surgical Basic Information, Nasal Rasp Manufacturing Base, Sales Area and Its Competitors

Table 119. Jalal Surgical Nasal Rasp Product Portfolios and Specifications

Table 120. Jalal Surgical Nasal Rasp Sales (K Units), Revenue (\$ Million), Price

(US\$/Unit) and Gross Margin (2018-2023)

Table 121. Jalal Surgical Main Business

Table 122. Jalal Surgical Latest Developments

Table 123. Medline Basic Information, Nasal Rasp Manufacturing Base, Sales Area and



Its Competitors

Table 124. Medline Nasal Rasp Product Portfolios and Specifications

Table 125. Medline Nasal Rasp Sales (K Units), Revenue (\$ Million), Price (US\$/Unit) and Gross Margin (2018-2023)

Table 126. Medline Main Business

Table 127. Medline Latest Developments

Table 128. Boss Instruments Basic Information, Nasal Rasp Manufacturing Base, Sales Area and Its Competitors

Table 129. Boss Instruments Nasal Rasp Product Portfolios and Specifications

Table 130. Boss Instruments Nasal Rasp Sales (K Units), Revenue (\$ Million), Price

(US\$/Unit) and Gross Margin (2018-2023)

Table 131. Boss Instruments Main Business

Table 132. Boss Instruments Latest Developments



List Of Figures

LIST OF FIGURES

- Figure 1. Picture of Nasal Rasp
- Figure 2. Nasal Rasp Report Years Considered
- Figure 3. Research Objectives
- Figure 4. Research Methodology
- Figure 5. Research Process and Data Source
- Figure 6. Global Nasal Rasp Sales Growth Rate 2018-2029 (K Units)
- Figure 7. Global Nasal Rasp Revenue Growth Rate 2018-2029 (\$ Millions)
- Figure 8. Nasal Rasp Sales by Region (2018, 2022 & 2029) & (\$ Millions)
- Figure 9. Product Picture of Fine Grit Nasal Rasp
- Figure 10. Product Picture of Coarse Grit Nasal Rasp
- Figure 11. Global Nasal Rasp Sales Market Share by Type in 2022
- Figure 12. Global Nasal Rasp Revenue Market Share by Type (2018-2023)
- Figure 13. Nasal Rasp Consumed in Hospital
- Figure 14. Global Nasal Rasp Market: Hospital (2018-2023) & (K Units)
- Figure 15. Nasal Rasp Consumed in Clinic
- Figure 16. Global Nasal Rasp Market: Clinic (2018-2023) & (K Units)
- Figure 17. Nasal Rasp Consumed in Others
- Figure 18. Global Nasal Rasp Market: Others (2018-2023) & (K Units)
- Figure 19. Global Nasal Rasp Sales Market Share by Application (2022)
- Figure 20. Global Nasal Rasp Revenue Market Share by Application in 2022
- Figure 21. Nasal Rasp Sales Market by Company in 2022 (K Units)
- Figure 22. Global Nasal Rasp Sales Market Share by Company in 2022
- Figure 23. Nasal Rasp Revenue Market by Company in 2022 (\$ Million)
- Figure 24. Global Nasal Rasp Revenue Market Share by Company in 2022
- Figure 25. Global Nasal Rasp Sales Market Share by Geographic Region (2018-2023)
- Figure 26. Global Nasal Rasp Revenue Market Share by Geographic Region in 2022
- Figure 27. Americas Nasal Rasp Sales 2018-2023 (K Units)
- Figure 28. Americas Nasal Rasp Revenue 2018-2023 (\$ Millions)
- Figure 29. APAC Nasal Rasp Sales 2018-2023 (K Units)
- Figure 30. APAC Nasal Rasp Revenue 2018-2023 (\$ Millions)
- Figure 31. Europe Nasal Rasp Sales 2018-2023 (K Units)
- Figure 32. Europe Nasal Rasp Revenue 2018-2023 (\$ Millions)
- Figure 33. Middle East & Africa Nasal Rasp Sales 2018-2023 (K Units)
- Figure 34. Middle East & Africa Nasal Rasp Revenue 2018-2023 (\$ Millions)
- Figure 35. Americas Nasal Rasp Sales Market Share by Country in 2022



- Figure 36. Americas Nasal Rasp Revenue Market Share by Country in 2022
- Figure 37. Americas Nasal Rasp Sales Market Share by Type (2018-2023)
- Figure 38. Americas Nasal Rasp Sales Market Share by Application (2018-2023)
- Figure 39. United States Nasal Rasp Revenue Growth 2018-2023 (\$ Millions)
- Figure 40. Canada Nasal Rasp Revenue Growth 2018-2023 (\$ Millions)
- Figure 41. Mexico Nasal Rasp Revenue Growth 2018-2023 (\$ Millions)
- Figure 42. Brazil Nasal Rasp Revenue Growth 2018-2023 (\$ Millions)
- Figure 43. APAC Nasal Rasp Sales Market Share by Region in 2022
- Figure 44. APAC Nasal Rasp Revenue Market Share by Regions in 2022
- Figure 45. APAC Nasal Rasp Sales Market Share by Type (2018-2023)
- Figure 46. APAC Nasal Rasp Sales Market Share by Application (2018-2023)
- Figure 47. China Nasal Rasp Revenue Growth 2018-2023 (\$ Millions)
- Figure 48. Japan Nasal Rasp Revenue Growth 2018-2023 (\$ Millions)
- Figure 49. South Korea Nasal Rasp Revenue Growth 2018-2023 (\$ Millions)
- Figure 50. Southeast Asia Nasal Rasp Revenue Growth 2018-2023 (\$ Millions)
- Figure 51. India Nasal Rasp Revenue Growth 2018-2023 (\$ Millions)
- Figure 52. Australia Nasal Rasp Revenue Growth 2018-2023 (\$ Millions)
- Figure 53. China Taiwan Nasal Rasp Revenue Growth 2018-2023 (\$ Millions)
- Figure 54. Europe Nasal Rasp Sales Market Share by Country in 2022
- Figure 55. Europe Nasal Rasp Revenue Market Share by Country in 2022
- Figure 56. Europe Nasal Rasp Sales Market Share by Type (2018-2023)
- Figure 57. Europe Nasal Rasp Sales Market Share by Application (2018-2023)
- Figure 58. Germany Nasal Rasp Revenue Growth 2018-2023 (\$ Millions)
- Figure 59. France Nasal Rasp Revenue Growth 2018-2023 (\$ Millions)
- Figure 60. UK Nasal Rasp Revenue Growth 2018-2023 (\$ Millions)
- Figure 61. Italy Nasal Rasp Revenue Growth 2018-2023 (\$ Millions)
- Figure 62. Russia Nasal Rasp Revenue Growth 2018-2023 (\$ Millions)
- Figure 63. Middle East & Africa Nasal Rasp Sales Market Share by Country in 2022
- Figure 64. Middle East & Africa Nasal Rasp Revenue Market Share by Country in 2022
- Figure 65. Middle East & Africa Nasal Rasp Sales Market Share by Type (2018-2023)
- Figure 66. Middle East & Africa Nasal Rasp Sales Market Share by Application (2018-2023)
- Figure 67. Egypt Nasal Rasp Revenue Growth 2018-2023 (\$ Millions)
- Figure 68. South Africa Nasal Rasp Revenue Growth 2018-2023 (\$ Millions)
- Figure 69. Israel Nasal Rasp Revenue Growth 2018-2023 (\$ Millions)
- Figure 70. Turkey Nasal Rasp Revenue Growth 2018-2023 (\$ Millions)
- Figure 71. GCC Country Nasal Rasp Revenue Growth 2018-2023 (\$ Millions)
- Figure 72. Manufacturing Cost Structure Analysis of Nasal Rasp in 2022
- Figure 73. Manufacturing Process Analysis of Nasal Rasp



- Figure 74. Industry Chain Structure of Nasal Rasp
- Figure 75. Channels of Distribution
- Figure 76. Global Nasal Rasp Sales Market Forecast by Region (2024-2029)
- Figure 77. Global Nasal Rasp Revenue Market Share Forecast by Region (2024-2029)
- Figure 78. Global Nasal Rasp Sales Market Share Forecast by Type (2024-2029)
- Figure 79. Global Nasal Rasp Revenue Market Share Forecast by Type (2024-2029)
- Figure 80. Global Nasal Rasp Sales Market Share Forecast by Application (2024-2029)
- Figure 81. Global Nasal Rasp Revenue Market Share Forecast by Application (2024-2029)



I would like to order

Product name: Global Nasal Rasp Market Growth 2023-2029

Product link: https://marketpublishers.com/r/G8F653B73BF5EN.html

Price: US\$ 3,660.00 (Single User License / Electronic Delivery)

If you want to order Corporate License or Hard Copy, please, contact our Customer

Service:

info@marketpublishers.com

Payment

To pay by Credit Card (Visa, MasterCard, American Express, PayPal), please, click button on product page https://marketpublishers.com/r/G8F653B73BF5EN.html

To pay by Wire Transfer, please, fill in your contact details in the form below:

First name:		
Last name:		
Email:		
Company:		
Address:		
City:		
Zip code:		
Country:		
Tel:		
Fax:		
Your message:		
	**All fields are required	
	Custumer signature	

Please, note that by ordering from marketpublishers.com you are agreeing to our Terms & Conditions at https://marketpublishers.com/docs/terms.html

To place an order via fax simply print this form, fill in the information below and fax the completed form to +44 20 7900 3970