

# Global Multifunction Datalogger Market Growth 2023-2029

https://marketpublishers.com/r/G0FBD0366B85EN.html

Date: July 2023

Pages: 96

Price: US\$ 3,660.00 (Single User License)

ID: G0FBD0366B85EN

#### **Abstracts**

The report requires updating with new data and is sent in 48 hours after order is placed.

According to our (LP Info Research) latest study, the global Multifunction Datalogger market size was valued at US\$ million in 2022. With growing demand in downstream market and recovery from influence of COVID-19 and the Russia-Ukraine War, the Multifunction Datalogger is forecast to a readjusted size of US\$ million by 2029 with a CAGR of % during review period.

The research report highlights the growth potential of the global Multifunction Datalogger market. With recovery from influence of COVID-19 and the Russia-Ukraine War, Multifunction Datalogger are expected to show stable growth in the future market. However, product differentiation, reducing costs, and supply chain optimization remain crucial for the widespread adoption of Multifunction Datalogger. Market players need to invest in research and development, forge strategic partnerships, and align their offerings with evolving consumer preferences to capitalize on the immense opportunities presented by the Multifunction Datalogger market.

#### Key Features:

The report on Multifunction Datalogger market reflects various aspects and provide valuable insights into the industry.

Market Size and Growth: The research report provide an overview of the current size and growth of the Multifunction Datalogger market. It may include historical data, market segmentation by Type (e.g., Eight Channels, Ten Channels), and regional breakdowns.



Market Drivers and Challenges: The report can identify and analyse the factors driving the growth of the Multifunction Datalogger market, such as government regulations, environmental concerns, technological advancements, and changing consumer preferences. It can also highlight the challenges faced by the industry, including infrastructure limitations, range anxiety, and high upfront costs.

Competitive Landscape: The research report provides analysis of the competitive landscape within the Multifunction Datalogger market. It includes profiles of key players, their market share, strategies, and product offerings. The report can also highlight emerging players and their potential impact on the market.

Technological Developments: The research report can delve into the latest technological developments in the Multifunction Datalogger industry. This include advancements in Multifunction Datalogger technology, Multifunction Datalogger new entrants, Multifunction Datalogger new investment, and other innovations that are shaping the future of Multifunction Datalogger.

Downstream Procumbent Preference: The report can shed light on customer procumbent behaviour and adoption trends in the Multifunction Datalogger market. It includes factors influencing customer ' purchasing decisions, preferences for Multifunction Datalogger product.

Government Policies and Incentives: The research report analyse the impact of government policies and incentives on the Multifunction Datalogger market. This may include an assessment of regulatory frameworks, subsidies, tax incentives, and other measures aimed at promoting Multifunction Datalogger market. The report also evaluates the effectiveness of these policies in driving market growth.

Environmental Impact and Sustainability: The research report assess the environmental impact and sustainability aspects of the Multifunction Datalogger market.

Market Forecasts and Future Outlook: Based on the analysis conducted, the research report provide market forecasts and outlook for the Multifunction Datalogger industry. This includes projections of market size, growth rates, regional trends, and predictions on technological advancements and policy developments.

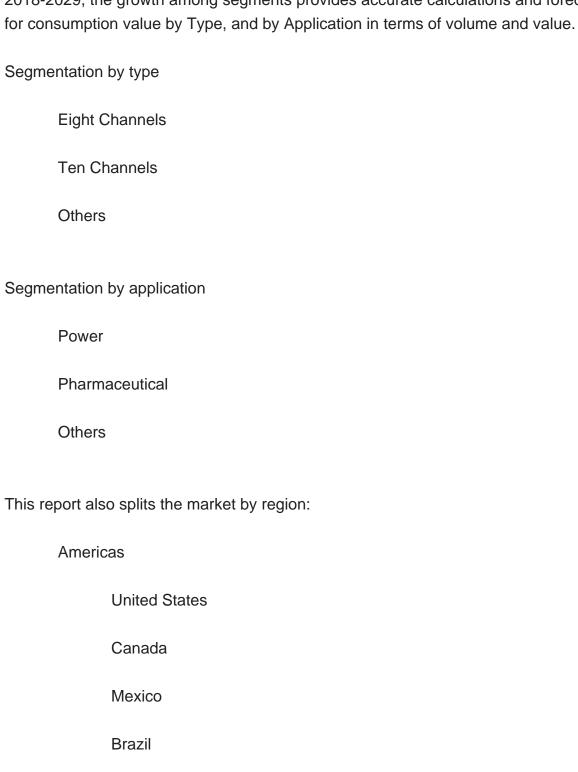
Recommendations and Opportunities: The report conclude with recommendations for industry stakeholders, policymakers, and investors. It highlights potential opportunities for market players to capitalize on emerging trends, overcome challenges, and



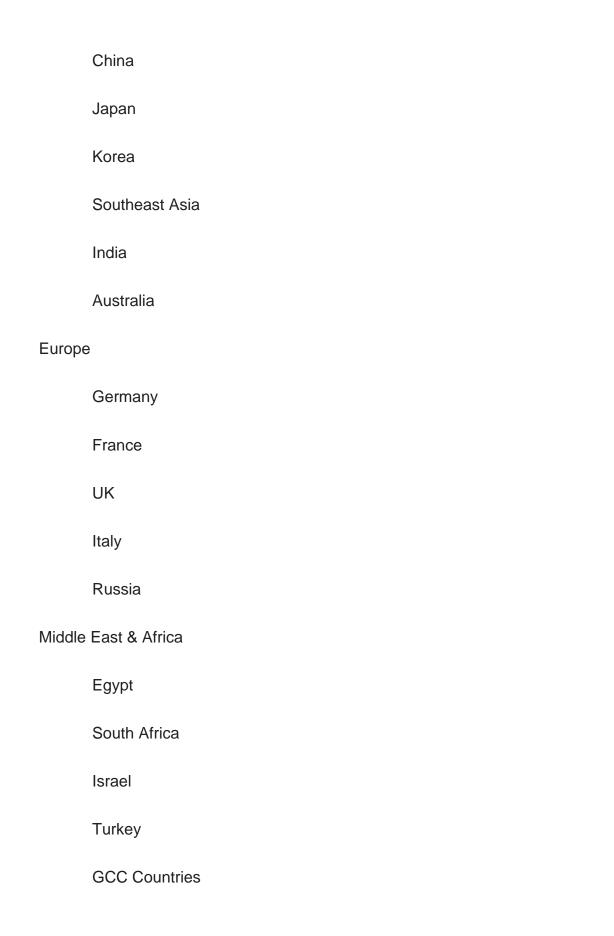
contribute to the growth and development of the Multifunction Datalogger market.

Market Segmentation:

Multifunction Datalogger market is split by Type and by Application. For the period 2018-2029, the growth among segments provides accurate calculations and forecasts for consumption value by Type, and by Application in terms of volume and value.



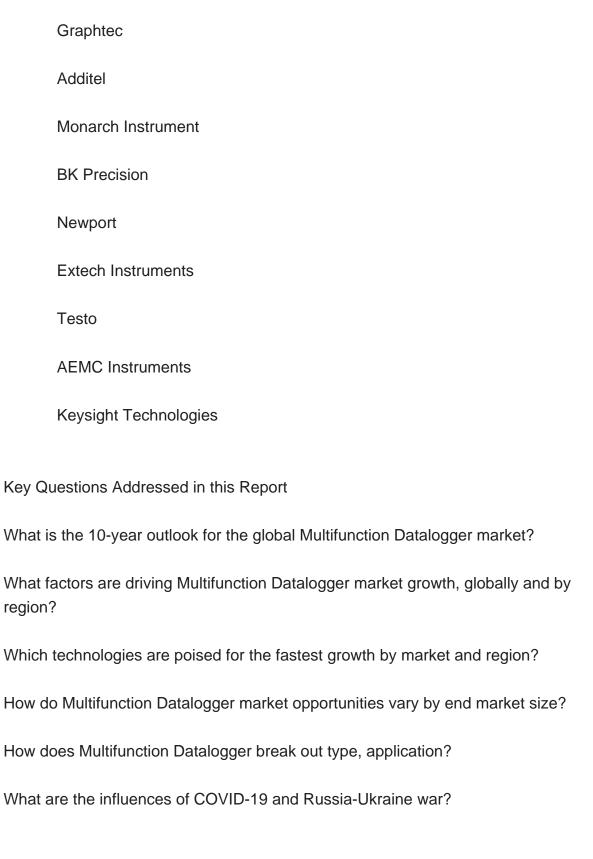




The below companies that are profiled have been selected based on inputs gathered



from primary experts and analyzing the company's coverage, product portfolio, its market penetration.





#### **Contents**

#### 1 SCOPE OF THE REPORT

- 1.1 Market Introduction
- 1.2 Years Considered
- 1.3 Research Objectives
- 1.4 Market Research Methodology
- 1.5 Research Process and Data Source
- 1.6 Economic Indicators
- 1.7 Currency Considered
- 1.8 Market Estimation Caveats

#### **2 EXECUTIVE SUMMARY**

- 2.1 World Market Overview
  - 2.1.1 Global Multifunction Datalogger Annual Sales 2018-2029
- 2.1.2 World Current & Future Analysis for Multifunction Datalogger by Geographic Region, 2018, 2022 & 2029
- 2.1.3 World Current & Future Analysis for Multifunction Datalogger by Country/Region, 2018, 2022 & 2029
- 2.2 Multifunction Datalogger Segment by Type
  - 2.2.1 Eight Channels
  - 2.2.2 Ten Channels
  - 2.2.3 Others
- 2.3 Multifunction Datalogger Sales by Type
  - 2.3.1 Global Multifunction Datalogger Sales Market Share by Type (2018-2023)
- 2.3.2 Global Multifunction Datalogger Revenue and Market Share by Type (2018-2023)
  - 2.3.3 Global Multifunction Datalogger Sale Price by Type (2018-2023)
- 2.4 Multifunction Datalogger Segment by Application
  - 2.4.1 Power
  - 2.4.2 Pharmaceutical
  - 2.4.3 Others
- 2.5 Multifunction Datalogger Sales by Application
  - 2.5.1 Global Multifunction Datalogger Sale Market Share by Application (2018-2023)
- 2.5.2 Global Multifunction Datalogger Revenue and Market Share by Application (2018-2023)
  - 2.5.3 Global Multifunction Datalogger Sale Price by Application (2018-2023)



#### **3 GLOBAL MULTIFUNCTION DATALOGGER BY COMPANY**

- 3.1 Global Multifunction Datalogger Breakdown Data by Company
  - 3.1.1 Global Multifunction Datalogger Annual Sales by Company (2018-2023)
  - 3.1.2 Global Multifunction Datalogger Sales Market Share by Company (2018-2023)
- 3.2 Global Multifunction Datalogger Annual Revenue by Company (2018-2023)
  - 3.2.1 Global Multifunction Datalogger Revenue by Company (2018-2023)
- 3.2.2 Global Multifunction Datalogger Revenue Market Share by Company (2018-2023)
- 3.3 Global Multifunction Datalogger Sale Price by Company
- 3.4 Key Manufacturers Multifunction Datalogger Producing Area Distribution, Sales Area, Product Type
  - 3.4.1 Key Manufacturers Multifunction Datalogger Product Location Distribution
  - 3.4.2 Players Multifunction Datalogger Products Offered
- 3.5 Market Concentration Rate Analysis
  - 3.5.1 Competition Landscape Analysis
  - 3.5.2 Concentration Ratio (CR3, CR5 and CR10) & (2018-2023)
- 3.6 New Products and Potential Entrants
- 3.7 Mergers & Acquisitions, Expansion

# 4 WORLD HISTORIC REVIEW FOR MULTIFUNCTION DATALOGGER BY GEOGRAPHIC REGION

- 4.1 World Historic Multifunction Datalogger Market Size by Geographic Region (2018-2023)
- 4.1.1 Global Multifunction Datalogger Annual Sales by Geographic Region (2018-2023)
- 4.1.2 Global Multifunction Datalogger Annual Revenue by Geographic Region (2018-2023)
- 4.2 World Historic Multifunction Datalogger Market Size by Country/Region (2018-2023)
- 4.2.1 Global Multifunction Datalogger Annual Sales by Country/Region (2018-2023)
- 4.2.2 Global Multifunction Datalogger Annual Revenue by Country/Region (2018-2023)
- 4.3 Americas Multifunction Datalogger Sales Growth
- 4.4 APAC Multifunction Datalogger Sales Growth
- 4.5 Europe Multifunction Datalogger Sales Growth
- 4.6 Middle East & Africa Multifunction Datalogger Sales Growth

#### **5 AMERICAS**



- 5.1 Americas Multifunction Datalogger Sales by Country
  - 5.1.1 Americas Multifunction Datalogger Sales by Country (2018-2023)
  - 5.1.2 Americas Multifunction Datalogger Revenue by Country (2018-2023)
- 5.2 Americas Multifunction Datalogger Sales by Type
- 5.3 Americas Multifunction Datalogger Sales by Application
- 5.4 United States
- 5.5 Canada
- 5.6 Mexico
- 5.7 Brazil

#### 6 APAC

- 6.1 APAC Multifunction Datalogger Sales by Region
- 6.1.1 APAC Multifunction Datalogger Sales by Region (2018-2023)
- 6.1.2 APAC Multifunction Datalogger Revenue by Region (2018-2023)
- 6.2 APAC Multifunction Datalogger Sales by Type
- 6.3 APAC Multifunction Datalogger Sales by Application
- 6.4 China
- 6.5 Japan
- 6.6 South Korea
- 6.7 Southeast Asia
- 6.8 India
- 6.9 Australia
- 6.10 China Taiwan

#### **7 EUROPE**

- 7.1 Europe Multifunction Datalogger by Country
- 7.1.1 Europe Multifunction Datalogger Sales by Country (2018-2023)
- 7.1.2 Europe Multifunction Datalogger Revenue by Country (2018-2023)
- 7.2 Europe Multifunction Datalogger Sales by Type
- 7.3 Europe Multifunction Datalogger Sales by Application
- 7.4 Germany
- 7.5 France
- 7.6 UK
- 7.7 Italy
- 7.8 Russia



#### **8 MIDDLE EAST & AFRICA**

- 8.1 Middle East & Africa Multifunction Datalogger by Country
  - 8.1.1 Middle East & Africa Multifunction Datalogger Sales by Country (2018-2023)
  - 8.1.2 Middle East & Africa Multifunction Datalogger Revenue by Country (2018-2023)
- 8.2 Middle East & Africa Multifunction Datalogger Sales by Type
- 8.3 Middle East & Africa Multifunction Datalogger Sales by Application
- 8.4 Egypt
- 8.5 South Africa
- 8.6 Israel
- 8.7 Turkey
- 8.8 GCC Countries

#### 9 MARKET DRIVERS, CHALLENGES AND TRENDS

- 9.1 Market Drivers & Growth Opportunities
- 9.2 Market Challenges & Risks
- 9.3 Industry Trends

#### 10 MANUFACTURING COST STRUCTURE ANALYSIS

- 10.1 Raw Material and Suppliers
- 10.2 Manufacturing Cost Structure Analysis of Multifunction Datalogger
- 10.3 Manufacturing Process Analysis of Multifunction Datalogger
- 10.4 Industry Chain Structure of Multifunction Datalogger

#### 11 MARKETING, DISTRIBUTORS AND CUSTOMER

- 11.1 Sales Channel
  - 11.1.1 Direct Channels
  - 11.1.2 Indirect Channels
- 11.2 Multifunction Datalogger Distributors
- 11.3 Multifunction Datalogger Customer

# 12 WORLD FORECAST REVIEW FOR MULTIFUNCTION DATALOGGER BY GEOGRAPHIC REGION

- 12.1 Global Multifunction Datalogger Market Size Forecast by Region
- 12.1.1 Global Multifunction Datalogger Forecast by Region (2024-2029)



- 12.1.2 Global Multifunction Datalogger Annual Revenue Forecast by Region (2024-2029)
- 12.2 Americas Forecast by Country
- 12.3 APAC Forecast by Region
- 12.4 Europe Forecast by Country
- 12.5 Middle East & Africa Forecast by Country
- 12.6 Global Multifunction Datalogger Forecast by Type
- 12.7 Global Multifunction Datalogger Forecast by Application

#### 13 KEY PLAYERS ANALYSIS

- 13.1 Graphtec
  - 13.1.1 Graphtec Company Information
  - 13.1.2 Graphtec Multifunction Datalogger Product Portfolios and Specifications
- 13.1.3 Graphtec Multifunction Datalogger Sales, Revenue, Price and Gross Margin (2018-2023)
  - 13.1.4 Graphtec Main Business Overview
  - 13.1.5 Graphtec Latest Developments
- 13.2 Additel
- 13.2.1 Additel Company Information
- 13.2.2 Addited Multifunction Datalogger Product Portfolios and Specifications
- 13.2.3 Addited Multifunction Datalogger Sales, Revenue, Price and Gross Margin (2018-2023)
  - 13.2.4 Additel Main Business Overview
  - 13.2.5 Addited Latest Developments
- 13.3 Monarch Instrument
  - 13.3.1 Monarch Instrument Company Information
- 13.3.2 Monarch Instrument Multifunction Datalogger Product Portfolios and Specifications
- 13.3.3 Monarch Instrument Multifunction Datalogger Sales, Revenue, Price and Gross Margin (2018-2023)
  - 13.3.4 Monarch Instrument Main Business Overview
  - 13.3.5 Monarch Instrument Latest Developments
- 13.4 BK Precision
  - 13.4.1 BK Precision Company Information
  - 13.4.2 BK Precision Multifunction Datalogger Product Portfolios and Specifications
- 13.4.3 BK Precision Multifunction Datalogger Sales, Revenue, Price and Gross Margin (2018-2023)
  - 13.4.4 BK Precision Main Business Overview



- 13.4.5 BK Precision Latest Developments
- 13.5 Newport
- 13.5.1 Newport Company Information
- 13.5.2 Newport Multifunction Datalogger Product Portfolios and Specifications
- 13.5.3 Newport Multifunction Datalogger Sales, Revenue, Price and Gross Margin (2018-2023)
  - 13.5.4 Newport Main Business Overview
  - 13.5.5 Newport Latest Developments
- 13.6 Extech Instruments
  - 13.6.1 Extech Instruments Company Information
- 13.6.2 Extech Instruments Multifunction Datalogger Product Portfolios and Specifications
- 13.6.3 Extech Instruments Multifunction Datalogger Sales, Revenue, Price and Gross Margin (2018-2023)
  - 13.6.4 Extech Instruments Main Business Overview
  - 13.6.5 Extech Instruments Latest Developments
- 13.7 Testo
- 13.7.1 Testo Company Information
- 13.7.2 Testo Multifunction Datalogger Product Portfolios and Specifications
- 13.7.3 Testo Multifunction Datalogger Sales, Revenue, Price and Gross Margin (2018-2023)
  - 13.7.4 Testo Main Business Overview
  - 13.7.5 Testo Latest Developments
- 13.8 AEMC Instruments
  - 13.8.1 AEMC Instruments Company Information
- 13.8.2 AEMC Instruments Multifunction Datalogger Product Portfolios and Specifications
- 13.8.3 AEMC Instruments Multifunction Datalogger Sales, Revenue, Price and Gross Margin (2018-2023)
  - 13.8.4 AEMC Instruments Main Business Overview
  - 13.8.5 AEMC Instruments Latest Developments
- 13.9 Keysight Technologies
  - 13.9.1 Keysight Technologies Company Information
- 13.9.2 Keysight Technologies Multifunction Datalogger Product Portfolios and Specifications
- 13.9.3 Keysight Technologies Multifunction Datalogger Sales, Revenue, Price and Gross Margin (2018-2023)
  - 13.9.4 Keysight Technologies Main Business Overview
  - 13.9.5 Keysight Technologies Latest Developments



### 14 RESEARCH FINDINGS AND CONCLUSION



#### **List Of Tables**

#### LIST OF TABLES

- Table 1. Multifunction Datalogger Annual Sales CAGR by Geographic Region (2018, 2022 & 2029) & (\$ millions)
- Table 2. Multifunction Datalogger Annual Sales CAGR by Country/Region (2018, 2022 & 2029) & (\$ millions)
- Table 3. Major Players of Eight Channels
- Table 4. Major Players of Ten Channels
- Table 5. Major Players of Others
- Table 6. Global Multifunction Datalogger Sales by Type (2018-2023) & (K Units)
- Table 7. Global Multifunction Datalogger Sales Market Share by Type (2018-2023)
- Table 8. Global Multifunction Datalogger Revenue by Type (2018-2023) & (\$ million)
- Table 9. Global Multifunction Datalogger Revenue Market Share by Type (2018-2023)
- Table 10. Global Multifunction Datalogger Sale Price by Type (2018-2023) & (US\$/Unit)
- Table 11. Global Multifunction Datalogger Sales by Application (2018-2023) & (K Units)
- Table 12. Global Multifunction Datalogger Sales Market Share by Application (2018-2023)
- Table 13. Global Multifunction Datalogger Revenue by Application (2018-2023)
- Table 14. Global Multifunction Datalogger Revenue Market Share by Application (2018-2023)
- Table 15. Global Multifunction Datalogger Sale Price by Application (2018-2023) & (US\$/Unit)
- Table 16. Global Multifunction Datalogger Sales by Company (2018-2023) & (K Units)
- Table 17. Global Multifunction Datalogger Sales Market Share by Company (2018-2023)
- Table 18. Global Multifunction Datalogger Revenue by Company (2018-2023) (\$ Millions)
- Table 19. Global Multifunction Datalogger Revenue Market Share by Company (2018-2023)
- Table 20. Global Multifunction Datalogger Sale Price by Company (2018-2023) & (US\$/Unit)
- Table 21. Key Manufacturers Multifunction Datalogger Producing Area Distribution and Sales Area
- Table 22. Players Multifunction Datalogger Products Offered
- Table 23. Multifunction Datalogger Concentration Ratio (CR3, CR5 and CR10) & (2018-2023)
- Table 24. New Products and Potential Entrants



- Table 25. Mergers & Acquisitions, Expansion
- Table 26. Global Multifunction Datalogger Sales by Geographic Region (2018-2023) & (K Units)
- Table 27. Global Multifunction Datalogger Sales Market Share Geographic Region (2018-2023)
- Table 28. Global Multifunction Datalogger Revenue by Geographic Region (2018-2023) & (\$ millions)
- Table 29. Global Multifunction Datalogger Revenue Market Share by Geographic Region (2018-2023)
- Table 30. Global Multifunction Datalogger Sales by Country/Region (2018-2023) & (K Units)
- Table 31. Global Multifunction Datalogger Sales Market Share by Country/Region (2018-2023)
- Table 32. Global Multifunction Datalogger Revenue by Country/Region (2018-2023) & (\$ millions)
- Table 33. Global Multifunction Datalogger Revenue Market Share by Country/Region (2018-2023)
- Table 34. Americas Multifunction Datalogger Sales by Country (2018-2023) & (K Units)
- Table 35. Americas Multifunction Datalogger Sales Market Share by Country (2018-2023)
- Table 36. Americas Multifunction Datalogger Revenue by Country (2018-2023) & (\$ Millions)
- Table 37. Americas Multifunction Datalogger Revenue Market Share by Country (2018-2023)
- Table 38. Americas Multifunction Datalogger Sales by Type (2018-2023) & (K Units)
- Table 39. Americas Multifunction Datalogger Sales by Application (2018-2023) & (K Units)
- Table 40. APAC Multifunction Datalogger Sales by Region (2018-2023) & (K Units)
- Table 41. APAC Multifunction Datalogger Sales Market Share by Region (2018-2023)
- Table 42. APAC Multifunction Datalogger Revenue by Region (2018-2023) & (\$ Millions)
- Table 43. APAC Multifunction Datalogger Revenue Market Share by Region (2018-2023)
- Table 44. APAC Multifunction Datalogger Sales by Type (2018-2023) & (K Units)
- Table 45. APAC Multifunction Datalogger Sales by Application (2018-2023) & (K Units)
- Table 46. Europe Multifunction Datalogger Sales by Country (2018-2023) & (K Units)
- Table 47. Europe Multifunction Datalogger Sales Market Share by Country (2018-2023)
- Table 48. Europe Multifunction Datalogger Revenue by Country (2018-2023) & (\$ Millions)



- Table 49. Europe Multifunction Datalogger Revenue Market Share by Country (2018-2023)
- Table 50. Europe Multifunction Datalogger Sales by Type (2018-2023) & (K Units)
- Table 51. Europe Multifunction Datalogger Sales by Application (2018-2023) & (K Units)
- Table 52. Middle East & Africa Multifunction Datalogger Sales by Country (2018-2023) & (K Units)
- Table 53. Middle East & Africa Multifunction Datalogger Sales Market Share by Country (2018-2023)
- Table 54. Middle East & Africa Multifunction Datalogger Revenue by Country (2018-2023) & (\$ Millions)
- Table 55. Middle East & Africa Multifunction Datalogger Revenue Market Share by Country (2018-2023)
- Table 56. Middle East & Africa Multifunction Datalogger Sales by Type (2018-2023) & (K Units)
- Table 57. Middle East & Africa Multifunction Datalogger Sales by Application (2018-2023) & (K Units)
- Table 58. Key Market Drivers & Growth Opportunities of Multifunction Datalogger
- Table 59. Key Market Challenges & Risks of Multifunction Datalogger
- Table 60. Key Industry Trends of Multifunction Datalogger
- Table 61. Multifunction Datalogger Raw Material
- Table 62. Key Suppliers of Raw Materials
- Table 63. Multifunction Datalogger Distributors List
- Table 64. Multifunction Datalogger Customer List
- Table 65. Global Multifunction Datalogger Sales Forecast by Region (2024-2029) & (K Units)
- Table 66. Global Multifunction Datalogger Revenue Forecast by Region (2024-2029) & (\$ millions)
- Table 67. Americas Multifunction Datalogger Sales Forecast by Country (2024-2029) & (K Units)
- Table 68. Americas Multifunction Datalogger Revenue Forecast by Country (2024-2029) & (\$ millions)
- Table 69. APAC Multifunction Datalogger Sales Forecast by Region (2024-2029) & (K Units)
- Table 70. APAC Multifunction Datalogger Revenue Forecast by Region (2024-2029) & (\$ millions)
- Table 71. Europe Multifunction Datalogger Sales Forecast by Country (2024-2029) & (K Units)
- Table 72. Europe Multifunction Datalogger Revenue Forecast by Country (2024-2029) & (\$ millions)



Table 73. Middle East & Africa Multifunction Datalogger Sales Forecast by Country (2024-2029) & (K Units)

Table 74. Middle East & Africa Multifunction Datalogger Revenue Forecast by Country (2024-2029) & (\$ millions)

Table 75. Global Multifunction Datalogger Sales Forecast by Type (2024-2029) & (K Units)

Table 76. Global Multifunction Datalogger Revenue Forecast by Type (2024-2029) & (\$ Millions)

Table 77. Global Multifunction Datalogger Sales Forecast by Application (2024-2029) & (K Units)

Table 78. Global Multifunction Datalogger Revenue Forecast by Application (2024-2029) & (\$ Millions)

Table 79. Graphtec Basic Information, Multifunction Datalogger Manufacturing Base, Sales Area and Its Competitors

Table 80. Graphtec Multifunction Datalogger Product Portfolios and Specifications

Table 81. Graphtec Multifunction Datalogger Sales (K Units), Revenue (\$ Million), Price (US\$/Unit) and Gross Margin (2018-2023)

Table 82. Graphtec Main Business

Table 83. Graphtec Latest Developments

Table 84. Additel Basic Information, Multifunction Datalogger Manufacturing Base,

Sales Area and Its Competitors

Table 85. Addited Multifunction Datalogger Product Portfolios and Specifications

Table 86. Addited Multifunction Datalogger Sales (K Units), Revenue (\$ Million), Price (US\$/Unit) and Gross Margin (2018-2023)

Table 87. Additel Main Business

Table 88. Addited Latest Developments

Table 89. Monarch Instrument Basic Information, Multifunction Datalogger

Manufacturing Base, Sales Area and Its Competitors

Table 90. Monarch Instrument Multifunction Datalogger Product Portfolios and Specifications

Table 91. Monarch Instrument Multifunction Datalogger Sales (K Units), Revenue (\$ Million), Price (US\$/Unit) and Gross Margin (2018-2023)

Table 92. Monarch Instrument Main Business

Table 93. Monarch Instrument Latest Developments

Table 94. BK Precision Basic Information, Multifunction Datalogger Manufacturing Base, Sales Area and Its Competitors

Table 95. BK Precision Multifunction Datalogger Product Portfolios and Specifications

Table 96. BK Precision Multifunction Datalogger Sales (K Units), Revenue (\$ Million),

Price (US\$/Unit) and Gross Margin (2018-2023)



Table 97. BK Precision Main Business

Table 98. BK Precision Latest Developments

Table 99. Newport Basic Information, Multifunction Datalogger Manufacturing Base,

Sales Area and Its Competitors

Table 100. Newport Multifunction Datalogger Product Portfolios and Specifications

Table 101. Newport Multifunction Datalogger Sales (K Units), Revenue (\$ Million), Price

(US\$/Unit) and Gross Margin (2018-2023)

Table 102. Newport Main Business

Table 103. Newport Latest Developments

Table 104. Extech Instruments Basic Information, Multifunction Datalogger

Manufacturing Base, Sales Area and Its Competitors

Table 105. Extech Instruments Multifunction Datalogger Product Portfolios and Specifications

Table 106. Extech Instruments Multifunction Datalogger Sales (K Units), Revenue (\$

Million), Price (US\$/Unit) and Gross Margin (2018-2023)

Table 107. Extech Instruments Main Business

Table 108. Extech Instruments Latest Developments

Table 109. Testo Basic Information, Multifunction Datalogger Manufacturing Base,

Sales Area and Its Competitors

Table 110. Testo Multifunction Datalogger Product Portfolios and Specifications

Table 111. Testo Multifunction Datalogger Sales (K Units), Revenue (\$ Million), Price

(US\$/Unit) and Gross Margin (2018-2023)

Table 112. Testo Main Business

Table 113. Testo Latest Developments

Table 114. AEMC Instruments Basic Information, Multifunction Datalogger

Manufacturing Base, Sales Area and Its Competitors

Table 115. AEMC Instruments Multifunction Datalogger Product Portfolios and

Specifications

Table 116. AEMC Instruments Multifunction Datalogger Sales (K Units), Revenue (\$

Million), Price (US\$/Unit) and Gross Margin (2018-2023)

Table 117. AEMC Instruments Main Business

Table 118. AEMC Instruments Latest Developments

Table 119. Keysight Technologies Basic Information, Multifunction Datalogger

Manufacturing Base, Sales Area and Its Competitors

Table 120. Keysight Technologies Multifunction Datalogger Product Portfolios and

Specifications

Table 121. Keysight Technologies Multifunction Datalogger Sales (K Units), Revenue (\$

Million), Price (US\$/Unit) and Gross Margin (2018-2023)

Table 122. Keysight Technologies Main Business



Table 123. Keysight Technologies Latest Developments



### **List Of Figures**

#### LIST OF FIGURES

- Figure 1. Picture of Multifunction Datalogger
- Figure 2. Multifunction Datalogger Report Years Considered
- Figure 3. Research Objectives
- Figure 4. Research Methodology
- Figure 5. Research Process and Data Source
- Figure 6. Global Multifunction Datalogger Sales Growth Rate 2018-2029 (K Units)
- Figure 7. Global Multifunction Datalogger Revenue Growth Rate 2018-2029 (\$ Millions)
- Figure 8. Multifunction Datalogger Sales by Region (2018, 2022 & 2029) & (\$ Millions)
- Figure 9. Product Picture of Eight Channels
- Figure 10. Product Picture of Ten Channels
- Figure 11. Product Picture of Others
- Figure 12. Global Multifunction Datalogger Sales Market Share by Type in 2022
- Figure 13. Global Multifunction Datalogger Revenue Market Share by Type (2018-2023)
- Figure 14. Multifunction Datalogger Consumed in Power
- Figure 15. Global Multifunction Datalogger Market: Power (2018-2023) & (K Units)
- Figure 16. Multifunction Datalogger Consumed in Pharmaceutical
- Figure 17. Global Multifunction Datalogger Market: Pharmaceutical (2018-2023) & (K Units)
- Figure 18. Multifunction Datalogger Consumed in Others
- Figure 19. Global Multifunction Datalogger Market: Others (2018-2023) & (K Units)
- Figure 20. Global Multifunction Datalogger Sales Market Share by Application (2022)
- Figure 21. Global Multifunction Datalogger Revenue Market Share by Application in 2022
- Figure 22. Multifunction Datalogger Sales Market by Company in 2022 (K Units)
- Figure 23. Global Multifunction Datalogger Sales Market Share by Company in 2022
- Figure 24. Multifunction Datalogger Revenue Market by Company in 2022 (\$ Million)
- Figure 25. Global Multifunction Datalogger Revenue Market Share by Company in 2022
- Figure 26. Global Multifunction Datalogger Sales Market Share by Geographic Region (2018-2023)
- Figure 27. Global Multifunction Datalogger Revenue Market Share by Geographic Region in 2022
- Figure 28. Americas Multifunction Datalogger Sales 2018-2023 (K Units)
- Figure 29. Americas Multifunction Datalogger Revenue 2018-2023 (\$ Millions)
- Figure 30. APAC Multifunction Datalogger Sales 2018-2023 (K Units)
- Figure 31. APAC Multifunction Datalogger Revenue 2018-2023 (\$ Millions)



- Figure 32. Europe Multifunction Datalogger Sales 2018-2023 (K Units)
- Figure 33. Europe Multifunction Datalogger Revenue 2018-2023 (\$ Millions)
- Figure 34. Middle East & Africa Multifunction Datalogger Sales 2018-2023 (K Units)
- Figure 35. Middle East & Africa Multifunction Datalogger Revenue 2018-2023 (\$ Millions)
- Figure 36. Americas Multifunction Datalogger Sales Market Share by Country in 2022
- Figure 37. Americas Multifunction Datalogger Revenue Market Share by Country in 2022
- Figure 38. Americas Multifunction Datalogger Sales Market Share by Type (2018-2023)
- Figure 39. Americas Multifunction Datalogger Sales Market Share by Application (2018-2023)
- Figure 40. United States Multifunction Datalogger Revenue Growth 2018-2023 (\$ Millions)
- Figure 41. Canada Multifunction Datalogger Revenue Growth 2018-2023 (\$ Millions)
- Figure 42. Mexico Multifunction Datalogger Revenue Growth 2018-2023 (\$ Millions)
- Figure 43. Brazil Multifunction Datalogger Revenue Growth 2018-2023 (\$ Millions)
- Figure 44. APAC Multifunction Datalogger Sales Market Share by Region in 2022
- Figure 45. APAC Multifunction Datalogger Revenue Market Share by Regions in 2022
- Figure 46. APAC Multifunction Datalogger Sales Market Share by Type (2018-2023)
- Figure 47. APAC Multifunction Datalogger Sales Market Share by Application (2018-2023)
- Figure 48. China Multifunction Datalogger Revenue Growth 2018-2023 (\$ Millions)
- Figure 49. Japan Multifunction Datalogger Revenue Growth 2018-2023 (\$ Millions)
- Figure 50. South Korea Multifunction Datalogger Revenue Growth 2018-2023 (\$ Millions)
- Figure 51. Southeast Asia Multifunction Datalogger Revenue Growth 2018-2023 (\$ Millions)
- Figure 52. India Multifunction Datalogger Revenue Growth 2018-2023 (\$ Millions)
- Figure 53. Australia Multifunction Datalogger Revenue Growth 2018-2023 (\$ Millions)
- Figure 54. China Taiwan Multifunction Datalogger Revenue Growth 2018-2023 (\$ Millions)
- Figure 55. Europe Multifunction Datalogger Sales Market Share by Country in 2022
- Figure 56. Europe Multifunction Datalogger Revenue Market Share by Country in 2022
- Figure 57. Europe Multifunction Datalogger Sales Market Share by Type (2018-2023)
- Figure 58. Europe Multifunction Datalogger Sales Market Share by Application (2018-2023)
- Figure 59. Germany Multifunction Datalogger Revenue Growth 2018-2023 (\$ Millions)
- Figure 60. France Multifunction Datalogger Revenue Growth 2018-2023 (\$ Millions)
- Figure 61. UK Multifunction Datalogger Revenue Growth 2018-2023 (\$ Millions)



- Figure 62. Italy Multifunction Datalogger Revenue Growth 2018-2023 (\$ Millions)
- Figure 63. Russia Multifunction Datalogger Revenue Growth 2018-2023 (\$ Millions)
- Figure 64. Middle East & Africa Multifunction Datalogger Sales Market Share by Country in 2022
- Figure 65. Middle East & Africa Multifunction Datalogger Revenue Market Share by Country in 2022
- Figure 66. Middle East & Africa Multifunction Datalogger Sales Market Share by Type (2018-2023)
- Figure 67. Middle East & Africa Multifunction Datalogger Sales Market Share by Application (2018-2023)
- Figure 68. Egypt Multifunction Datalogger Revenue Growth 2018-2023 (\$ Millions)
- Figure 69. South Africa Multifunction Datalogger Revenue Growth 2018-2023 (\$ Millions)
- Figure 70. Israel Multifunction Datalogger Revenue Growth 2018-2023 (\$ Millions)
- Figure 71. Turkey Multifunction Datalogger Revenue Growth 2018-2023 (\$ Millions)
- Figure 72. GCC Country Multifunction Datalogger Revenue Growth 2018-2023 (\$ Millions)
- Figure 73. Manufacturing Cost Structure Analysis of Multifunction Datalogger in 2022
- Figure 74. Manufacturing Process Analysis of Multifunction Datalogger
- Figure 75. Industry Chain Structure of Multifunction Datalogger
- Figure 76. Channels of Distribution
- Figure 77. Global Multifunction Datalogger Sales Market Forecast by Region (2024-2029)
- Figure 78. Global Multifunction Datalogger Revenue Market Share Forecast by Region (2024-2029)
- Figure 79. Global Multifunction Datalogger Sales Market Share Forecast by Type (2024-2029)
- Figure 80. Global Multifunction Datalogger Revenue Market Share Forecast by Type (2024-2029)
- Figure 81. Global Multifunction Datalogger Sales Market Share Forecast by Application (2024-2029)
- Figure 82. Global Multifunction Datalogger Revenue Market Share Forecast by Application (2024-2029)



#### I would like to order

Product name: Global Multifunction Datalogger Market Growth 2023-2029
Product link: <a href="https://marketpublishers.com/r/G0FBD0366B85EN.html">https://marketpublishers.com/r/G0FBD0366B85EN.html</a>

Price: US\$ 3,660.00 (Single User License / Electronic Delivery)

If you want to order Corporate License or Hard Copy, please, contact our Customer

Service:

info@marketpublishers.com

## **Payment**

To pay by Credit Card (Visa, MasterCard, American Express, PayPal), please, click button on product page <a href="https://marketpublishers.com/r/G0FBD0366B85EN.html">https://marketpublishers.com/r/G0FBD0366B85EN.html</a>

To pay by Wire Transfer, please, fill in your contact details in the form below:

First name:	
Last name:	
Email:	
Company:	
Address:	
City:	
Zip code:	
Country:	
Tel:	
Fax:	
Your message:	
	**All fields are required
	Custumer signature

Please, note that by ordering from marketpublishers.com you are agreeing to our Terms & Conditions at <a href="https://marketpublishers.com/docs/terms.html">https://marketpublishers.com/docs/terms.html</a>

To place an order via fax simply print this form, fill in the information below and fax the completed form to +44 20 7900 3970