

Global Multi Turn Encoder Market Growth 2023-2029

https://marketpublishers.com/r/G5123A1147DEEN.html

Date: August 2023

Pages: 120

Price: US\$ 3,660.00 (Single User License)

ID: G5123A1147DEEN

Abstracts

The report requires updating with new data and is sent in 48 hours after order is placed.

According to our (LP Info Research) latest study, the global Multi Turn Encoder market size was valued at US\$ million in 2022. With growing demand in downstream market and recovery from influence of COVID-19 and the Russia-Ukraine War, the Multi Turn Encoder is forecast to a readjusted size of US\$ million by 2029 with a CAGR of % during review period.

The research report highlights the growth potential of the global Multi Turn Encoder market. With recovery from influence of COVID-19 and the Russia-Ukraine War, Multi Turn Encoder are expected to show stable growth in the future market. However, product differentiation, reducing costs, and supply chain optimization remain crucial for the widespread adoption of Multi Turn Encoder. Market players need to invest in research and development, forge strategic partnerships, and align their offerings with evolving consumer preferences to capitalize on the immense opportunities presented by the Multi Turn Encoder market.

A multiturn encoder is a rotary position sensor that measures angles from 0 to 360 degrees, as well the number of complete revolutions, known as Turn Count.

Key Features:

The report on Multi Turn Encoder market reflects various aspects and provide valuable insights into the industry.

Market Size and Growth: The research report provide an overview of the current size and growth of the Multi Turn Encoder market. It may include historical data, market segmentation by Type (e.g., Battery Back Up, Geared), and regional breakdowns.



Market Drivers and Challenges: The report can identify and analyse the factors driving the growth of the Multi Turn Encoder market, such as government regulations, environmental concerns, technological advancements, and changing consumer preferences. It can also highlight the challenges faced by the industry, including infrastructure limitations, range anxiety, and high upfront costs.

Competitive Landscape: The research report provides analysis of the competitive landscape within the Multi Turn Encoder market. It includes profiles of key players, their market share, strategies, and product offerings. The report can also highlight emerging players and their potential impact on the market.

Technological Developments: The research report can delve into the latest technological developments in the Multi Turn Encoder industry. This include advancements in Multi Turn Encoder technology, Multi Turn Encoder new entrants, Multi Turn Encoder new investment, and other innovations that are shaping the future of Multi Turn Encoder.

Downstream Procumbent Preference: The report can shed light on customer procumbent behaviour and adoption trends in the Multi Turn Encoder market. It includes factors influencing customer ' purchasing decisions, preferences for Multi Turn Encoder product.

Government Policies and Incentives: The research report analyse the impact of government policies and incentives on the Multi Turn Encoder market. This may include an assessment of regulatory frameworks, subsidies, tax incentives, and other measures aimed at promoting Multi Turn Encoder market. The report also evaluates the effectiveness of these policies in driving market growth.

Environmental Impact and Sustainability: The research report assess the environmental impact and sustainability aspects of the Multi Turn Encoder market.

Market Forecasts and Future Outlook: Based on the analysis conducted, the research report provide market forecasts and outlook for the Multi Turn Encoder industry. This includes projections of market size, growth rates, regional trends, and predictions on technological advancements and policy developments.

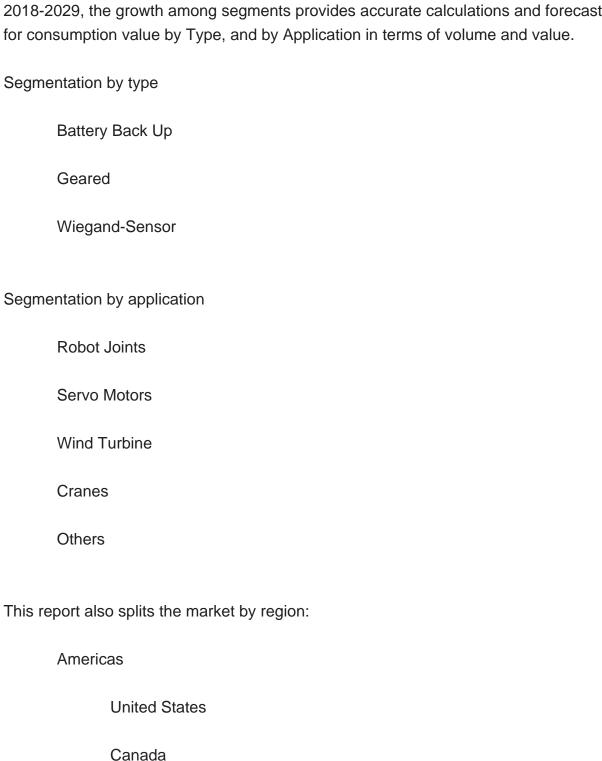
Recommendations and Opportunities: The report conclude with recommendations for industry stakeholders, policymakers, and investors. It highlights potential opportunities



for market players to capitalize on emerging trends, overcome challenges, and contribute to the growth and development of the Multi Turn Encoder market.

Market Segmentation:

Multi Turn Encoder market is split by Type and by Application. For the period 2018-2029, the growth among segments provides accurate calculations and forecasts





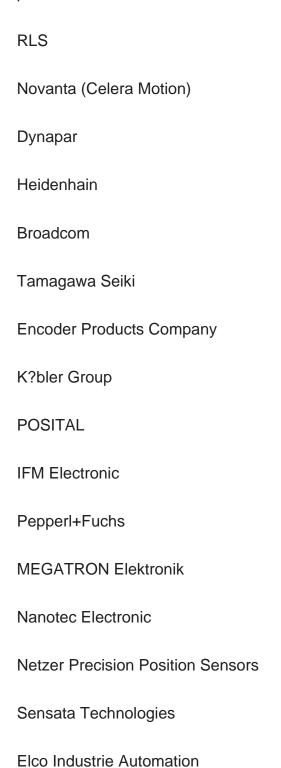
	Mexico
	Brazil
APAC	
	China
	Japan
	Korea
	Southeast Asia
	India
	Australia
Europe	
	Germany
	France
	UK
	Italy
	Russia
Middle East & Africa	
	Egypt
	South Africa
	Israel

Turkey

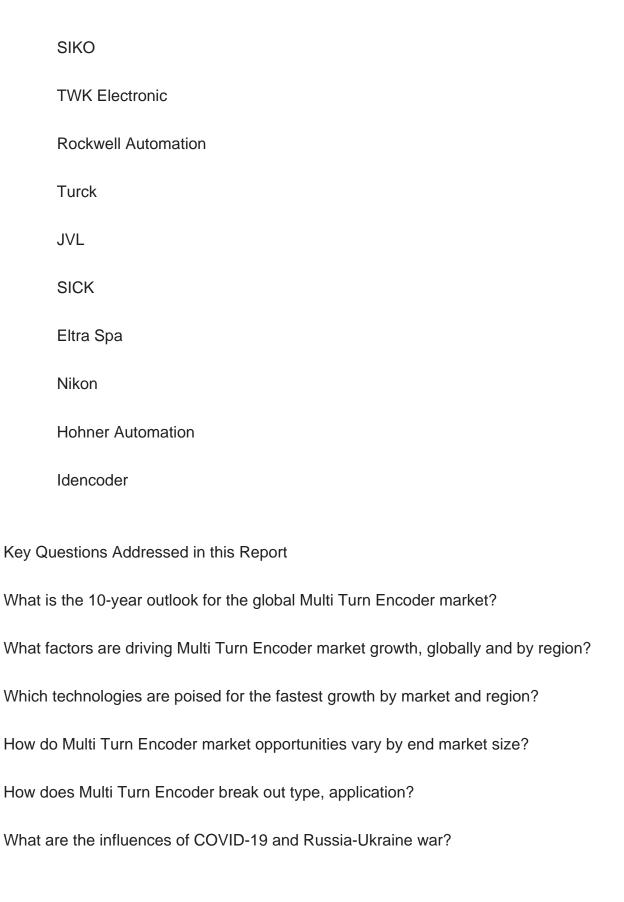


GCC Countries

The below companies that are profiled have been selected based on inputs gathered from primary experts and analyzing the company's coverage, product portfolio, its market penetration.









Contents

1 SCOPE OF THE REPORT

- 1.1 Market Introduction
- 1.2 Years Considered
- 1.3 Research Objectives
- 1.4 Market Research Methodology
- 1.5 Research Process and Data Source
- 1.6 Economic Indicators
- 1.7 Currency Considered
- 1.8 Market Estimation Caveats

2 EXECUTIVE SUMMARY

- 2.1 World Market Overview
 - 2.1.1 Global Multi Turn Encoder Annual Sales 2018-2029
- 2.1.2 World Current & Future Analysis for Multi Turn Encoder by Geographic Region, 2018, 2022 & 2029
- 2.1.3 World Current & Future Analysis for Multi Turn Encoder by Country/Region, 2018, 2022 & 2029
- 2.2 Multi Turn Encoder Segment by Type
 - 2.2.1 Battery Back Up
 - 2.2.2 Geared
 - 2.2.3 Wiegand-Sensor
- 2.3 Multi Turn Encoder Sales by Type
 - 2.3.1 Global Multi Turn Encoder Sales Market Share by Type (2018-2023)
 - 2.3.2 Global Multi Turn Encoder Revenue and Market Share by Type (2018-2023)
 - 2.3.3 Global Multi Turn Encoder Sale Price by Type (2018-2023)
- 2.4 Multi Turn Encoder Segment by Application
 - 2.4.1 Robot Joints
 - 2.4.2 Servo Motors
 - 2.4.3 Wind Turbine
 - 2.4.4 Cranes
 - 2.4.5 Others
- 2.5 Multi Turn Encoder Sales by Application
 - 2.5.1 Global Multi Turn Encoder Sale Market Share by Application (2018-2023)
- 2.5.2 Global Multi Turn Encoder Revenue and Market Share by Application (2018-2023)



2.5.3 Global Multi Turn Encoder Sale Price by Application (2018-2023)

3 GLOBAL MULTI TURN ENCODER BY COMPANY

- 3.1 Global Multi Turn Encoder Breakdown Data by Company
 - 3.1.1 Global Multi Turn Encoder Annual Sales by Company (2018-2023)
 - 3.1.2 Global Multi Turn Encoder Sales Market Share by Company (2018-2023)
- 3.2 Global Multi Turn Encoder Annual Revenue by Company (2018-2023)
 - 3.2.1 Global Multi Turn Encoder Revenue by Company (2018-2023)
 - 3.2.2 Global Multi Turn Encoder Revenue Market Share by Company (2018-2023)
- 3.3 Global Multi Turn Encoder Sale Price by Company
- 3.4 Key Manufacturers Multi Turn Encoder Producing Area Distribution, Sales Area, Product Type
 - 3.4.1 Key Manufacturers Multi Turn Encoder Product Location Distribution
 - 3.4.2 Players Multi Turn Encoder Products Offered
- 3.5 Market Concentration Rate Analysis
 - 3.5.1 Competition Landscape Analysis
 - 3.5.2 Concentration Ratio (CR3, CR5 and CR10) & (2018-2023)
- 3.6 New Products and Potential Entrants
- 3.7 Mergers & Acquisitions, Expansion

4 WORLD HISTORIC REVIEW FOR MULTI TURN ENCODER BY GEOGRAPHIC REGION

- 4.1 World Historic Multi Turn Encoder Market Size by Geographic Region (2018-2023)
- 4.1.1 Global Multi Turn Encoder Annual Sales by Geographic Region (2018-2023)
- 4.1.2 Global Multi Turn Encoder Annual Revenue by Geographic Region (2018-2023)
- 4.2 World Historic Multi Turn Encoder Market Size by Country/Region (2018-2023)
 - 4.2.1 Global Multi Turn Encoder Annual Sales by Country/Region (2018-2023)
- 4.2.2 Global Multi Turn Encoder Annual Revenue by Country/Region (2018-2023)
- 4.3 Americas Multi Turn Encoder Sales Growth
- 4.4 APAC Multi Turn Encoder Sales Growth
- 4.5 Europe Multi Turn Encoder Sales Growth
- 4.6 Middle East & Africa Multi Turn Encoder Sales Growth

5 AMERICAS

- 5.1 Americas Multi Turn Encoder Sales by Country
 - 5.1.1 Americas Multi Turn Encoder Sales by Country (2018-2023)



- 5.1.2 Americas Multi Turn Encoder Revenue by Country (2018-2023)
- 5.2 Americas Multi Turn Encoder Sales by Type
- 5.3 Americas Multi Turn Encoder Sales by Application
- 5.4 United States
- 5.5 Canada
- 5.6 Mexico
- 5.7 Brazil

6 APAC

- 6.1 APAC Multi Turn Encoder Sales by Region
 - 6.1.1 APAC Multi Turn Encoder Sales by Region (2018-2023)
 - 6.1.2 APAC Multi Turn Encoder Revenue by Region (2018-2023)
- 6.2 APAC Multi Turn Encoder Sales by Type
- 6.3 APAC Multi Turn Encoder Sales by Application
- 6.4 China
- 6.5 Japan
- 6.6 South Korea
- 6.7 Southeast Asia
- 6.8 India
- 6.9 Australia
- 6.10 China Taiwan

7 EUROPE

- 7.1 Europe Multi Turn Encoder by Country
- 7.1.1 Europe Multi Turn Encoder Sales by Country (2018-2023)
- 7.1.2 Europe Multi Turn Encoder Revenue by Country (2018-2023)
- 7.2 Europe Multi Turn Encoder Sales by Type
- 7.3 Europe Multi Turn Encoder Sales by Application
- 7.4 Germany
- 7.5 France
- 7.6 UK
- 7.7 Italy
- 7.8 Russia

8 MIDDLE EAST & AFRICA

8.1 Middle East & Africa Multi Turn Encoder by Country



- 8.1.1 Middle East & Africa Multi Turn Encoder Sales by Country (2018-2023)
- 8.1.2 Middle East & Africa Multi Turn Encoder Revenue by Country (2018-2023)
- 8.2 Middle East & Africa Multi Turn Encoder Sales by Type
- 8.3 Middle East & Africa Multi Turn Encoder Sales by Application
- 8.4 Egypt
- 8.5 South Africa
- 8.6 Israel
- 8.7 Turkey
- 8.8 GCC Countries

9 MARKET DRIVERS, CHALLENGES AND TRENDS

- 9.1 Market Drivers & Growth Opportunities
- 9.2 Market Challenges & Risks
- 9.3 Industry Trends

10 MANUFACTURING COST STRUCTURE ANALYSIS

- 10.1 Raw Material and Suppliers
- 10.2 Manufacturing Cost Structure Analysis of Multi Turn Encoder
- 10.3 Manufacturing Process Analysis of Multi Turn Encoder
- 10.4 Industry Chain Structure of Multi Turn Encoder

11 MARKETING, DISTRIBUTORS AND CUSTOMER

- 11.1 Sales Channel
 - 11.1.1 Direct Channels
 - 11.1.2 Indirect Channels
- 11.2 Multi Turn Encoder Distributors
- 11.3 Multi Turn Encoder Customer

12 WORLD FORECAST REVIEW FOR MULTI TURN ENCODER BY GEOGRAPHIC REGION

- 12.1 Global Multi Turn Encoder Market Size Forecast by Region
 - 12.1.1 Global Multi Turn Encoder Forecast by Region (2024-2029)
 - 12.1.2 Global Multi Turn Encoder Annual Revenue Forecast by Region (2024-2029)
- 12.2 Americas Forecast by Country
- 12.3 APAC Forecast by Region



- 12.4 Europe Forecast by Country
- 12.5 Middle East & Africa Forecast by Country
- 12.6 Global Multi Turn Encoder Forecast by Type
- 12.7 Global Multi Turn Encoder Forecast by Application

13 KEY PLAYERS ANALYSIS

- 13.1 RLS
 - 13.1.1 RLS Company Information
 - 13.1.2 RLS Multi Turn Encoder Product Portfolios and Specifications
- 13.1.3 RLS Multi Turn Encoder Sales, Revenue, Price and Gross Margin (2018-2023)
- 13.1.4 RLS Main Business Overview
- 13.1.5 RLS Latest Developments
- 13.2 Novanta (Celera Motion)
 - 13.2.1 Novanta (Celera Motion) Company Information
 - 13.2.2 Novanta (Celera Motion) Multi Turn Encoder Product Portfolios and

Specifications

- 13.2.3 Novanta (Celera Motion) Multi Turn Encoder Sales, Revenue, Price and Gross Margin (2018-2023)
 - 13.2.4 Novanta (Celera Motion) Main Business Overview
 - 13.2.5 Novanta (Celera Motion) Latest Developments
- 13.3 Dynapar
 - 13.3.1 Dynapar Company Information
 - 13.3.2 Dynapar Multi Turn Encoder Product Portfolios and Specifications
- 13.3.3 Dynapar Multi Turn Encoder Sales, Revenue, Price and Gross Margin (2018-2023)
 - 13.3.4 Dynapar Main Business Overview
 - 13.3.5 Dynapar Latest Developments
- 13.4 Heidenhain
 - 13.4.1 Heidenhain Company Information
 - 13.4.2 Heidenhain Multi Turn Encoder Product Portfolios and Specifications
- 13.4.3 Heidenhain Multi Turn Encoder Sales, Revenue, Price and Gross Margin (2018-2023)
 - 13.4.4 Heidenhain Main Business Overview
 - 13.4.5 Heidenhain Latest Developments
- 13.5 Broadcom
 - 13.5.1 Broadcom Company Information
 - 13.5.2 Broadcom Multi Turn Encoder Product Portfolios and Specifications
 - 13.5.3 Broadcom Multi Turn Encoder Sales, Revenue, Price and Gross Margin



(2018-2023)

- 13.5.4 Broadcom Main Business Overview
- 13.5.5 Broadcom Latest Developments
- 13.6 Tamagawa Seiki
- 13.6.1 Tamagawa Seiki Company Information
- 13.6.2 Tamagawa Seiki Multi Turn Encoder Product Portfolios and Specifications
- 13.6.3 Tamagawa Seiki Multi Turn Encoder Sales, Revenue, Price and Gross Margin (2018-2023)
 - 13.6.4 Tamagawa Seiki Main Business Overview
 - 13.6.5 Tamagawa Seiki Latest Developments
- 13.7 Encoder Products Company
 - 13.7.1 Encoder Products Company Company Information
- 13.7.2 Encoder Products Company Multi Turn Encoder Product Portfolios and Specifications
- 13.7.3 Encoder Products Company Multi Turn Encoder Sales, Revenue, Price and Gross Margin (2018-2023)
 - 13.7.4 Encoder Products Company Main Business Overview
 - 13.7.5 Encoder Products Company Latest Developments
- 13.8 K?bler Group
 - 13.8.1 K?bler Group Company Information
 - 13.8.2 K?bler Group Multi Turn Encoder Product Portfolios and Specifications
- 13.8.3 K?bler Group Multi Turn Encoder Sales, Revenue, Price and Gross Margin (2018-2023)
 - 13.8.4 K?bler Group Main Business Overview
 - 13.8.5 K?bler Group Latest Developments
- 13.9 POSITAL
 - 13.9.1 POSITAL Company Information
 - 13.9.2 POSITAL Multi Turn Encoder Product Portfolios and Specifications
- 13.9.3 POSITAL Multi Turn Encoder Sales, Revenue, Price and Gross Margin (2018-2023)
 - 13.9.4 POSITAL Main Business Overview
 - 13.9.5 POSITAL Latest Developments
- 13.10 IFM Electronic
- 13.10.1 IFM Electronic Company Information
- 13.10.2 IFM Electronic Multi Turn Encoder Product Portfolios and Specifications
- 13.10.3 IFM Electronic Multi Turn Encoder Sales, Revenue, Price and Gross Margin (2018-2023)
 - 13.10.4 IFM Electronic Main Business Overview
 - 13.10.5 IFM Electronic Latest Developments



- 13.11 Pepperl+Fuchs
 - 13.11.1 Pepperl+Fuchs Company Information
 - 13.11.2 Pepperl+Fuchs Multi Turn Encoder Product Portfolios and Specifications
- 13.11.3 Pepperl+Fuchs Multi Turn Encoder Sales, Revenue, Price and Gross Margin (2018-2023)
 - 13.11.4 Pepperl+Fuchs Main Business Overview
 - 13.11.5 Pepperl+Fuchs Latest Developments
- 13.12 MEGATRON Elektronik
 - 13.12.1 MEGATRON Elektronik Company Information
- 13.12.2 MEGATRON Elektronik Multi Turn Encoder Product Portfolios and Specifications
- 13.12.3 MEGATRON Elektronik Multi Turn Encoder Sales, Revenue, Price and Gross Margin (2018-2023)
 - 13.12.4 MEGATRON Elektronik Main Business Overview
 - 13.12.5 MEGATRON Elektronik Latest Developments
- 13.13 Nanotec Electronic
 - 13.13.1 Nanotec Electronic Company Information
- 13.13.2 Nanotec Electronic Multi Turn Encoder Product Portfolios and Specifications
- 13.13.3 Nanotec Electronic Multi Turn Encoder Sales, Revenue, Price and Gross Margin (2018-2023)
 - 13.13.4 Nanotec Electronic Main Business Overview
 - 13.13.5 Nanotec Electronic Latest Developments
- 13.14 Netzer Precision Position Sensors
 - 13.14.1 Netzer Precision Position Sensors Company Information
- 13.14.2 Netzer Precision Position Sensors Multi Turn Encoder Product Portfolios and Specifications
- 13.14.3 Netzer Precision Position Sensors Multi Turn Encoder Sales, Revenue, Price and Gross Margin (2018-2023)
 - 13.14.4 Netzer Precision Position Sensors Main Business Overview
 - 13.14.5 Netzer Precision Position Sensors Latest Developments
- 13.15 Sensata Technologies
 - 13.15.1 Sensata Technologies Company Information
- 13.15.2 Sensata Technologies Multi Turn Encoder Product Portfolios and Specifications
- 13.15.3 Sensata Technologies Multi Turn Encoder Sales, Revenue, Price and Gross Margin (2018-2023)
 - 13.15.4 Sensata Technologies Main Business Overview
 - 13.15.5 Sensata Technologies Latest Developments
- 13.16 Elco Industrie Automation



- 13.16.1 Elco Industrie Automation Company Information
- 13.16.2 Elco Industrie Automation Multi Turn Encoder Product Portfolios and Specifications
- 13.16.3 Elco Industrie Automation Multi Turn Encoder Sales, Revenue, Price and Gross Margin (2018-2023)
 - 13.16.4 Elco Industrie Automation Main Business Overview
 - 13.16.5 Elco Industrie Automation Latest Developments
- 13.17 SIKO
 - 13.17.1 SIKO Company Information
 - 13.17.2 SIKO Multi Turn Encoder Product Portfolios and Specifications
- 13.17.3 SIKO Multi Turn Encoder Sales, Revenue, Price and Gross Margin (2018-2023)
 - 13.17.4 SIKO Main Business Overview
 - 13.17.5 SIKO Latest Developments
- 13.18 TWK Electronic
 - 13.18.1 TWK Electronic Company Information
 - 13.18.2 TWK Electronic Multi Turn Encoder Product Portfolios and Specifications
- 13.18.3 TWK Electronic Multi Turn Encoder Sales, Revenue, Price and Gross Margin (2018-2023)
 - 13.18.4 TWK Electronic Main Business Overview
 - 13.18.5 TWK Electronic Latest Developments
- 13.19 Rockwell Automation
 - 13.19.1 Rockwell Automation Company Information
 - 13.19.2 Rockwell Automation Multi Turn Encoder Product Portfolios and Specifications
- 13.19.3 Rockwell Automation Multi Turn Encoder Sales, Revenue, Price and Gross Margin (2018-2023)
 - 13.19.4 Rockwell Automation Main Business Overview
 - 13.19.5 Rockwell Automation Latest Developments
- 13.20 Turck
 - 13.20.1 Turck Company Information
 - 13.20.2 Turck Multi Turn Encoder Product Portfolios and Specifications
- 13.20.3 Turck Multi Turn Encoder Sales, Revenue, Price and Gross Margin (2018-2023)
 - 13.20.4 Turck Main Business Overview
 - 13.20.5 Turck Latest Developments
- 13.21 JVL
 - 13.21.1 JVL Company Information
 - 13.21.2 JVL Multi Turn Encoder Product Portfolios and Specifications
 - 13.21.3 JVL Multi Turn Encoder Sales, Revenue, Price and Gross Margin (2018-2023)



- 13.21.4 JVL Main Business Overview
- 13.21.5 JVL Latest Developments
- 13.22 SICK
 - 13.22.1 SICK Company Information
 - 13.22.2 SICK Multi Turn Encoder Product Portfolios and Specifications
- 13.22.3 SICK Multi Turn Encoder Sales, Revenue, Price and Gross Margin (2018-2023)
 - 13.22.4 SICK Main Business Overview
 - 13.22.5 SICK Latest Developments
- 13.23 Eltra Spa
- 13.23.1 Eltra Spa Company Information
- 13.23.2 Eltra Spa Multi Turn Encoder Product Portfolios and Specifications
- 13.23.3 Eltra Spa Multi Turn Encoder Sales, Revenue, Price and Gross Margin (2018-2023)
 - 13.23.4 Eltra Spa Main Business Overview
 - 13.23.5 Eltra Spa Latest Developments
- 13.24 Nikon
- 13.24.1 Nikon Company Information
- 13.24.2 Nikon Multi Turn Encoder Product Portfolios and Specifications
- 13.24.3 Nikon Multi Turn Encoder Sales, Revenue, Price and Gross Margin (2018-2023)
 - 13.24.4 Nikon Main Business Overview
 - 13.24.5 Nikon Latest Developments
- 13.25 Hohner Automation
 - 13.25.1 Hohner Automation Company Information
 - 13.25.2 Hohner Automation Multi Turn Encoder Product Portfolios and Specifications
- 13.25.3 Hohner Automation Multi Turn Encoder Sales, Revenue, Price and Gross Margin (2018-2023)
 - 13.25.4 Hohner Automation Main Business Overview
 - 13.25.5 Hohner Automation Latest Developments
- 13.26 Idencoder
 - 13.26.1 Idencoder Company Information
 - 13.26.2 Idencoder Multi Turn Encoder Product Portfolios and Specifications
- 13.26.3 Idencoder Multi Turn Encoder Sales, Revenue, Price and Gross Margin (2018-2023)
 - 13.26.4 Idencoder Main Business Overview
 - 13.26.5 Idencoder Latest Developments

14 RESEARCH FINDINGS AND CONCLUSION



List Of Tables

LIST OF TABLES

- Table 1. Multi Turn Encoder Annual Sales CAGR by Geographic Region (2018, 2022 &
- 2029) & (\$ millions)
- Table 2. Multi Turn Encoder Annual Sales CAGR by Country/Region (2018, 2022 &
- 2029) & (\$ millions)
- Table 3. Major Players of Battery Back Up
- Table 4. Major Players of Geared
- Table 5. Major Players of Wiegand-Sensor
- Table 6. Global Multi Turn Encoder Sales by Type (2018-2023) & (K Units)
- Table 7. Global Multi Turn Encoder Sales Market Share by Type (2018-2023)
- Table 8. Global Multi Turn Encoder Revenue by Type (2018-2023) & (\$ million)
- Table 9. Global Multi Turn Encoder Revenue Market Share by Type (2018-2023)
- Table 10. Global Multi Turn Encoder Sale Price by Type (2018-2023) & (US\$/Unit)
- Table 11. Global Multi Turn Encoder Sales by Application (2018-2023) & (K Units)
- Table 12. Global Multi Turn Encoder Sales Market Share by Application (2018-2023)
- Table 13. Global Multi Turn Encoder Revenue by Application (2018-2023)
- Table 14. Global Multi Turn Encoder Revenue Market Share by Application (2018-2023)
- Table 15. Global Multi Turn Encoder Sale Price by Application (2018-2023) & (US\$/Unit)
- Table 16. Global Multi Turn Encoder Sales by Company (2018-2023) & (K Units)
- Table 17. Global Multi Turn Encoder Sales Market Share by Company (2018-2023)
- Table 18. Global Multi Turn Encoder Revenue by Company (2018-2023) (\$ Millions)
- Table 19. Global Multi Turn Encoder Revenue Market Share by Company (2018-2023)
- Table 20. Global Multi Turn Encoder Sale Price by Company (2018-2023) & (US\$/Unit)
- Table 21. Key Manufacturers Multi Turn Encoder Producing Area Distribution and Sales Area
- Table 22. Players Multi Turn Encoder Products Offered
- Table 23. Multi Turn Encoder Concentration Ratio (CR3, CR5 and CR10) & (2018-2023)
- Table 24. New Products and Potential Entrants
- Table 25. Mergers & Acquisitions, Expansion
- Table 26. Global Multi Turn Encoder Sales by Geographic Region (2018-2023) & (K Units)
- Table 27. Global Multi Turn Encoder Sales Market Share Geographic Region (2018-2023)
- Table 28. Global Multi Turn Encoder Revenue by Geographic Region (2018-2023) & (\$ millions)



- Table 29. Global Multi Turn Encoder Revenue Market Share by Geographic Region (2018-2023)
- Table 30. Global Multi Turn Encoder Sales by Country/Region (2018-2023) & (K Units)
- Table 31. Global Multi Turn Encoder Sales Market Share by Country/Region (2018-2023)
- Table 32. Global Multi Turn Encoder Revenue by Country/Region (2018-2023) & (\$ millions)
- Table 33. Global Multi Turn Encoder Revenue Market Share by Country/Region (2018-2023)
- Table 34. Americas Multi Turn Encoder Sales by Country (2018-2023) & (K Units)
- Table 35. Americas Multi Turn Encoder Sales Market Share by Country (2018-2023)
- Table 36. Americas Multi Turn Encoder Revenue by Country (2018-2023) & (\$ Millions)
- Table 37. Americas Multi Turn Encoder Revenue Market Share by Country (2018-2023)
- Table 38. Americas Multi Turn Encoder Sales by Type (2018-2023) & (K Units)
- Table 39. Americas Multi Turn Encoder Sales by Application (2018-2023) & (K Units)
- Table 40. APAC Multi Turn Encoder Sales by Region (2018-2023) & (K Units)
- Table 41. APAC Multi Turn Encoder Sales Market Share by Region (2018-2023)
- Table 42. APAC Multi Turn Encoder Revenue by Region (2018-2023) & (\$ Millions)
- Table 43. APAC Multi Turn Encoder Revenue Market Share by Region (2018-2023)
- Table 44. APAC Multi Turn Encoder Sales by Type (2018-2023) & (K Units)
- Table 45. APAC Multi Turn Encoder Sales by Application (2018-2023) & (K Units)
- Table 46. Europe Multi Turn Encoder Sales by Country (2018-2023) & (K Units)
- Table 47. Europe Multi Turn Encoder Sales Market Share by Country (2018-2023)
- Table 48. Europe Multi Turn Encoder Revenue by Country (2018-2023) & (\$ Millions)
- Table 49. Europe Multi Turn Encoder Revenue Market Share by Country (2018-2023)
- Table 50. Europe Multi Turn Encoder Sales by Type (2018-2023) & (K Units)
- Table 51. Europe Multi Turn Encoder Sales by Application (2018-2023) & (K Units)
- Table 52. Middle East & Africa Multi Turn Encoder Sales by Country (2018-2023) & (K Units)
- Table 53. Middle East & Africa Multi Turn Encoder Sales Market Share by Country (2018-2023)
- Table 54. Middle East & Africa Multi Turn Encoder Revenue by Country (2018-2023) & (\$ Millions)
- Table 55. Middle East & Africa Multi Turn Encoder Revenue Market Share by Country (2018-2023)
- Table 56. Middle East & Africa Multi Turn Encoder Sales by Type (2018-2023) & (K Units)
- Table 57. Middle East & Africa Multi Turn Encoder Sales by Application (2018-2023) & (K Units)



- Table 58. Key Market Drivers & Growth Opportunities of Multi Turn Encoder
- Table 59. Key Market Challenges & Risks of Multi Turn Encoder
- Table 60. Key Industry Trends of Multi Turn Encoder
- Table 61. Multi Turn Encoder Raw Material
- Table 62. Key Suppliers of Raw Materials
- Table 63. Multi Turn Encoder Distributors List
- Table 64. Multi Turn Encoder Customer List
- Table 65. Global Multi Turn Encoder Sales Forecast by Region (2024-2029) & (K Units)
- Table 66. Global Multi Turn Encoder Revenue Forecast by Region (2024-2029) & (\$ millions)
- Table 67. Americas Multi Turn Encoder Sales Forecast by Country (2024-2029) & (K Units)
- Table 68. Americas Multi Turn Encoder Revenue Forecast by Country (2024-2029) & (\$ millions)
- Table 69. APAC Multi Turn Encoder Sales Forecast by Region (2024-2029) & (K Units)
- Table 70. APAC Multi Turn Encoder Revenue Forecast by Region (2024-2029) & (\$ millions)
- Table 71. Europe Multi Turn Encoder Sales Forecast by Country (2024-2029) & (K Units)
- Table 72. Europe Multi Turn Encoder Revenue Forecast by Country (2024-2029) & (\$ millions)
- Table 73. Middle East & Africa Multi Turn Encoder Sales Forecast by Country (2024-2029) & (K Units)
- Table 74. Middle East & Africa Multi Turn Encoder Revenue Forecast by Country (2024-2029) & (\$ millions)
- Table 75. Global Multi Turn Encoder Sales Forecast by Type (2024-2029) & (K Units)
- Table 76. Global Multi Turn Encoder Revenue Forecast by Type (2024-2029) & (\$ Millions)
- Table 77. Global Multi Turn Encoder Sales Forecast by Application (2024-2029) & (K Units)
- Table 78. Global Multi Turn Encoder Revenue Forecast by Application (2024-2029) & (\$ Millions)
- Table 79. RLS Basic Information, Multi Turn Encoder Manufacturing Base, Sales Area and Its Competitors
- Table 80. RLS Multi Turn Encoder Product Portfolios and Specifications
- Table 81. RLS Multi Turn Encoder Sales (K Units), Revenue (\$ Million), Price (US\$/Unit) and Gross Margin (2018-2023)
- Table 82. RLS Main Business
- Table 83. RLS Latest Developments



Table 84. Novanta (Celera Motion) Basic Information, Multi Turn Encoder Manufacturing Base, Sales Area and Its Competitors

Table 85. Novanta (Celera Motion) Multi Turn Encoder Product Portfolios and Specifications

Table 86. Novanta (Celera Motion) Multi Turn Encoder Sales (K Units), Revenue (\$ Million), Price (US\$/Unit) and Gross Margin (2018-2023)

Table 87. Novanta (Celera Motion) Main Business

Table 88. Novanta (Celera Motion) Latest Developments

Table 89. Dynapar Basic Information, Multi Turn Encoder Manufacturing Base, Sales Area and Its Competitors

Table 90. Dynapar Multi Turn Encoder Product Portfolios and Specifications

Table 91. Dynapar Multi Turn Encoder Sales (K Units), Revenue (\$ Million), Price (US\$/Unit) and Gross Margin (2018-2023)

Table 92. Dynapar Main Business

Table 93. Dynapar Latest Developments

Table 94. Heidenhain Basic Information, Multi Turn Encoder Manufacturing Base, Sales Area and Its Competitors

Table 95. Heidenhain Multi Turn Encoder Product Portfolios and Specifications

Table 96. Heidenhain Multi Turn Encoder Sales (K Units), Revenue (\$ Million), Price (US\$/Unit) and Gross Margin (2018-2023)

Table 97. Heidenhain Main Business

Table 98. Heidenhain Latest Developments

Table 99. Broadcom Basic Information, Multi Turn Encoder Manufacturing Base, Sales Area and Its Competitors

Table 100. Broadcom Multi Turn Encoder Product Portfolios and Specifications

Table 101. Broadcom Multi Turn Encoder Sales (K Units), Revenue (\$ Million), Price (US\$/Unit) and Gross Margin (2018-2023)

Table 102. Broadcom Main Business

Table 103. Broadcom Latest Developments

Table 104. Tamagawa Seiki Basic Information, Multi Turn Encoder Manufacturing Base, Sales Area and Its Competitors

Table 105. Tamagawa Seiki Multi Turn Encoder Product Portfolios and Specifications

Table 106. Tamagawa Seiki Multi Turn Encoder Sales (K Units), Revenue (\$ Million),

Price (US\$/Unit) and Gross Margin (2018-2023)

Table 107. Tamagawa Seiki Main Business

Table 108. Tamagawa Seiki Latest Developments

Table 109. Encoder Products Company Basic Information, Multi Turn Encoder

Manufacturing Base, Sales Area and Its Competitors

Table 110. Encoder Products Company Multi Turn Encoder Product Portfolios and



Specifications

Table 111. Encoder Products Company Multi Turn Encoder Sales (K Units), Revenue (\$ Million), Price (US\$/Unit) and Gross Margin (2018-2023)

Table 112. Encoder Products Company Main Business

Table 113. Encoder Products Company Latest Developments

Table 114. K?bler Group Basic Information, Multi Turn Encoder Manufacturing Base,

Sales Area and Its Competitors

Table 115. K?bler Group Multi Turn Encoder Product Portfolios and Specifications

Table 116. K?bler Group Multi Turn Encoder Sales (K Units), Revenue (\$ Million), Price

(US\$/Unit) and Gross Margin (2018-2023)

Table 117. K?bler Group Main Business

Table 118. K?bler Group Latest Developments

Table 119. POSITAL Basic Information, Multi Turn Encoder Manufacturing Base, Sales Area and Its Competitors

Table 120. POSITAL Multi Turn Encoder Product Portfolios and Specifications

Table 121. POSITAL Multi Turn Encoder Sales (K Units), Revenue (\$ Million), Price

(US\$/Unit) and Gross Margin (2018-2023)

Table 122. POSITAL Main Business

Table 123. POSITAL Latest Developments

Table 124. IFM Electronic Basic Information, Multi Turn Encoder Manufacturing Base,

Sales Area and Its Competitors

Table 125. IFM Electronic Multi Turn Encoder Product Portfolios and Specifications

Table 126. IFM Electronic Multi Turn Encoder Sales (K Units), Revenue (\$ Million),

Price (US\$/Unit) and Gross Margin (2018-2023)

Table 127. IFM Electronic Main Business

Table 128. IFM Electronic Latest Developments

Table 129. Pepperl+Fuchs Basic Information, Multi Turn Encoder Manufacturing Base,

Sales Area and Its Competitors

Table 130. Pepperl+Fuchs Multi Turn Encoder Product Portfolios and Specifications

Table 131. Pepperl+Fuchs Multi Turn Encoder Sales (K Units), Revenue (\$ Million),

Price (US\$/Unit) and Gross Margin (2018-2023)

Table 132. Pepperl+Fuchs Main Business

Table 133. Pepperl+Fuchs Latest Developments

Table 134. MEGATRON Elektronik Basic Information, Multi Turn Encoder

Manufacturing Base, Sales Area and Its Competitors

Table 135. MEGATRON Elektronik Multi Turn Encoder Product Portfolios and Specifications

Table 136. MEGATRON Elektronik Multi Turn Encoder Sales (K Units), Revenue (\$ Million), Price (US\$/Unit) and Gross Margin (2018-2023)



Table 137. MEGATRON Elektronik Main Business

Table 138. MEGATRON Elektronik Latest Developments

Table 139. Nanotec Electronic Basic Information, Multi Turn Encoder Manufacturing

Base, Sales Area and Its Competitors

Table 140. Nanotec Electronic Multi Turn Encoder Product Portfolios and Specifications

Table 141. Nanotec Electronic Multi Turn Encoder Sales (K Units), Revenue (\$ Million),

Price (US\$/Unit) and Gross Margin (2018-2023)

Table 142. Nanotec Electronic Main Business

Table 143. Nanotec Electronic Latest Developments

Table 144. Netzer Precision Position Sensors Basic Information, Multi Turn Encoder

Manufacturing Base, Sales Area and Its Competitors

Table 145. Netzer Precision Position Sensors Multi Turn Encoder Product Portfolios and Specifications

Table 146. Netzer Precision Position Sensors Multi Turn Encoder Sales (K Units),

Revenue (\$ Million), Price (US\$/Unit) and Gross Margin (2018-2023)

Table 147. Netzer Precision Position Sensors Main Business

Table 148. Netzer Precision Position Sensors Latest Developments

Table 149. Sensata Technologies Basic Information, Multi Turn Encoder Manufacturing

Base, Sales Area and Its Competitors

Table 150. Sensata Technologies Multi Turn Encoder Product Portfolios and

Specifications

Table 151. Sensata Technologies Multi Turn Encoder Sales (K Units), Revenue (\$

Million), Price (US\$/Unit) and Gross Margin (2018-2023)

Table 152. Sensata Technologies Main Business

Table 153. Sensata Technologies Latest Developments

Table 154. Elco Industrie Automation Basic Information, Multi Turn Encoder

Manufacturing Base, Sales Area and Its Competitors

Table 155. Elco Industrie Automation Multi Turn Encoder Product Portfolios and

Specifications

Table 156. Elco Industrie Automation Multi Turn Encoder Sales (K Units), Revenue (\$

Million), Price (US\$/Unit) and Gross Margin (2018-2023)

Table 157. Elco Industrie Automation Main Business

Table 158. Elco Industrie Automation Latest Developments

Table 159. SIKO Basic Information, Multi Turn Encoder Manufacturing Base, Sales

Area and Its Competitors

Table 160. SIKO Multi Turn Encoder Product Portfolios and Specifications

Table 161. SIKO Multi Turn Encoder Sales (K Units), Revenue (\$ Million), Price

(US\$/Unit) and Gross Margin (2018-2023)

Table 162. SIKO Main Business



Table 163. SIKO Latest Developments

Table 164. TWK Electronic Basic Information, Multi Turn Encoder Manufacturing Base,

Sales Area and Its Competitors

Table 165. TWK Electronic Multi Turn Encoder Product Portfolios and Specifications

Table 166. TWK Electronic Multi Turn Encoder Sales (K Units), Revenue (\$ Million),

Price (US\$/Unit) and Gross Margin (2018-2023)

Table 167. TWK Electronic Main Business

Table 168. TWK Electronic Latest Developments

Table 169. Rockwell Automation Basic Information, Multi Turn Encoder Manufacturing

Base, Sales Area and Its Competitors

Table 170. Rockwell Automation Multi Turn Encoder Product Portfolios and

Specifications

Table 171. Rockwell Automation Multi Turn Encoder Sales (K Units), Revenue (\$

Million), Price (US\$/Unit) and Gross Margin (2018-2023)

Table 172. Rockwell Automation Main Business

Table 173. Rockwell Automation Latest Developments

Table 174. Turck Basic Information, Multi Turn Encoder Manufacturing Base, Sales

Area and Its Competitors

Table 175. Turck Multi Turn Encoder Product Portfolios and Specifications

Table 176. Turck Multi Turn Encoder Sales (K Units), Revenue (\$ Million), Price

(US\$/Unit) and Gross Margin (2018-2023)

Table 177. Turck Main Business

Table 178. Turck Latest Developments

Table 179. JVL Basic Information, Multi Turn Encoder Manufacturing Base, Sales Area

and Its Competitors

Table 180. JVL Multi Turn Encoder Product Portfolios and Specifications

Table 181. JVL Multi Turn Encoder Sales (K Units), Revenue (\$ Million), Price

(US\$/Unit) and Gross Margin (2018-2023)

Table 182. JVL Main Business

Table 183. JVL Latest Developments

Table 184. SICK Basic Information, Multi Turn Encoder Manufacturing Base, Sales Area

and Its Competitors

Table 185. SICK Multi Turn Encoder Product Portfolios and Specifications

Table 186. SICK Multi Turn Encoder Sales (K Units), Revenue (\$ Million), Price

(US\$/Unit) and Gross Margin (2018-2023)

Table 187. SICK Main Business

Table 188. SICK Latest Developments

Table 189. Eltra Spa Basic Information, Multi Turn Encoder Manufacturing Base, Sales

Area and Its Competitors



Table 190. Eltra Spa Multi Turn Encoder Product Portfolios and Specifications

Table 191. Eltra Spa Multi Turn Encoder Sales (K Units), Revenue (\$ Million), Price

(US\$/Unit) and Gross Margin (2018-2023)

Table 192. Eltra Spa Main Business

Table 193. Eltra Spa Latest Developments

Table 194. Nikon Basic Information, Multi Turn Encoder Manufacturing Base, Sales

Area and Its Competitors

Table 195. Nikon Multi Turn Encoder Product Portfolios and Specifications

Table 196. Nikon Multi Turn Encoder Sales (K Units), Revenue (\$ Million), Price

(US\$/Unit) and Gross Margin (2018-2023)

Table 197. Nikon Main Business

Table 198. Nikon Latest Developments

Table 199. Hohner Automation Basic Information, Multi Turn Encoder Manufacturing

Base, Sales Area and Its Competitors

Table 200. Hohner Automation Multi Turn Encoder Product Portfolios and Specifications

Table 201. Hohner Automation Multi Turn Encoder Sales (K Units), Revenue (\$ Million),

Price (US\$/Unit) and Gross Margin (2018-2023)

Table 202. Hohner Automation Main Business

Table 203. Hohner Automation Latest Developments

Table 204. Idencoder Basic Information, Multi Turn Encoder Manufacturing Base, Sales

Area and Its Competitors

Table 205. Idencoder Multi Turn Encoder Product Portfolios and Specifications

Table 206. Idencoder Multi Turn Encoder Sales (K Units), Revenue (\$ Million), Price

(US\$/Unit) and Gross Margin (2018-2023)

Table 207. Idencoder Main Business

Table 208. Idencoder Latest Developments



List Of Figures

LIST OF FIGURES

- Figure 1. Picture of Multi Turn Encoder
- Figure 2. Multi Turn Encoder Report Years Considered
- Figure 3. Research Objectives
- Figure 4. Research Methodology
- Figure 5. Research Process and Data Source
- Figure 6. Global Multi Turn Encoder Sales Growth Rate 2018-2029 (K Units)
- Figure 7. Global Multi Turn Encoder Revenue Growth Rate 2018-2029 (\$ Millions)
- Figure 8. Multi Turn Encoder Sales by Region (2018, 2022 & 2029) & (\$ Millions)
- Figure 9. Product Picture of Battery Back Up
- Figure 10. Product Picture of Geared
- Figure 11. Product Picture of Wiegand-Sensor
- Figure 12. Global Multi Turn Encoder Sales Market Share by Type in 2022
- Figure 13. Global Multi Turn Encoder Revenue Market Share by Type (2018-2023)
- Figure 14. Multi Turn Encoder Consumed in Robot Joints
- Figure 15. Global Multi Turn Encoder Market: Robot Joints (2018-2023) & (K Units)
- Figure 16. Multi Turn Encoder Consumed in Servo Motors
- Figure 17. Global Multi Turn Encoder Market: Servo Motors (2018-2023) & (K Units)
- Figure 18. Multi Turn Encoder Consumed in Wind Turbine
- Figure 19. Global Multi Turn Encoder Market: Wind Turbine (2018-2023) & (K Units)
- Figure 20. Multi Turn Encoder Consumed in Cranes
- Figure 21. Global Multi Turn Encoder Market: Cranes (2018-2023) & (K Units)
- Figure 22. Multi Turn Encoder Consumed in Others
- Figure 23. Global Multi Turn Encoder Market: Others (2018-2023) & (K Units)
- Figure 24. Global Multi Turn Encoder Sales Market Share by Application (2022)
- Figure 25. Global Multi Turn Encoder Revenue Market Share by Application in 2022
- Figure 26. Multi Turn Encoder Sales Market by Company in 2022 (K Units)
- Figure 27. Global Multi Turn Encoder Sales Market Share by Company in 2022
- Figure 28. Multi Turn Encoder Revenue Market by Company in 2022 (\$ Million)
- Figure 29. Global Multi Turn Encoder Revenue Market Share by Company in 2022
- Figure 30. Global Multi Turn Encoder Sales Market Share by Geographic Region (2018-2023)
- Figure 31. Global Multi Turn Encoder Revenue Market Share by Geographic Region in 2022
- Figure 32. Americas Multi Turn Encoder Sales 2018-2023 (K Units)
- Figure 33. Americas Multi Turn Encoder Revenue 2018-2023 (\$ Millions)



- Figure 34. APAC Multi Turn Encoder Sales 2018-2023 (K Units)
- Figure 35. APAC Multi Turn Encoder Revenue 2018-2023 (\$ Millions)
- Figure 36. Europe Multi Turn Encoder Sales 2018-2023 (K Units)
- Figure 37. Europe Multi Turn Encoder Revenue 2018-2023 (\$ Millions)
- Figure 38. Middle East & Africa Multi Turn Encoder Sales 2018-2023 (K Units)
- Figure 39. Middle East & Africa Multi Turn Encoder Revenue 2018-2023 (\$ Millions)
- Figure 40. Americas Multi Turn Encoder Sales Market Share by Country in 2022
- Figure 41. Americas Multi Turn Encoder Revenue Market Share by Country in 2022
- Figure 42. Americas Multi Turn Encoder Sales Market Share by Type (2018-2023)
- Figure 43. Americas Multi Turn Encoder Sales Market Share by Application (2018-2023)
- Figure 44. United States Multi Turn Encoder Revenue Growth 2018-2023 (\$ Millions)
- Figure 45. Canada Multi Turn Encoder Revenue Growth 2018-2023 (\$ Millions)
- Figure 46. Mexico Multi Turn Encoder Revenue Growth 2018-2023 (\$ Millions)
- Figure 47. Brazil Multi Turn Encoder Revenue Growth 2018-2023 (\$ Millions)
- Figure 48. APAC Multi Turn Encoder Sales Market Share by Region in 2022
- Figure 49. APAC Multi Turn Encoder Revenue Market Share by Regions in 2022
- Figure 50. APAC Multi Turn Encoder Sales Market Share by Type (2018-2023)
- Figure 51. APAC Multi Turn Encoder Sales Market Share by Application (2018-2023)
- Figure 52. China Multi Turn Encoder Revenue Growth 2018-2023 (\$ Millions)
- Figure 53. Japan Multi Turn Encoder Revenue Growth 2018-2023 (\$ Millions)
- Figure 54. South Korea Multi Turn Encoder Revenue Growth 2018-2023 (\$ Millions)
- Figure 55. Southeast Asia Multi Turn Encoder Revenue Growth 2018-2023 (\$ Millions)
- Figure 56. India Multi Turn Encoder Revenue Growth 2018-2023 (\$ Millions)
- Figure 57. Australia Multi Turn Encoder Revenue Growth 2018-2023 (\$ Millions)
- Figure 58. China Taiwan Multi Turn Encoder Revenue Growth 2018-2023 (\$ Millions)
- Figure 59. Europe Multi Turn Encoder Sales Market Share by Country in 2022
- Figure 60. Europe Multi Turn Encoder Revenue Market Share by Country in 2022
- Figure 61. Europe Multi Turn Encoder Sales Market Share by Type (2018-2023)
- Figure 62. Europe Multi Turn Encoder Sales Market Share by Application (2018-2023)
- Figure 63. Germany Multi Turn Encoder Revenue Growth 2018-2023 (\$ Millions)
- Figure 64. France Multi Turn Encoder Revenue Growth 2018-2023 (\$ Millions)
- Figure 65. UK Multi Turn Encoder Revenue Growth 2018-2023 (\$ Millions)
- Figure 66. Italy Multi Turn Encoder Revenue Growth 2018-2023 (\$ Millions)
- Figure 67. Russia Multi Turn Encoder Revenue Growth 2018-2023 (\$ Millions)
- Figure 68. Middle East & Africa Multi Turn Encoder Sales Market Share by Country in 2022
- Figure 69. Middle East & Africa Multi Turn Encoder Revenue Market Share by Country in 2022
- Figure 70. Middle East & Africa Multi Turn Encoder Sales Market Share by Type



(2018-2023)

Figure 71. Middle East & Africa Multi Turn Encoder Sales Market Share by Application (2018-2023)

Figure 72. Egypt Multi Turn Encoder Revenue Growth 2018-2023 (\$ Millions)

Figure 73. South Africa Multi Turn Encoder Revenue Growth 2018-2023 (\$ Millions)

Figure 74. Israel Multi Turn Encoder Revenue Growth 2018-2023 (\$ Millions)

Figure 75. Turkey Multi Turn Encoder Revenue Growth 2018-2023 (\$ Millions)

Figure 76. GCC Country Multi Turn Encoder Revenue Growth 2018-2023 (\$ Millions)

Figure 77. Manufacturing Cost Structure Analysis of Multi Turn Encoder in 2022

Figure 78. Manufacturing Process Analysis of Multi Turn Encoder

Figure 79. Industry Chain Structure of Multi Turn Encoder

Figure 80. Channels of Distribution

Figure 81. Global Multi Turn Encoder Sales Market Forecast by Region (2024-2029)

Figure 82. Global Multi Turn Encoder Revenue Market Share Forecast by Region (2024-2029)

Figure 83. Global Multi Turn Encoder Sales Market Share Forecast by Type (2024-2029)

Figure 84. Global Multi Turn Encoder Revenue Market Share Forecast by Type (2024-2029)

Figure 85. Global Multi Turn Encoder Sales Market Share Forecast by Application (2024-2029)

Figure 86. Global Multi Turn Encoder Revenue Market Share Forecast by Application (2024-2029)



I would like to order

Product name: Global Multi Turn Encoder Market Growth 2023-2029

Product link: https://marketpublishers.com/r/G5123A1147DEEN.html

Price: US\$ 3,660.00 (Single User License / Electronic Delivery)

If you want to order Corporate License or Hard Copy, please, contact our Customer

Service:

info@marketpublishers.com

Payment

First name: Last name:

To pay by Credit Card (Visa, MasterCard, American Express, PayPal), please, click button on product page https://marketpublishers.com/r/G5123A1147DEEN.html

To pay by Wire Transfer, please, fill in your contact details in the form below:

Email:	
Company:	
Address:	
City:	
Zip code:	
Country:	
Tel:	
Fax:	
Your message:	
	**All fields are required
	Custumer signature

To place an order via fax simply print this form, fill in the information below and fax the completed form to +44 20 7900 3970

& Conditions at https://marketpublishers.com/docs/terms.html

Please, note that by ordering from marketpublishers.com you are agreeing to our Terms