

Global MTT Cell Proliferation and Cytotoxicity Assay Kit Market Growth 2024-2030

https://marketpublishers.com/r/G5246472695DEN.html

Date: July 2024

Pages: 140

Price: US\$ 3,660.00 (Single User License)

ID: G5246472695DEN

Abstracts

The report requires updating with new data and is sent in 48 hours after order is placed.

MTT Cell Proliferation and Cytotoxicity Assay Kit is a very classic cell proliferation and cytotoxicity assay kit, which is widely used in the detection of cell proliferation and cytotoxicity. MTT can be reduced by some dehydrogenases in mitochondria to generate a crystalline dark purple product, formazan. In the presence of a specific solvent, it can be completely dissolved. Then the absorbance near the wavelength of 570nm can be measured by an enzyme reader. The more and faster the cell proliferation, the higher the absorbance; the greater the cytotoxicity, the lower the absorbance.

The global MTT Cell Proliferation and Cytotoxicity Assay Kit market size is projected to grow from US\$ million in 2024 to US\$ million in 2030; it is expected to grow at a CAGR of %from 2024 to 2030.

LP Information, Inc. (LPI) 'newest research report, the "MTT Cell Proliferation and Cytotoxicity Assay Kit Industry Forecast" looks at past sales and reviews total world MTT Cell Proliferation and Cytotoxicity Assay Kit sales in 2023, providing a comprehensive analysis by region and market sector of projected MTT Cell Proliferation and Cytotoxicity Assay Kit sales for 2024 through 2030. With MTT Cell Proliferation and Cytotoxicity Assay Kit sales broken down by region, market sector and sub-sector, this report provides a detailed analysis in US\$ millions of the world MTT Cell Proliferation and Cytotoxicity Assay Kit industry.

This Insight Report provides a comprehensive analysis of the global MTT Cell Proliferation and Cytotoxicity Assay Kit landscape and highlights key trends related to product segmentation, company formation, revenue, and market share, latest



development, and M&A activity. This report also analyzes the strategies of leading global companies with a focus on MTT Cell Proliferation and Cytotoxicity Assay Kit portfolios and capabilities, market entry strategies, market positions, and geographic footprints, to better understand these firms' unique position in an accelerating global MTT Cell Proliferation and Cytotoxicity Assay Kit market.

This Insight Report evaluates the key market trends, drivers, and affecting factors shaping the global outlook for MTT Cell Proliferation and Cytotoxicity Assay Kit and breaks down the forecast by Type, by Application, geography, and market size to highlight emerging pockets of opportunity. With a transparent methodology based on hundreds of bottom-up qualitative and quantitative market inputs, this study forecast offers a highly nuanced view of the current state and future trajectory in the global MTT Cell Proliferation and Cytotoxicity Assay Kit.

United States market for MTT Cell Proliferation and Cytotoxicity Assay Kit is estimated to increase from US\$ million in 2023 to US\$ million by 2030, at a CAGR of % from 2024 through 2030.

China market for MTT Cell Proliferation and Cytotoxicity Assay Kit is estimated to increase from US\$ million in 2023 to US\$ million by 2030, at a CAGR of % from 2024 through 2030.

Europe market for MTT Cell Proliferation and Cytotoxicity Assay Kit is estimated to increase from US\$ million in 2023 to US\$ million by 2030, at a CAGR of % from 2024 through 2030.

Global key MTT Cell Proliferation and Cytotoxicity Assay Kit players cover Promega, Sigma-Aldrich, Thermo Fisher, Beyotime, Bio-rad, etc. In terms of revenue, the global two largest companies occupied for a share nearly

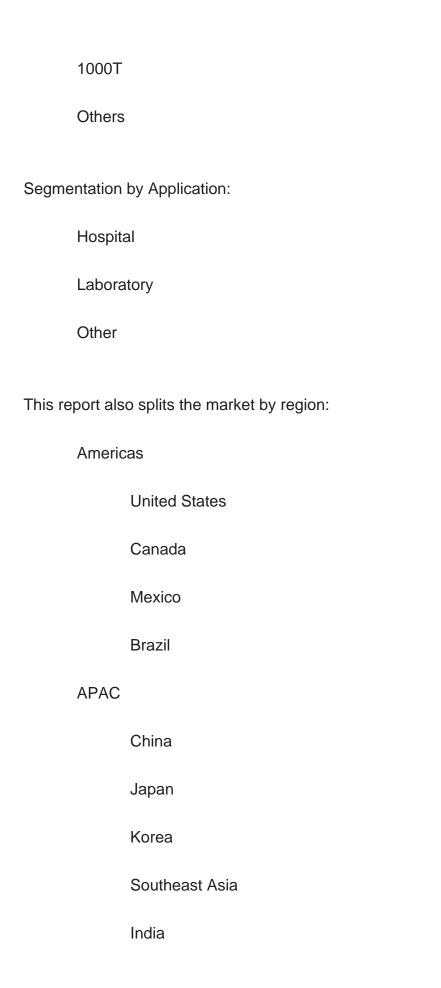
% in 2023.

This report presents a comprehensive overview, market shares, and growth opportunities of MTT Cell Proliferation and Cytotoxicity Assay Kit market by product type, application, key manufacturers and key regions and countries.

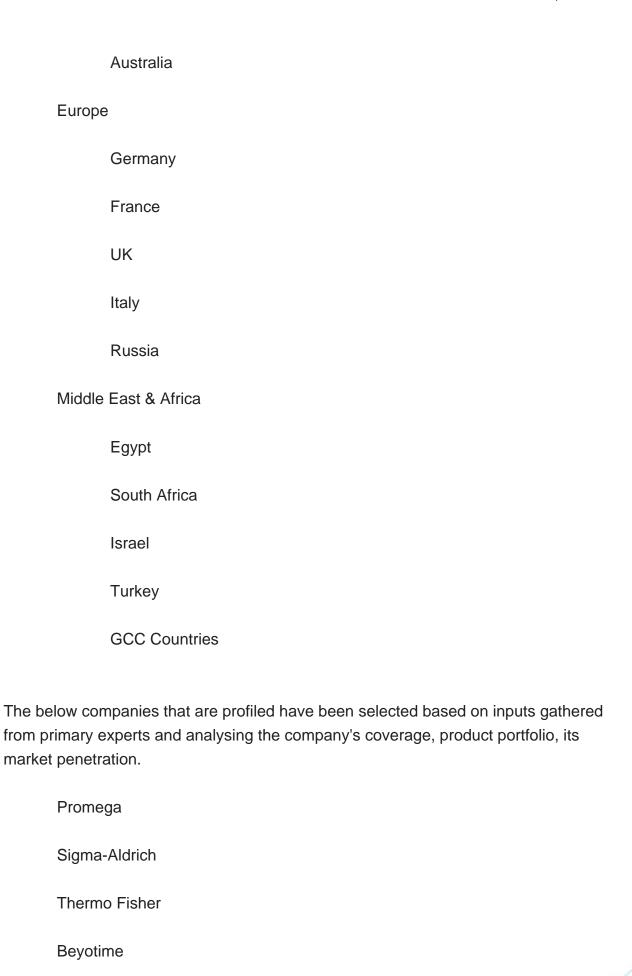
Segmentation by Type:

500T

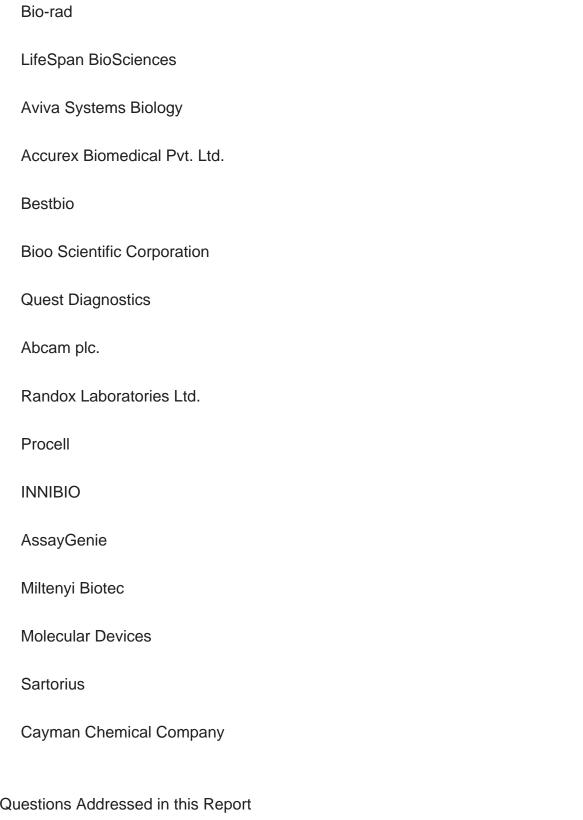












Key Questions Addressed in this Report

What is the 10-year outlook for the global MTT Cell Proliferation and Cytotoxicity Assay Kit market?

What factors are driving MTT Cell Proliferation and Cytotoxicity Assay Kit market



growth, globally and by region?

Which technologies are poised for the fastest growth by market and region?

How do MTT Cell Proliferation and Cytotoxicity Assay Kit market opportunities vary by end market size?

How does MTT Cell Proliferation and Cytotoxicity Assay Kit break out by Type, by Application?



Contents

1 SCOPE OF THE REPORT

- 1.1 Market Introduction
- 1.2 Years Considered
- 1.3 Research Objectives
- 1.4 Market Research Methodology
- 1.5 Research Process and Data Source
- 1.6 Economic Indicators
- 1.7 Currency Considered
- 1.8 Market Estimation Caveats

2 EXECUTIVE SUMMARY

- 2.1 World Market Overview
 - 2.1.1 Global MTT Cell Proliferation and Cytotoxicity Assay Kit Annual Sales 2019-2030
- 2.1.2 World Current & Future Analysis for MTT Cell Proliferation and Cytotoxicity Assay Kit by Geographic Region, 2019, 2023 & 2030
- 2.1.3 World Current & Future Analysis for MTT Cell Proliferation and Cytotoxicity Assay Kit by Country/Region, 2019, 2023 & 2030
- 2.2 MTT Cell Proliferation and Cytotoxicity Assay Kit Segment by Type
 - 2.2.1 500T
 - 2.2.2 1000T
 - 2.2.3 Others
- 2.3 MTT Cell Proliferation and Cytotoxicity Assay Kit Sales by Type
- 2.3.1 Global MTT Cell Proliferation and Cytotoxicity Assay Kit Sales Market Share by Type (2019-2024)
- 2.3.2 Global MTT Cell Proliferation and Cytotoxicity Assay Kit Revenue and Market Share by Type (2019-2024)
- 2.3.3 Global MTT Cell Proliferation and Cytotoxicity Assay Kit Sale Price by Type (2019-2024)
- 2.4 MTT Cell Proliferation and Cytotoxicity Assay Kit Segment by Application
 - 2.4.1 Hospital
 - 2.4.2 Laboratory
 - 2.4.3 Other
- 2.5 MTT Cell Proliferation and Cytotoxicity Assay Kit Sales by Application
- 2.5.1 Global MTT Cell Proliferation and Cytotoxicity Assay Kit Sale Market Share by Application (2019-2024)



- 2.5.2 Global MTT Cell Proliferation and Cytotoxicity Assay Kit Revenue and Market Share by Application (2019-2024)
- 2.5.3 Global MTT Cell Proliferation and Cytotoxicity Assay Kit Sale Price by Application (2019-2024)

3 GLOBAL BY COMPANY

- 3.1 Global MTT Cell Proliferation and Cytotoxicity Assay Kit Breakdown Data by Company
- 3.1.1 Global MTT Cell Proliferation and Cytotoxicity Assay Kit Annual Sales by Company (2019-2024)
- 3.1.2 Global MTT Cell Proliferation and Cytotoxicity Assay Kit Sales Market Share by Company (2019-2024)
- 3.2 Global MTT Cell Proliferation and Cytotoxicity Assay Kit Annual Revenue by Company (2019-2024)
- 3.2.1 Global MTT Cell Proliferation and Cytotoxicity Assay Kit Revenue by Company (2019-2024)
- 3.2.2 Global MTT Cell Proliferation and Cytotoxicity Assay Kit Revenue Market Share by Company (2019-2024)
- 3.3 Global MTT Cell Proliferation and Cytotoxicity Assay Kit Sale Price by Company
- 3.4 Key Manufacturers MTT Cell Proliferation and Cytotoxicity Assay Kit Producing Area Distribution, Sales Area, Product Type
- 3.4.1 Key Manufacturers MTT Cell Proliferation and Cytotoxicity Assay Kit Product Location Distribution
- 3.4.2 Players MTT Cell Proliferation and Cytotoxicity Assay Kit Products Offered
- 3.5 Market Concentration Rate Analysis
 - 3.5.1 Competition Landscape Analysis
 - 3.5.2 Concentration Ratio (CR3, CR5 and CR10) & (2019-2024)
- 3.6 New Products and Potential Entrants
- 3.7 Market M&A Activity & Strategy

4 WORLD HISTORIC REVIEW FOR MTT CELL PROLIFERATION AND CYTOTOXICITY ASSAY KIT BY GEOGRAPHIC REGION

- 4.1 World Historic MTT Cell Proliferation and Cytotoxicity Assay Kit Market Size by Geographic Region (2019-2024)
- 4.1.1 Global MTT Cell Proliferation and Cytotoxicity Assay Kit Annual Sales by Geographic Region (2019-2024)
 - 4.1.2 Global MTT Cell Proliferation and Cytotoxicity Assay Kit Annual Revenue by



Geographic Region (2019-2024)

- 4.2 World Historic MTT Cell Proliferation and Cytotoxicity Assay Kit Market Size by Country/Region (2019-2024)
- 4.2.1 Global MTT Cell Proliferation and Cytotoxicity Assay Kit Annual Sales by Country/Region (2019-2024)
- 4.2.2 Global MTT Cell Proliferation and Cytotoxicity Assay Kit Annual Revenue by Country/Region (2019-2024)
- 4.3 Americas MTT Cell Proliferation and Cytotoxicity Assay Kit Sales Growth
- 4.4 APAC MTT Cell Proliferation and Cytotoxicity Assay Kit Sales Growth
- 4.5 Europe MTT Cell Proliferation and Cytotoxicity Assay Kit Sales Growth
- 4.6 Middle East & Africa MTT Cell Proliferation and Cytotoxicity Assay Kit Sales Growth

5 AMERICAS

- 5.1 Americas MTT Cell Proliferation and Cytotoxicity Assay Kit Sales by Country
- 5.1.1 Americas MTT Cell Proliferation and Cytotoxicity Assay Kit Sales by Country (2019-2024)
- 5.1.2 Americas MTT Cell Proliferation and Cytotoxicity Assay Kit Revenue by Country (2019-2024)
- 5.2 Americas MTT Cell Proliferation and Cytotoxicity Assay Kit Sales by Type (2019-2024)
- 5.3 Americas MTT Cell Proliferation and Cytotoxicity Assay Kit Sales by Application (2019-2024)
- 5.4 United States
- 5.5 Canada
- 5.6 Mexico
- 5.7 Brazil

6 APAC

- 6.1 APAC MTT Cell Proliferation and Cytotoxicity Assay Kit Sales by Region
- 6.1.1 APAC MTT Cell Proliferation and Cytotoxicity Assay Kit Sales by Region (2019-2024)
- 6.1.2 APAC MTT Cell Proliferation and Cytotoxicity Assay Kit Revenue by Region (2019-2024)
- 6.2 APAC MTT Cell Proliferation and Cytotoxicity Assay Kit Sales by Type (2019-2024)
- 6.3 APAC MTT Cell Proliferation and Cytotoxicity Assay Kit Sales by Application (2019-2024)
- 6.4 China



- 6.5 Japan
- 6.6 South Korea
- 6.7 Southeast Asia
- 6.8 India
- 6.9 Australia
- 6.10 China Taiwan

7 EUROPE

- 7.1 Europe MTT Cell Proliferation and Cytotoxicity Assay Kit by Country
- 7.1.1 Europe MTT Cell Proliferation and Cytotoxicity Assay Kit Sales by Country (2019-2024)
- 7.1.2 Europe MTT Cell Proliferation and Cytotoxicity Assay Kit Revenue by Country (2019-2024)
- 7.2 Europe MTT Cell Proliferation and Cytotoxicity Assay Kit Sales by Type (2019-2024)
- 7.3 Europe MTT Cell Proliferation and Cytotoxicity Assay Kit Sales by Application (2019-2024)
- 7.4 Germany
- 7.5 France
- 7.6 UK
- 7.7 Italy
- 7.8 Russia

8 MIDDLE EAST & AFRICA

- 8.1 Middle East & Africa MTT Cell Proliferation and Cytotoxicity Assay Kit by Country
- 8.1.1 Middle East & Africa MTT Cell Proliferation and Cytotoxicity Assay Kit Sales by Country (2019-2024)
- 8.1.2 Middle East & Africa MTT Cell Proliferation and Cytotoxicity Assay Kit Revenue by Country (2019-2024)
- 8.2 Middle East & Africa MTT Cell Proliferation and Cytotoxicity Assay Kit Sales by Type (2019-2024)
- 8.3 Middle East & Africa MTT Cell Proliferation and Cytotoxicity Assay Kit Sales by Application (2019-2024)
- 8.4 Egypt
- 8.5 South Africa
- 8.6 Israel
- 8.7 Turkey
- 8.8 GCC Countries



9 MARKET DRIVERS, CHALLENGES AND TRENDS

- 9.1 Market Drivers & Growth Opportunities
- 9.2 Market Challenges & Risks
- 9.3 Industry Trends

10 MANUFACTURING COST STRUCTURE ANALYSIS

- 10.1 Raw Material and Suppliers
- 10.2 Manufacturing Cost Structure Analysis of MTT Cell Proliferation and Cytotoxicity Assay Kit
- 10.3 Manufacturing Process Analysis of MTT Cell Proliferation and Cytotoxicity Assay Kit
- 10.4 Industry Chain Structure of MTT Cell Proliferation and Cytotoxicity Assay Kit

11 MARKETING, DISTRIBUTORS AND CUSTOMER

- 11.1 Sales Channel
 - 11.1.1 Direct Channels
 - 11.1.2 Indirect Channels
- 11.2 MTT Cell Proliferation and Cytotoxicity Assay Kit Distributors
- 11.3 MTT Cell Proliferation and Cytotoxicity Assay Kit Customer

12 WORLD FORECAST REVIEW FOR MTT CELL PROLIFERATION AND CYTOTOXICITY ASSAY KIT BY GEOGRAPHIC REGION

- 12.1 Global MTT Cell Proliferation and Cytotoxicity Assay Kit Market Size Forecast by Region
- 12.1.1 Global MTT Cell Proliferation and Cytotoxicity Assay Kit Forecast by Region (2025-2030)
- 12.1.2 Global MTT Cell Proliferation and Cytotoxicity Assay Kit Annual Revenue Forecast by Region (2025-2030)
- 12.2 Americas Forecast by Country (2025-2030)
- 12.3 APAC Forecast by Region (2025-2030)
- 12.4 Europe Forecast by Country (2025-2030)
- 12.5 Middle East & Africa Forecast by Country (2025-2030)
- 12.6 Global MTT Cell Proliferation and Cytotoxicity Assay Kit Forecast by Type (2025-2030)



12.7 Global MTT Cell Proliferation and Cytotoxicity Assay Kit Forecast by Application (2025-2030)

13 KEY PLAYERS ANALYSIS

- 13.1 Promega
 - 13.1.1 Promega Company Information
- 13.1.2 Promega MTT Cell Proliferation and Cytotoxicity Assay Kit Product Portfolios and Specifications
- 13.1.3 Promega MTT Cell Proliferation and Cytotoxicity Assay Kit Sales, Revenue, Price and Gross Margin (2019-2024)
 - 13.1.4 Promega Main Business Overview
 - 13.1.5 Promega Latest Developments
- 13.2 Sigma-Aldrich
 - 13.2.1 Sigma-Aldrich Company Information
- 13.2.2 Sigma-Aldrich MTT Cell Proliferation and Cytotoxicity Assay Kit Product Portfolios and Specifications
- 13.2.3 Sigma-Aldrich MTT Cell Proliferation and Cytotoxicity Assay Kit Sales, Revenue, Price and Gross Margin (2019-2024)
 - 13.2.4 Sigma-Aldrich Main Business Overview
 - 13.2.5 Sigma-Aldrich Latest Developments
- 13.3 Thermo Fisher
 - 13.3.1 Thermo Fisher Company Information
- 13.3.2 Thermo Fisher MTT Cell Proliferation and Cytotoxicity Assay Kit Product Portfolios and Specifications
- 13.3.3 Thermo Fisher MTT Cell Proliferation and Cytotoxicity Assay Kit Sales, Revenue, Price and Gross Margin (2019-2024)
 - 13.3.4 Thermo Fisher Main Business Overview
 - 13.3.5 Thermo Fisher Latest Developments
- 13.4 Beyotime
 - 13.4.1 Beyotime Company Information
- 13.4.2 Beyotime MTT Cell Proliferation and Cytotoxicity Assay Kit Product Portfolios and Specifications
- 13.4.3 Beyotime MTT Cell Proliferation and Cytotoxicity Assay Kit Sales, Revenue, Price and Gross Margin (2019-2024)
 - 13.4.4 Beyotime Main Business Overview
 - 13.4.5 Beyotime Latest Developments
- 13.5 Bio-rad
- 13.5.1 Bio-rad Company Information



- 13.5.2 Bio-rad MTT Cell Proliferation and Cytotoxicity Assay Kit Product Portfolios and Specifications
- 13.5.3 Bio-rad MTT Cell Proliferation and Cytotoxicity Assay Kit Sales, Revenue, Price and Gross Margin (2019-2024)
 - 13.5.4 Bio-rad Main Business Overview
 - 13.5.5 Bio-rad Latest Developments
- 13.6 LifeSpan BioSciences
 - 13.6.1 LifeSpan BioSciences Company Information
- 13.6.2 LifeSpan BioSciences MTT Cell Proliferation and Cytotoxicity Assay Kit Product Portfolios and Specifications
- 13.6.3 LifeSpan BioSciences MTT Cell Proliferation and Cytotoxicity Assay Kit Sales, Revenue, Price and Gross Margin (2019-2024)
- 13.6.4 LifeSpan BioSciences Main Business Overview
- 13.6.5 LifeSpan BioSciences Latest Developments
- 13.7 Aviva Systems Biology
 - 13.7.1 Aviva Systems Biology Company Information
- 13.7.2 Aviva Systems Biology MTT Cell Proliferation and Cytotoxicity Assay Kit Product Portfolios and Specifications
- 13.7.3 Aviva Systems Biology MTT Cell Proliferation and Cytotoxicity Assay Kit Sales, Revenue, Price and Gross Margin (2019-2024)
 - 13.7.4 Aviva Systems Biology Main Business Overview
 - 13.7.5 Aviva Systems Biology Latest Developments
- 13.8 Accurex Biomedical Pvt. Ltd.
 - 13.8.1 Accurex Biomedical Pvt. Ltd. Company Information
- 13.8.2 Accurex Biomedical Pvt. Ltd. MTT Cell Proliferation and Cytotoxicity Assay Kit Product Portfolios and Specifications
- 13.8.3 Accurex Biomedical Pvt. Ltd. MTT Cell Proliferation and Cytotoxicity Assay Kit Sales, Revenue, Price and Gross Margin (2019-2024)
 - 13.8.4 Accurex Biomedical Pvt. Ltd. Main Business Overview
- 13.8.5 Accurex Biomedical Pvt. Ltd. Latest Developments
- 13.9 Bestbio
 - 13.9.1 Bestbio Company Information
- 13.9.2 Bestbio MTT Cell Proliferation and Cytotoxicity Assay Kit Product Portfolios and Specifications
- 13.9.3 Bestbio MTT Cell Proliferation and Cytotoxicity Assay Kit Sales, Revenue, Price and Gross Margin (2019-2024)
 - 13.9.4 Bestbio Main Business Overview
 - 13.9.5 Bestbio Latest Developments
- 13.10 Bioo Scientific Corporation



- 13.10.1 Bioo Scientific Corporation Company Information
- 13.10.2 Bioo Scientific Corporation MTT Cell Proliferation and Cytotoxicity Assay Kit Product Portfolios and Specifications
- 13.10.3 Bioo Scientific Corporation MTT Cell Proliferation and Cytotoxicity Assay Kit Sales, Revenue, Price and Gross Margin (2019-2024)
 - 13.10.4 Bioo Scientific Corporation Main Business Overview
 - 13.10.5 Bioo Scientific Corporation Latest Developments
- 13.11 Quest Diagnostics
 - 13.11.1 Quest Diagnostics Company Information
- 13.11.2 Quest Diagnostics MTT Cell Proliferation and Cytotoxicity Assay Kit Product Portfolios and Specifications
- 13.11.3 Quest Diagnostics MTT Cell Proliferation and Cytotoxicity Assay Kit Sales, Revenue, Price and Gross Margin (2019-2024)
- 13.11.4 Quest Diagnostics Main Business Overview
- 13.11.5 Quest Diagnostics Latest Developments
- 13.12 Abcam plc.
 - 13.12.1 Abcam plc. Company Information
- 13.12.2 Abcam plc. MTT Cell Proliferation and Cytotoxicity Assay Kit Product Portfolios and Specifications
- 13.12.3 Abcam plc. MTT Cell Proliferation and Cytotoxicity Assay Kit Sales, Revenue, Price and Gross Margin (2019-2024)
 - 13.12.4 Abcam plc. Main Business Overview
 - 13.12.5 Abcam plc. Latest Developments
- 13.13 Randox Laboratories Ltd.
 - 13.13.1 Randox Laboratories Ltd. Company Information
- 13.13.2 Randox Laboratories Ltd. MTT Cell Proliferation and Cytotoxicity Assay Kit Product Portfolios and Specifications
- 13.13.3 Randox Laboratories Ltd. MTT Cell Proliferation and Cytotoxicity Assay Kit Sales, Revenue, Price and Gross Margin (2019-2024)
 - 13.13.4 Randox Laboratories Ltd. Main Business Overview
 - 13.13.5 Randox Laboratories Ltd. Latest Developments
- 13.14 Procell
 - 13.14.1 Procell Company Information
- 13.14.2 Procell MTT Cell Proliferation and Cytotoxicity Assay Kit Product Portfolios and Specifications
- 13.14.3 Procell MTT Cell Proliferation and Cytotoxicity Assay Kit Sales, Revenue, Price and Gross Margin (2019-2024)
 - 13.14.4 Procell Main Business Overview
 - 13.14.5 Procell Latest Developments



- **13.15 INNIBIO**
 - 13.15.1 INNIBIO Company Information
- 13.15.2 INNIBIO MTT Cell Proliferation and Cytotoxicity Assay Kit Product Portfolios and Specifications
- 13.15.3 INNIBIO MTT Cell Proliferation and Cytotoxicity Assay Kit Sales, Revenue, Price and Gross Margin (2019-2024)
 - 13.15.4 INNIBIO Main Business Overview
 - 13.15.5 INNIBIO Latest Developments
- 13.16 AssayGenie
 - 13.16.1 AssayGenie Company Information
- 13.16.2 AssayGenie MTT Cell Proliferation and Cytotoxicity Assay Kit Product

Portfolios and Specifications

- 13.16.3 AssayGenie MTT Cell Proliferation and Cytotoxicity Assay Kit Sales, Revenue, Price and Gross Margin (2019-2024)
- 13.16.4 AssayGenie Main Business Overview
- 13.16.5 AssayGenie Latest Developments
- 13.17 Miltenyi Biotec
 - 13.17.1 Miltenyi Biotec Company Information
- 13.17.2 Miltenyi Biotec MTT Cell Proliferation and Cytotoxicity Assay Kit Product Portfolios and Specifications
- 13.17.3 Miltenyi Biotec MTT Cell Proliferation and Cytotoxicity Assay Kit Sales,

Revenue, Price and Gross Margin (2019-2024)

- 13.17.4 Miltenyi Biotec Main Business Overview
- 13.17.5 Miltenyi Biotec Latest Developments
- 13.18 Molecular Devices
 - 13.18.1 Molecular Devices Company Information
- 13.18.2 Molecular Devices MTT Cell Proliferation and Cytotoxicity Assay Kit Product Portfolios and Specifications
- 13.18.3 Molecular Devices MTT Cell Proliferation and Cytotoxicity Assay Kit Sales, Revenue, Price and Gross Margin (2019-2024)
- 13.18.4 Molecular Devices Main Business Overview
- 13.18.5 Molecular Devices Latest Developments
- 13.19 Sartorius
 - 13.19.1 Sartorius Company Information
- 13.19.2 Sartorius MTT Cell Proliferation and Cytotoxicity Assay Kit Product Portfolios and Specifications
- 13.19.3 Sartorius MTT Cell Proliferation and Cytotoxicity Assay Kit Sales, Revenue, Price and Gross Margin (2019-2024)
 - 13.19.4 Sartorius Main Business Overview



- 13.19.5 Sartorius Latest Developments
- 13.20 Cayman Chemical Company
 - 13.20.1 Cayman Chemical Company Company Information
- 13.20.2 Cayman Chemical Company MTT Cell Proliferation and Cytotoxicity Assay Kit Product Portfolios and Specifications
- 13.20.3 Cayman Chemical Company MTT Cell Proliferation and Cytotoxicity Assay Kit Sales, Revenue, Price and Gross Margin (2019-2024)
 - 13.20.4 Cayman Chemical Company Main Business Overview
 - 13.20.5 Cayman Chemical Company Latest Developments

14 RESEARCH FINDINGS AND CONCLUSION



List Of Tables

LIST OF TABLES

Table 1. MTT Cell Proliferation and Cytotoxicity Assay Kit Annual Sales CAGR by Geographic Region (2019, 2023 & 2030) & (\$ millions)

Table 2. MTT Cell Proliferation and Cytotoxicity Assay Kit Annual Sales CAGR by Country/Region (2019, 2023 & 2030) & (\$ millions)

Table 3. Major Players of 500T

Table 4. Major Players of 1000T

Table 5. Major Players of Others

Table 6. Global MTT Cell Proliferation and Cytotoxicity Assay Kit Sales by Type (2019-2024) & (K Units)

Table 7. Global MTT Cell Proliferation and Cytotoxicity Assay Kit Sales Market Share by Type (2019-2024)

Table 8. Global MTT Cell Proliferation and Cytotoxicity Assay Kit Revenue by Type (2019-2024) & (\$ million)

Table 9. Global MTT Cell Proliferation and Cytotoxicity Assay Kit Revenue Market Share by Type (2019-2024)

Table 10. Global MTT Cell Proliferation and Cytotoxicity Assay Kit Sale Price by Type (2019-2024) & (US\$/Unit)

Table 11. Global MTT Cell Proliferation and Cytotoxicity Assay Kit Sale by Application (2019-2024) & (K Units)

Table 12. Global MTT Cell Proliferation and Cytotoxicity Assay Kit Sale Market Share by Application (2019-2024)

Table 13. Global MTT Cell Proliferation and Cytotoxicity Assay Kit Revenue by Application (2019-2024) & (\$ million)

Table 14. Global MTT Cell Proliferation and Cytotoxicity Assay Kit Revenue Market Share by Application (2019-2024)

Table 15. Global MTT Cell Proliferation and Cytotoxicity Assay Kit Sale Price by Application (2019-2024) & (US\$/Unit)

Table 16. Global MTT Cell Proliferation and Cytotoxicity Assay Kit Sales by Company (2019-2024) & (K Units)

Table 17. Global MTT Cell Proliferation and Cytotoxicity Assay Kit Sales Market Share by Company (2019-2024)

Table 18. Global MTT Cell Proliferation and Cytotoxicity Assay Kit Revenue by Company (2019-2024) & (\$ millions)

Table 19. Global MTT Cell Proliferation and Cytotoxicity Assay Kit Revenue Market Share by Company (2019-2024)



- Table 20. Global MTT Cell Proliferation and Cytotoxicity Assay Kit Sale Price by Company (2019-2024) & (US\$/Unit)
- Table 21. Key Manufacturers MTT Cell Proliferation and Cytotoxicity Assay Kit Producing Area Distribution and Sales Area
- Table 22. Players MTT Cell Proliferation and Cytotoxicity Assay Kit Products Offered
- Table 23. MTT Cell Proliferation and Cytotoxicity Assay Kit Concentration Ratio (CR3, CR5 and CR10) & (2019-2024)
- Table 24. New Products and Potential Entrants
- Table 25. Market M&A Activity & Strategy
- Table 26. Global MTT Cell Proliferation and Cytotoxicity Assay Kit Sales by Geographic Region (2019-2024) & (K Units)
- Table 27. Global MTT Cell Proliferation and Cytotoxicity Assay Kit Sales Market Share Geographic Region (2019-2024)
- Table 28. Global MTT Cell Proliferation and Cytotoxicity Assay Kit Revenue by Geographic Region (2019-2024) & (\$ millions)
- Table 29. Global MTT Cell Proliferation and Cytotoxicity Assay Kit Revenue Market Share by Geographic Region (2019-2024)
- Table 30. Global MTT Cell Proliferation and Cytotoxicity Assay Kit Sales by Country/Region (2019-2024) & (K Units)
- Table 31. Global MTT Cell Proliferation and Cytotoxicity Assay Kit Sales Market Share by Country/Region (2019-2024)
- Table 32. Global MTT Cell Proliferation and Cytotoxicity Assay Kit Revenue by Country/Region (2019-2024) & (\$ millions)
- Table 33. Global MTT Cell Proliferation and Cytotoxicity Assay Kit Revenue Market Share by Country/Region (2019-2024)
- Table 34. Americas MTT Cell Proliferation and Cytotoxicity Assay Kit Sales by Country (2019-2024) & (K Units)
- Table 35. Americas MTT Cell Proliferation and Cytotoxicity Assay Kit Sales Market Share by Country (2019-2024)
- Table 36. Americas MTT Cell Proliferation and Cytotoxicity Assay Kit Revenue by Country (2019-2024) & (\$ millions)
- Table 37. Americas MTT Cell Proliferation and Cytotoxicity Assay Kit Sales by Type (2019-2024) & (K Units)
- Table 38. Americas MTT Cell Proliferation and Cytotoxicity Assay Kit Sales by Application (2019-2024) & (K Units)
- Table 39. APAC MTT Cell Proliferation and Cytotoxicity Assay Kit Sales by Region (2019-2024) & (K Units)
- Table 40. APAC MTT Cell Proliferation and Cytotoxicity Assay Kit Sales Market Share by Region (2019-2024)



Table 41. APAC MTT Cell Proliferation and Cytotoxicity Assay Kit Revenue by Region (2019-2024) & (\$ millions)

Table 42. APAC MTT Cell Proliferation and Cytotoxicity Assay Kit Sales by Type (2019-2024) & (K Units)

Table 43. APAC MTT Cell Proliferation and Cytotoxicity Assay Kit Sales by Application (2019-2024) & (K Units)

Table 44. Europe MTT Cell Proliferation and Cytotoxicity Assay Kit Sales by Country (2019-2024) & (K Units)

Table 45. Europe MTT Cell Proliferation and Cytotoxicity Assay Kit Revenue by Country (2019-2024) & (\$ millions)

Table 46. Europe MTT Cell Proliferation and Cytotoxicity Assay Kit Sales by Type (2019-2024) & (K Units)

Table 47. Europe MTT Cell Proliferation and Cytotoxicity Assay Kit Sales by Application (2019-2024) & (K Units)

Table 48. Middle East & Africa MTT Cell Proliferation and Cytotoxicity Assay Kit Sales by Country (2019-2024) & (K Units)

Table 49. Middle East & Africa MTT Cell Proliferation and Cytotoxicity Assay Kit Revenue Market Share by Country (2019-2024)

Table 50. Middle East & Africa MTT Cell Proliferation and Cytotoxicity Assay Kit Sales by Type (2019-2024) & (K Units)

Table 51. Middle East & Africa MTT Cell Proliferation and Cytotoxicity Assay Kit Sales by Application (2019-2024) & (K Units)

Table 52. Key Market Drivers & Growth Opportunities of MTT Cell Proliferation and Cytotoxicity Assay Kit

Table 53. Key Market Challenges & Risks of MTT Cell Proliferation and Cytotoxicity Assay Kit

Table 54. Key Industry Trends of MTT Cell Proliferation and Cytotoxicity Assay Kit

Table 55. MTT Cell Proliferation and Cytotoxicity Assay Kit Raw Material

Table 56. Key Suppliers of Raw Materials

Table 57. MTT Cell Proliferation and Cytotoxicity Assay Kit Distributors List

Table 58. MTT Cell Proliferation and Cytotoxicity Assay Kit Customer List

Table 59. Global MTT Cell Proliferation and Cytotoxicity Assay Kit Sales Forecast by Region (2025-2030) & (K Units)

Table 60. Global MTT Cell Proliferation and Cytotoxicity Assay Kit Revenue Forecast by Region (2025-2030) & (\$ millions)

Table 61. Americas MTT Cell Proliferation and Cytotoxicity Assay Kit Sales Forecast by Country (2025-2030) & (K Units)

Table 62. Americas MTT Cell Proliferation and Cytotoxicity Assay Kit Annual Revenue Forecast by Country (2025-2030) & (\$ millions)



Table 63. APAC MTT Cell Proliferation and Cytotoxicity Assay Kit Sales Forecast by Region (2025-2030) & (K Units)

Table 64. APAC MTT Cell Proliferation and Cytotoxicity Assay Kit Annual Revenue Forecast by Region (2025-2030) & (\$ millions)

Table 65. Europe MTT Cell Proliferation and Cytotoxicity Assay Kit Sales Forecast by Country (2025-2030) & (K Units)

Table 66. Europe MTT Cell Proliferation and Cytotoxicity Assay Kit Revenue Forecast by Country (2025-2030) & (\$ millions)

Table 67. Middle East & Africa MTT Cell Proliferation and Cytotoxicity Assay Kit Sales Forecast by Country (2025-2030) & (K Units)

Table 68. Middle East & Africa MTT Cell Proliferation and Cytotoxicity Assay Kit Revenue Forecast by Country (2025-2030) & (\$ millions)

Table 69. Global MTT Cell Proliferation and Cytotoxicity Assay Kit Sales Forecast by Type (2025-2030) & (K Units)

Table 70. Global MTT Cell Proliferation and Cytotoxicity Assay Kit Revenue Forecast by Type (2025-2030) & (\$ millions)

Table 71. Global MTT Cell Proliferation and Cytotoxicity Assay Kit Sales Forecast by Application (2025-2030) & (K Units)

Table 72. Global MTT Cell Proliferation and Cytotoxicity Assay Kit Revenue Forecast by Application (2025-2030) & (\$ millions)

Table 73. Promega Basic Information, MTT Cell Proliferation and Cytotoxicity Assay Kit Manufacturing Base, Sales Area and Its Competitors

Table 74. Promega MTT Cell Proliferation and Cytotoxicity Assay Kit Product Portfolios and Specifications

Table 75. Promega MTT Cell Proliferation and Cytotoxicity Assay Kit Sales (K Units),

Revenue (\$ Million), Price (US\$/Unit) and Gross Margin (2019-2024)

Table 76. Promega Main Business

Table 77. Promega Latest Developments

Table 78. Sigma-Aldrich Basic Information, MTT Cell Proliferation and Cytotoxicity

Assay Kit Manufacturing Base, Sales Area and Its Competitors

Table 79. Sigma-Aldrich MTT Cell Proliferation and Cytotoxicity Assay Kit Product Portfolios and Specifications

Table 80. Sigma-Aldrich MTT Cell Proliferation and Cytotoxicity Assay Kit Sales (K Units), Revenue (\$ Million), Price (US\$/Unit) and Gross Margin (2019-2024)

Table 81. Sigma-Aldrich Main Business

Table 82. Sigma-Aldrich Latest Developments

Table 83. Thermo Fisher Basic Information, MTT Cell Proliferation and Cytotoxicity

Assay Kit Manufacturing Base, Sales Area and Its Competitors

Table 84. Thermo Fisher MTT Cell Proliferation and Cytotoxicity Assay Kit Product



Portfolios and Specifications

Table 85. Thermo Fisher MTT Cell Proliferation and Cytotoxicity Assay Kit Sales (K

Units), Revenue (\$ Million), Price (US\$/Unit) and Gross Margin (2019-2024)

Table 86. Thermo Fisher Main Business

Table 87. Thermo Fisher Latest Developments

Table 88. Beyotime Basic Information, MTT Cell Proliferation and Cytotoxicity Assay Kit

Manufacturing Base, Sales Area and Its Competitors

Table 89. Beyotime MTT Cell Proliferation and Cytotoxicity Assay Kit Product Portfolios

and Specifications

Table 90. Beyotime MTT Cell Proliferation and Cytotoxicity Assay Kit Sales (K Units),

Revenue (\$ Million), Price (US\$/Unit) and Gross Margin (2019-2024)

Table 91. Beyotime Main Business

Table 92. Beyotime Latest Developments

Table 93. Bio-rad Basic Information, MTT Cell Proliferation and Cytotoxicity Assay Kit

Manufacturing Base, Sales Area and Its Competitors

Table 94. Bio-rad MTT Cell Proliferation and Cytotoxicity Assay Kit Product Portfolios

and Specifications

Table 95. Bio-rad MTT Cell Proliferation and Cytotoxicity Assay Kit Sales (K Units),

Revenue (\$ Million), Price (US\$/Unit) and Gross Margin (2019-2024)

Table 96. Bio-rad Main Business

Table 97. Bio-rad Latest Developments

Table 98. LifeSpan BioSciences Basic Information, MTT Cell Proliferation and

Cytotoxicity Assay Kit Manufacturing Base, Sales Area and Its Competitors

Table 99. LifeSpan BioSciences MTT Cell Proliferation and Cytotoxicity Assay Kit

Product Portfolios and Specifications

Table 100. LifeSpan BioSciences MTT Cell Proliferation and Cytotoxicity Assay Kit

Sales (K Units), Revenue (\$ Million), Price (US\$/Unit) and Gross Margin (2019-2024)

Table 101. LifeSpan BioSciences Main Business

Table 102. LifeSpan BioSciences Latest Developments

Table 103. Aviva Systems Biology Basic Information, MTT Cell Proliferation and

Cytotoxicity Assay Kit Manufacturing Base, Sales Area and Its Competitors

Table 104. Aviva Systems Biology MTT Cell Proliferation and Cytotoxicity Assay Kit

Product Portfolios and Specifications

Table 105. Aviva Systems Biology MTT Cell Proliferation and Cytotoxicity Assay Kit

Sales (K Units), Revenue (\$ Million), Price (US\$/Unit) and Gross Margin (2019-2024)

Table 106. Aviva Systems Biology Main Business

Table 107. Aviva Systems Biology Latest Developments

Table 108. Accurex Biomedical Pvt. Ltd. Basic Information, MTT Cell Proliferation and

Cytotoxicity Assay Kit Manufacturing Base, Sales Area and Its Competitors



Table 109. Accurex Biomedical Pvt. Ltd. MTT Cell Proliferation and Cytotoxicity Assay Kit Product Portfolios and Specifications

Table 110. Accurex Biomedical Pvt. Ltd. MTT Cell Proliferation and Cytotoxicity Assay Kit Sales (K Units), Revenue (\$ Million), Price (US\$/Unit) and Gross Margin (2019-2024)

Table 111. Accurex Biomedical Pvt. Ltd. Main Business

Table 112. Accurex Biomedical Pvt. Ltd. Latest Developments

Table 113. Bestbio Basic Information, MTT Cell Proliferation and Cytotoxicity Assay Kit Manufacturing Base, Sales Area and Its Competitors

Table 114. Bestbio MTT Cell Proliferation and Cytotoxicity Assay Kit Product Portfolios and Specifications

Table 115. Bestbio MTT Cell Proliferation and Cytotoxicity Assay Kit Sales (K Units),

Revenue (\$ Million), Price (US\$/Unit) and Gross Margin (2019-2024)

Table 116. Bestbio Main Business

Table 117. Bestbio Latest Developments

Table 118. Bioo Scientific Corporation Basic Information, MTT Cell Proliferation and

Cytotoxicity Assay Kit Manufacturing Base, Sales Area and Its Competitors

Table 119. Bioo Scientific Corporation MTT Cell Proliferation and Cytotoxicity Assay Kit Product Portfolios and Specifications

Table 120. Bioo Scientific Corporation MTT Cell Proliferation and Cytotoxicity Assay Kit

Sales (K Units), Revenue (\$ Million), Price (US\$/Unit) and Gross Margin (2019-2024)

Table 121. Bioo Scientific Corporation Main Business

Table 122. Bioo Scientific Corporation Latest Developments

Table 123. Quest Diagnostics Basic Information, MTT Cell Proliferation and Cytotoxicity Assay Kit Manufacturing Base, Sales Area and Its Competitors

Table 124. Quest Diagnostics MTT Cell Proliferation and Cytotoxicity Assay Kit Product Portfolios and Specifications

Table 125. Quest Diagnostics MTT Cell Proliferation and Cytotoxicity Assay Kit Sales (K Units), Revenue (\$ Million), Price (US\$/Unit) and Gross Margin (2019-2024)

Table 126. Quest Diagnostics Main Business

Table 127. Quest Diagnostics Latest Developments

Table 128. Abcam plc. Basic Information, MTT Cell Proliferation and Cytotoxicity Assay Kit Manufacturing Base, Sales Area and Its Competitors

Table 129. Abcam plc. MTT Cell Proliferation and Cytotoxicity Assay Kit Product Portfolios and Specifications

Table 130. Abcam plc. MTT Cell Proliferation and Cytotoxicity Assay Kit Sales (K Units), Revenue (\$ Million), Price (US\$/Unit) and Gross Margin (2019-2024)

Table 131. Abcam plc. Main Business

Table 132. Abcam plc. Latest Developments



Table 133. Randox Laboratories Ltd. Basic Information, MTT Cell Proliferation and Cytotoxicity Assay Kit Manufacturing Base, Sales Area and Its Competitors

Table 134. Randox Laboratories Ltd. MTT Cell Proliferation and Cytotoxicity Assay Kit Product Portfolios and Specifications

Table 135. Randox Laboratories Ltd. MTT Cell Proliferation and Cytotoxicity Assay Kit

Sales (K Units), Revenue (\$ Million), Price (US\$/Unit) and Gross Margin (2019-2024)

Table 136. Randox Laboratories Ltd. Main Business

Table 137. Randox Laboratories Ltd. Latest Developments

Table 138. Procell Basic Information, MTT Cell Proliferation and Cytotoxicity Assay Kit Manufacturing Base, Sales Area and Its Competitors

Table 139. Procell MTT Cell Proliferation and Cytotoxicity Assay Kit Product Portfolios and Specifications

Table 140. Procell MTT Cell Proliferation and Cytotoxicity Assay Kit Sales (K Units),

Revenue (\$ Million), Price (US\$/Unit) and Gross Margin (2019-2024)

Table 141. Procell Main Business

Table 142. Procell Latest Developments

Table 143. INNIBIO Basic Information, MTT Cell Proliferation and Cytotoxicity Assay Kit Manufacturing Base, Sales Area and Its Competitors

Table 144. INNIBIO MTT Cell Proliferation and Cytotoxicity Assay Kit Product Portfolios and Specifications

Table 145. INNIBIO MTT Cell Proliferation and Cytotoxicity Assay Kit Sales (K Units),

Revenue (\$ Million), Price (US\$/Unit) and Gross Margin (2019-2024)

Table 146. INNIBIO Main Business

Table 147. INNIBIO Latest Developments

Table 148. AssayGenie Basic Information, MTT Cell Proliferation and Cytotoxicity Assay Kit Manufacturing Base, Sales Area and Its Competitors

Table 149. AssayGenie MTT Cell Proliferation and Cytotoxicity Assay Kit Product Portfolios and Specifications

Table 150. AssayGenie MTT Cell Proliferation and Cytotoxicity Assay Kit Sales (K Units), Revenue (\$ Million), Price (US\$/Unit) and Gross Margin (2019-2024)

Table 151. AssayGenie Main Business

Table 152. AssayGenie Latest Developments

Table 153. Miltenyi Biotec Basic Information, MTT Cell Proliferation and Cytotoxicity Assay Kit Manufacturing Base, Sales Area and Its Competitors

Table 154. Miltenyi Biotec MTT Cell Proliferation and Cytotoxicity Assay Kit Product Portfolios and Specifications

Table 155. Miltenyi Biotec MTT Cell Proliferation and Cytotoxicity Assay Kit Sales (K Units), Revenue (\$ Million), Price (US\$/Unit) and Gross Margin (2019-2024)

Table 156. Miltenyi Biotec Main Business



Table 157. Miltenyi Biotec Latest Developments

Table 158. Molecular Devices Basic Information, MTT Cell Proliferation and Cytotoxicity Assay Kit Manufacturing Base, Sales Area and Its Competitors

Table 159. Molecular Devices MTT Cell Proliferation and Cytotoxicity Assay Kit Product Portfolios and Specifications

Table 160. Molecular Devices MTT Cell Proliferation and Cytotoxicity Assay Kit Sales (K Units), Revenue (\$ Million), Price (US\$/Unit) and Gross Margin (2019-2024)

Table 161. Molecular Devices Main Business

Table 162. Molecular Devices Latest Developments

Table 163. Sartorius Basic Information, MTT Cell Proliferation and Cytotoxicity Assay Kit Manufacturing Base, Sales Area and Its Competitors

Table 164. Sartorius MTT Cell Proliferation and Cytotoxicity Assay Kit Product Portfolios and Specifications

Table 165. Sartorius MTT Cell Proliferation and Cytotoxicity Assay Kit Sales (K Units), Revenue (\$ Million), Price (US\$/Unit) and Gross Margin (2019-2024)

Table 166. Sartorius Main Business

Table 167. Sartorius Latest Developments

Table 168. Cayman Chemical Company Basic Information, MTT Cell Proliferation and Cytotoxicity Assay Kit Manufacturing Base, Sales Area and Its Competitors

Table 169. Cayman Chemical Company MTT Cell Proliferation and Cytotoxicity Assay Kit Product Portfolios and Specifications

Table 170. Cayman Chemical Company MTT Cell Proliferation and Cytotoxicity Assay Kit Sales (K Units), Revenue (\$ Million), Price (US\$/Unit) and Gross Margin (2019-2024)

Table 171. Cayman Chemical Company Main Business

Table 172. Cayman Chemical Company Latest Developments



List Of Figures

LIST OF FIGURES

- Figure 1. Picture of MTT Cell Proliferation and Cytotoxicity Assay Kit
- Figure 2. MTT Cell Proliferation and Cytotoxicity Assay Kit Report Years Considered
- Figure 3. Research Objectives
- Figure 4. Research Methodology
- Figure 5. Research Process and Data Source
- Figure 6. Global MTT Cell Proliferation and Cytotoxicity Assay Kit Sales Growth Rate 2019-2030 (K Units)
- Figure 7. Global MTT Cell Proliferation and Cytotoxicity Assay Kit Revenue Growth Rate 2019-2030 (\$ millions)
- Figure 8. MTT Cell Proliferation and Cytotoxicity Assay Kit Sales by Geographic Region (2019, 2023 & 2030) & (\$ millions)
- Figure 9. MTT Cell Proliferation and Cytotoxicity Assay Kit Sales Market Share by Country/Region (2023)
- Figure 10. MTT Cell Proliferation and Cytotoxicity Assay Kit Sales Market Share by Country/Region (2019, 2023 & 2030)
- Figure 11. Product Picture of 500T
- Figure 12. Product Picture of 1000T
- Figure 13. Product Picture of Others
- Figure 14. Global MTT Cell Proliferation and Cytotoxicity Assay Kit Sales Market Share by Type in 2023
- Figure 15. Global MTT Cell Proliferation and Cytotoxicity Assay Kit Revenue Market Share by Type (2019-2024)
- Figure 16. MTT Cell Proliferation and Cytotoxicity Assay Kit Consumed in Hospital
- Figure 17. Global MTT Cell Proliferation and Cytotoxicity Assay Kit Market: Hospital (2019-2024) & (K Units)
- Figure 18. MTT Cell Proliferation and Cytotoxicity Assay Kit Consumed in Laboratory
- Figure 19. Global MTT Cell Proliferation and Cytotoxicity Assay Kit Market: Laboratory (2019-2024) & (K Units)
- Figure 20. MTT Cell Proliferation and Cytotoxicity Assay Kit Consumed in Other
- Figure 21. Global MTT Cell Proliferation and Cytotoxicity Assay Kit Market: Other (2019-2024) & (K Units)
- Figure 22. Global MTT Cell Proliferation and Cytotoxicity Assay Kit Sale Market Share by Application (2023)
- Figure 23. Global MTT Cell Proliferation and Cytotoxicity Assay Kit Revenue Market Share by Application in 2023



Figure 24. MTT Cell Proliferation and Cytotoxicity Assay Kit Sales by Company in 2023 (K Units)

Figure 25. Global MTT Cell Proliferation and Cytotoxicity Assay Kit Sales Market Share by Company in 2023

Figure 26. MTT Cell Proliferation and Cytotoxicity Assay Kit Revenue by Company in 2023 (\$ millions)

Figure 27. Global MTT Cell Proliferation and Cytotoxicity Assay Kit Revenue Market Share by Company in 2023

Figure 28. Global MTT Cell Proliferation and Cytotoxicity Assay Kit Sales Market Share by Geographic Region (2019-2024)

Figure 29. Global MTT Cell Proliferation and Cytotoxicity Assay Kit Revenue Market Share by Geographic Region in 2023

Figure 30. Americas MTT Cell Proliferation and Cytotoxicity Assay Kit Sales 2019-2024 (K Units)

Figure 31. Americas MTT Cell Proliferation and Cytotoxicity Assay Kit Revenue 2019-2024 (\$ millions)

Figure 32. APAC MTT Cell Proliferation and Cytotoxicity Assay Kit Sales 2019-2024 (K Units)

Figure 33. APAC MTT Cell Proliferation and Cytotoxicity Assay Kit Revenue 2019-2024 (\$ millions)

Figure 34. Europe MTT Cell Proliferation and Cytotoxicity Assay Kit Sales 2019-2024 (K Units)

Figure 35. Europe MTT Cell Proliferation and Cytotoxicity Assay Kit Revenue 2019-2024 (\$ millions)

Figure 36. Middle East & Africa MTT Cell Proliferation and Cytotoxicity Assay Kit Sales 2019-2024 (K Units)

Figure 37. Middle East & Africa MTT Cell Proliferation and Cytotoxicity Assay Kit Revenue 2019-2024 (\$ millions)

Figure 38. Americas MTT Cell Proliferation and Cytotoxicity Assay Kit Sales Market Share by Country in 2023

Figure 39. Americas MTT Cell Proliferation and Cytotoxicity Assay Kit Revenue Market Share by Country (2019-2024)

Figure 40. Americas MTT Cell Proliferation and Cytotoxicity Assay Kit Sales Market Share by Type (2019-2024)

Figure 41. Americas MTT Cell Proliferation and Cytotoxicity Assay Kit Sales Market Share by Application (2019-2024)

Figure 42. United States MTT Cell Proliferation and Cytotoxicity Assay Kit Revenue Growth 2019-2024 (\$ millions)

Figure 43. Canada MTT Cell Proliferation and Cytotoxicity Assay Kit Revenue Growth



2019-2024 (\$ millions)

Figure 44. Mexico MTT Cell Proliferation and Cytotoxicity Assay Kit Revenue Growth 2019-2024 (\$ millions)

Figure 45. Brazil MTT Cell Proliferation and Cytotoxicity Assay Kit Revenue Growth 2019-2024 (\$ millions)

Figure 46. APAC MTT Cell Proliferation and Cytotoxicity Assay Kit Sales Market Share by Region in 2023

Figure 47. APAC MTT Cell Proliferation and Cytotoxicity Assay Kit Revenue Market Share by Region (2019-2024)

Figure 48. APAC MTT Cell Proliferation and Cytotoxicity Assay Kit Sales Market Share by Type (2019-2024)

Figure 49. APAC MTT Cell Proliferation and Cytotoxicity Assay Kit Sales Market Share by Application (2019-2024)

Figure 50. China MTT Cell Proliferation and Cytotoxicity Assay Kit Revenue Growth 2019-2024 (\$ millions)

Figure 51. Japan MTT Cell Proliferation and Cytotoxicity Assay Kit Revenue Growth 2019-2024 (\$ millions)

Figure 52. South Korea MTT Cell Proliferation and Cytotoxicity Assay Kit Revenue Growth 2019-2024 (\$ millions)

Figure 53. Southeast Asia MTT Cell Proliferation and Cytotoxicity Assay Kit Revenue Growth 2019-2024 (\$ millions)

Figure 54. India MTT Cell Proliferation and Cytotoxicity Assay Kit Revenue Growth 2019-2024 (\$ millions)

Figure 55. Australia MTT Cell Proliferation and Cytotoxicity Assay Kit Revenue Growth 2019-2024 (\$ millions)

Figure 56. China Taiwan MTT Cell Proliferation and Cytotoxicity Assay Kit Revenue Growth 2019-2024 (\$ millions)

Figure 57. Europe MTT Cell Proliferation and Cytotoxicity Assay Kit Sales Market Share by Country in 2023

Figure 58. Europe MTT Cell Proliferation and Cytotoxicity Assay Kit Revenue Market Share by Country (2019-2024)

Figure 59. Europe MTT Cell Proliferation and Cytotoxicity Assay Kit Sales Market Share by Type (2019-2024)

Figure 60. Europe MTT Cell Proliferation and Cytotoxicity Assay Kit Sales Market Share by Application (2019-2024)

Figure 61. Germany MTT Cell Proliferation and Cytotoxicity Assay Kit Revenue Growth 2019-2024 (\$ millions)

Figure 62. France MTT Cell Proliferation and Cytotoxicity Assay Kit Revenue Growth 2019-2024 (\$ millions)



Figure 63. UK MTT Cell Proliferation and Cytotoxicity Assay Kit Revenue Growth 2019-2024 (\$ millions)

Figure 64. Italy MTT Cell Proliferation and Cytotoxicity Assay Kit Revenue Growth 2019-2024 (\$ millions)

Figure 65. Russia MTT Cell Proliferation and Cytotoxicity Assay Kit Revenue Growth 2019-2024 (\$ millions)

Figure 66. Middle East & Africa MTT Cell Proliferation and Cytotoxicity Assay Kit Sales Market Share by Country (2019-2024)

Figure 67. Middle East & Africa MTT Cell Proliferation and Cytotoxicity Assay Kit Sales Market Share by Type (2019-2024)

Figure 68. Middle East & Africa MTT Cell Proliferation and Cytotoxicity Assay Kit Sales Market Share by Application (2019-2024)

Figure 69. Egypt MTT Cell Proliferation and Cytotoxicity Assay Kit Revenue Growth 2019-2024 (\$ millions)

Figure 70. South Africa MTT Cell Proliferation and Cytotoxicity Assay Kit Revenue Growth 2019-2024 (\$ millions)

Figure 71. Israel MTT Cell Proliferation and Cytotoxicity Assay Kit Revenue Growth 2019-2024 (\$ millions)

Figure 72. Turkey MTT Cell Proliferation and Cytotoxicity Assay Kit Revenue Growth 2019-2024 (\$ millions)

Figure 73. GCC Countries MTT Cell Proliferation and Cytotoxicity Assay Kit Revenue Growth 2019-2024 (\$ millions)

Figure 74. Manufacturing Cost Structure Analysis of MTT Cell Proliferation and Cytotoxicity Assay Kit in 2023

Figure 75. Manufacturing Process Analysis of MTT Cell Proliferation and Cytotoxicity Assay Kit

Figure 76. Industry Chain Structure of MTT Cell Proliferation and Cytotoxicity Assay Kit Figure 77. Channels of Distribution

Figure 78. Global MTT Cell Proliferation and Cytotoxicity Assay Kit Sales Market Forecast by Region (2025-2030)

Figure 79. Global MTT Cell Proliferation and Cytotoxicity Assay Kit Revenue Market Share Forecast by Region (2025-2030)

Figure 80. Global MTT Cell Proliferation and Cytotoxicity Assay Kit Sales Market Share Forecast by Type (2025-2030)

Figure 81. Global MTT Cell Proliferation and Cytotoxicity Assay Kit Revenue Market Share Forecast by Type (2025-2030)

Figure 82. Global MTT Cell Proliferation and Cytotoxicity Assay Kit Sales Market Share Forecast by Application (2025-2030)

Figure 83. Global MTT Cell Proliferation and Cytotoxicity Assay Kit Revenue Market



Share Forecast by Application (2025-2030)



I would like to order

Product name: Global MTT Cell Proliferation and Cytotoxicity Assay Kit Market Growth 2024-2030

Product link: https://marketpublishers.com/r/G5246472695DEN.html

Price: US\$ 3,660.00 (Single User License / Electronic Delivery)

If you want to order Corporate License or Hard Copy, please, contact our Customer

Service:

info@marketpublishers.com

Payment

Eirot nomo:

To pay by Credit Card (Visa, MasterCard, American Express, PayPal), please, click button on product page https://marketpublishers.com/r/G5246472695DEN.html

To pay by Wire Transfer, please, fill in your contact details in the form below:

First Harrie.	
Last name:	
Email:	
Company:	
Address:	
City:	
Zip code:	
Country:	
Tel:	
Fax:	
Your message:	
	**All fields are required
	Custumer signature

Please, note that by ordering from marketpublishers.com you are agreeing to our Terms & Conditions at https://marketpublishers.com/docs/terms.html

To place an order via fax simply print this form, fill in the information below and fax the completed form to +44 20 7900 3970