

Global Mountain Bike Components Market Growth 2024-2030

https://marketpublishers.com/r/G77BCE0CB622EN.html

Date: June 2024

Pages: 114

Price: US\$ 3,660.00 (Single User License)

ID: G77BCE0CB622EN

Abstracts

The report requires updating with new data and is sent in 48 hours after order is placed.

According to our LPI (LP Information) latest study, the global Mountain Bike Components market size was valued at US\$ million in 2023. With growing demand in downstream market, the Mountain Bike Components is forecast to a readjusted size of US\$ million by 2030 with a CAGR of % during review period.

The research report highlights the growth potential of the global Mountain Bike Components market. Mountain Bike Components are expected to show stable growth in the future market. However, product differentiation, reducing costs, and supply chain optimization remain crucial for the widespread adoption of Mountain Bike Components. Market players need to invest in research and development, forge strategic partnerships, and align their offerings with evolving consumer preferences to capitalize on the immense opportunities presented by the Mountain Bike Components market.

Key Features:

The report on Mountain Bike Components market reflects various aspects and provide valuable insights into the industry.

Market Size and Growth: The research report provide an overview of the current size and growth of the Mountain Bike Components market. It may include historical data, market segmentation by Type (e.g., Frames, Saddles), and regional breakdowns.

Market Drivers and Challenges: The report can identify and analyse the factors driving the growth of the Mountain Bike Components market, such as government regulations,



environmental concerns, technological advancements, and changing consumer preferences. It can also highlight the challenges faced by the industry, including infrastructure limitations, range anxiety, and high upfront costs.

Competitive Landscape: The research report provides analysis of the competitive landscape within the Mountain Bike Components market. It includes profiles of key players, their market share, strategies, and product offerings. The report can also highlight emerging players and their potential impact on the market.

Technological Developments: The research report can delve into the latest technological developments in the Mountain Bike Components industry. This include advancements in Mountain Bike Components technology, Mountain Bike Components new entrants, Mountain Bike Components new investment, and other innovations that are shaping the future of Mountain Bike Components.

Downstream Procumbent Preference: The report can shed light on customer procumbent behaviour and adoption trends in the Mountain Bike Components market. It includes factors influencing customer 'purchasing decisions, preferences for Mountain Bike Components product.

Government Policies and Incentives: The research report analyse the impact of government policies and incentives on the Mountain Bike Components market. This may include an assessment of regulatory frameworks, subsidies, tax incentives, and other measures aimed at promoting Mountain Bike Components market. The report also evaluates the effectiveness of these policies in driving market growth.

Environmental Impact and Sustainability: The research report assess the environmental impact and sustainability aspects of the Mountain Bike Components market.

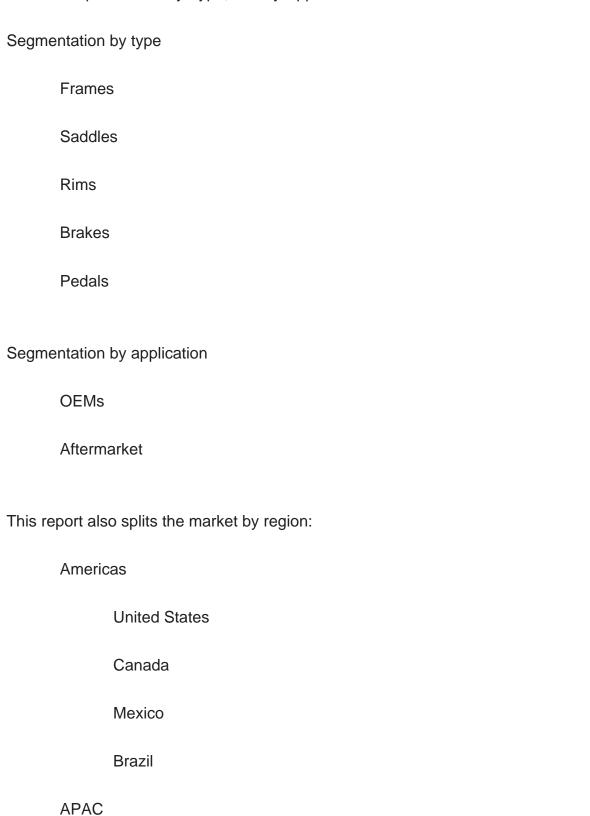
Market Forecasts and Future Outlook: Based on the analysis conducted, the research report provide market forecasts and outlook for the Mountain Bike Components industry. This includes projections of market size, growth rates, regional trends, and predictions on technological advancements and policy developments.

Recommendations and Opportunities: The report conclude with recommendations for industry stakeholders, policymakers, and investors. It highlights potential opportunities for market players to capitalize on emerging trends, overcome challenges, and contribute to the growth and development of the Mountain Bike Components market.

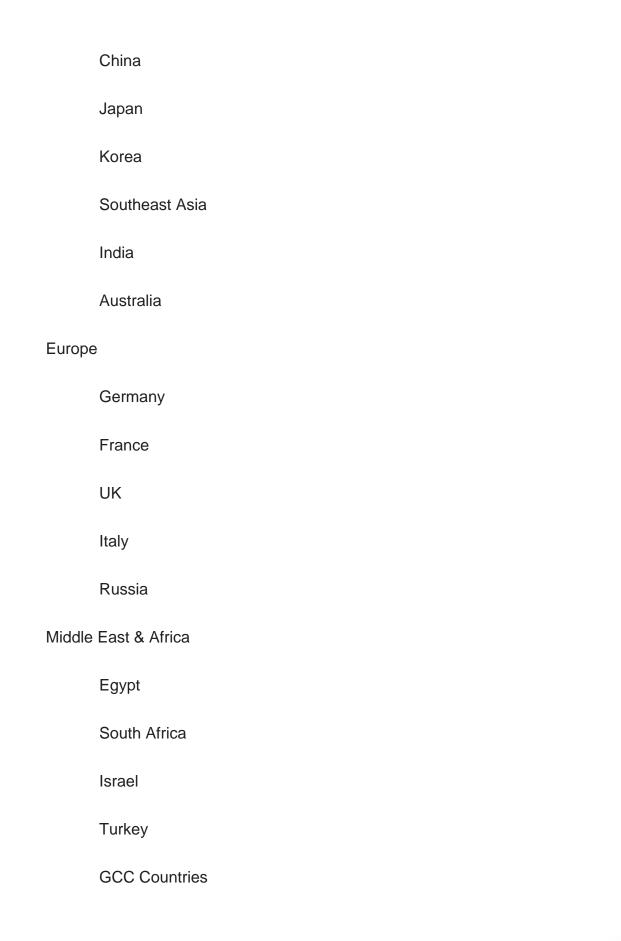


Market Segmentation:

Mountain Bike Components market is split by Type and by Application. For the period 2019-2030, the growth among segments provides accurate calculations and forecasts for consumption value by Type, and by Application in terms of volume and value.



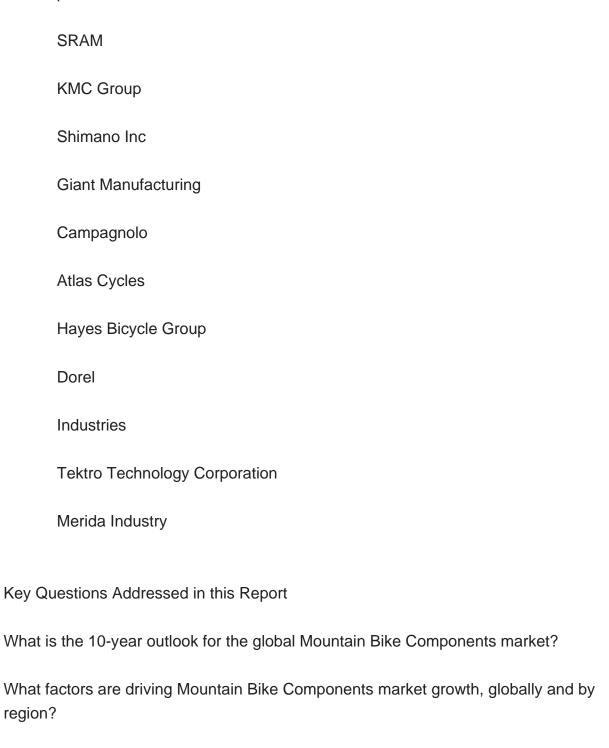




The below companies that are profiled have been selected based on inputs gathered



from primary experts and analyzing the company's coverage, product portfolio, its market penetration.



How does Mountain Bike Components break out type, application?

Which technologies are poised for the fastest growth by market and region?

How do Mountain Bike Components market opportunities vary by end market size?



Contents

1 SCOPE OF THE REPORT

- 1.1 Market Introduction
- 1.2 Years Considered
- 1.3 Research Objectives
- 1.4 Market Research Methodology
- 1.5 Research Process and Data Source
- 1.6 Economic Indicators
- 1.7 Currency Considered
- 1.8 Market Estimation Caveats

2 EXECUTIVE SUMMARY

- 2.1 World Market Overview
 - 2.1.1 Global Mountain Bike Components Annual Sales 2019-2030
- 2.1.2 World Current & Future Analysis for Mountain Bike Components by Geographic Region, 2019, 2023 & 2030
- 2.1.3 World Current & Future Analysis for Mountain Bike Components by Country/Region, 2019, 2023 & 2030
- 2.2 Mountain Bike Components Segment by Type
 - 2.2.1 Frames
 - 2.2.2 Saddles
 - 2.2.3 Rims
 - 2.2.4 Brakes
 - 2.2.5 Pedals
- 2.3 Mountain Bike Components Sales by Type
 - 2.3.1 Global Mountain Bike Components Sales Market Share by Type (2019-2024)
- 2.3.2 Global Mountain Bike Components Revenue and Market Share by Type (2019-2024)
- 2.3.3 Global Mountain Bike Components Sale Price by Type (2019-2024)
- 2.4 Mountain Bike Components Segment by Application
 - 2.4.1 OEMs
 - 2.4.2 Aftermarket
- 2.5 Mountain Bike Components Sales by Application
- 2.5.1 Global Mountain Bike Components Sale Market Share by Application (2019-2024)
 - 2.5.2 Global Mountain Bike Components Revenue and Market Share by Application



(2019-2024)

2.5.3 Global Mountain Bike Components Sale Price by Application (2019-2024)

3 GLOBAL MOUNTAIN BIKE COMPONENTS BY COMPANY

- 3.1 Global Mountain Bike Components Breakdown Data by Company
 - 3.1.1 Global Mountain Bike Components Annual Sales by Company (2019-2024)
- 3.1.2 Global Mountain Bike Components Sales Market Share by Company (2019-2024)
- 3.2 Global Mountain Bike Components Annual Revenue by Company (2019-2024)
 - 3.2.1 Global Mountain Bike Components Revenue by Company (2019-2024)
- 3.2.2 Global Mountain Bike Components Revenue Market Share by Company (2019-2024)
- 3.3 Global Mountain Bike Components Sale Price by Company
- 3.4 Key Manufacturers Mountain Bike Components Producing Area Distribution, Sales Area, Product Type
 - 3.4.1 Key Manufacturers Mountain Bike Components Product Location Distribution
 - 3.4.2 Players Mountain Bike Components Products Offered
- 3.5 Market Concentration Rate Analysis
 - 3.5.1 Competition Landscape Analysis
 - 3.5.2 Concentration Ratio (CR3, CR5 and CR10) & (2019-2024)
- 3.6 New Products and Potential Entrants
- 3.7 Mergers & Acquisitions, Expansion

4 WORLD HISTORIC REVIEW FOR MOUNTAIN BIKE COMPONENTS BY GEOGRAPHIC REGION

- 4.1 World Historic Mountain Bike Components Market Size by Geographic Region (2019-2024)
- 4.1.1 Global Mountain Bike Components Annual Sales by Geographic Region (2019-2024)
- 4.1.2 Global Mountain Bike Components Annual Revenue by Geographic Region (2019-2024)
- 4.2 World Historic Mountain Bike Components Market Size by Country/Region (2019-2024)
 - 4.2.1 Global Mountain Bike Components Annual Sales by Country/Region (2019-2024)
- 4.2.2 Global Mountain Bike Components Annual Revenue by Country/Region (2019-2024)
- 4.3 Americas Mountain Bike Components Sales Growth



- 4.4 APAC Mountain Bike Components Sales Growth
- 4.5 Europe Mountain Bike Components Sales Growth
- 4.6 Middle East & Africa Mountain Bike Components Sales Growth

5 AMERICAS

- 5.1 Americas Mountain Bike Components Sales by Country
 - 5.1.1 Americas Mountain Bike Components Sales by Country (2019-2024)
 - 5.1.2 Americas Mountain Bike Components Revenue by Country (2019-2024)
- 5.2 Americas Mountain Bike Components Sales by Type
- 5.3 Americas Mountain Bike Components Sales by Application
- 5.4 United States
- 5.5 Canada
- 5.6 Mexico
- 5.7 Brazil

6 APAC

- 6.1 APAC Mountain Bike Components Sales by Region
 - 6.1.1 APAC Mountain Bike Components Sales by Region (2019-2024)
 - 6.1.2 APAC Mountain Bike Components Revenue by Region (2019-2024)
- 6.2 APAC Mountain Bike Components Sales by Type
- 6.3 APAC Mountain Bike Components Sales by Application
- 6.4 China
- 6.5 Japan
- 6.6 South Korea
- 6.7 Southeast Asia
- 6.8 India
- 6.9 Australia
- 6.10 China Taiwan

7 EUROPE

- 7.1 Europe Mountain Bike Components by Country
 - 7.1.1 Europe Mountain Bike Components Sales by Country (2019-2024)
 - 7.1.2 Europe Mountain Bike Components Revenue by Country (2019-2024)
- 7.2 Europe Mountain Bike Components Sales by Type
- 7.3 Europe Mountain Bike Components Sales by Application
- 7.4 Germany



- 7.5 France
- 7.6 UK
- 7.7 Italy
- 7.8 Russia

8 MIDDLE EAST & AFRICA

- 8.1 Middle East & Africa Mountain Bike Components by Country
 - 8.1.1 Middle East & Africa Mountain Bike Components Sales by Country (2019-2024)
- 8.1.2 Middle East & Africa Mountain Bike Components Revenue by Country (2019-2024)
- 8.2 Middle East & Africa Mountain Bike Components Sales by Type
- 8.3 Middle East & Africa Mountain Bike Components Sales by Application
- 8.4 Egypt
- 8.5 South Africa
- 8.6 Israel
- 8.7 Turkey
- 8.8 GCC Countries

9 MARKET DRIVERS, CHALLENGES AND TRENDS

- 9.1 Market Drivers & Growth Opportunities
- 9.2 Market Challenges & Risks
- 9.3 Industry Trends

10 MANUFACTURING COST STRUCTURE ANALYSIS

- 10.1 Raw Material and Suppliers
- 10.2 Manufacturing Cost Structure Analysis of Mountain Bike Components
- 10.3 Manufacturing Process Analysis of Mountain Bike Components
- 10.4 Industry Chain Structure of Mountain Bike Components

11 MARKETING, DISTRIBUTORS AND CUSTOMER

- 11.1 Sales Channel
 - 11.1.1 Direct Channels
 - 11.1.2 Indirect Channels
- 11.2 Mountain Bike Components Distributors
- 11.3 Mountain Bike Components Customer



12 WORLD FORECAST REVIEW FOR MOUNTAIN BIKE COMPONENTS BY GEOGRAPHIC REGION

- 12.1 Global Mountain Bike Components Market Size Forecast by Region
 - 12.1.1 Global Mountain Bike Components Forecast by Region (2025-2030)
- 12.1.2 Global Mountain Bike Components Annual Revenue Forecast by Region (2025-2030)
- 12.2 Americas Forecast by Country
- 12.3 APAC Forecast by Region
- 12.4 Europe Forecast by Country
- 12.5 Middle East & Africa Forecast by Country
- 12.6 Global Mountain Bike Components Forecast by Type
- 12.7 Global Mountain Bike Components Forecast by Application

13 KEY PLAYERS ANALYSIS

- 13.1 SRAM
 - 13.1.1 SRAM Company Information
 - 13.1.2 SRAM Mountain Bike Components Product Portfolios and Specifications
- 13.1.3 SRAM Mountain Bike Components Sales, Revenue, Price and Gross Margin (2019-2024)
 - 13.1.4 SRAM Main Business Overview
 - 13.1.5 SRAM Latest Developments
- 13.2 KMC Group
 - 13.2.1 KMC Group Company Information
 - 13.2.2 KMC Group Mountain Bike Components Product Portfolios and Specifications
- 13.2.3 KMC Group Mountain Bike Components Sales, Revenue, Price and Gross Margin (2019-2024)
 - 13.2.4 KMC Group Main Business Overview
 - 13.2.5 KMC Group Latest Developments
- 13.3 Shimano Inc.
 - 13.3.1 Shimano Inc Company Information
 - 13.3.2 Shimano Inc Mountain Bike Components Product Portfolios and Specifications
- 13.3.3 Shimano Inc Mountain Bike Components Sales, Revenue, Price and Gross Margin (2019-2024)
 - 13.3.4 Shimano Inc Main Business Overview
 - 13.3.5 Shimano Inc Latest Developments
- 13.4 Giant Manufacturing



- 13.4.1 Giant Manufacturing Company Information
- 13.4.2 Giant Manufacturing Mountain Bike Components Product Portfolios and Specifications
- 13.4.3 Giant Manufacturing Mountain Bike Components Sales, Revenue, Price and Gross Margin (2019-2024)
 - 13.4.4 Giant Manufacturing Main Business Overview
 - 13.4.5 Giant Manufacturing Latest Developments
- 13.5 Campagnolo
 - 13.5.1 Campagnolo Company Information
 - 13.5.2 Campagnolo Mountain Bike Components Product Portfolios and Specifications
- 13.5.3 Campagnolo Mountain Bike Components Sales, Revenue, Price and Gross Margin (2019-2024)
- 13.5.4 Campagnolo Main Business Overview
- 13.5.5 Campagnolo Latest Developments
- 13.6 Atlas Cycles
 - 13.6.1 Atlas Cycles Company Information
- 13.6.2 Atlas Cycles Mountain Bike Components Product Portfolios and Specifications
- 13.6.3 Atlas Cycles Mountain Bike Components Sales, Revenue, Price and Gross Margin (2019-2024)
 - 13.6.4 Atlas Cycles Main Business Overview
 - 13.6.5 Atlas Cycles Latest Developments
- 13.7 Hayes Bicycle Group
 - 13.7.1 Hayes Bicycle Group Company Information
- 13.7.2 Hayes Bicycle Group Mountain Bike Components Product Portfolios and Specifications
- 13.7.3 Hayes Bicycle Group Mountain Bike Components Sales, Revenue, Price and Gross Margin (2019-2024)
 - 13.7.4 Hayes Bicycle Group Main Business Overview
 - 13.7.5 Hayes Bicycle Group Latest Developments
- 13.8 Dorel
 - 13.8.1 Dorel Company Information
 - 13.8.2 Dorel Mountain Bike Components Product Portfolios and Specifications
- 13.8.3 Dorel Mountain Bike Components Sales, Revenue, Price and Gross Margin (2019-2024)
 - 13.8.4 Dorel Main Business Overview
 - 13.8.5 Dorel Latest Developments
- 13.9 Industries
- 13.9.1 Industries Company Information
- 13.9.2 Industries Mountain Bike Components Product Portfolios and Specifications



- 13.9.3 Industries Mountain Bike Components Sales, Revenue, Price and Gross Margin (2019-2024)
 - 13.9.4 Industries Main Business Overview
 - 13.9.5 Industries Latest Developments
- 13.10 Tektro Technology Corporation
 - 13.10.1 Tektro Technology Corporation Company Information
- 13.10.2 Tektro Technology Corporation Mountain Bike Components Product Portfolios and Specifications
- 13.10.3 Tektro Technology Corporation Mountain Bike Components Sales, Revenue, Price and Gross Margin (2019-2024)
 - 13.10.4 Tektro Technology Corporation Main Business Overview
 - 13.10.5 Tektro Technology Corporation Latest Developments
- 13.11 Merida Industry
 - 13.11.1 Merida Industry Company Information
- 13.11.2 Merida Industry Mountain Bike Components Product Portfolios and Specifications
- 13.11.3 Merida Industry Mountain Bike Components Sales, Revenue, Price and Gross Margin (2019-2024)
 - 13.11.4 Merida Industry Main Business Overview
 - 13.11.5 Merida Industry Latest Developments

14 RESEARCH FINDINGS AND CONCLUSION



List Of Tables

LIST OF TABLES

- Table 1. Mountain Bike Components Annual Sales CAGR by Geographic Region (2019, 2023 & 2030) & (\$ millions)
- Table 2. Mountain Bike Components Annual Sales CAGR by Country/Region (2019, 2023 & 2030) & (\$ millions)
- Table 3. Major Players of Frames
- Table 4. Major Players of Saddles
- Table 5. Major Players of Rims
- Table 6. Major Players of Brakes
- Table 7. Major Players of Pedals
- Table 8. Global Mountain Bike Components Sales by Type (2019-2024) & (K Units)
- Table 9. Global Mountain Bike Components Sales Market Share by Type (2019-2024)
- Table 10. Global Mountain Bike Components Revenue by Type (2019-2024) & (\$ million)
- Table 11. Global Mountain Bike Components Revenue Market Share by Type (2019-2024)
- Table 12. Global Mountain Bike Components Sale Price by Type (2019-2024) & (US\$/Unit)
- Table 13. Global Mountain Bike Components Sales by Application (2019-2024) & (K Units)
- Table 14. Global Mountain Bike Components Sales Market Share by Application (2019-2024)
- Table 15. Global Mountain Bike Components Revenue by Application (2019-2024)
- Table 16. Global Mountain Bike Components Revenue Market Share by Application (2019-2024)
- Table 17. Global Mountain Bike Components Sale Price by Application (2019-2024) & (US\$/Unit)
- Table 18. Global Mountain Bike Components Sales by Company (2019-2024) & (K Units)
- Table 19. Global Mountain Bike Components Sales Market Share by Company (2019-2024)
- Table 20. Global Mountain Bike Components Revenue by Company (2019-2024) (\$ Millions)
- Table 21. Global Mountain Bike Components Revenue Market Share by Company (2019-2024)
- Table 22. Global Mountain Bike Components Sale Price by Company (2019-2024) &



(US\$/Unit)

- Table 23. Key Manufacturers Mountain Bike Components Producing Area Distribution and Sales Area
- Table 24. Players Mountain Bike Components Products Offered
- Table 25. Mountain Bike Components Concentration Ratio (CR3, CR5 and CR10) & (2019-2024)
- Table 26. New Products and Potential Entrants
- Table 27. Mergers & Acquisitions, Expansion
- Table 28. Global Mountain Bike Components Sales by Geographic Region (2019-2024) & (K Units)
- Table 29. Global Mountain Bike Components Sales Market Share Geographic Region (2019-2024)
- Table 30. Global Mountain Bike Components Revenue by Geographic Region (2019-2024) & (\$ millions)
- Table 31. Global Mountain Bike Components Revenue Market Share by Geographic Region (2019-2024)
- Table 32. Global Mountain Bike Components Sales by Country/Region (2019-2024) & (K Units)
- Table 33. Global Mountain Bike Components Sales Market Share by Country/Region (2019-2024)
- Table 34. Global Mountain Bike Components Revenue by Country/Region (2019-2024) & (\$ millions)
- Table 35. Global Mountain Bike Components Revenue Market Share by Country/Region (2019-2024)
- Table 36. Americas Mountain Bike Components Sales by Country (2019-2024) & (K Units)
- Table 37. Americas Mountain Bike Components Sales Market Share by Country (2019-2024)
- Table 38. Americas Mountain Bike Components Revenue by Country (2019-2024) & (\$ Millions)
- Table 39. Americas Mountain Bike Components Revenue Market Share by Country (2019-2024)
- Table 40. Americas Mountain Bike Components Sales by Type (2019-2024) & (K Units)
- Table 41. Americas Mountain Bike Components Sales by Application (2019-2024) & (K Units)
- Table 42. APAC Mountain Bike Components Sales by Region (2019-2024) & (K Units)
- Table 43. APAC Mountain Bike Components Sales Market Share by Region (2019-2024)
- Table 44. APAC Mountain Bike Components Revenue by Region (2019-2024) & (\$



Millions)

- Table 45. APAC Mountain Bike Components Revenue Market Share by Region (2019-2024)
- Table 46. APAC Mountain Bike Components Sales by Type (2019-2024) & (K Units)
- Table 47. APAC Mountain Bike Components Sales by Application (2019-2024) & (K Units)
- Table 48. Europe Mountain Bike Components Sales by Country (2019-2024) & (K Units)
- Table 49. Europe Mountain Bike Components Sales Market Share by Country (2019-2024)
- Table 50. Europe Mountain Bike Components Revenue by Country (2019-2024) & (\$ Millions)
- Table 51. Europe Mountain Bike Components Revenue Market Share by Country (2019-2024)
- Table 52. Europe Mountain Bike Components Sales by Type (2019-2024) & (K Units)
- Table 53. Europe Mountain Bike Components Sales by Application (2019-2024) & (K Units)
- Table 54. Middle East & Africa Mountain Bike Components Sales by Country (2019-2024) & (K Units)
- Table 55. Middle East & Africa Mountain Bike Components Sales Market Share by Country (2019-2024)
- Table 56. Middle East & Africa Mountain Bike Components Revenue by Country (2019-2024) & (\$ Millions)
- Table 57. Middle East & Africa Mountain Bike Components Revenue Market Share by Country (2019-2024)
- Table 58. Middle East & Africa Mountain Bike Components Sales by Type (2019-2024) & (K Units)
- Table 59. Middle East & Africa Mountain Bike Components Sales by Application (2019-2024) & (K Units)
- Table 60. Key Market Drivers & Growth Opportunities of Mountain Bike Components
- Table 61. Key Market Challenges & Risks of Mountain Bike Components
- Table 62. Key Industry Trends of Mountain Bike Components
- Table 63. Mountain Bike Components Raw Material
- Table 64. Key Suppliers of Raw Materials
- Table 65. Mountain Bike Components Distributors List
- Table 66. Mountain Bike Components Customer List
- Table 67. Global Mountain Bike Components Sales Forecast by Region (2025-2030) & (K Units)
- Table 68. Global Mountain Bike Components Revenue Forecast by Region (2025-2030) & (\$ millions)



Table 69. Americas Mountain Bike Components Sales Forecast by Country (2025-2030) & (K Units)

Table 70. Americas Mountain Bike Components Revenue Forecast by Country (2025-2030) & (\$ millions)

Table 71. APAC Mountain Bike Components Sales Forecast by Region (2025-2030) & (K Units)

Table 72. APAC Mountain Bike Components Revenue Forecast by Region (2025-2030) & (\$ millions)

Table 73. Europe Mountain Bike Components Sales Forecast by Country (2025-2030) & (K Units)

Table 74. Europe Mountain Bike Components Revenue Forecast by Country (2025-2030) & (\$ millions)

Table 75. Middle East & Africa Mountain Bike Components Sales Forecast by Country (2025-2030) & (K Units)

Table 76. Middle East & Africa Mountain Bike Components Revenue Forecast by Country (2025-2030) & (\$ millions)

Table 77. Global Mountain Bike Components Sales Forecast by Type (2025-2030) & (K Units)

Table 78. Global Mountain Bike Components Revenue Forecast by Type (2025-2030) & (\$ Millions)

Table 79. Global Mountain Bike Components Sales Forecast by Application (2025-2030) & (K Units)

Table 80. Global Mountain Bike Components Revenue Forecast by Application (2025-2030) & (\$ Millions)

Table 81. SRAM Basic Information, Mountain Bike Components Manufacturing Base, Sales Area and Its Competitors

Table 82. SRAM Mountain Bike Components Product Portfolios and Specifications

Table 83. SRAM Mountain Bike Components Sales (K Units), Revenue (\$ Million), Price (US\$/Unit) and Gross Margin (2019-2024)

Table 84. SRAM Main Business

Table 85. SRAM Latest Developments

Table 86. KMC Group Basic Information, Mountain Bike Components Manufacturing Base, Sales Area and Its Competitors

Table 87. KMC Group Mountain Bike Components Product Portfolios and Specifications

Table 88. KMC Group Mountain Bike Components Sales (K Units), Revenue (\$ Million),

Price (US\$/Unit) and Gross Margin (2019-2024)

Table 89. KMC Group Main Business

Table 90. KMC Group Latest Developments

Table 91. Shimano Inc Basic Information, Mountain Bike Components Manufacturing



Base, Sales Area and Its Competitors

Table 92. Shimano Inc Mountain Bike Components Product Portfolios and Specifications

Table 93. Shimano Inc Mountain Bike Components Sales (K Units), Revenue (\$ Million),

Price (US\$/Unit) and Gross Margin (2019-2024)

Table 94. Shimano Inc Main Business

Table 95. Shimano Inc Latest Developments

Table 96. Giant Manufacturing Basic Information, Mountain Bike Components

Manufacturing Base, Sales Area and Its Competitors

Table 97. Giant Manufacturing Mountain Bike Components Product Portfolios and Specifications

Table 98. Giant Manufacturing Mountain Bike Components Sales (K Units), Revenue (\$ Million), Price (US\$/Unit) and Gross Margin (2019-2024)

Table 99. Giant Manufacturing Main Business

Table 100. Giant Manufacturing Latest Developments

Table 101. Campagnolo Basic Information, Mountain Bike Components Manufacturing

Base, Sales Area and Its Competitors

Table 102. Campagnolo Mountain Bike Components Product Portfolios and Specifications

Table 103. Campagnolo Mountain Bike Components Sales (K Units), Revenue (\$

Million), Price (US\$/Unit) and Gross Margin (2019-2024)

Table 104. Campagnolo Main Business

Table 105. Campagnolo Latest Developments

Table 106. Atlas Cycles Basic Information, Mountain Bike Components Manufacturing

Base, Sales Area and Its Competitors

Table 107. Atlas Cycles Mountain Bike Components Product Portfolios and Specifications

Table 108. Atlas Cycles Mountain Bike Components Sales (K Units), Revenue (\$

Million), Price (US\$/Unit) and Gross Margin (2019-2024)

Table 109. Atlas Cycles Main Business

Table 110. Atlas Cycles Latest Developments

Table 111. Hayes Bicycle Group Basic Information, Mountain Bike Components

Manufacturing Base, Sales Area and Its Competitors

Table 112. Hayes Bicycle Group Mountain Bike Components Product Portfolios and Specifications

Table 113. Hayes Bicycle Group Mountain Bike Components Sales (K Units), Revenue

(\$ Million), Price (US\$/Unit) and Gross Margin (2019-2024)

Table 114. Hayes Bicycle Group Main Business

Table 115. Hayes Bicycle Group Latest Developments



Table 116. Dorel Basic Information, Mountain Bike Components Manufacturing Base, Sales Area and Its Competitors

Table 117. Dorel Mountain Bike Components Product Portfolios and Specifications

Table 118. Dorel Mountain Bike Components Sales (K Units), Revenue (\$ Million), Price (US\$/Unit) and Gross Margin (2019-2024)

Table 119. Dorel Main Business

Table 120. Dorel Latest Developments

Table 121. Industries Basic Information, Mountain Bike Components Manufacturing

Base, Sales Area and Its Competitors

Table 122. Industries Mountain Bike Components Product Portfolios and Specifications

Table 123. Industries Mountain Bike Components Sales (K Units), Revenue (\$ Million),

Price (US\$/Unit) and Gross Margin (2019-2024)

Table 124. Industries Main Business

Table 125. Industries Latest Developments

Table 126. Tektro Technology Corporation Basic Information, Mountain Bike

Components Manufacturing Base, Sales Area and Its Competitors

Table 127. Tektro Technology Corporation Mountain Bike Components Product Portfolios and Specifications

Table 128. Tektro Technology Corporation Mountain Bike Components Sales (K Units),

Revenue (\$ Million), Price (US\$/Unit) and Gross Margin (2019-2024)

Table 129. Tektro Technology Corporation Main Business

Table 130. Tektro Technology Corporation Latest Developments

Table 131. Merida Industry Basic Information, Mountain Bike Components

Manufacturing Base, Sales Area and Its Competitors

Table 132. Merida Industry Mountain Bike Components Product Portfolios and Specifications

Table 133. Merida Industry Mountain Bike Components Sales (K Units), Revenue (\$

Million), Price (US\$/Unit) and Gross Margin (2019-2024)

Table 134. Merida Industry Main Business

Table 135. Merida Industry Latest Developments



List Of Figures

LIST OF FIGURES

- Figure 1. Picture of Mountain Bike Components
- Figure 2. Mountain Bike Components Report Years Considered
- Figure 3. Research Objectives
- Figure 4. Research Methodology
- Figure 5. Research Process and Data Source
- Figure 6. Global Mountain Bike Components Sales Growth Rate 2019-2030 (K Units)
- Figure 7. Global Mountain Bike Components Revenue Growth Rate 2019-2030 (\$ Millions)
- Figure 8. Mountain Bike Components Sales by Region (2019, 2023 & 2030) & (\$ Millions)
- Figure 9. Product Picture of Frames
- Figure 10. Product Picture of Saddles
- Figure 11. Product Picture of Rims
- Figure 12. Product Picture of Brakes
- Figure 13. Product Picture of Pedals
- Figure 14. Global Mountain Bike Components Sales Market Share by Type in 2023
- Figure 15. Global Mountain Bike Components Revenue Market Share by Type (2019-2024)
- Figure 16. Mountain Bike Components Consumed in OEMs
- Figure 17. Global Mountain Bike Components Market: OEMs (2019-2024) & (K Units)
- Figure 18. Mountain Bike Components Consumed in Aftermarket
- Figure 19. Global Mountain Bike Components Market: Aftermarket (2019-2024) & (K Units)
- Figure 20. Global Mountain Bike Components Sales Market Share by Application (2023)
- Figure 21. Global Mountain Bike Components Revenue Market Share by Application in 2023
- Figure 22. Mountain Bike Components Sales Market by Company in 2023 (K Units)
- Figure 23. Global Mountain Bike Components Sales Market Share by Company in 2023
- Figure 24. Mountain Bike Components Revenue Market by Company in 2023 (\$ Million)
- Figure 25. Global Mountain Bike Components Revenue Market Share by Company in 2023
- Figure 26. Global Mountain Bike Components Sales Market Share by Geographic Region (2019-2024)
- Figure 27. Global Mountain Bike Components Revenue Market Share by Geographic Region in 2023



- Figure 28. Americas Mountain Bike Components Sales 2019-2024 (K Units)
- Figure 29. Americas Mountain Bike Components Revenue 2019-2024 (\$ Millions)
- Figure 30. APAC Mountain Bike Components Sales 2019-2024 (K Units)
- Figure 31. APAC Mountain Bike Components Revenue 2019-2024 (\$ Millions)
- Figure 32. Europe Mountain Bike Components Sales 2019-2024 (K Units)
- Figure 33. Europe Mountain Bike Components Revenue 2019-2024 (\$ Millions)
- Figure 34. Middle East & Africa Mountain Bike Components Sales 2019-2024 (K Units)
- Figure 35. Middle East & Africa Mountain Bike Components Revenue 2019-2024 (\$ Millions)
- Figure 36. Americas Mountain Bike Components Sales Market Share by Country in 2023
- Figure 37. Americas Mountain Bike Components Revenue Market Share by Country in 2023
- Figure 38. Americas Mountain Bike Components Sales Market Share by Type (2019-2024)
- Figure 39. Americas Mountain Bike Components Sales Market Share by Application (2019-2024)
- Figure 40. United States Mountain Bike Components Revenue Growth 2019-2024 (\$ Millions)
- Figure 41. Canada Mountain Bike Components Revenue Growth 2019-2024 (\$ Millions)
- Figure 42. Mexico Mountain Bike Components Revenue Growth 2019-2024 (\$ Millions)
- Figure 43. Brazil Mountain Bike Components Revenue Growth 2019-2024 (\$ Millions)
- Figure 44. APAC Mountain Bike Components Sales Market Share by Region in 2023
- Figure 45. APAC Mountain Bike Components Revenue Market Share by Regions in 2023
- Figure 46. APAC Mountain Bike Components Sales Market Share by Type (2019-2024)
- Figure 47. APAC Mountain Bike Components Sales Market Share by Application (2019-2024)
- Figure 48. China Mountain Bike Components Revenue Growth 2019-2024 (\$ Millions)
- Figure 49. Japan Mountain Bike Components Revenue Growth 2019-2024 (\$ Millions)
- Figure 50. South Korea Mountain Bike Components Revenue Growth 2019-2024 (\$ Millions)
- Figure 51. Southeast Asia Mountain Bike Components Revenue Growth 2019-2024 (\$ Millions)
- Figure 52. India Mountain Bike Components Revenue Growth 2019-2024 (\$ Millions)
- Figure 53. Australia Mountain Bike Components Revenue Growth 2019-2024 (\$ Millions)
- Figure 54. China Taiwan Mountain Bike Components Revenue Growth 2019-2024 (\$ Millions)



- Figure 55. Europe Mountain Bike Components Sales Market Share by Country in 2023
- Figure 56. Europe Mountain Bike Components Revenue Market Share by Country in 2023
- Figure 57. Europe Mountain Bike Components Sales Market Share by Type (2019-2024)
- Figure 58. Europe Mountain Bike Components Sales Market Share by Application (2019-2024)
- Figure 59. Germany Mountain Bike Components Revenue Growth 2019-2024 (\$ Millions)
- Figure 60. France Mountain Bike Components Revenue Growth 2019-2024 (\$ Millions)
- Figure 61. UK Mountain Bike Components Revenue Growth 2019-2024 (\$ Millions)
- Figure 62. Italy Mountain Bike Components Revenue Growth 2019-2024 (\$ Millions)
- Figure 63. Russia Mountain Bike Components Revenue Growth 2019-2024 (\$ Millions)
- Figure 64. Middle East & Africa Mountain Bike Components Sales Market Share by Country in 2023
- Figure 65. Middle East & Africa Mountain Bike Components Revenue Market Share by Country in 2023
- Figure 66. Middle East & Africa Mountain Bike Components Sales Market Share by Type (2019-2024)
- Figure 67. Middle East & Africa Mountain Bike Components Sales Market Share by Application (2019-2024)
- Figure 68. Egypt Mountain Bike Components Revenue Growth 2019-2024 (\$ Millions)
- Figure 69. South Africa Mountain Bike Components Revenue Growth 2019-2024 (\$ Millions)
- Figure 70. Israel Mountain Bike Components Revenue Growth 2019-2024 (\$ Millions)
- Figure 71. Turkey Mountain Bike Components Revenue Growth 2019-2024 (\$ Millions)
- Figure 72. GCC Country Mountain Bike Components Revenue Growth 2019-2024 (\$ Millions)
- Figure 73. Manufacturing Cost Structure Analysis of Mountain Bike Components in 2023
- Figure 74. Manufacturing Process Analysis of Mountain Bike Components
- Figure 75. Industry Chain Structure of Mountain Bike Components
- Figure 76. Channels of Distribution
- Figure 77. Global Mountain Bike Components Sales Market Forecast by Region (2025-2030)
- Figure 78. Global Mountain Bike Components Revenue Market Share Forecast by Region (2025-2030)
- Figure 79. Global Mountain Bike Components Sales Market Share Forecast by Type (2025-2030)



Figure 80. Global Mountain Bike Components Revenue Market Share Forecast by Type (2025-2030)

Figure 81. Global Mountain Bike Components Sales Market Share Forecast by Application (2025-2030)

Figure 82. Global Mountain Bike Components Revenue Market Share Forecast by Application (2025-2030)



I would like to order

Product name: Global Mountain Bike Components Market Growth 2024-2030

Product link: https://marketpublishers.com/r/G77BCE0CB622EN.html

Price: US\$ 3,660.00 (Single User License / Electronic Delivery)

If you want to order Corporate License or Hard Copy, please, contact our Customer

Service:

info@marketpublishers.com

Payment

First name:

To pay by Credit Card (Visa, MasterCard, American Express, PayPal), please, click button on product page https://marketpublishers.com/r/G77BCE0CB622EN.html

To pay by Wire Transfer, please, fill in your contact details in the form below:

Last name:	
Email:	
Company:	
Address:	
City:	
Zip code:	
Country:	
Tel:	
Fax:	
Your message:	
	**All fields are required
	Custumer signature
	Odotamor dignaturo

Please, note that by ordering from marketpublishers.com you are agreeing to our Terms & Conditions at https://marketpublishers.com/docs/terms.html

To place an order via fax simply print this form, fill in the information below and fax the completed form to +44 20 7900 3970