

Global Motorcycles Clutches Market Growth 2024-2030

https://marketpublishers.com/r/G3380C3921A3EN.html

Date: June 2024

Pages: 118

Price: US\$ 3,660.00 (Single User License)

ID: G3380C3921A3EN

Abstracts

The report requires updating with new data and is sent in 48 hours after order is placed.

According to our LPI (LP Information) latest study, the global Motorcycles Clutches market size was valued at US\$ million in 2023. With growing demand in downstream market, the Motorcycles Clutches is forecast to a readjusted size of US\$ million by 2030 with a CAGR of % during review period.

The research report highlights the growth potential of the global Motorcycles Clutches market. Motorcycles Clutches are expected to show stable growth in the future market. However, product differentiation, reducing costs, and supply chain optimization remain crucial for the widespread adoption of Motorcycles Clutches. Market players need to invest in research and development, forge strategic partnerships, and align their offerings with evolving consumer preferences to capitalize on the immense opportunities presented by the Motorcycles Clutches market.

Key Features:

The report on Motorcycles Clutches market reflects various aspects and provide valuable insights into the industry.

Market Size and Growth: The research report provide an overview of the current size and growth of the Motorcycles Clutches market. It may include historical data, market segmentation by Type (e.g., Manual, Semi-automatic), and regional breakdowns.

Market Drivers and Challenges: The report can identify and analyse the factors driving the growth of the Motorcycles Clutches market, such as government regulations,



environmental concerns, technological advancements, and changing consumer preferences. It can also highlight the challenges faced by the industry, including infrastructure limitations, range anxiety, and high upfront costs.

Competitive Landscape: The research report provides analysis of the competitive landscape within the Motorcycles Clutches market. It includes profiles of key players, their market share, strategies, and product offerings. The report can also highlight emerging players and their potential impact on the market.

Technological Developments: The research report can delve into the latest technological developments in the Motorcycles Clutches industry. This include advancements in Motorcycles Clutches technology, Motorcycles Clutches new entrants, Motorcycles Clutches new investment, and other innovations that are shaping the future of Motorcycles Clutches.

Downstream Procumbent Preference: The report can shed light on customer procumbent behaviour and adoption trends in the Motorcycles Clutches market. It includes factors influencing customer 'purchasing decisions, preferences for Motorcycles Clutches product.

Government Policies and Incentives: The research report analyse the impact of government policies and incentives on the Motorcycles Clutches market. This may include an assessment of regulatory frameworks, subsidies, tax incentives, and other measures aimed at promoting Motorcycles Clutches market. The report also evaluates the effectiveness of these policies in driving market growth.

Environmental Impact and Sustainability: The research report assess the environmental impact and sustainability aspects of the Motorcycles Clutches market.

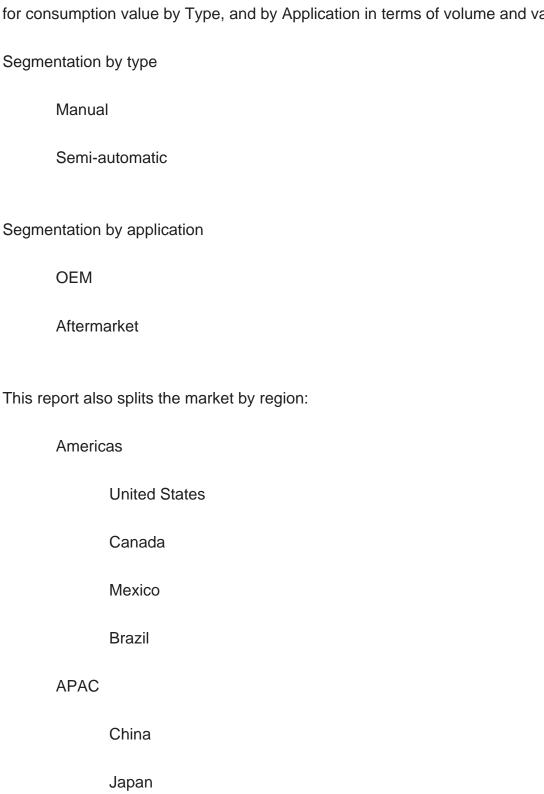
Market Forecasts and Future Outlook: Based on the analysis conducted, the research report provide market forecasts and outlook for the Motorcycles Clutches industry. This includes projections of market size, growth rates, regional trends, and predictions on technological advancements and policy developments.

Recommendations and Opportunities: The report conclude with recommendations for industry stakeholders, policymakers, and investors. It highlights potential opportunities for market players to capitalize on emerging trends, overcome challenges, and contribute to the growth and development of the Motorcycles Clutches market.




Market Segmentation:

Motorcycles Clutches market is split by Type and by Application. For the period 2019-2030, the growth among segments provides accurate calculations and forecasts for consumption value by Type, and by Application in terms of volume and value.



Korea



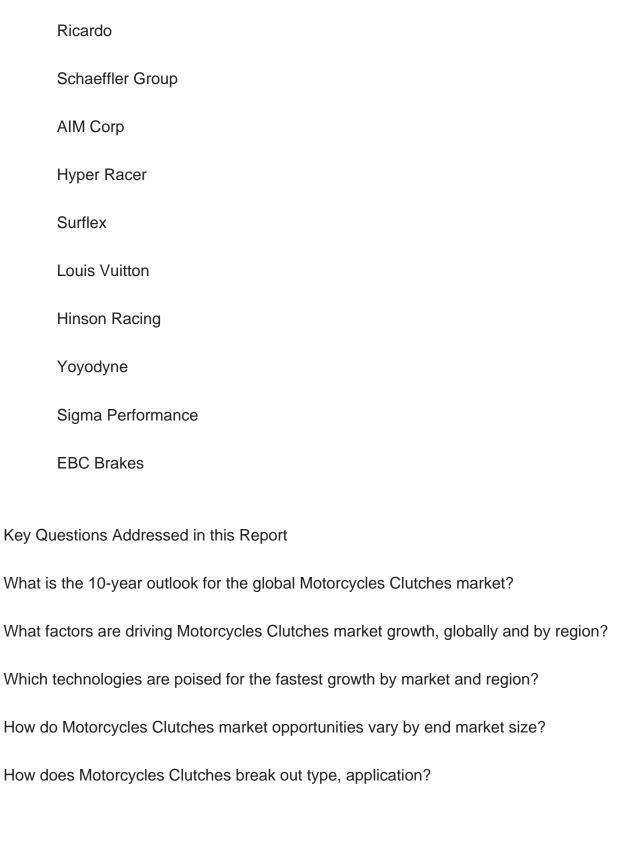


The below companies that are profiled have been selected based on inputs gathered from primary experts and analyzing the company's coverage, product portfolio, its market penetration.

FCC

Exedy







Contents

1 SCOPE OF THE REPORT

- 1.1 Market Introduction
- 1.2 Years Considered
- 1.3 Research Objectives
- 1.4 Market Research Methodology
- 1.5 Research Process and Data Source
- 1.6 Economic Indicators
- 1.7 Currency Considered
- 1.8 Market Estimation Caveats

2 EXECUTIVE SUMMARY

- 2.1 World Market Overview
 - 2.1.1 Global Motorcycles Clutches Annual Sales 2019-2030
- 2.1.2 World Current & Future Analysis for Motorcycles Clutches by Geographic Region, 2019, 2023 & 2030
- 2.1.3 World Current & Future Analysis for Motorcycles Clutches by Country/Region, 2019, 2023 & 2030
- 2.2 Motorcycles Clutches Segment by Type
 - 2.2.1 Manual
 - 2.2.2 Semi-automatic
- 2.3 Motorcycles Clutches Sales by Type
 - 2.3.1 Global Motorcycles Clutches Sales Market Share by Type (2019-2024)
 - 2.3.2 Global Motorcycles Clutches Revenue and Market Share by Type (2019-2024)
 - 2.3.3 Global Motorcycles Clutches Sale Price by Type (2019-2024)
- 2.4 Motorcycles Clutches Segment by Application
 - 2.4.1 OEM
 - 2.4.2 Aftermarket
- 2.5 Motorcycles Clutches Sales by Application
 - 2.5.1 Global Motorcycles Clutches Sale Market Share by Application (2019-2024)
- 2.5.2 Global Motorcycles Clutches Revenue and Market Share by Application (2019-2024)
- 2.5.3 Global Motorcycles Clutches Sale Price by Application (2019-2024)

3 GLOBAL MOTORCYCLES CLUTCHES BY COMPANY



- 3.1 Global Motorcycles Clutches Breakdown Data by Company
 - 3.1.1 Global Motorcycles Clutches Annual Sales by Company (2019-2024)
 - 3.1.2 Global Motorcycles Clutches Sales Market Share by Company (2019-2024)
- 3.2 Global Motorcycles Clutches Annual Revenue by Company (2019-2024)
 - 3.2.1 Global Motorcycles Clutches Revenue by Company (2019-2024)
 - 3.2.2 Global Motorcycles Clutches Revenue Market Share by Company (2019-2024)
- 3.3 Global Motorcycles Clutches Sale Price by Company
- 3.4 Key Manufacturers Motorcycles Clutches Producing Area Distribution, Sales Area, Product Type
 - 3.4.1 Key Manufacturers Motorcycles Clutches Product Location Distribution
 - 3.4.2 Players Motorcycles Clutches Products Offered
- 3.5 Market Concentration Rate Analysis
 - 3.5.1 Competition Landscape Analysis
 - 3.5.2 Concentration Ratio (CR3, CR5 and CR10) & (2019-2024)
- 3.6 New Products and Potential Entrants
- 3.7 Mergers & Acquisitions, Expansion

4 WORLD HISTORIC REVIEW FOR MOTORCYCLES CLUTCHES BY GEOGRAPHIC REGION

- 4.1 World Historic Motorcycles Clutches Market Size by Geographic Region (2019-2024)
 - 4.1.1 Global Motorcycles Clutches Annual Sales by Geographic Region (2019-2024)
- 4.1.2 Global Motorcycles Clutches Annual Revenue by Geographic Region (2019-2024)
- 4.2 World Historic Motorcycles Clutches Market Size by Country/Region (2019-2024)
 - 4.2.1 Global Motorcycles Clutches Annual Sales by Country/Region (2019-2024)
- 4.2.2 Global Motorcycles Clutches Annual Revenue by Country/Region (2019-2024)
- 4.3 Americas Motorcycles Clutches Sales Growth
- 4.4 APAC Motorcycles Clutches Sales Growth
- 4.5 Europe Motorcycles Clutches Sales Growth
- 4.6 Middle East & Africa Motorcycles Clutches Sales Growth

5 AMERICAS

- 5.1 Americas Motorcycles Clutches Sales by Country
 - 5.1.1 Americas Motorcycles Clutches Sales by Country (2019-2024)
 - 5.1.2 Americas Motorcycles Clutches Revenue by Country (2019-2024)
- 5.2 Americas Motorcycles Clutches Sales by Type



- 5.3 Americas Motorcycles Clutches Sales by Application
- 5.4 United States
- 5.5 Canada
- 5.6 Mexico
- 5.7 Brazil

6 APAC

- 6.1 APAC Motorcycles Clutches Sales by Region
 - 6.1.1 APAC Motorcycles Clutches Sales by Region (2019-2024)
 - 6.1.2 APAC Motorcycles Clutches Revenue by Region (2019-2024)
- 6.2 APAC Motorcycles Clutches Sales by Type
- 6.3 APAC Motorcycles Clutches Sales by Application
- 6.4 China
- 6.5 Japan
- 6.6 South Korea
- 6.7 Southeast Asia
- 6.8 India
- 6.9 Australia
- 6.10 China Taiwan

7 EUROPE

- 7.1 Europe Motorcycles Clutches by Country
 - 7.1.1 Europe Motorcycles Clutches Sales by Country (2019-2024)
- 7.1.2 Europe Motorcycles Clutches Revenue by Country (2019-2024)
- 7.2 Europe Motorcycles Clutches Sales by Type
- 7.3 Europe Motorcycles Clutches Sales by Application
- 7.4 Germany
- 7.5 France
- 7.6 UK
- 7.7 Italy
- 7.8 Russia

8 MIDDLE EAST & AFRICA

- 8.1 Middle East & Africa Motorcycles Clutches by Country
- 8.1.1 Middle East & Africa Motorcycles Clutches Sales by Country (2019-2024)
- 8.1.2 Middle East & Africa Motorcycles Clutches Revenue by Country (2019-2024)



- 8.2 Middle East & Africa Motorcycles Clutches Sales by Type
- 8.3 Middle East & Africa Motorcycles Clutches Sales by Application
- 8.4 Egypt
- 8.5 South Africa
- 8.6 Israel
- 8.7 Turkey
- 8.8 GCC Countries

9 MARKET DRIVERS, CHALLENGES AND TRENDS

- 9.1 Market Drivers & Growth Opportunities
- 9.2 Market Challenges & Risks
- 9.3 Industry Trends

10 MANUFACTURING COST STRUCTURE ANALYSIS

- 10.1 Raw Material and Suppliers
- 10.2 Manufacturing Cost Structure Analysis of Motorcycles Clutches
- 10.3 Manufacturing Process Analysis of Motorcycles Clutches
- 10.4 Industry Chain Structure of Motorcycles Clutches

11 MARKETING, DISTRIBUTORS AND CUSTOMER

- 11.1 Sales Channel
 - 11.1.1 Direct Channels
 - 11.1.2 Indirect Channels
- 11.2 Motorcycles Clutches Distributors
- 11.3 Motorcycles Clutches Customer

12 WORLD FORECAST REVIEW FOR MOTORCYCLES CLUTCHES BY GEOGRAPHIC REGION

- 12.1 Global Motorcycles Clutches Market Size Forecast by Region
 - 12.1.1 Global Motorcycles Clutches Forecast by Region (2025-2030)
 - 12.1.2 Global Motorcycles Clutches Annual Revenue Forecast by Region (2025-2030)
- 12.2 Americas Forecast by Country
- 12.3 APAC Forecast by Region
- 12.4 Europe Forecast by Country
- 12.5 Middle East & Africa Forecast by Country



- 12.6 Global Motorcycles Clutches Forecast by Type
- 12.7 Global Motorcycles Clutches Forecast by Application

13 KEY PLAYERS ANALYSIS

- 13.1 FCC
 - 13.1.1 FCC Company Information
 - 13.1.2 FCC Motorcycles Clutches Product Portfolios and Specifications
- 13.1.3 FCC Motorcycles Clutches Sales, Revenue, Price and Gross Margin (2019-2024)
 - 13.1.4 FCC Main Business Overview
 - 13.1.5 FCC Latest Developments
- 13.2 Exedy
 - 13.2.1 Exedy Company Information
 - 13.2.2 Exedy Motorcycles Clutches Product Portfolios and Specifications
- 13.2.3 Exedy Motorcycles Clutches Sales, Revenue, Price and Gross Margin (2019-2024)
 - 13.2.4 Exedy Main Business Overview
 - 13.2.5 Exedy Latest Developments
- 13.3 Ricardo
 - 13.3.1 Ricardo Company Information
 - 13.3.2 Ricardo Motorcycles Clutches Product Portfolios and Specifications
- 13.3.3 Ricardo Motorcycles Clutches Sales, Revenue, Price and Gross Margin (2019-2024)
 - 13.3.4 Ricardo Main Business Overview
 - 13.3.5 Ricardo Latest Developments
- 13.4 Schaeffler Group
 - 13.4.1 Schaeffler Group Company Information
 - 13.4.2 Schaeffler Group Motorcycles Clutches Product Portfolios and Specifications
- 13.4.3 Schaeffler Group Motorcycles Clutches Sales, Revenue, Price and Gross Margin (2019-2024)
 - 13.4.4 Schaeffler Group Main Business Overview
 - 13.4.5 Schaeffler Group Latest Developments
- 13.5 AIM Corp
 - 13.5.1 AIM Corp Company Information
 - 13.5.2 AIM Corp Motorcycles Clutches Product Portfolios and Specifications
- 13.5.3 AIM Corp Motorcycles Clutches Sales, Revenue, Price and Gross Margin (2019-2024)
- 13.5.4 AIM Corp Main Business Overview



- 13.5.5 AIM Corp Latest Developments
- 13.6 Hyper Racer
 - 13.6.1 Hyper Racer Company Information
 - 13.6.2 Hyper Racer Motorcycles Clutches Product Portfolios and Specifications
- 13.6.3 Hyper Racer Motorcycles Clutches Sales, Revenue, Price and Gross Margin (2019-2024)
 - 13.6.4 Hyper Racer Main Business Overview
 - 13.6.5 Hyper Racer Latest Developments
- 13.7 Surflex
 - 13.7.1 Surflex Company Information
 - 13.7.2 Surflex Motorcycles Clutches Product Portfolios and Specifications
- 13.7.3 Surflex Motorcycles Clutches Sales, Revenue, Price and Gross Margin (2019-2024)
 - 13.7.4 Surflex Main Business Overview
 - 13.7.5 Surflex Latest Developments
- 13.8 Louis Vuitton
 - 13.8.1 Louis Vuitton Company Information
 - 13.8.2 Louis Vuitton Motorcycles Clutches Product Portfolios and Specifications
- 13.8.3 Louis Vuitton Motorcycles Clutches Sales, Revenue, Price and Gross Margin (2019-2024)
 - 13.8.4 Louis Vuitton Main Business Overview
 - 13.8.5 Louis Vuitton Latest Developments
- 13.9 Hinson Racing
 - 13.9.1 Hinson Racing Company Information
 - 13.9.2 Hinson Racing Motorcycles Clutches Product Portfolios and Specifications
- 13.9.3 Hinson Racing Motorcycles Clutches Sales, Revenue, Price and Gross Margin (2019-2024)
 - 13.9.4 Hinson Racing Main Business Overview
 - 13.9.5 Hinson Racing Latest Developments
- 13.10 Yoyodyne
 - 13.10.1 Yoyodyne Company Information
 - 13.10.2 Yoyodyne Motorcycles Clutches Product Portfolios and Specifications
- 13.10.3 Yoyodyne Motorcycles Clutches Sales, Revenue, Price and Gross Margin (2019-2024)
 - 13.10.4 Yoyodyne Main Business Overview
 - 13.10.5 Yoyodyne Latest Developments
- 13.11 Sigma Performance
 - 13.11.1 Sigma Performance Company Information
 - 13.11.2 Sigma Performance Motorcycles Clutches Product Portfolios and



Specifications

- 13.11.3 Sigma Performance Motorcycles Clutches Sales, Revenue, Price and Gross Margin (2019-2024)
 - 13.11.4 Sigma Performance Main Business Overview
 - 13.11.5 Sigma Performance Latest Developments
- 13.12 EBC Brakes
 - 13.12.1 EBC Brakes Company Information
 - 13.12.2 EBC Brakes Motorcycles Clutches Product Portfolios and Specifications
- 13.12.3 EBC Brakes Motorcycles Clutches Sales, Revenue, Price and Gross Margin (2019-2024)
 - 13.12.4 EBC Brakes Main Business Overview
 - 13.12.5 EBC Brakes Latest Developments

14 RESEARCH FINDINGS AND CONCLUSION



List Of Tables

LIST OF TABLES

- Table 1. Motorcycles Clutches Annual Sales CAGR by Geographic Region (2019, 2023 & 2030) & (\$ millions)
- Table 2. Motorcycles Clutches Annual Sales CAGR by Country/Region (2019, 2023 & 2030) & (\$ millions)
- Table 3. Major Players of Manual
- Table 4. Major Players of Semi-automatic
- Table 5. Global Motorcycles Clutches Sales by Type (2019-2024) & (K Units)
- Table 6. Global Motorcycles Clutches Sales Market Share by Type (2019-2024)
- Table 7. Global Motorcycles Clutches Revenue by Type (2019-2024) & (\$ million)
- Table 8. Global Motorcycles Clutches Revenue Market Share by Type (2019-2024)
- Table 9. Global Motorcycles Clutches Sale Price by Type (2019-2024) & (USD/Unit)
- Table 10. Global Motorcycles Clutches Sales by Application (2019-2024) & (K Units)
- Table 11. Global Motorcycles Clutches Sales Market Share by Application (2019-2024)
- Table 12. Global Motorcycles Clutches Revenue by Application (2019-2024)
- Table 13. Global Motorcycles Clutches Revenue Market Share by Application (2019-2024)
- Table 14. Global Motorcycles Clutches Sale Price by Application (2019-2024) & (USD/Unit)
- Table 15. Global Motorcycles Clutches Sales by Company (2019-2024) & (K Units)
- Table 16. Global Motorcycles Clutches Sales Market Share by Company (2019-2024)
- Table 17. Global Motorcycles Clutches Revenue by Company (2019-2024) (\$ Millions)
- Table 18. Global Motorcycles Clutches Revenue Market Share by Company (2019-2024)
- Table 19. Global Motorcycles Clutches Sale Price by Company (2019-2024) & (USD/Unit)
- Table 20. Key Manufacturers Motorcycles Clutches Producing Area Distribution and Sales Area
- Table 21. Players Motorcycles Clutches Products Offered
- Table 22. Motorcycles Clutches Concentration Ratio (CR3, CR5 and CR10) & (2019-2024)
- Table 23. New Products and Potential Entrants
- Table 24. Mergers & Acquisitions, Expansion
- Table 25. Global Motorcycles Clutches Sales by Geographic Region (2019-2024) & (K Units)
- Table 26. Global Motorcycles Clutches Sales Market Share Geographic Region



(2019-2024)

- Table 27. Global Motorcycles Clutches Revenue by Geographic Region (2019-2024) & (\$ millions)
- Table 28. Global Motorcycles Clutches Revenue Market Share by Geographic Region (2019-2024)
- Table 29. Global Motorcycles Clutches Sales by Country/Region (2019-2024) & (K Units)
- Table 30. Global Motorcycles Clutches Sales Market Share by Country/Region (2019-2024)
- Table 31. Global Motorcycles Clutches Revenue by Country/Region (2019-2024) & (\$ millions)
- Table 32. Global Motorcycles Clutches Revenue Market Share by Country/Region (2019-2024)
- Table 33. Americas Motorcycles Clutches Sales by Country (2019-2024) & (K Units)
- Table 34. Americas Motorcycles Clutches Sales Market Share by Country (2019-2024)
- Table 35. Americas Motorcycles Clutches Revenue by Country (2019-2024) & (\$ Millions)
- Table 36. Americas Motorcycles Clutches Revenue Market Share by Country (2019-2024)
- Table 37. Americas Motorcycles Clutches Sales by Type (2019-2024) & (K Units)
- Table 38. Americas Motorcycles Clutches Sales by Application (2019-2024) & (K Units)
- Table 39. APAC Motorcycles Clutches Sales by Region (2019-2024) & (K Units)
- Table 40. APAC Motorcycles Clutches Sales Market Share by Region (2019-2024)
- Table 41. APAC Motorcycles Clutches Revenue by Region (2019-2024) & (\$ Millions)
- Table 42. APAC Motorcycles Clutches Revenue Market Share by Region (2019-2024)
- Table 43. APAC Motorcycles Clutches Sales by Type (2019-2024) & (K Units)
- Table 44. APAC Motorcycles Clutches Sales by Application (2019-2024) & (K Units)
- Table 45. Europe Motorcycles Clutches Sales by Country (2019-2024) & (K Units)
- Table 46. Europe Motorcycles Clutches Sales Market Share by Country (2019-2024)
- Table 47. Europe Motorcycles Clutches Revenue by Country (2019-2024) & (\$ Millions)
- Table 48. Europe Motorcycles Clutches Revenue Market Share by Country (2019-2024)
- Table 49. Europe Motorcycles Clutches Sales by Type (2019-2024) & (K Units)
- Table 50. Europe Motorcycles Clutches Sales by Application (2019-2024) & (K Units)
- Table 51. Middle East & Africa Motorcycles Clutches Sales by Country (2019-2024) & (K Units)
- Table 52. Middle East & Africa Motorcycles Clutches Sales Market Share by Country (2019-2024)
- Table 53. Middle East & Africa Motorcycles Clutches Revenue by Country (2019-2024) & (\$ Millions)



- Table 54. Middle East & Africa Motorcycles Clutches Revenue Market Share by Country (2019-2024)
- Table 55. Middle East & Africa Motorcycles Clutches Sales by Type (2019-2024) & (K Units)
- Table 56. Middle East & Africa Motorcycles Clutches Sales by Application (2019-2024) & (K Units)
- Table 57. Key Market Drivers & Growth Opportunities of Motorcycles Clutches
- Table 58. Key Market Challenges & Risks of Motorcycles Clutches
- Table 59. Key Industry Trends of Motorcycles Clutches
- Table 60. Motorcycles Clutches Raw Material
- Table 61. Key Suppliers of Raw Materials
- Table 62. Motorcycles Clutches Distributors List
- Table 63. Motorcycles Clutches Customer List
- Table 64. Global Motorcycles Clutches Sales Forecast by Region (2025-2030) & (K Units)
- Table 65. Global Motorcycles Clutches Revenue Forecast by Region (2025-2030) & (\$ millions)
- Table 66. Americas Motorcycles Clutches Sales Forecast by Country (2025-2030) & (K Units)
- Table 67. Americas Motorcycles Clutches Revenue Forecast by Country (2025-2030) & (\$ millions)
- Table 68. APAC Motorcycles Clutches Sales Forecast by Region (2025-2030) & (K Units)
- Table 69. APAC Motorcycles Clutches Revenue Forecast by Region (2025-2030) & (\$ millions)
- Table 70. Europe Motorcycles Clutches Sales Forecast by Country (2025-2030) & (K Units)
- Table 71. Europe Motorcycles Clutches Revenue Forecast by Country (2025-2030) & (\$ millions)
- Table 72. Middle East & Africa Motorcycles Clutches Sales Forecast by Country (2025-2030) & (K Units)
- Table 73. Middle East & Africa Motorcycles Clutches Revenue Forecast by Country (2025-2030) & (\$ millions)
- Table 74. Global Motorcycles Clutches Sales Forecast by Type (2025-2030) & (K Units)
- Table 75. Global Motorcycles Clutches Revenue Forecast by Type (2025-2030) & (\$ Millions)
- Table 76. Global Motorcycles Clutches Sales Forecast by Application (2025-2030) & (K Units)
- Table 77. Global Motorcycles Clutches Revenue Forecast by Application (2025-2030) &



(\$ Millions)

Table 78. FCC Basic Information, Motorcycles Clutches Manufacturing Base, Sales Area and Its Competitors

Table 79. FCC Motorcycles Clutches Product Portfolios and Specifications

Table 80. FCC Motorcycles Clutches Sales (K Units), Revenue (\$ Million), Price (USD/Unit) and Gross Margin (2019-2024)

Table 81. FCC Main Business

Table 82. FCC Latest Developments

Table 83. Exedy Basic Information, Motorcycles Clutches Manufacturing Base, Sales Area and Its Competitors

Table 84. Exedy Motorcycles Clutches Product Portfolios and Specifications

Table 85. Exedy Motorcycles Clutches Sales (K Units), Revenue (\$ Million), Price (USD/Unit) and Gross Margin (2019-2024)

Table 86. Exedy Main Business

Table 87. Exedy Latest Developments

Table 88. Ricardo Basic Information, Motorcycles Clutches Manufacturing Base, Sales Area and Its Competitors

Table 89. Ricardo Motorcycles Clutches Product Portfolios and Specifications

Table 90. Ricardo Motorcycles Clutches Sales (K Units), Revenue (\$ Million), Price (USD/Unit) and Gross Margin (2019-2024)

Table 91. Ricardo Main Business

Table 92. Ricardo Latest Developments

Table 93. Schaeffler Group Basic Information, Motorcycles Clutches Manufacturing

Base, Sales Area and Its Competitors

Table 94. Schaeffler Group Motorcycles Clutches Product Portfolios and Specifications

Table 95. Schaeffler Group Motorcycles Clutches Sales (K Units), Revenue (\$ Million),

Price (USD/Unit) and Gross Margin (2019-2024)

Table 96. Schaeffler Group Main Business

Table 97. Schaeffler Group Latest Developments

Table 98. AIM Corp Basic Information, Motorcycles Clutches Manufacturing Base, Sales Area and Its Competitors

Table 99. AIM Corp Motorcycles Clutches Product Portfolios and Specifications

Table 100. AIM Corp Motorcycles Clutches Sales (K Units), Revenue (\$ Million), Price (USD/Unit) and Gross Margin (2019-2024)

Table 101. AIM Corp Main Business

Table 102. AIM Corp Latest Developments

Table 103. Hyper Racer Basic Information, Motorcycles Clutches Manufacturing Base,

Sales Area and Its Competitors

Table 104. Hyper Racer Motorcycles Clutches Product Portfolios and Specifications



Table 105. Hyper Racer Motorcycles Clutches Sales (K Units), Revenue (\$ Million),

Price (USD/Unit) and Gross Margin (2019-2024)

Table 106. Hyper Racer Main Business

Table 107. Hyper Racer Latest Developments

Table 108. Surflex Basic Information, Motorcycles Clutches Manufacturing Base, Sales Area and Its Competitors

Table 109. Surflex Motorcycles Clutches Product Portfolios and Specifications

Table 110. Surflex Motorcycles Clutches Sales (K Units), Revenue (\$ Million), Price

(USD/Unit) and Gross Margin (2019-2024)

Table 111. Surflex Main Business

Table 112. Surflex Latest Developments

Table 113. Louis Vuitton Basic Information, Motorcycles Clutches Manufacturing Base,

Sales Area and Its Competitors

Table 114. Louis Vuitton Motorcycles Clutches Product Portfolios and Specifications

Table 115. Louis Vuitton Motorcycles Clutches Sales (K Units), Revenue (\$ Million),

Price (USD/Unit) and Gross Margin (2019-2024)

Table 116. Louis Vuitton Main Business

Table 117. Louis Vuitton Latest Developments

Table 118. Hinson Racing Basic Information, Motorcycles Clutches Manufacturing

Base, Sales Area and Its Competitors

Table 119. Hinson Racing Motorcycles Clutches Product Portfolios and Specifications

Table 120. Hinson Racing Motorcycles Clutches Sales (K Units), Revenue (\$ Million),

Price (USD/Unit) and Gross Margin (2019-2024)

Table 121. Hinson Racing Main Business

Table 122. Hinson Racing Latest Developments

Table 123. Yoyodyne Basic Information, Motorcycles Clutches Manufacturing Base,

Sales Area and Its Competitors

Table 124. Yoyodyne Motorcycles Clutches Product Portfolios and Specifications

Table 125. Yoyodyne Motorcycles Clutches Sales (K Units), Revenue (\$ Million), Price

(USD/Unit) and Gross Margin (2019-2024)

Table 126. Yoyodyne Main Business

Table 127. Yoyodyne Latest Developments

Table 128. Sigma Performance Basic Information, Motorcycles Clutches Manufacturing

Base, Sales Area and Its Competitors

Table 129. Sigma Performance Motorcycles Clutches Product Portfolios and

Specifications

Table 130. Sigma Performance Motorcycles Clutches Sales (K Units), Revenue (\$

Million), Price (USD/Unit) and Gross Margin (2019-2024)

Table 131. Sigma Performance Main Business



Table 132. Sigma Performance Latest Developments

Table 133. EBC Brakes Basic Information, Motorcycles Clutches Manufacturing Base,

Sales Area and Its Competitors

Table 134. EBC Brakes Motorcycles Clutches Product Portfolios and Specifications

Table 135. EBC Brakes Motorcycles Clutches Sales (K Units), Revenue (\$ Million),

Price (USD/Unit) and Gross Margin (2019-2024)

Table 136. EBC Brakes Main Business

Table 137. EBC Brakes Latest Developments



List Of Figures

LIST OF FIGURES

- Figure 1. Picture of Motorcycles Clutches
- Figure 2. Motorcycles Clutches Report Years Considered
- Figure 3. Research Objectives
- Figure 4. Research Methodology
- Figure 5. Research Process and Data Source
- Figure 6. Global Motorcycles Clutches Sales Growth Rate 2019-2030 (K Units)
- Figure 7. Global Motorcycles Clutches Revenue Growth Rate 2019-2030 (\$ Millions)
- Figure 8. Motorcycles Clutches Sales by Region (2019, 2023 & 2030) & (\$ Millions)
- Figure 9. Product Picture of Manual
- Figure 10. Product Picture of Semi-automatic
- Figure 11. Global Motorcycles Clutches Sales Market Share by Type in 2023
- Figure 12. Global Motorcycles Clutches Revenue Market Share by Type (2019-2024)
- Figure 13. Motorcycles Clutches Consumed in OEM
- Figure 14. Global Motorcycles Clutches Market: OEM (2019-2024) & (K Units)
- Figure 15. Motorcycles Clutches Consumed in Aftermarket
- Figure 16. Global Motorcycles Clutches Market: Aftermarket (2019-2024) & (K Units)
- Figure 17. Global Motorcycles Clutches Sales Market Share by Application (2023)
- Figure 18. Global Motorcycles Clutches Revenue Market Share by Application in 2023
- Figure 19. Motorcycles Clutches Sales Market by Company in 2023 (K Units)
- Figure 20. Global Motorcycles Clutches Sales Market Share by Company in 2023
- Figure 21. Motorcycles Clutches Revenue Market by Company in 2023 (\$ Million)
- Figure 22. Global Motorcycles Clutches Revenue Market Share by Company in 2023
- Figure 23. Global Motorcycles Clutches Sales Market Share by Geographic Region (2019-2024)
- Figure 24. Global Motorcycles Clutches Revenue Market Share by Geographic Region in 2023
- Figure 25. Americas Motorcycles Clutches Sales 2019-2024 (K Units)
- Figure 26. Americas Motorcycles Clutches Revenue 2019-2024 (\$ Millions)
- Figure 27. APAC Motorcycles Clutches Sales 2019-2024 (K Units)
- Figure 28. APAC Motorcycles Clutches Revenue 2019-2024 (\$ Millions)
- Figure 29. Europe Motorcycles Clutches Sales 2019-2024 (K Units)
- Figure 30. Europe Motorcycles Clutches Revenue 2019-2024 (\$ Millions)
- Figure 31. Middle East & Africa Motorcycles Clutches Sales 2019-2024 (K Units)
- Figure 32. Middle East & Africa Motorcycles Clutches Revenue 2019-2024 (\$ Millions)
- Figure 33. Americas Motorcycles Clutches Sales Market Share by Country in 2023



- Figure 34. Americas Motorcycles Clutches Revenue Market Share by Country in 2023
- Figure 35. Americas Motorcycles Clutches Sales Market Share by Type (2019-2024)
- Figure 36. Americas Motorcycles Clutches Sales Market Share by Application (2019-2024)
- Figure 37. United States Motorcycles Clutches Revenue Growth 2019-2024 (\$ Millions)
- Figure 38. Canada Motorcycles Clutches Revenue Growth 2019-2024 (\$ Millions)
- Figure 39. Mexico Motorcycles Clutches Revenue Growth 2019-2024 (\$ Millions)
- Figure 40. Brazil Motorcycles Clutches Revenue Growth 2019-2024 (\$ Millions)
- Figure 41. APAC Motorcycles Clutches Sales Market Share by Region in 2023
- Figure 42. APAC Motorcycles Clutches Revenue Market Share by Regions in 2023
- Figure 43. APAC Motorcycles Clutches Sales Market Share by Type (2019-2024)
- Figure 44. APAC Motorcycles Clutches Sales Market Share by Application (2019-2024)
- Figure 45. China Motorcycles Clutches Revenue Growth 2019-2024 (\$ Millions)
- Figure 46. Japan Motorcycles Clutches Revenue Growth 2019-2024 (\$ Millions)
- Figure 47. South Korea Motorcycles Clutches Revenue Growth 2019-2024 (\$ Millions)
- Figure 48. Southeast Asia Motorcycles Clutches Revenue Growth 2019-2024 (\$ Millions)
- Figure 49. India Motorcycles Clutches Revenue Growth 2019-2024 (\$ Millions)
- Figure 50. Australia Motorcycles Clutches Revenue Growth 2019-2024 (\$ Millions)
- Figure 51. China Taiwan Motorcycles Clutches Revenue Growth 2019-2024 (\$ Millions)
- Figure 52. Europe Motorcycles Clutches Sales Market Share by Country in 2023
- Figure 53. Europe Motorcycles Clutches Revenue Market Share by Country in 2023
- Figure 54. Europe Motorcycles Clutches Sales Market Share by Type (2019-2024)
- Figure 55. Europe Motorcycles Clutches Sales Market Share by Application (2019-2024)
- Figure 56. Germany Motorcycles Clutches Revenue Growth 2019-2024 (\$ Millions)
- Figure 57. France Motorcycles Clutches Revenue Growth 2019-2024 (\$ Millions)
- Figure 58. UK Motorcycles Clutches Revenue Growth 2019-2024 (\$ Millions)
- Figure 59. Italy Motorcycles Clutches Revenue Growth 2019-2024 (\$ Millions)
- Figure 60. Russia Motorcycles Clutches Revenue Growth 2019-2024 (\$ Millions)
- Figure 61. Middle East & Africa Motorcycles Clutches Sales Market Share by Country in 2023
- Figure 62. Middle East & Africa Motorcycles Clutches Revenue Market Share by Country in 2023
- Figure 63. Middle East & Africa Motorcycles Clutches Sales Market Share by Type (2019-2024)
- Figure 64. Middle East & Africa Motorcycles Clutches Sales Market Share by Application (2019-2024)
- Figure 65. Egypt Motorcycles Clutches Revenue Growth 2019-2024 (\$ Millions)



- Figure 66. South Africa Motorcycles Clutches Revenue Growth 2019-2024 (\$ Millions)
- Figure 67. Israel Motorcycles Clutches Revenue Growth 2019-2024 (\$ Millions)
- Figure 68. Turkey Motorcycles Clutches Revenue Growth 2019-2024 (\$ Millions)
- Figure 69. GCC Country Motorcycles Clutches Revenue Growth 2019-2024 (\$ Millions)
- Figure 70. Manufacturing Cost Structure Analysis of Motorcycles Clutches in 2023
- Figure 71. Manufacturing Process Analysis of Motorcycles Clutches
- Figure 72. Industry Chain Structure of Motorcycles Clutches
- Figure 73. Channels of Distribution
- Figure 74. Global Motorcycles Clutches Sales Market Forecast by Region (2025-2030)
- Figure 75. Global Motorcycles Clutches Revenue Market Share Forecast by Region (2025-2030)
- Figure 76. Global Motorcycles Clutches Sales Market Share Forecast by Type (2025-2030)
- Figure 77. Global Motorcycles Clutches Revenue Market Share Forecast by Type (2025-2030)
- Figure 78. Global Motorcycles Clutches Sales Market Share Forecast by Application (2025-2030)
- Figure 79. Global Motorcycles Clutches Revenue Market Share Forecast by Application (2025-2030)



I would like to order

Product name: Global Motorcycles Clutches Market Growth 2024-2030
Product link: https://marketpublishers.com/r/G3380C3921A3EN.html

Price: US\$ 3,660.00 (Single User License / Electronic Delivery)

If you want to order Corporate License or Hard Copy, please, contact our Customer

Service:

info@marketpublishers.com

Payment

To pay by Credit Card (Visa, MasterCard, American Express, PayPal), please, click button on product page https://marketpublishers.com/r/G3380C3921A3EN.html

To pay by Wire Transfer, please, fill in your contact details in the form below:

First name:	
Last name:	
Email:	
Company:	
Address:	
City:	
Zip code:	
Country:	
Tel:	
Fax:	
Your message:	
	**All fields are required
	Custumer signature

Please, note that by ordering from marketpublishers.com you are agreeing to our Terms & Conditions at https://marketpublishers.com/docs/terms.html

To place an order via fax simply print this form, fill in the information below and fax the completed form to +44 20 7900 3970