

Global Motorcycle Apparel Market Growth 2024-2030

https://marketpublishers.com/r/G576C6B29A2EN.html

Date: January 2024

Pages: 157

Price: US\$ 3,660.00 (Single User License)

ID: G576C6B29A2EN

Abstracts

The report requires updating with new data and is sent in 48 hours after order is placed.

According to our LPI (LP Information) latest study, the global Motorcycle Apparel market size was valued at US\$ 5104.5 million in 2023. With growing demand in downstream market, the Motorcycle Apparel is forecast to a readjusted size of US\$ 7162.8 million by 2030 with a CAGR of 5.0% during review period.

The research report highlights the growth potential of the global Motorcycle Apparel market. Motorcycle Apparel are expected to show stable growth in the future market. However, product differentiation, reducing costs, and supply chain optimization remain crucial for the widespread adoption of Motorcycle Apparel. Market players need to invest in research and development, forge strategic partnerships, and align their offerings with evolving consumer preferences to capitalize on the immense opportunities presented by the Motorcycle Apparel market.

Motorcycle apparel is clothing or accessories designed for people riding motorcycles. Generally, motorcycle apparel can be classified as Jacket, Glove, Pants, Protector, Shoes, Helmets, Base Layers, etc.

Global motorcycle apparel key players include YOHE Helmets, Nanhai Xinyuan Helmet, PT Tarakusuma Indah and Yema Helmet. Global top four manufacturers hold a share over 15%. The global origins are mainly distributed in North America, Europe, China, Japan, Korea, Southeast Asia, Taiwan (China), etc., of which China is the largest production area, occupying 40% of the market share. In terms of product, jacket is the largest segment, with a share nearly 39%. And in terms of application, the largest application is road motorcycle apparel, with a share nearly 82%.

Key Features:



The report on Motorcycle Apparel market reflects various aspects and provide valuable insights into the industry.

Market Size and Growth: The research report provide an overview of the current size and growth of the Motorcycle Apparel market. It may include historical data, market segmentation by Type (e.g., Jacket, Glove), and regional breakdowns.

Market Drivers and Challenges: The report can identify and analyse the factors driving the growth of the Motorcycle Apparel market, such as government regulations, environmental concerns, technological advancements, and changing consumer preferences. It can also highlight the challenges faced by the industry, including infrastructure limitations, range anxiety, and high upfront costs.

Competitive Landscape: The research report provides analysis of the competitive landscape within the Motorcycle Apparel market. It includes profiles of key players, their market share, strategies, and product offerings. The report can also highlight emerging players and their potential impact on the market.

Technological Developments: The research report can delve into the latest technological developments in the Motorcycle Apparel industry. This include advancements in Motorcycle Apparel technology, Motorcycle Apparel new entrants, Motorcycle Apparel new investment, and other innovations that are shaping the future of Motorcycle Apparel.

Downstream Procumbent Preference: The report can shed light on customer procumbent behaviour and adoption trends in the Motorcycle Apparel market. It includes factors influencing customer ' purchasing decisions, preferences for Motorcycle Apparel product.

Government Policies and Incentives: The research report analyse the impact of government policies and incentives on the Motorcycle Apparel market. This may include an assessment of regulatory frameworks, subsidies, tax incentives, and other measures aimed at promoting Motorcycle Apparel market. The report also evaluates the effectiveness of these policies in driving market growth.

Environmental Impact and Sustainability: The research report assess the environmental impact and sustainability aspects of the Motorcycle Apparel market.




Market Forecasts and Future Outlook: Based on the analysis conducted, the research report provide market forecasts and outlook for the Motorcycle Apparel industry. This includes projections of market size, growth rates, regional trends, and predictions on technological advancements and policy developments.

Recommendations and Opportunities: The report conclude with recommendations for industry stakeholders, policymakers, and investors. It highlights potential opportunities for market players to capitalize on emerging trends, overcome challenges, and contribute to the growth and development of the Motorcycle Apparel market.

Market Segmentation:

Motorcycle Apparel market is split by Type and by Application. For the period 2019-2030, the growth among segments provides accurate calculations and forecasts for consumption value by Type, and by Application in terms of volume and value.



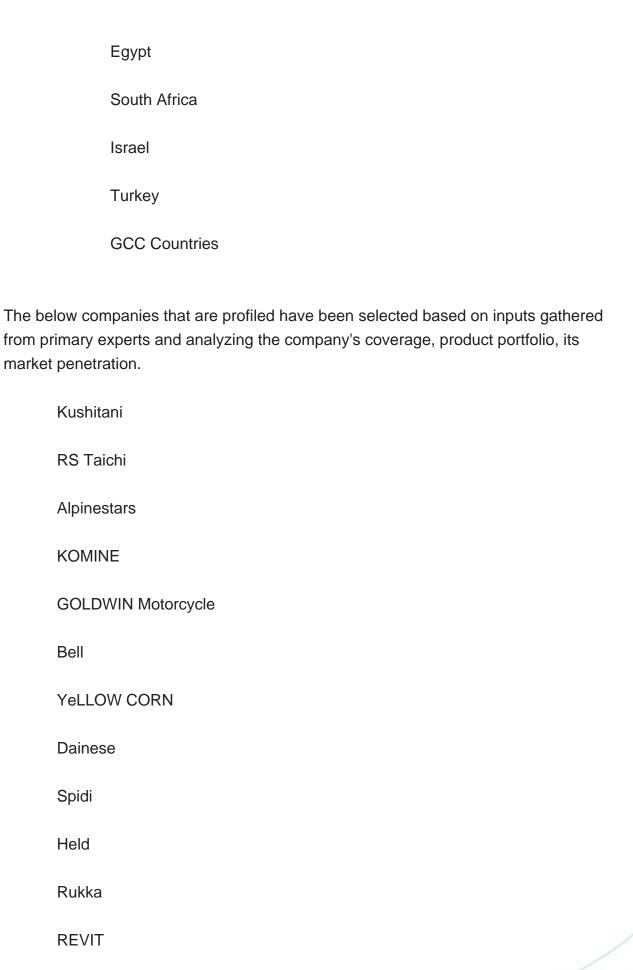


This report also splits the market by region:


•	, ,	
Americas		
	United States	
	Canada	
	Mexico	
	Brazil	
APAC		
	China	
	Japan	
	Korea	
	Southeast Asia	
	India	
	Australia	
Europe)	
	Germany	
	France	
	UK	
	Italy	
	Russia	

Middle East & Africa









Key Questions Addressed in this Report

What is the 10-year outlook for the global Motorcycle Apparel market?

What factors are driving Motorcycle Apparel market growth, globally and by region?



Which technologies are poised for the fastest growth by market and region?

How do Motorcycle Apparel market opportunities vary by end market size?

How does Motorcycle Apparel break out type, application?



Contents

1 SCOPE OF THE REPORT

- 1.1 Market Introduction
- 1.2 Years Considered
- 1.3 Research Objectives
- 1.4 Market Research Methodology
- 1.5 Research Process and Data Source
- 1.6 Economic Indicators
- 1.7 Currency Considered
- 1.8 Market Estimation Caveats

2 EXECUTIVE SUMMARY

- 2.1 World Market Overview
 - 2.1.1 Global Motorcycle Apparel Annual Sales 2019-2030
- 2.1.2 World Current & Future Analysis for Motorcycle Apparel by Geographic Region, 2019, 2023 & 2030
- 2.1.3 World Current & Future Analysis for Motorcycle Apparel by Country/Region, 2019, 2023 & 2030
- 2.2 Motorcycle Apparel Segment by Type
 - 2.2.1 Jacket
 - 2.2.2 Glove
 - 2.2.3 Pants
 - 2.2.4 Protector
 - 2.2.5 Shoes
 - 2.2.6 Helmets
 - 2.2.7 Base Layers
- 2.3 Motorcycle Apparel Sales by Type
 - 2.3.1 Global Motorcycle Apparel Sales Market Share by Type (2019-2024)
 - 2.3.2 Global Motorcycle Apparel Revenue and Market Share by Type (2019-2024)
 - 2.3.3 Global Motorcycle Apparel Sale Price by Type (2019-2024)
- 2.4 Motorcycle Apparel Segment by Application
 - 2.4.1 Road Motorcycle Apparel
 - 2.4.2 Off-road Motorcycle Apparel
- 2.5 Motorcycle Apparel Sales by Application
 - 2.5.1 Global Motorcycle Apparel Sale Market Share by Application (2019-2024)
 - 2.5.2 Global Motorcycle Apparel Revenue and Market Share by Application



(2019-2024)

2.5.3 Global Motorcycle Apparel Sale Price by Application (2019-2024)

3 GLOBAL MOTORCYCLE APPAREL BY COMPANY

- 3.1 Global Motorcycle Apparel Breakdown Data by Company
- 3.1.1 Global Motorcycle Apparel Annual Sales by Company (2019-2024)
- 3.1.2 Global Motorcycle Apparel Sales Market Share by Company (2019-2024)
- 3.2 Global Motorcycle Apparel Annual Revenue by Company (2019-2024)
 - 3.2.1 Global Motorcycle Apparel Revenue by Company (2019-2024)
 - 3.2.2 Global Motorcycle Apparel Revenue Market Share by Company (2019-2024)
- 3.3 Global Motorcycle Apparel Sale Price by Company
- 3.4 Key Manufacturers Motorcycle Apparel Producing Area Distribution, Sales Area, Product Type
 - 3.4.1 Key Manufacturers Motorcycle Apparel Product Location Distribution
 - 3.4.2 Players Motorcycle Apparel Products Offered
- 3.5 Market Concentration Rate Analysis
 - 3.5.1 Competition Landscape Analysis
 - 3.5.2 Concentration Ratio (CR3, CR5 and CR10) & (2019-2024)
- 3.6 New Products and Potential Entrants
- 3.7 Mergers & Acquisitions, Expansion

4 WORLD HISTORIC REVIEW FOR MOTORCYCLE APPAREL BY GEOGRAPHIC REGION

- 4.1 World Historic Motorcycle Apparel Market Size by Geographic Region (2019-2024)
- 4.1.1 Global Motorcycle Apparel Annual Sales by Geographic Region (2019-2024)
- 4.1.2 Global Motorcycle Apparel Annual Revenue by Geographic Region (2019-2024)
- 4.2 World Historic Motorcycle Apparel Market Size by Country/Region (2019-2024)
 - 4.2.1 Global Motorcycle Apparel Annual Sales by Country/Region (2019-2024)
- 4.2.2 Global Motorcycle Apparel Annual Revenue by Country/Region (2019-2024)
- 4.3 Americas Motorcycle Apparel Sales Growth
- 4.4 APAC Motorcycle Apparel Sales Growth
- 4.5 Europe Motorcycle Apparel Sales Growth
- 4.6 Middle East & Africa Motorcycle Apparel Sales Growth

5 AMERICAS

5.1 Americas Motorcycle Apparel Sales by Country



- 5.1.1 Americas Motorcycle Apparel Sales by Country (2019-2024)
- 5.1.2 Americas Motorcycle Apparel Revenue by Country (2019-2024)
- 5.2 Americas Motorcycle Apparel Sales by Type
- 5.3 Americas Motorcycle Apparel Sales by Application
- 5.4 United States
- 5.5 Canada
- 5.6 Mexico
- 5.7 Brazil

6 APAC

- 6.1 APAC Motorcycle Apparel Sales by Region
 - 6.1.1 APAC Motorcycle Apparel Sales by Region (2019-2024)
- 6.1.2 APAC Motorcycle Apparel Revenue by Region (2019-2024)
- 6.2 APAC Motorcycle Apparel Sales by Type
- 6.3 APAC Motorcycle Apparel Sales by Application
- 6.4 China
- 6.5 Japan
- 6.6 South Korea
- 6.7 Southeast Asia
- 6.8 India
- 6.9 Australia
- 6.10 China Taiwan

7 EUROPE

- 7.1 Europe Motorcycle Apparel by Country
 - 7.1.1 Europe Motorcycle Apparel Sales by Country (2019-2024)
 - 7.1.2 Europe Motorcycle Apparel Revenue by Country (2019-2024)
- 7.2 Europe Motorcycle Apparel Sales by Type
- 7.3 Europe Motorcycle Apparel Sales by Application
- 7.4 Germany
- 7.5 France
- 7.6 UK
- 7.7 Italy
- 7.8 Russia

8 MIDDLE EAST & AFRICA



- 8.1 Middle East & Africa Motorcycle Apparel by Country
 - 8.1.1 Middle East & Africa Motorcycle Apparel Sales by Country (2019-2024)
 - 8.1.2 Middle East & Africa Motorcycle Apparel Revenue by Country (2019-2024)
- 8.2 Middle East & Africa Motorcycle Apparel Sales by Type
- 8.3 Middle East & Africa Motorcycle Apparel Sales by Application
- 8.4 Egypt
- 8.5 South Africa
- 8.6 Israel
- 8.7 Turkev
- 8.8 GCC Countries

9 MARKET DRIVERS, CHALLENGES AND TRENDS

- 9.1 Market Drivers & Growth Opportunities
- 9.2 Market Challenges & Risks
- 9.3 Industry Trends

10 MANUFACTURING COST STRUCTURE ANALYSIS

- 10.1 Raw Material and Suppliers
- 10.2 Manufacturing Cost Structure Analysis of Motorcycle Apparel
- 10.3 Manufacturing Process Analysis of Motorcycle Apparel
- 10.4 Industry Chain Structure of Motorcycle Apparel

11 MARKETING, DISTRIBUTORS AND CUSTOMER

- 11.1 Sales Channel
 - 11.1.1 Direct Channels
 - 11.1.2 Indirect Channels
- 11.2 Motorcycle Apparel Distributors
- 11.3 Motorcycle Apparel Customer

12 WORLD FORECAST REVIEW FOR MOTORCYCLE APPAREL BY GEOGRAPHIC REGION

- 12.1 Global Motorcycle Apparel Market Size Forecast by Region
 - 12.1.1 Global Motorcycle Apparel Forecast by Region (2025-2030)
 - 12.1.2 Global Motorcycle Apparel Annual Revenue Forecast by Region (2025-2030)
- 12.2 Americas Forecast by Country



- 12.3 APAC Forecast by Region
- 12.4 Europe Forecast by Country
- 12.5 Middle East & Africa Forecast by Country
- 12.6 Global Motorcycle Apparel Forecast by Type
- 12.7 Global Motorcycle Apparel Forecast by Application

13 KEY PLAYERS ANALYSIS

- 13.1 Kushitani
 - 13.1.1 Kushitani Company Information
 - 13.1.2 Kushitani Motorcycle Apparel Product Portfolios and Specifications
- 13.1.3 Kushitani Motorcycle Apparel Sales, Revenue, Price and Gross Margin (2019-2024)
 - 13.1.4 Kushitani Main Business Overview
- 13.1.5 Kushitani Latest Developments
- 13.2 RS Taichi
 - 13.2.1 RS Taichi Company Information
 - 13.2.2 RS Taichi Motorcycle Apparel Product Portfolios and Specifications
- 13.2.3 RS Taichi Motorcycle Apparel Sales, Revenue, Price and Gross Margin (2019-2024)
 - 13.2.4 RS Taichi Main Business Overview
 - 13.2.5 RS Taichi Latest Developments
- 13.3 Alpinestars
 - 13.3.1 Alpinestars Company Information
 - 13.3.2 Alpinestars Motorcycle Apparel Product Portfolios and Specifications
- 13.3.3 Alpinestars Motorcycle Apparel Sales, Revenue, Price and Gross Margin (2019-2024)
 - 13.3.4 Alpinestars Main Business Overview
 - 13.3.5 Alpinestars Latest Developments
- **13.4 KOMINE**
 - 13.4.1 KOMINE Company Information
 - 13.4.2 KOMINE Motorcycle Apparel Product Portfolios and Specifications
- 13.4.3 KOMINE Motorcycle Apparel Sales, Revenue, Price and Gross Margin (2019-2024)
 - 13.4.4 KOMINE Main Business Overview
 - 13.4.5 KOMINE Latest Developments
- 13.5 GOLDWIN Motorcycle
- 13.5.1 GOLDWIN Motorcycle Company Information
- 13.5.2 GOLDWIN Motorcycle Motorcycle Apparel Product Portfolios and Specifications



- 13.5.3 GOLDWIN Motorcycle Motorcycle Apparel Sales, Revenue, Price and Gross Margin (2019-2024)
 - 13.5.4 GOLDWIN Motorcycle Main Business Overview
 - 13.5.5 GOLDWIN Motorcycle Latest Developments
- 13.6 Bell
 - 13.6.1 Bell Company Information
 - 13.6.2 Bell Motorcycle Apparel Product Portfolios and Specifications
 - 13.6.3 Bell Motorcycle Apparel Sales, Revenue, Price and Gross Margin (2019-2024)
 - 13.6.4 Bell Main Business Overview
 - 13.6.5 Bell Latest Developments
- 13.7 YeLLOW CORN
 - 13.7.1 YeLLOW CORN Company Information
- 13.7.2 YeLLOW CORN Motorcycle Apparel Product Portfolios and Specifications
- 13.7.3 YeLLOW CORN Motorcycle Apparel Sales, Revenue, Price and Gross Margin (2019-2024)
 - 13.7.4 YeLLOW CORN Main Business Overview
 - 13.7.5 YeLLOW CORN Latest Developments
- 13.8 Dainese
 - 13.8.1 Dainese Company Information
 - 13.8.2 Dainese Motorcycle Apparel Product Portfolios and Specifications
- 13.8.3 Dainese Motorcycle Apparel Sales, Revenue, Price and Gross Margin (2019-2024)
 - 13.8.4 Dainese Main Business Overview
 - 13.8.5 Dainese Latest Developments
- 13.9 Spidi
 - 13.9.1 Spidi Company Information
 - 13.9.2 Spidi Motorcycle Apparel Product Portfolios and Specifications
 - 13.9.3 Spidi Motorcycle Apparel Sales, Revenue, Price and Gross Margin (2019-2024)
 - 13.9.4 Spidi Main Business Overview
 - 13.9.5 Spidi Latest Developments
- 13.10 Held
 - 13.10.1 Held Company Information
 - 13.10.2 Held Motorcycle Apparel Product Portfolios and Specifications
- 13.10.3 Held Motorcycle Apparel Sales, Revenue, Price and Gross Margin (2019-2024)
 - 13.10.4 Held Main Business Overview
 - 13.10.5 Held Latest Developments
- 13.11 Rukka
- 13.11.1 Rukka Company Information



- 13.11.2 Rukka Motorcycle Apparel Product Portfolios and Specifications
- 13.11.3 Rukka Motorcycle Apparel Sales, Revenue, Price and Gross Margin (2019-2024)
 - 13.11.4 Rukka Main Business Overview
 - 13.11.5 Rukka Latest Developments
- 13.12 REVIT
 - 13.12.1 REVIT Company Information
 - 13.12.2 REVIT Motorcycle Apparel Product Portfolios and Specifications
- 13.12.3 REVIT Motorcycle Apparel Sales, Revenue, Price and Gross Margin (2019-2024)
 - 13.12.4 REVIT Main Business Overview
 - 13.12.5 REVIT Latest Developments
- 13.13 Furygan
 - 13.13.1 Furygan Company Information
 - 13.13.2 Furygan Motorcycle Apparel Product Portfolios and Specifications
- 13.13.3 Furygan Motorcycle Apparel Sales, Revenue, Price and Gross Margin (2019-2024)
 - 13.13.4 Furygan Main Business Overview
 - 13.13.5 Furygan Latest Developments
- 13.14 IXS (Hostettler)
 - 13.14.1 IXS (Hostettler) Company Information
 - 13.14.2 IXS (Hostettler) Motorcycle Apparel Product Portfolios and Specifications
- 13.14.3 IXS (Hostettler) Motorcycle Apparel Sales, Revenue, Price and Gross Margin (2019-2024)
 - 13.14.4 IXS (Hostettler) Main Business Overview
 - 13.14.5 IXS (Hostettler) Latest Developments
- 13.15 Polaris
 - 13.15.1 Polaris Company Information
 - 13.15.2 Polaris Motorcycle Apparel Product Portfolios and Specifications
- 13.15.3 Polaris Motorcycle Apparel Sales, Revenue, Price and Gross Margin (2019-2024)
 - 13.15.4 Polaris Main Business Overview
 - 13.15.5 Polaris Latest Developments
- 13.16 Kido
 - 13.16.1 Kido Company Information
 - 13.16.2 Kido Motorcycle Apparel Product Portfolios and Specifications
- 13.16.3 Kido Motorcycle Apparel Sales, Revenue, Price and Gross Margin (2019-2024)
- 13.16.4 Kido Main Business Overview



- 13.16.5 Kido Latest Developments
- 13.17 HJC
- 13.17.1 HJC Company Information
- 13.17.2 HJC Motorcycle Apparel Product Portfolios and Specifications
- 13.17.3 HJC Motorcycle Apparel Sales, Revenue, Price and Gross Margin (2019-2024)
 - 13.17.4 HJC Main Business Overview
 - 13.17.5 HJC Latest Developments
- 13.18 Shoei
 - 13.18.1 Shoei Company Information
 - 13.18.2 Shoei Motorcycle Apparel Product Portfolios and Specifications
- 13.18.3 Shoei Motorcycle Apparel Sales, Revenue, Price and Gross Margin (2019-2024)
 - 13.18.4 Shoei Main Business Overview
 - 13.18.5 Shoei Latest Developments
- 13.19 YOHE Helmets
 - 13.19.1 YOHE Helmets Company Information
 - 13.19.2 YOHE Helmets Motorcycle Apparel Product Portfolios and Specifications
- 13.19.3 YOHE Helmets Motorcycle Apparel Sales, Revenue, Price and Gross Margin (2019-2024)
 - 13.19.4 YOHE Helmets Main Business Overview
 - 13.19.5 YOHE Helmets Latest Developments
- 13.20 Nanhai Xinyuan Helmet
 - 13.20.1 Nanhai Xinyuan Helmet Company Information
- 13.20.2 Nanhai Xinyuan Helmet Motorcycle Apparel Product Portfolios and Specifications
- 13.20.3 Nanhai Xinyuan Helmet Motorcycle Apparel Sales, Revenue, Price and Gross Margin (2019-2024)
 - 13.20.4 Nanhai Xinyuan Helmet Main Business Overview
 - 13.20.5 Nanhai Xinyuan Helmet Latest Developments
- 13.21 PT Tarakusuma Indah
 - 13.21.1 PT Tarakusuma Indah Company Information
- 13.21.2 PT Tarakusuma Indah Motorcycle Apparel Product Portfolios and Specifications
- 13.21.3 PT Tarakusuma Indah Motorcycle Apparel Sales, Revenue, Price and Gross Margin (2019-2024)
 - 13.21.4 PT Tarakusuma Indah Main Business Overview
 - 13.21.5 PT Tarakusuma Indah Latest Developments
- 13.22 Yema Helmet



- 13.22.1 Yema Helmet Company Information
- 13.22.2 Yema Helmet Motorcycle Apparel Product Portfolios and Specifications
- 13.22.3 Yema Helmet Motorcycle Apparel Sales, Revenue, Price and Gross Margin (2019-2024)
 - 13.22.4 Yema Helmet Main Business Overview
 - 13.22.5 Yema Helmet Latest Developments
- 13.23 Duhan
 - 13.23.1 Duhan Company Information
 - 13.23.2 Duhan Motorcycle Apparel Product Portfolios and Specifications
- 13.23.3 Duhan Motorcycle Apparel Sales, Revenue, Price and Gross Margin (2019-2024)
 - 13.23.4 Duhan Main Business Overview
 - 13.23.5 Duhan Latest Developments
- 13.24 Scoyco
 - 13.24.1 Scoyco Company Information
 - 13.24.2 Scoyco Motorcycle Apparel Product Portfolios and Specifications
- 13.24.3 Scoyco Motorcycle Apparel Sales, Revenue, Price and Gross Margin (2019-2024)
 - 13.24.4 Scoyco Main Business Overview
 - 13.24.5 Scoyco Latest Developments
- 13.25 Moto-boy
 - 13.25.1 Moto-boy Company Information
 - 13.25.2 Moto-boy Motorcycle Apparel Product Portfolios and Specifications
- 13.25.3 Moto-boy Motorcycle Apparel Sales, Revenue, Price and Gross Margin (2019-2024)
 - 13.25.4 Moto-boy Main Business Overview
 - 13.25.5 Moto-boy Latest Developments
- 13.26 Lyschy
- 13.26.1 Lyschy Company Information
- 13.26.2 Lyschy Motorcycle Apparel Product Portfolios and Specifications
- 13.26.3 Lyschy Motorcycle Apparel Sales, Revenue, Price and Gross Margin (2019-2024)
 - 13.26.4 Lyschy Main Business Overview
 - 13.26.5 Lyschy Latest Developments
- 13.27 Arai
- 13.27.1 Arai Company Information
- 13.27.2 Arai Motorcycle Apparel Product Portfolios and Specifications
- 13.27.3 Arai Motorcycle Apparel Sales, Revenue, Price and Gross Margin (2019-2024)
- 13.27.4 Arai Main Business Overview



- 13.27.5 Arai Latest Developments
- 13.28 Chin Tong Helmets
 - 13.28.1 Chin Tong Helmets Company Information
 - 13.28.2 Chin Tong Helmets Motorcycle Apparel Product Portfolios and Specifications
- 13.28.3 Chin Tong Helmets Motorcycle Apparel Sales, Revenue, Price and Gross Margin (2019-2024)
 - 13.28.4 Chin Tong Helmets Main Business Overview
 - 13.28.5 Chin Tong Helmets Latest Developments

14 RESEARCH FINDINGS AND CONCLUSION



List Of Tables

LIST OF TABLES

- Table 1. Motorcycle Apparel Annual Sales CAGR by Geographic Region (2019, 2023 &
- 2030) & (\$ millions)
- Table 2. Motorcycle Apparel Annual Sales CAGR by Country/Region (2019, 2023 &
- 2030) & (\$ millions)
- Table 3. Major Players of Jacket
- Table 4. Major Players of Glove
- Table 5. Major Players of Pants
- Table 6. Major Players of Protector
- Table 7. Major Players of Shoes
- Table 8. Major Players of Helmets
- Table 9. Major Players of Base Layers
- Table 10. Global Motorcycle Apparel Sales by Type (2019-2024) & (K Units)
- Table 11. Global Motorcycle Apparel Sales Market Share by Type (2019-2024)
- Table 12. Global Motorcycle Apparel Revenue by Type (2019-2024) & (\$ million)
- Table 13. Global Motorcycle Apparel Revenue Market Share by Type (2019-2024)
- Table 14. Global Motorcycle Apparel Sale Price by Type (2019-2024) & (USD/Unit)
- Table 15. Global Motorcycle Apparel Sales by Application (2019-2024) & (K Units)
- Table 16. Global Motorcycle Apparel Sales Market Share by Application (2019-2024)
- Table 17. Global Motorcycle Apparel Revenue by Application (2019-2024)
- Table 18. Global Motorcycle Apparel Revenue Market Share by Application (2019-2024)
- Table 19. Global Motorcycle Apparel Sale Price by Application (2019-2024) & (USD/Unit)
- Table 20. Global Motorcycle Apparel Sales by Company (2019-2024) & (K Units)
- Table 21. Global Motorcycle Apparel Sales Market Share by Company (2019-2024)
- Table 22. Global Motorcycle Apparel Revenue by Company (2019-2024) (\$ Millions)
- Table 23. Global Motorcycle Apparel Revenue Market Share by Company (2019-2024)
- Table 24. Global Motorcycle Apparel Sale Price by Company (2019-2024) & (USD/Unit)
- Table 25. Key Manufacturers Motorcycle Apparel Producing Area Distribution and Sales Area
- Table 26. Players Motorcycle Apparel Products Offered
- Table 27. Motorcycle Apparel Concentration Ratio (CR3, CR5 and CR10) & (2019-2024)
- Table 28. New Products and Potential Entrants
- Table 29. Mergers & Acquisitions, Expansion
- Table 30. Global Motorcycle Apparel Sales by Geographic Region (2019-2024) & (K



Units)

- Table 31. Global Motorcycle Apparel Sales Market Share Geographic Region (2019-2024)
- Table 32. Global Motorcycle Apparel Revenue by Geographic Region (2019-2024) & (\$ millions)
- Table 33. Global Motorcycle Apparel Revenue Market Share by Geographic Region (2019-2024)
- Table 34. Global Motorcycle Apparel Sales by Country/Region (2019-2024) & (K Units)
- Table 35. Global Motorcycle Apparel Sales Market Share by Country/Region (2019-2024)
- Table 36. Global Motorcycle Apparel Revenue by Country/Region (2019-2024) & (\$ millions)
- Table 37. Global Motorcycle Apparel Revenue Market Share by Country/Region (2019-2024)
- Table 38. Americas Motorcycle Apparel Sales by Country (2019-2024) & (K Units)
- Table 39. Americas Motorcycle Apparel Sales Market Share by Country (2019-2024)
- Table 40. Americas Motorcycle Apparel Revenue by Country (2019-2024) & (\$ Millions)
- Table 41. Americas Motorcycle Apparel Revenue Market Share by Country (2019-2024)
- Table 42. Americas Motorcycle Apparel Sales by Type (2019-2024) & (K Units)
- Table 43. Americas Motorcycle Apparel Sales by Application (2019-2024) & (K Units)
- Table 44. APAC Motorcycle Apparel Sales by Region (2019-2024) & (K Units)
- Table 45. APAC Motorcycle Apparel Sales Market Share by Region (2019-2024)
- Table 46. APAC Motorcycle Apparel Revenue by Region (2019-2024) & (\$ Millions)
- Table 47. APAC Motorcycle Apparel Revenue Market Share by Region (2019-2024)
- Table 48. APAC Motorcycle Apparel Sales by Type (2019-2024) & (K Units)
- Table 49. APAC Motorcycle Apparel Sales by Application (2019-2024) & (K Units)
- Table 50. Europe Motorcycle Apparel Sales by Country (2019-2024) & (K Units)
- Table 51. Europe Motorcycle Apparel Sales Market Share by Country (2019-2024)
- Table 52. Europe Motorcycle Apparel Revenue by Country (2019-2024) & (\$ Millions)
- Table 53. Europe Motorcycle Apparel Revenue Market Share by Country (2019-2024)
- Table 54. Europe Motorcycle Apparel Sales by Type (2019-2024) & (K Units)
- Table 55. Europe Motorcycle Apparel Sales by Application (2019-2024) & (K Units)
- Table 56. Middle East & Africa Motorcycle Apparel Sales by Country (2019-2024) & (K Units)
- Table 57. Middle East & Africa Motorcycle Apparel Sales Market Share by Country (2019-2024)
- Table 58. Middle East & Africa Motorcycle Apparel Revenue by Country (2019-2024) & (\$ Millions)
- Table 59. Middle East & Africa Motorcycle Apparel Revenue Market Share by Country



(2019-2024)

- Table 60. Middle East & Africa Motorcycle Apparel Sales by Type (2019-2024) & (K Units)
- Table 61. Middle East & Africa Motorcycle Apparel Sales by Application (2019-2024) & (K Units)
- Table 62. Key Market Drivers & Growth Opportunities of Motorcycle Apparel
- Table 63. Key Market Challenges & Risks of Motorcycle Apparel
- Table 64. Key Industry Trends of Motorcycle Apparel
- Table 65. Motorcycle Apparel Raw Material
- Table 66. Key Suppliers of Raw Materials
- Table 67. Motorcycle Apparel Distributors List
- Table 68. Motorcycle Apparel Customer List
- Table 69. Global Motorcycle Apparel Sales Forecast by Region (2025-2030) & (K Units)
- Table 70. Global Motorcycle Apparel Revenue Forecast by Region (2025-2030) & (\$ millions)
- Table 71. Americas Motorcycle Apparel Sales Forecast by Country (2025-2030) & (K Units)
- Table 72. Americas Motorcycle Apparel Revenue Forecast by Country (2025-2030) & (\$ millions)
- Table 73. APAC Motorcycle Apparel Sales Forecast by Region (2025-2030) & (K Units)
- Table 74. APAC Motorcycle Apparel Revenue Forecast by Region (2025-2030) & (\$ millions)
- Table 75. Europe Motorcycle Apparel Sales Forecast by Country (2025-2030) & (K Units)
- Table 76. Europe Motorcycle Apparel Revenue Forecast by Country (2025-2030) & (\$ millions)
- Table 77. Middle East & Africa Motorcycle Apparel Sales Forecast by Country (2025-2030) & (K Units)
- Table 78. Middle East & Africa Motorcycle Apparel Revenue Forecast by Country (2025-2030) & (\$ millions)
- Table 79. Global Motorcycle Apparel Sales Forecast by Type (2025-2030) & (K Units)
- Table 80. Global Motorcycle Apparel Revenue Forecast by Type (2025-2030) & (\$ Millions)
- Table 81. Global Motorcycle Apparel Sales Forecast by Application (2025-2030) & (K Units)
- Table 82. Global Motorcycle Apparel Revenue Forecast by Application (2025-2030) & (\$ Millions)
- Table 83. Kushitani Basic Information, Motorcycle Apparel Manufacturing Base, Sales Area and Its Competitors



Table 84. Kushitani Motorcycle Apparel Product Portfolios and Specifications

Table 85. Kushitani Motorcycle Apparel Sales (K Units), Revenue (\$ Million), Price (USD/Unit) and Gross Margin (2019-2024)

Table 86. Kushitani Main Business

Table 87. Kushitani Latest Developments

Table 88. RS Taichi Basic Information, Motorcycle Apparel Manufacturing Base, Sales Area and Its Competitors

Table 89. RS Taichi Motorcycle Apparel Product Portfolios and Specifications

Table 90. RS Taichi Motorcycle Apparel Sales (K Units), Revenue (\$ Million), Price (USD/Unit) and Gross Margin (2019-2024)

Table 91. RS Taichi Main Business

Table 92. RS Taichi Latest Developments

Table 93. Alpinestars Basic Information, Motorcycle Apparel Manufacturing Base, Sales Area and Its Competitors

Table 94. Alpinestars Motorcycle Apparel Product Portfolios and Specifications

Table 95. Alpinestars Motorcycle Apparel Sales (K Units), Revenue (\$ Million), Price (USD/Unit) and Gross Margin (2019-2024)

Table 96. Alpinestars Main Business

Table 97. Alpinestars Latest Developments

Table 98. KOMINE Basic Information, Motorcycle Apparel Manufacturing Base, Sales Area and Its Competitors

Table 99. KOMINE Motorcycle Apparel Product Portfolios and Specifications

Table 100. KOMINE Motorcycle Apparel Sales (K Units), Revenue (\$ Million), Price (USD/Unit) and Gross Margin (2019-2024)

Table 101. KOMINE Main Business

Table 102. KOMINE Latest Developments

Table 103. GOLDWIN Motorcycle Basic Information, Motorcycle Apparel Manufacturing Base, Sales Area and Its Competitors

Table 104. GOLDWIN Motorcycle Motorcycle Apparel Product Portfolios and Specifications

Table 105. GOLDWIN Motorcycle Motorcycle Apparel Sales (K Units), Revenue (\$ Million), Price (USD/Unit) and Gross Margin (2019-2024)

Table 106. GOLDWIN Motorcycle Main Business

Table 107. GOLDWIN Motorcycle Latest Developments

Table 108. Bell Basic Information, Motorcycle Apparel Manufacturing Base, Sales Area and Its Competitors

Table 109. Bell Motorcycle Apparel Product Portfolios and Specifications

Table 110. Bell Motorcycle Apparel Sales (K Units), Revenue (\$ Million), Price (USD/Unit) and Gross Margin (2019-2024)



Table 111. Bell Main Business

Table 112. Bell Latest Developments

Table 113. YeLLOW CORN Basic Information, Motorcycle Apparel Manufacturing Base,

Sales Area and Its Competitors

Table 114. YeLLOW CORN Motorcycle Apparel Product Portfolios and Specifications

Table 115. YeLLOW CORN Motorcycle Apparel Sales (K Units), Revenue (\$ Million),

Price (USD/Unit) and Gross Margin (2019-2024)

Table 116. YeLLOW CORN Main Business

Table 117. YeLLOW CORN Latest Developments

Table 118. Dainese Basic Information, Motorcycle Apparel Manufacturing Base, Sales

Area and Its Competitors

Table 119. Dainese Motorcycle Apparel Product Portfolios and Specifications

Table 120. Dainese Motorcycle Apparel Sales (K Units), Revenue (\$ Million), Price

(USD/Unit) and Gross Margin (2019-2024)

Table 121. Dainese Main Business

Table 122. Dainese Latest Developments

Table 123. Spidi Basic Information, Motorcycle Apparel Manufacturing Base, Sales Area

and Its Competitors

Table 124. Spidi Motorcycle Apparel Product Portfolios and Specifications

Table 125. Spidi Motorcycle Apparel Sales (K Units), Revenue (\$ Million), Price

(USD/Unit) and Gross Margin (2019-2024)

Table 126. Spidi Main Business

Table 127. Spidi Latest Developments

Table 128. Held Basic Information, Motorcycle Apparel Manufacturing Base, Sales Area

and Its Competitors

Table 129. Held Motorcycle Apparel Product Portfolios and Specifications

Table 130. Held Motorcycle Apparel Sales (K Units), Revenue (\$ Million), Price

(USD/Unit) and Gross Margin (2019-2024)

Table 131. Held Main Business

Table 132. Held Latest Developments

Table 133. Rukka Basic Information, Motorcycle Apparel Manufacturing Base, Sales

Area and Its Competitors

Table 134. Rukka Motorcycle Apparel Product Portfolios and Specifications

Table 135. Rukka Motorcycle Apparel Sales (K Units), Revenue (\$ Million), Price

(USD/Unit) and Gross Margin (2019-2024)

Table 136. Rukka Main Business

Table 137. Rukka Latest Developments

Table 138. REVIT Basic Information, Motorcycle Apparel Manufacturing Base, Sales

Area and Its Competitors



Table 139. REVIT Motorcycle Apparel Product Portfolios and Specifications

Table 140. REVIT Motorcycle Apparel Sales (K Units), Revenue (\$ Million), Price

(USD/Unit) and Gross Margin (2019-2024)

Table 141. REVIT Main Business

Table 142. REVIT Latest Developments

Table 143. Furygan Basic Information, Motorcycle Apparel Manufacturing Base, Sales

Area and Its Competitors

Table 144. Furygan Motorcycle Apparel Product Portfolios and Specifications

Table 145. Furygan Motorcycle Apparel Sales (K Units), Revenue (\$ Million), Price

(USD/Unit) and Gross Margin (2019-2024)

Table 146. Furygan Main Business

Table 147. Furygan Latest Developments

Table 148. IXS (Hostettler) Basic Information, Motorcycle Apparel Manufacturing Base,

Sales Area and Its Competitors

Table 149. IXS (Hostettler) Motorcycle Apparel Product Portfolios and Specifications

Table 150. IXS (Hostettler) Motorcycle Apparel Sales (K Units), Revenue (\$ Million),

Price (USD/Unit) and Gross Margin (2019-2024)

Table 151. IXS (Hostettler) Main Business

Table 152. IXS (Hostettler) Latest Developments

Table 153. Polaris Basic Information, Motorcycle Apparel Manufacturing Base, Sales

Area and Its Competitors

Table 154. Polaris Motorcycle Apparel Product Portfolios and Specifications

Table 155. Polaris Motorcycle Apparel Sales (K Units), Revenue (\$ Million), Price

(USD/Unit) and Gross Margin (2019-2024)

Table 156. Polaris Main Business

Table 157. Polaris Latest Developments

Table 158. Kido Basic Information, Motorcycle Apparel Manufacturing Base, Sales Area

and Its Competitors

Table 159. Kido Motorcycle Apparel Product Portfolios and Specifications

Table 160. Kido Motorcycle Apparel Sales (K Units), Revenue (\$ Million), Price

(USD/Unit) and Gross Margin (2019-2024)

Table 161. Kido Main Business

Table 162. Kido Latest Developments

Table 163. HJC Basic Information, Motorcycle Apparel Manufacturing Base, Sales Area

and Its Competitors

Table 164. HJC Motorcycle Apparel Product Portfolios and Specifications

Table 165. HJC Motorcycle Apparel Sales (K Units), Revenue (\$ Million), Price

(USD/Unit) and Gross Margin (2019-2024)

Table 166. HJC Main Business



Table 167. HJC Latest Developments

Table 168. Shoei Basic Information, Motorcycle Apparel Manufacturing Base, Sales Area and Its Competitors

Table 169. Shoei Motorcycle Apparel Product Portfolios and Specifications

Table 170. Shoei Motorcycle Apparel Sales (K Units), Revenue (\$ Million), Price

(USD/Unit) and Gross Margin (2019-2024)

Table 171. Shoei Main Business

Table 172. Shoei Latest Developments

Table 173. YOHE Helmets Basic Information, Motorcycle Apparel Manufacturing Base,

Sales Area and Its Competitors

Table 174. YOHE Helmets Motorcycle Apparel Product Portfolios and Specifications

Table 175. YOHE Helmets Motorcycle Apparel Sales (K Units), Revenue (\$ Million),

Price (USD/Unit) and Gross Margin (2019-2024)

Table 176. YOHE Helmets Main Business

Table 177. YOHE Helmets Latest Developments

Table 178. Nanhai Xinyuan Helmet Basic Information, Motorcycle Apparel

Manufacturing Base, Sales Area and Its Competitors

Table 179. Nanhai Xinyuan Helmet Motorcycle Apparel Product Portfolios and Specifications

Table 180. Nanhai Xinyuan Helmet Motorcycle Apparel Sales (K Units), Revenue (\$

Million), Price (USD/Unit) and Gross Margin (2019-2024)

Table 181. Nanhai Xinyuan Helmet Main Business

Table 182. Nanhai Xinyuan Helmet Latest Developments

Table 183. PT Tarakusuma Indah Basic Information, Motorcycle Apparel Manufacturing

Base, Sales Area and Its Competitors

Table 184. PT Tarakusuma Indah Motorcycle Apparel Product Portfolios and

Specifications

Table 185. PT Tarakusuma Indah Motorcycle Apparel Sales (K Units), Revenue (\$

Million), Price (USD/Unit) and Gross Margin (2019-2024)

Table 186. PT Tarakusuma Indah Main Business

Table 187. PT Tarakusuma Indah Latest Developments

Table 188. Yema Helmet Basic Information, Motorcycle Apparel Manufacturing Base,

Sales Area and Its Competitors

Table 189. Yema Helmet Motorcycle Apparel Product Portfolios and Specifications

Table 190. Yema Helmet Motorcycle Apparel Sales (K Units), Revenue (\$ Million), Price

(USD/Unit) and Gross Margin (2019-2024)

Table 191. Yema Helmet Main Business

Table 192. Yema Helmet Latest Developments

Table 193. Duhan Basic Information, Motorcycle Apparel Manufacturing Base, Sales



Area and Its Competitors

Table 194. Duhan Motorcycle Apparel Product Portfolios and Specifications

Table 195. Duhan Motorcycle Apparel Sales (K Units), Revenue (\$ Million), Price

(USD/Unit) and Gross Margin (2019-2024)

Table 196. Duhan Main Business

Table 197. Duhan Latest Developments

Table 198. Scoyco Basic Information, Motorcycle Apparel Manufacturing Base, Sales

Area and Its Competitors

Table 199. Scoyco Motorcycle Apparel Product Portfolios and Specifications

Table 200. Scoyco Motorcycle Apparel Sales (K Units), Revenue (\$ Million), Price

(USD/Unit) and Gross Margin (2019-2024)

Table 201. Scoyco Main Business

Table 202. Scoyco Latest Developments

Table 203. Moto-boy Basic Information, Motorcycle Apparel Manufacturing Base, Sales

Area and Its Competitors

Table 204. Moto-boy Motorcycle Apparel Product Portfolios and Specifications

Table 205. Moto-boy Motorcycle Apparel Sales (K Units), Revenue (\$ Million), Price

(USD/Unit) and Gross Margin (2019-2024)

Table 206. Moto-boy Main Business

Table 207. Moto-boy Latest Developments

Table 208. Lyschy Basic Information, Motorcycle Apparel Manufacturing Base, Sales

Area and Its Competitors

Table 209. Lyschy Motorcycle Apparel Product Portfolios and Specifications

Table 210. Lyschy Motorcycle Apparel Sales (K Units), Revenue (\$ Million), Price

(USD/Unit) and Gross Margin (2019-2024)

Table 211. Lyschy Main Business

Table 212. Lyschy Latest Developments

Table 213. Arai Basic Information, Motorcycle Apparel Manufacturing Base, Sales Area

and Its Competitors

Table 214. Arai Motorcycle Apparel Product Portfolios and Specifications

Table 215. Arai Motorcycle Apparel Sales (K Units), Revenue (\$ Million), Price

(USD/Unit) and Gross Margin (2019-2024)

Table 216. Arai Main Business

Table 217. Arai Latest Developments

Table 218. Chin Tong Helmets Basic Information, Motorcycle Apparel Manufacturing

Base, Sales Area and Its Competitors

Table 219. Chin Tong Helmets Motorcycle Apparel Product Portfolios and Specifications

Table 220. Chin Tong Helmets Motorcycle Apparel Sales (K Units), Revenue (\$ Million),

Price (USD/Unit) and Gross Margin (2019-2024)



Table 221. Chin Tong Helmets Main Business

Table 222. Chin Tong Helmets Latest Developments



List Of Figures

LIST OF FIGURES

- Figure 1. Picture of Motorcycle Apparel
- Figure 2. Motorcycle Apparel Report Years Considered
- Figure 3. Research Objectives
- Figure 4. Research Methodology
- Figure 5. Research Process and Data Source
- Figure 6. Global Motorcycle Apparel Sales Growth Rate 2019-2030 (K Units)
- Figure 7. Global Motorcycle Apparel Revenue Growth Rate 2019-2030 (\$ Millions)
- Figure 8. Motorcycle Apparel Sales by Region (2019, 2023 & 2030) & (\$ Millions)
- Figure 9. Product Picture of Jacket
- Figure 10. Product Picture of Glove
- Figure 11. Product Picture of Pants
- Figure 12. Product Picture of Protector
- Figure 13. Product Picture of Shoes
- Figure 14. Product Picture of Helmets
- Figure 15. Product Picture of Base Layers
- Figure 16. Global Motorcycle Apparel Sales Market Share by Type in 2023
- Figure 17. Global Motorcycle Apparel Revenue Market Share by Type (2019-2024)
- Figure 18. Motorcycle Apparel Consumed in Road Motorcycle Apparel
- Figure 19. Global Motorcycle Apparel Market: Road Motorcycle Apparel (2019-2024) & (K Units)
- Figure 20. Motorcycle Apparel Consumed in Off-road Motorcycle Apparel
- Figure 21. Global Motorcycle Apparel Market: Off-road Motorcycle Apparel (2019-2024) & (K Units)
- Figure 22. Global Motorcycle Apparel Sales Market Share by Application (2023)
- Figure 23. Global Motorcycle Apparel Revenue Market Share by Application in 2023
- Figure 24. Motorcycle Apparel Sales Market by Company in 2023 (K Units)
- Figure 25. Global Motorcycle Apparel Sales Market Share by Company in 2023
- Figure 26. Motorcycle Apparel Revenue Market by Company in 2023 (\$ Million)
- Figure 27. Global Motorcycle Apparel Revenue Market Share by Company in 2023
- Figure 28. Global Motorcycle Apparel Sales Market Share by Geographic Region (2019-2024)
- Figure 29. Global Motorcycle Apparel Revenue Market Share by Geographic Region in 2023
- Figure 30. Americas Motorcycle Apparel Sales 2019-2024 (K Units)
- Figure 31. Americas Motorcycle Apparel Revenue 2019-2024 (\$ Millions)



- Figure 32. APAC Motorcycle Apparel Sales 2019-2024 (K Units)
- Figure 33. APAC Motorcycle Apparel Revenue 2019-2024 (\$ Millions)
- Figure 34. Europe Motorcycle Apparel Sales 2019-2024 (K Units)
- Figure 35. Europe Motorcycle Apparel Revenue 2019-2024 (\$ Millions)
- Figure 36. Middle East & Africa Motorcycle Apparel Sales 2019-2024 (K Units)
- Figure 37. Middle East & Africa Motorcycle Apparel Revenue 2019-2024 (\$ Millions)
- Figure 38. Americas Motorcycle Apparel Sales Market Share by Country in 2023
- Figure 39. Americas Motorcycle Apparel Revenue Market Share by Country in 2023
- Figure 40. Americas Motorcycle Apparel Sales Market Share by Type (2019-2024)
- Figure 41. Americas Motorcycle Apparel Sales Market Share by Application (2019-2024)
- Figure 42. United States Motorcycle Apparel Revenue Growth 2019-2024 (\$ Millions)
- Figure 43. Canada Motorcycle Apparel Revenue Growth 2019-2024 (\$ Millions)
- Figure 44. Mexico Motorcycle Apparel Revenue Growth 2019-2024 (\$ Millions)
- Figure 45. Brazil Motorcycle Apparel Revenue Growth 2019-2024 (\$ Millions)
- Figure 46. APAC Motorcycle Apparel Sales Market Share by Region in 2023
- Figure 47. APAC Motorcycle Apparel Revenue Market Share by Regions in 2023
- Figure 48. APAC Motorcycle Apparel Sales Market Share by Type (2019-2024)
- Figure 49. APAC Motorcycle Apparel Sales Market Share by Application (2019-2024)
- Figure 50. China Motorcycle Apparel Revenue Growth 2019-2024 (\$ Millions)
- Figure 51. Japan Motorcycle Apparel Revenue Growth 2019-2024 (\$ Millions)
- Figure 52. South Korea Motorcycle Apparel Revenue Growth 2019-2024 (\$ Millions)
- Figure 53. Southeast Asia Motorcycle Apparel Revenue Growth 2019-2024 (\$ Millions)
- Figure 54. India Motorcycle Apparel Revenue Growth 2019-2024 (\$ Millions)
- Figure 55. Australia Motorcycle Apparel Revenue Growth 2019-2024 (\$ Millions)
- Figure 56. China Taiwan Motorcycle Apparel Revenue Growth 2019-2024 (\$ Millions)
- Figure 57. Europe Motorcycle Apparel Sales Market Share by Country in 2023
- Figure 58. Europe Motorcycle Apparel Revenue Market Share by Country in 2023
- Figure 59. Europe Motorcycle Apparel Sales Market Share by Type (2019-2024)
- Figure 60. Europe Motorcycle Apparel Sales Market Share by Application (2019-2024)
- Figure 61. Germany Motorcycle Apparel Revenue Growth 2019-2024 (\$ Millions)
- Figure 62. France Motorcycle Apparel Revenue Growth 2019-2024 (\$ Millions)
- Figure 63. UK Motorcycle Apparel Revenue Growth 2019-2024 (\$ Millions)
- Figure 64. Italy Motorcycle Apparel Revenue Growth 2019-2024 (\$ Millions)
- Figure 65. Russia Motorcycle Apparel Revenue Growth 2019-2024 (\$ Millions)
- Figure 66. Middle East & Africa Motorcycle Apparel Sales Market Share by Country in 2023
- Figure 67. Middle East & Africa Motorcycle Apparel Revenue Market Share by Country in 2023



Figure 68. Middle East & Africa Motorcycle Apparel Sales Market Share by Type (2019-2024)

Figure 69. Middle East & Africa Motorcycle Apparel Sales Market Share by Application (2019-2024)

Figure 70. Egypt Motorcycle Apparel Revenue Growth 2019-2024 (\$ Millions)

Figure 71. South Africa Motorcycle Apparel Revenue Growth 2019-2024 (\$ Millions)

Figure 72. Israel Motorcycle Apparel Revenue Growth 2019-2024 (\$ Millions)

Figure 73. Turkey Motorcycle Apparel Revenue Growth 2019-2024 (\$ Millions)

Figure 74. GCC Country Motorcycle Apparel Revenue Growth 2019-2024 (\$ Millions)

Figure 75. Manufacturing Cost Structure Analysis of Motorcycle Apparel in 2023

Figure 76. Manufacturing Process Analysis of Motorcycle Apparel

Figure 77. Industry Chain Structure of Motorcycle Apparel

Figure 78. Channels of Distribution

Figure 79. Global Motorcycle Apparel Sales Market Forecast by Region (2025-2030)

Figure 80. Global Motorcycle Apparel Revenue Market Share Forecast by Region (2025-2030)

Figure 81. Global Motorcycle Apparel Sales Market Share Forecast by Type (2025-2030)

Figure 82. Global Motorcycle Apparel Revenue Market Share Forecast by Type (2025-2030)

Figure 83. Global Motorcycle Apparel Sales Market Share Forecast by Application (2025-2030)

Figure 84. Global Motorcycle Apparel Revenue Market Share Forecast by Application (2025-2030)



I would like to order

Product name: Global Motorcycle Apparel Market Growth 2024-2030
Product link: https://marketpublishers.com/r/G576C6B29A2EN.html

Price: US\$ 3,660.00 (Single User License / Electronic Delivery)

If you want to order Corporate License or Hard Copy, please, contact our Customer

Service:

info@marketpublishers.com

Payment

To pay by Credit Card (Visa, MasterCard, American Express, PayPal), please, click button on product page https://marketpublishers.com/r/G576C6B29A2EN.html

To pay by Wire Transfer, please, fill in your contact details in the form below:

First name:		
Last name:		
Email:		
Company:		
Address:		
City:		
Zip code:		
Country:		
Tel:		
Fax:		
Your message:		
	**All fields are required	
	Custumer signature	

Please, note that by ordering from marketpublishers.com you are agreeing to our Terms & Conditions at https://marketpublishers.com/docs/terms.html

To place an order via fax simply print this form, fill in the information below and fax the completed form to +44 20 7900 3970