

Global Monitoring Video Cameras Market Growth 2024-2030

https://marketpublishers.com/r/G1C899A7993CEN.html

Date: June 2024

Pages: 116

Price: US\$ 3,660.00 (Single User License)

ID: G1C899A7993CEN

Abstracts

The report requires updating with new data and is sent in 48 hours after order is placed.

According to our LPI (LP Information) latest study, the global Monitoring Video Cameras market size was valued at US\$ million in 2023. With growing demand in downstream market, the Monitoring Video Cameras is forecast to a readjusted size of US\$ million by 2030 with a CAGR of % during review period.

The research report highlights the growth potential of the global Monitoring Video Cameras market. Monitoring Video Cameras are expected to show stable growth in the future market. However, product differentiation, reducing costs, and supply chain optimization remain crucial for the widespread adoption of Monitoring Video Cameras. Market players need to invest in research and development, forge strategic partnerships, and align their offerings with evolving consumer preferences to capitalize on the immense opportunities presented by the Monitoring Video Cameras market.

Key Features:

The report on Monitoring Video Cameras market reflects various aspects and provide valuable insights into the industry.

Market Size and Growth: The research report provide an overview of the current size and growth of the Monitoring Video Cameras market. It may include historical data, market segmentation by Type (e.g., CCTV Video Cameras, Infrared Video Cameras), and regional breakdowns.

Market Drivers and Challenges: The report can identify and analyse the factors driving



the growth of the Monitoring Video Cameras market, such as government regulations, environmental concerns, technological advancements, and changing consumer preferences. It can also highlight the challenges faced by the industry, including infrastructure limitations, range anxiety, and high upfront costs.

Competitive Landscape: The research report provides analysis of the competitive landscape within the Monitoring Video Cameras market. It includes profiles of key players, their market share, strategies, and product offerings. The report can also highlight emerging players and their potential impact on the market.

Technological Developments: The research report can delve into the latest technological developments in the Monitoring Video Cameras industry. This include advancements in Monitoring Video Cameras technology, Monitoring Video Cameras new entrants, Monitoring Video Cameras new investment, and other innovations that are shaping the future of Monitoring Video Cameras.

Downstream Procumbent Preference: The report can shed light on customer procumbent behaviour and adoption trends in the Monitoring Video Cameras market. It includes factors influencing customer 'purchasing decisions, preferences for Monitoring Video Cameras product.

Government Policies and Incentives: The research report analyse the impact of government policies and incentives on the Monitoring Video Cameras market. This may include an assessment of regulatory frameworks, subsidies, tax incentives, and other measures aimed at promoting Monitoring Video Cameras market. The report also evaluates the effectiveness of these policies in driving market growth.

Environmental Impact and Sustainability: The research report assess the environmental impact and sustainability aspects of the Monitoring Video Cameras market.

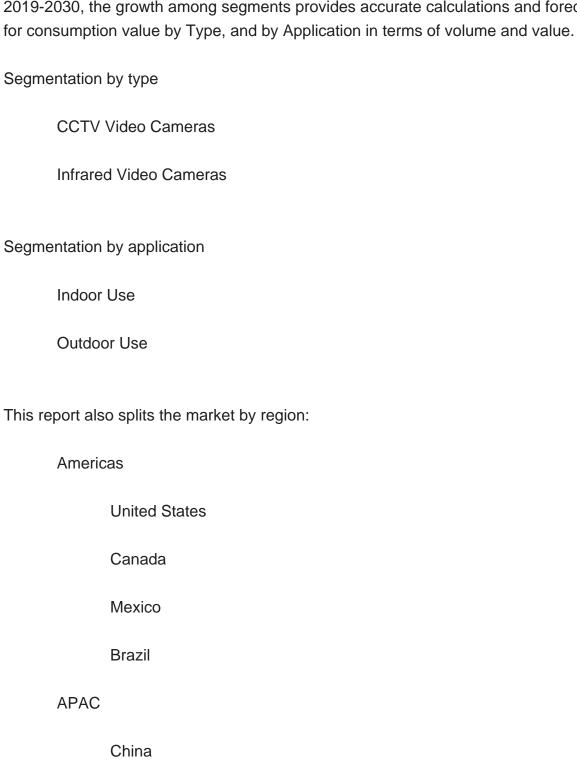
Market Forecasts and Future Outlook: Based on the analysis conducted, the research report provide market forecasts and outlook for the Monitoring Video Cameras industry. This includes projections of market size, growth rates, regional trends, and predictions on technological advancements and policy developments.

Recommendations and Opportunities: The report conclude with recommendations for industry stakeholders, policymakers, and investors. It highlights potential opportunities for market players to capitalize on emerging trends, overcome challenges, and contribute to the growth and development of the Monitoring Video Cameras market.



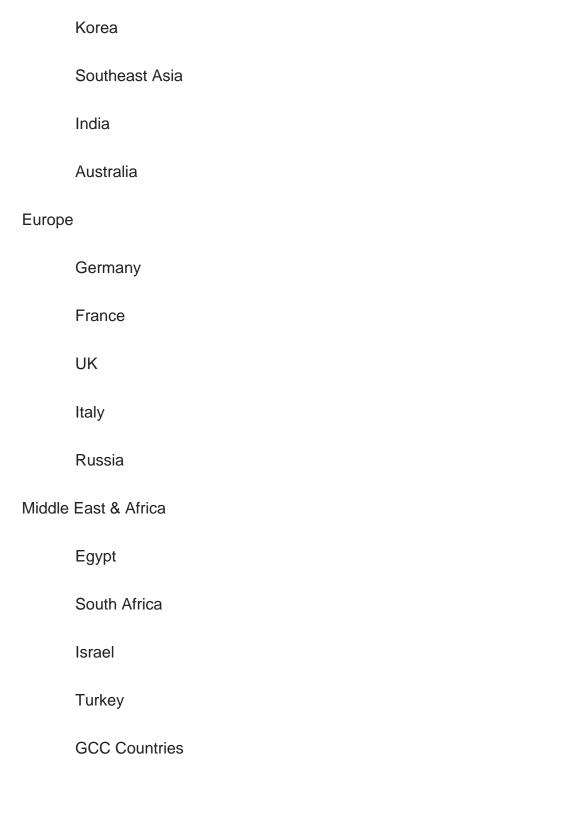
Market Segmentation:

Monitoring Video Cameras market is split by Type and by Application. For the period 2019-2030, the growth among segments provides accurate calculations and forecasts



Japan

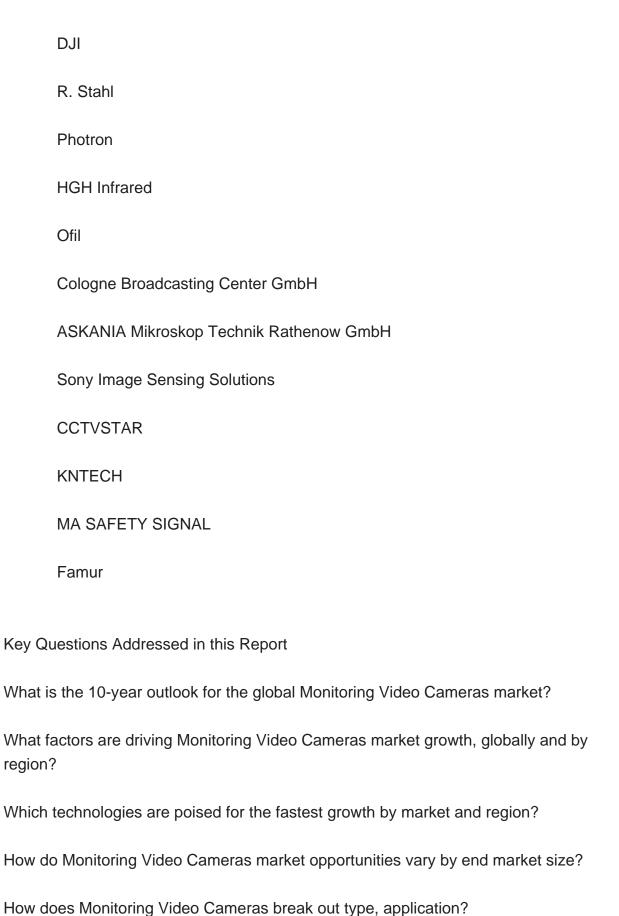




The below companies that are profiled have been selected based on inputs gathered from primary experts and analyzing the company's coverage, product portfolio, its market penetration.

FeiyuTech







Contents

1 SCOPE OF THE REPORT

- 1.1 Market Introduction
- 1.2 Years Considered
- 1.3 Research Objectives
- 1.4 Market Research Methodology
- 1.5 Research Process and Data Source
- 1.6 Economic Indicators
- 1.7 Currency Considered
- 1.8 Market Estimation Caveats

2 EXECUTIVE SUMMARY

- 2.1 World Market Overview
 - 2.1.1 Global Monitoring Video Cameras Annual Sales 2019-2030
- 2.1.2 World Current & Future Analysis for Monitoring Video Cameras by Geographic Region, 2019, 2023 & 2030
- 2.1.3 World Current & Future Analysis for Monitoring Video Cameras by Country/Region, 2019, 2023 & 2030
- 2.2 Monitoring Video Cameras Segment by Type
 - 2.2.1 CCTV Video Cameras
 - 2.2.2 Infrared Video Cameras
- 2.3 Monitoring Video Cameras Sales by Type
 - 2.3.1 Global Monitoring Video Cameras Sales Market Share by Type (2019-2024)
- 2.3.2 Global Monitoring Video Cameras Revenue and Market Share by Type (2019-2024)
 - 2.3.3 Global Monitoring Video Cameras Sale Price by Type (2019-2024)
- 2.4 Monitoring Video Cameras Segment by Application
 - 2.4.1 Indoor Use
 - 2.4.2 Outdoor Use
- 2.5 Monitoring Video Cameras Sales by Application
 - 2.5.1 Global Monitoring Video Cameras Sale Market Share by Application (2019-2024)
- 2.5.2 Global Monitoring Video Cameras Revenue and Market Share by Application (2019-2024)
- 2.5.3 Global Monitoring Video Cameras Sale Price by Application (2019-2024)

3 GLOBAL MONITORING VIDEO CAMERAS BY COMPANY



- 3.1 Global Monitoring Video Cameras Breakdown Data by Company
 - 3.1.1 Global Monitoring Video Cameras Annual Sales by Company (2019-2024)
- 3.1.2 Global Monitoring Video Cameras Sales Market Share by Company (2019-2024)
- 3.2 Global Monitoring Video Cameras Annual Revenue by Company (2019-2024)
 - 3.2.1 Global Monitoring Video Cameras Revenue by Company (2019-2024)
- 3.2.2 Global Monitoring Video Cameras Revenue Market Share by Company (2019-2024)
- 3.3 Global Monitoring Video Cameras Sale Price by Company
- 3.4 Key Manufacturers Monitoring Video Cameras Producing Area Distribution, Sales Area, Product Type
 - 3.4.1 Key Manufacturers Monitoring Video Cameras Product Location Distribution
 - 3.4.2 Players Monitoring Video Cameras Products Offered
- 3.5 Market Concentration Rate Analysis
 - 3.5.1 Competition Landscape Analysis
 - 3.5.2 Concentration Ratio (CR3, CR5 and CR10) & (2019-2024)
- 3.6 New Products and Potential Entrants
- 3.7 Mergers & Acquisitions, Expansion

4 WORLD HISTORIC REVIEW FOR MONITORING VIDEO CAMERAS BY GEOGRAPHIC REGION

- 4.1 World Historic Monitoring Video Cameras Market Size by Geographic Region (2019-2024)
- 4.1.1 Global Monitoring Video Cameras Annual Sales by Geographic Region (2019-2024)
- 4.1.2 Global Monitoring Video Cameras Annual Revenue by Geographic Region (2019-2024)
- 4.2 World Historic Monitoring Video Cameras Market Size by Country/Region (2019-2024)
 - 4.2.1 Global Monitoring Video Cameras Annual Sales by Country/Region (2019-2024)
- 4.2.2 Global Monitoring Video Cameras Annual Revenue by Country/Region (2019-2024)
- 4.3 Americas Monitoring Video Cameras Sales Growth
- 4.4 APAC Monitoring Video Cameras Sales Growth
- 4.5 Europe Monitoring Video Cameras Sales Growth
- 4.6 Middle East & Africa Monitoring Video Cameras Sales Growth

5 AMERICAS



- 5.1 Americas Monitoring Video Cameras Sales by Country
 - 5.1.1 Americas Monitoring Video Cameras Sales by Country (2019-2024)
 - 5.1.2 Americas Monitoring Video Cameras Revenue by Country (2019-2024)
- 5.2 Americas Monitoring Video Cameras Sales by Type
- 5.3 Americas Monitoring Video Cameras Sales by Application
- 5.4 United States
- 5.5 Canada
- 5.6 Mexico
- 5.7 Brazil

6 APAC

- 6.1 APAC Monitoring Video Cameras Sales by Region
- 6.1.1 APAC Monitoring Video Cameras Sales by Region (2019-2024)
- 6.1.2 APAC Monitoring Video Cameras Revenue by Region (2019-2024)
- 6.2 APAC Monitoring Video Cameras Sales by Type
- 6.3 APAC Monitoring Video Cameras Sales by Application
- 6.4 China
- 6.5 Japan
- 6.6 South Korea
- 6.7 Southeast Asia
- 6.8 India
- 6.9 Australia
- 6.10 China Taiwan

7 EUROPE

- 7.1 Europe Monitoring Video Cameras by Country
 - 7.1.1 Europe Monitoring Video Cameras Sales by Country (2019-2024)
 - 7.1.2 Europe Monitoring Video Cameras Revenue by Country (2019-2024)
- 7.2 Europe Monitoring Video Cameras Sales by Type
- 7.3 Europe Monitoring Video Cameras Sales by Application
- 7.4 Germany
- 7.5 France
- 7.6 UK
- 7.7 Italy
- 7.8 Russia



8 MIDDLE EAST & AFRICA

- 8.1 Middle East & Africa Monitoring Video Cameras by Country
 - 8.1.1 Middle East & Africa Monitoring Video Cameras Sales by Country (2019-2024)
- 8.1.2 Middle East & Africa Monitoring Video Cameras Revenue by Country (2019-2024)
- 8.2 Middle East & Africa Monitoring Video Cameras Sales by Type
- 8.3 Middle East & Africa Monitoring Video Cameras Sales by Application
- 8.4 Egypt
- 8.5 South Africa
- 8.6 Israel
- 8.7 Turkey
- 8.8 GCC Countries

9 MARKET DRIVERS, CHALLENGES AND TRENDS

- 9.1 Market Drivers & Growth Opportunities
- 9.2 Market Challenges & Risks
- 9.3 Industry Trends

10 MANUFACTURING COST STRUCTURE ANALYSIS

- 10.1 Raw Material and Suppliers
- 10.2 Manufacturing Cost Structure Analysis of Monitoring Video Cameras
- 10.3 Manufacturing Process Analysis of Monitoring Video Cameras
- 10.4 Industry Chain Structure of Monitoring Video Cameras

11 MARKETING, DISTRIBUTORS AND CUSTOMER

- 11.1 Sales Channel
 - 11.1.1 Direct Channels
 - 11.1.2 Indirect Channels
- 11.2 Monitoring Video Cameras Distributors
- 11.3 Monitoring Video Cameras Customer

12 WORLD FORECAST REVIEW FOR MONITORING VIDEO CAMERAS BY GEOGRAPHIC REGION

12.1 Global Monitoring Video Cameras Market Size Forecast by Region



- 12.1.1 Global Monitoring Video Cameras Forecast by Region (2025-2030)
- 12.1.2 Global Monitoring Video Cameras Annual Revenue Forecast by Region (2025-2030)
- 12.2 Americas Forecast by Country
- 12.3 APAC Forecast by Region
- 12.4 Europe Forecast by Country
- 12.5 Middle East & Africa Forecast by Country
- 12.6 Global Monitoring Video Cameras Forecast by Type
- 12.7 Global Monitoring Video Cameras Forecast by Application

13 KEY PLAYERS ANALYSIS

- 13.1 FeiyuTech
 - 13.1.1 FeiyuTech Company Information
 - 13.1.2 FeiyuTech Monitoring Video Cameras Product Portfolios and Specifications
- 13.1.3 FeiyuTech Monitoring Video Cameras Sales, Revenue, Price and Gross Margin (2019-2024)
 - 13.1.4 FeiyuTech Main Business Overview
 - 13.1.5 FeiyuTech Latest Developments
- 13.2 DJI
 - 13.2.1 DJI Company Information
 - 13.2.2 DJI Monitoring Video Cameras Product Portfolios and Specifications
- 13.2.3 DJI Monitoring Video Cameras Sales, Revenue, Price and Gross Margin (2019-2024)
 - 13.2.4 DJI Main Business Overview
 - 13.2.5 DJI Latest Developments
- 13.3 R. Stahl
 - 13.3.1 R. Stahl Company Information
 - 13.3.2 R. Stahl Monitoring Video Cameras Product Portfolios and Specifications
- 13.3.3 R. Stahl Monitoring Video Cameras Sales, Revenue, Price and Gross Margin (2019-2024)
 - 13.3.4 R. Stahl Main Business Overview
 - 13.3.5 R. Stahl Latest Developments
- 13.4 Photron
- 13.4.1 Photron Company Information
- 13.4.2 Photron Monitoring Video Cameras Product Portfolios and Specifications
- 13.4.3 Photron Monitoring Video Cameras Sales, Revenue, Price and Gross Margin (2019-2024)
 - 13.4.4 Photron Main Business Overview



- 13.4.5 Photron Latest Developments
- 13.5 HGH Infrared
 - 13.5.1 HGH Infrared Company Information
 - 13.5.2 HGH Infrared Monitoring Video Cameras Product Portfolios and Specifications
- 13.5.3 HGH Infrared Monitoring Video Cameras Sales, Revenue, Price and Gross Margin (2019-2024)
 - 13.5.4 HGH Infrared Main Business Overview
 - 13.5.5 HGH Infrared Latest Developments
- 13.6 Ofil
 - 13.6.1 Ofil Company Information
 - 13.6.2 Ofil Monitoring Video Cameras Product Portfolios and Specifications
- 13.6.3 Ofil Monitoring Video Cameras Sales, Revenue, Price and Gross Margin (2019-2024)
 - 13.6.4 Ofil Main Business Overview
 - 13.6.5 Ofil Latest Developments
- 13.7 Cologne Broadcasting Center GmbH
- 13.7.1 Cologne Broadcasting Center GmbH Company Information
- 13.7.2 Cologne Broadcasting Center GmbH Monitoring Video Cameras Product Portfolios and Specifications
- 13.7.3 Cologne Broadcasting Center GmbH Monitoring Video Cameras Sales, Revenue, Price and Gross Margin (2019-2024)
- 13.7.4 Cologne Broadcasting Center GmbH Main Business Overview
- 13.7.5 Cologne Broadcasting Center GmbH Latest Developments
- 13.8 ASKANIA Mikroskop Technik Rathenow GmbH
 - 13.8.1 ASKANIA Mikroskop Technik Rathenow GmbH Company Information
- 13.8.2 ASKANIA Mikroskop Technik Rathenow GmbH Monitoring Video Cameras Product Portfolios and Specifications
- 13.8.3 ASKANIA Mikroskop Technik Rathenow GmbH Monitoring Video Cameras Sales, Revenue, Price and Gross Margin (2019-2024)
 - 13.8.4 ASKANIA Mikroskop Technik Rathenow GmbH Main Business Overview
- 13.8.5 ASKANIA Mikroskop Technik Rathenow GmbH Latest Developments
- 13.9 Sony Image Sensing Solutions
 - 13.9.1 Sony Image Sensing Solutions Company Information
- 13.9.2 Sony Image Sensing Solutions Monitoring Video Cameras Product Portfolios and Specifications
- 13.9.3 Sony Image Sensing Solutions Monitoring Video Cameras Sales, Revenue, Price and Gross Margin (2019-2024)
 - 13.9.4 Sony Image Sensing Solutions Main Business Overview
 - 13.9.5 Sony Image Sensing Solutions Latest Developments



13.10 CCTVSTAR

- 13.10.1 CCTVSTAR Company Information
- 13.10.2 CCTVSTAR Monitoring Video Cameras Product Portfolios and Specifications
- 13.10.3 CCTVSTAR Monitoring Video Cameras Sales, Revenue, Price and Gross Margin (2019-2024)
 - 13.10.4 CCTVSTAR Main Business Overview
 - 13.10.5 CCTVSTAR Latest Developments
- 13.11 KNTECH
 - 13.11.1 KNTECH Company Information
 - 13.11.2 KNTECH Monitoring Video Cameras Product Portfolios and Specifications
- 13.11.3 KNTECH Monitoring Video Cameras Sales, Revenue, Price and Gross Margin (2019-2024)
 - 13.11.4 KNTECH Main Business Overview
 - 13.11.5 KNTECH Latest Developments
- 13.12 MA SAFETY SIGNAL
 - 13.12.1 MA SAFETY SIGNAL Company Information
- 13.12.2 MA SAFETY SIGNAL Monitoring Video Cameras Product Portfolios and Specifications
- 13.12.3 MA SAFETY SIGNAL Monitoring Video Cameras Sales, Revenue, Price and Gross Margin (2019-2024)
 - 13.12.4 MA SAFETY SIGNAL Main Business Overview
 - 13.12.5 MA SAFETY SIGNAL Latest Developments
- 13.13 Famur
 - 13.13.1 Famur Company Information
 - 13.13.2 Famur Monitoring Video Cameras Product Portfolios and Specifications
- 13.13.3 Famur Monitoring Video Cameras Sales, Revenue, Price and Gross Margin (2019-2024)
 - 13.13.4 Famur Main Business Overview
 - 13.13.5 Famur Latest Developments

14 RESEARCH FINDINGS AND CONCLUSION



List Of Tables

LIST OF TABLES

- Table 1. Monitoring Video Cameras Annual Sales CAGR by Geographic Region (2019, 2023 & 2030) & (\$ millions)
- Table 2. Monitoring Video Cameras Annual Sales CAGR by Country/Region (2019, 2023 & 2030) & (\$ millions)
- Table 3. Major Players of CCTV Video Cameras
- Table 4. Major Players of Infrared Video Cameras
- Table 5. Global Monitoring Video Cameras Sales by Type (2019-2024) & (K Units)
- Table 6. Global Monitoring Video Cameras Sales Market Share by Type (2019-2024)
- Table 7. Global Monitoring Video Cameras Revenue by Type (2019-2024) & (\$ million)
- Table 8. Global Monitoring Video Cameras Revenue Market Share by Type (2019-2024)
- Table 9. Global Monitoring Video Cameras Sale Price by Type (2019-2024) & (US\$/Unit)
- Table 10. Global Monitoring Video Cameras Sales by Application (2019-2024) & (K Units)
- Table 11. Global Monitoring Video Cameras Sales Market Share by Application (2019-2024)
- Table 12. Global Monitoring Video Cameras Revenue by Application (2019-2024)
- Table 13. Global Monitoring Video Cameras Revenue Market Share by Application (2019-2024)
- Table 14. Global Monitoring Video Cameras Sale Price by Application (2019-2024) & (US\$/Unit)
- Table 15. Global Monitoring Video Cameras Sales by Company (2019-2024) & (K Units)
- Table 16. Global Monitoring Video Cameras Sales Market Share by Company (2019-2024)
- Table 17. Global Monitoring Video Cameras Revenue by Company (2019-2024) (\$ Millions)
- Table 18. Global Monitoring Video Cameras Revenue Market Share by Company (2019-2024)
- Table 19. Global Monitoring Video Cameras Sale Price by Company (2019-2024) & (US\$/Unit)
- Table 20. Key Manufacturers Monitoring Video Cameras Producing Area Distribution and Sales Area
- Table 21. Players Monitoring Video Cameras Products Offered
- Table 22. Monitoring Video Cameras Concentration Ratio (CR3, CR5 and CR10) &



(2019-2024)

Table 23. New Products and Potential Entrants

Table 24. Mergers & Acquisitions, Expansion

Table 25. Global Monitoring Video Cameras Sales by Geographic Region (2019-2024) & (K Units)

Table 26. Global Monitoring Video Cameras Sales Market Share Geographic Region (2019-2024)

Table 27. Global Monitoring Video Cameras Revenue by Geographic Region (2019-2024) & (\$ millions)

Table 28. Global Monitoring Video Cameras Revenue Market Share by Geographic Region (2019-2024)

Table 29. Global Monitoring Video Cameras Sales by Country/Region (2019-2024) & (K Units)

Table 30. Global Monitoring Video Cameras Sales Market Share by Country/Region (2019-2024)

Table 31. Global Monitoring Video Cameras Revenue by Country/Region (2019-2024) & (\$ millions)

Table 32. Global Monitoring Video Cameras Revenue Market Share by Country/Region (2019-2024)

Table 33. Americas Monitoring Video Cameras Sales by Country (2019-2024) & (K Units)

Table 34. Americas Monitoring Video Cameras Sales Market Share by Country (2019-2024)

Table 35. Americas Monitoring Video Cameras Revenue by Country (2019-2024) & (\$ Millions)

Table 36. Americas Monitoring Video Cameras Revenue Market Share by Country (2019-2024)

Table 37. Americas Monitoring Video Cameras Sales by Type (2019-2024) & (K Units)

Table 38. Americas Monitoring Video Cameras Sales by Application (2019-2024) & (K Units)

Table 39. APAC Monitoring Video Cameras Sales by Region (2019-2024) & (K Units)

Table 40. APAC Monitoring Video Cameras Sales Market Share by Region (2019-2024)

Table 41. APAC Monitoring Video Cameras Revenue by Region (2019-2024) & (\$ Millions)

Table 42. APAC Monitoring Video Cameras Revenue Market Share by Region (2019-2024)

Table 43. APAC Monitoring Video Cameras Sales by Type (2019-2024) & (K Units)

Table 44. APAC Monitoring Video Cameras Sales by Application (2019-2024) & (K Units)



- Table 45. Europe Monitoring Video Cameras Sales by Country (2019-2024) & (K Units)
- Table 46. Europe Monitoring Video Cameras Sales Market Share by Country (2019-2024)
- Table 47. Europe Monitoring Video Cameras Revenue by Country (2019-2024) & (\$ Millions)
- Table 48. Europe Monitoring Video Cameras Revenue Market Share by Country (2019-2024)
- Table 49. Europe Monitoring Video Cameras Sales by Type (2019-2024) & (K Units)
- Table 50. Europe Monitoring Video Cameras Sales by Application (2019-2024) & (K Units)
- Table 51. Middle East & Africa Monitoring Video Cameras Sales by Country (2019-2024) & (K Units)
- Table 52. Middle East & Africa Monitoring Video Cameras Sales Market Share by Country (2019-2024)
- Table 53. Middle East & Africa Monitoring Video Cameras Revenue by Country (2019-2024) & (\$ Millions)
- Table 54. Middle East & Africa Monitoring Video Cameras Revenue Market Share by Country (2019-2024)
- Table 55. Middle East & Africa Monitoring Video Cameras Sales by Type (2019-2024) & (K Units)
- Table 56. Middle East & Africa Monitoring Video Cameras Sales by Application (2019-2024) & (K Units)
- Table 57. Key Market Drivers & Growth Opportunities of Monitoring Video Cameras
- Table 58. Key Market Challenges & Risks of Monitoring Video Cameras
- Table 59. Key Industry Trends of Monitoring Video Cameras
- Table 60. Monitoring Video Cameras Raw Material
- Table 61. Key Suppliers of Raw Materials
- Table 62. Monitoring Video Cameras Distributors List
- Table 63. Monitoring Video Cameras Customer List
- Table 64. Global Monitoring Video Cameras Sales Forecast by Region (2025-2030) & (K Units)
- Table 65. Global Monitoring Video Cameras Revenue Forecast by Region (2025-2030) & (\$ millions)
- Table 66. Americas Monitoring Video Cameras Sales Forecast by Country (2025-2030) & (K Units)
- Table 67. Americas Monitoring Video Cameras Revenue Forecast by Country (2025-2030) & (\$ millions)
- Table 68. APAC Monitoring Video Cameras Sales Forecast by Region (2025-2030) & (K Units)



Table 69. APAC Monitoring Video Cameras Revenue Forecast by Region (2025-2030) & (\$ millions)

Table 70. Europe Monitoring Video Cameras Sales Forecast by Country (2025-2030) & (K Units)

Table 71. Europe Monitoring Video Cameras Revenue Forecast by Country (2025-2030) & (\$ millions)

Table 72. Middle East & Africa Monitoring Video Cameras Sales Forecast by Country (2025-2030) & (K Units)

Table 73. Middle East & Africa Monitoring Video Cameras Revenue Forecast by Country (2025-2030) & (\$ millions)

Table 74. Global Monitoring Video Cameras Sales Forecast by Type (2025-2030) & (K Units)

Table 75. Global Monitoring Video Cameras Revenue Forecast by Type (2025-2030) & (\$ Millions)

Table 76. Global Monitoring Video Cameras Sales Forecast by Application (2025-2030) & (K Units)

Table 77. Global Monitoring Video Cameras Revenue Forecast by Application (2025-2030) & (\$ Millions)

Table 78. FeiyuTech Basic Information, Monitoring Video Cameras Manufacturing Base, Sales Area and Its Competitors

Table 79. FeiyuTech Monitoring Video Cameras Product Portfolios and Specifications

Table 80. FeiyuTech Monitoring Video Cameras Sales (K Units), Revenue (\$ Million),

Price (US\$/Unit) and Gross Margin (2019-2024)

Table 81. FeiyuTech Main Business

Table 82. FeiyuTech Latest Developments

Table 83. DJI Basic Information, Monitoring Video Cameras Manufacturing Base, Sales Area and Its Competitors

Table 84. DJI Monitoring Video Cameras Product Portfolios and Specifications

Table 85. DJI Monitoring Video Cameras Sales (K Units), Revenue (\$ Million), Price (US\$/Unit) and Gross Margin (2019-2024)

Table 86. DJI Main Business

Table 87. DJI Latest Developments

Table 88. R. Stahl Basic Information, Monitoring Video Cameras Manufacturing Base, Sales Area and Its Competitors

Table 89. R. Stahl Monitoring Video Cameras Product Portfolios and Specifications

Table 90. R. Stahl Monitoring Video Cameras Sales (K Units), Revenue (\$ Million),

Price (US\$/Unit) and Gross Margin (2019-2024)

Table 91. R. Stahl Main Business

Table 92. R. Stahl Latest Developments



Table 93. Photron Basic Information, Monitoring Video Cameras Manufacturing Base, Sales Area and Its Competitors

Table 94. Photron Monitoring Video Cameras Product Portfolios and Specifications

Table 95. Photron Monitoring Video Cameras Sales (K Units), Revenue (\$ Million),

Price (US\$/Unit) and Gross Margin (2019-2024)

Table 96. Photron Main Business

Table 97. Photron Latest Developments

Table 98. HGH Infrared Basic Information, Monitoring Video Cameras Manufacturing

Base, Sales Area and Its Competitors

Table 99. HGH Infrared Monitoring Video Cameras Product Portfolios and Specifications

Table 100. HGH Infrared Monitoring Video Cameras Sales (K Units), Revenue (\$ Million), Price (US\$/Unit) and Gross Margin (2019-2024)

Table 101. HGH Infrared Main Business

Table 102. HGH Infrared Latest Developments

Table 103. Ofil Basic Information, Monitoring Video Cameras Manufacturing Base,

Sales Area and Its Competitors

Table 104. Ofil Monitoring Video Cameras Product Portfolios and Specifications

Table 105. Ofil Monitoring Video Cameras Sales (K Units), Revenue (\$ Million), Price (US\$/Unit) and Gross Margin (2019-2024)

Table 106. Ofil Main Business

Table 107. Ofil Latest Developments

Table 108. Cologne Broadcasting Center GmbH Basic Information, Monitoring Video Cameras Manufacturing Base, Sales Area and Its Competitors

Table 109. Cologne Broadcasting Center GmbH Monitoring Video Cameras Product Portfolios and Specifications

Table 110. Cologne Broadcasting Center GmbH Monitoring Video Cameras Sales (K Units), Revenue (\$ Million), Price (US\$/Unit) and Gross Margin (2019-2024)

Table 111. Cologne Broadcasting Center GmbH Main Business

Table 112. Cologne Broadcasting Center GmbH Latest Developments

Table 113. ASKANIA Mikroskop Technik Rathenow GmbH Basic Information,

Monitoring Video Cameras Manufacturing Base, Sales Area and Its Competitors

Table 114. ASKANIA Mikroskop Technik Rathenow GmbH Monitoring Video Cameras Product Portfolios and Specifications

Table 115. ASKANIA Mikroskop Technik Rathenow GmbH Monitoring Video Cameras

Sales (K Units), Revenue (\$ Million), Price (US\$/Unit) and Gross Margin (2019-2024)

Table 116. ASKANIA Mikroskop Technik Rathenow GmbH Main Business

Table 117. ASKANIA Mikroskop Technik Rathenow GmbH Latest Developments

Table 118. Sony Image Sensing Solutions Basic Information, Monitoring Video



Cameras Manufacturing Base, Sales Area and Its Competitors

Table 119. Sony Image Sensing Solutions Monitoring Video Cameras Product Portfolios and Specifications

Table 120. Sony Image Sensing Solutions Monitoring Video Cameras Sales (K Units),

Revenue (\$ Million), Price (US\$/Unit) and Gross Margin (2019-2024)

Table 121. Sony Image Sensing Solutions Main Business

Table 122. Sony Image Sensing Solutions Latest Developments

Table 123. CCTVSTAR Basic Information, Monitoring Video Cameras Manufacturing

Base, Sales Area and Its Competitors

Table 124. CCTVSTAR Monitoring Video Cameras Product Portfolios and

Specifications

Table 125. CCTVSTAR Monitoring Video Cameras Sales (K Units), Revenue (\$ Million),

Price (US\$/Unit) and Gross Margin (2019-2024)

Table 126. CCTVSTAR Main Business

Table 127. CCTVSTAR Latest Developments

Table 128. KNTECH Basic Information, Monitoring Video Cameras Manufacturing Base,

Sales Area and Its Competitors

Table 129. KNTECH Monitoring Video Cameras Product Portfolios and Specifications

Table 130. KNTECH Monitoring Video Cameras Sales (K Units), Revenue (\$ Million),

Price (US\$/Unit) and Gross Margin (2019-2024)

Table 131. KNTECH Main Business

Table 132. KNTECH Latest Developments

Table 133. MA SAFETY SIGNAL Basic Information, Monitoring Video Cameras

Manufacturing Base, Sales Area and Its Competitors

Table 134. MA SAFETY SIGNAL Monitoring Video Cameras Product Portfolios and Specifications

Table 135. MA SAFETY SIGNAL Monitoring Video Cameras Sales (K Units), Revenue

(\$ Million), Price (US\$/Unit) and Gross Margin (2019-2024)

Table 136. MA SAFETY SIGNAL Main Business

Table 137. MA SAFETY SIGNAL Latest Developments

Table 138. Famur Basic Information, Monitoring Video Cameras Manufacturing Base,

Sales Area and Its Competitors

Table 139. Famur Monitoring Video Cameras Product Portfolios and Specifications

Table 140. Famur Monitoring Video Cameras Sales (K Units), Revenue (\$ Million), Price

(US\$/Unit) and Gross Margin (2019-2024)

Table 141. Famur Main Business

Table 142. Famur Latest Developments



List Of Figures

LIST OF FIGURES

- Figure 1. Picture of Monitoring Video Cameras
- Figure 2. Monitoring Video Cameras Report Years Considered
- Figure 3. Research Objectives
- Figure 4. Research Methodology
- Figure 5. Research Process and Data Source
- Figure 6. Global Monitoring Video Cameras Sales Growth Rate 2019-2030 (K Units)
- Figure 7. Global Monitoring Video Cameras Revenue Growth Rate 2019-2030 (\$ Millions)
- Figure 8. Monitoring Video Cameras Sales by Region (2019, 2023 & 2030) & (\$ Millions)
- Figure 9. Product Picture of CCTV Video Cameras
- Figure 10. Product Picture of Infrared Video Cameras
- Figure 11. Global Monitoring Video Cameras Sales Market Share by Type in 2023
- Figure 12. Global Monitoring Video Cameras Revenue Market Share by Type (2019-2024)
- Figure 13. Monitoring Video Cameras Consumed in Indoor Use
- Figure 14. Global Monitoring Video Cameras Market: Indoor Use (2019-2024) & (K Units)
- Figure 15. Monitoring Video Cameras Consumed in Outdoor Use
- Figure 16. Global Monitoring Video Cameras Market: Outdoor Use (2019-2024) & (K Units)
- Figure 17. Global Monitoring Video Cameras Sales Market Share by Application (2023)
- Figure 18. Global Monitoring Video Cameras Revenue Market Share by Application in 2023
- Figure 19. Monitoring Video Cameras Sales Market by Company in 2023 (K Units)
- Figure 20. Global Monitoring Video Cameras Sales Market Share by Company in 2023
- Figure 21. Monitoring Video Cameras Revenue Market by Company in 2023 (\$ Million)
- Figure 22. Global Monitoring Video Cameras Revenue Market Share by Company in 2023
- Figure 23. Global Monitoring Video Cameras Sales Market Share by Geographic Region (2019-2024)
- Figure 24. Global Monitoring Video Cameras Revenue Market Share by Geographic Region in 2023
- Figure 25. Americas Monitoring Video Cameras Sales 2019-2024 (K Units)
- Figure 26. Americas Monitoring Video Cameras Revenue 2019-2024 (\$ Millions)



- Figure 27. APAC Monitoring Video Cameras Sales 2019-2024 (K Units)
- Figure 28. APAC Monitoring Video Cameras Revenue 2019-2024 (\$ Millions)
- Figure 29. Europe Monitoring Video Cameras Sales 2019-2024 (K Units)
- Figure 30. Europe Monitoring Video Cameras Revenue 2019-2024 (\$ Millions)
- Figure 31. Middle East & Africa Monitoring Video Cameras Sales 2019-2024 (K Units)
- Figure 32. Middle East & Africa Monitoring Video Cameras Revenue 2019-2024 (\$ Millions)
- Figure 33. Americas Monitoring Video Cameras Sales Market Share by Country in 2023
- Figure 34. Americas Monitoring Video Cameras Revenue Market Share by Country in 2023
- Figure 35. Americas Monitoring Video Cameras Sales Market Share by Type (2019-2024)
- Figure 36. Americas Monitoring Video Cameras Sales Market Share by Application (2019-2024)
- Figure 37. United States Monitoring Video Cameras Revenue Growth 2019-2024 (\$ Millions)
- Figure 38. Canada Monitoring Video Cameras Revenue Growth 2019-2024 (\$ Millions)
- Figure 39. Mexico Monitoring Video Cameras Revenue Growth 2019-2024 (\$ Millions)
- Figure 40. Brazil Monitoring Video Cameras Revenue Growth 2019-2024 (\$ Millions)
- Figure 41. APAC Monitoring Video Cameras Sales Market Share by Region in 2023
- Figure 42. APAC Monitoring Video Cameras Revenue Market Share by Regions in 2023
- Figure 43. APAC Monitoring Video Cameras Sales Market Share by Type (2019-2024)
- Figure 44. APAC Monitoring Video Cameras Sales Market Share by Application (2019-2024)
- Figure 45. China Monitoring Video Cameras Revenue Growth 2019-2024 (\$ Millions)
- Figure 46. Japan Monitoring Video Cameras Revenue Growth 2019-2024 (\$ Millions)
- Figure 47. South Korea Monitoring Video Cameras Revenue Growth 2019-2024 (\$ Millions)
- Figure 48. Southeast Asia Monitoring Video Cameras Revenue Growth 2019-2024 (\$ Millions)
- Figure 49. India Monitoring Video Cameras Revenue Growth 2019-2024 (\$ Millions)
- Figure 50. Australia Monitoring Video Cameras Revenue Growth 2019-2024 (\$ Millions)
- Figure 51. China Taiwan Monitoring Video Cameras Revenue Growth 2019-2024 (\$ Millions)
- Figure 52. Europe Monitoring Video Cameras Sales Market Share by Country in 2023
- Figure 53. Europe Monitoring Video Cameras Revenue Market Share by Country in 2023
- Figure 54. Europe Monitoring Video Cameras Sales Market Share by Type (2019-2024)



- Figure 55. Europe Monitoring Video Cameras Sales Market Share by Application (2019-2024)
- Figure 56. Germany Monitoring Video Cameras Revenue Growth 2019-2024 (\$ Millions)
- Figure 57. France Monitoring Video Cameras Revenue Growth 2019-2024 (\$ Millions)
- Figure 58. UK Monitoring Video Cameras Revenue Growth 2019-2024 (\$ Millions)
- Figure 59. Italy Monitoring Video Cameras Revenue Growth 2019-2024 (\$ Millions)
- Figure 60. Russia Monitoring Video Cameras Revenue Growth 2019-2024 (\$ Millions)
- Figure 61. Middle East & Africa Monitoring Video Cameras Sales Market Share by Country in 2023
- Figure 62. Middle East & Africa Monitoring Video Cameras Revenue Market Share by Country in 2023
- Figure 63. Middle East & Africa Monitoring Video Cameras Sales Market Share by Type (2019-2024)
- Figure 64. Middle East & Africa Monitoring Video Cameras Sales Market Share by Application (2019-2024)
- Figure 65. Egypt Monitoring Video Cameras Revenue Growth 2019-2024 (\$ Millions)
- Figure 66. South Africa Monitoring Video Cameras Revenue Growth 2019-2024 (\$ Millions)
- Figure 67. Israel Monitoring Video Cameras Revenue Growth 2019-2024 (\$ Millions)
- Figure 68. Turkey Monitoring Video Cameras Revenue Growth 2019-2024 (\$ Millions)
- Figure 69. GCC Country Monitoring Video Cameras Revenue Growth 2019-2024 (\$ Millions)
- Figure 70. Manufacturing Cost Structure Analysis of Monitoring Video Cameras in 2023
- Figure 71. Manufacturing Process Analysis of Monitoring Video Cameras
- Figure 72. Industry Chain Structure of Monitoring Video Cameras
- Figure 73. Channels of Distribution
- Figure 74. Global Monitoring Video Cameras Sales Market Forecast by Region (2025-2030)
- Figure 75. Global Monitoring Video Cameras Revenue Market Share Forecast by Region (2025-2030)
- Figure 76. Global Monitoring Video Cameras Sales Market Share Forecast by Type (2025-2030)
- Figure 77. Global Monitoring Video Cameras Revenue Market Share Forecast by Type (2025-2030)
- Figure 78. Global Monitoring Video Cameras Sales Market Share Forecast by Application (2025-2030)
- Figure 79. Global Monitoring Video Cameras Revenue Market Share Forecast by Application (2025-2030)



I would like to order

Product name: Global Monitoring Video Cameras Market Growth 2024-2030

Product link: https://marketpublishers.com/r/G1C899A7993CEN.html

Price: US\$ 3,660.00 (Single User License / Electronic Delivery)

If you want to order Corporate License or Hard Copy, please, contact our Customer

Service:

info@marketpublishers.com

Payment

To pay by Credit Card (Visa, MasterCard, American Express, PayPal), please, click button on product page https://marketpublishers.com/r/G1C899A7993CEN.html

To pay by Wire Transfer, please, fill in your contact details in the form below:

First name:	
Last name:	
Email:	
Company:	
Address:	
City:	
Zip code:	
Country:	
Tel:	
Fax:	
Your message:	
	**All fields are required
	Custumer signature

Please, note that by ordering from marketpublishers.com you are agreeing to our Terms & Conditions at https://marketpublishers.com/docs/terms.html

To place an order via fax simply print this form, fill in the information below and fax the completed form to +44 20 7900 3970