

Global Modular Veterinary Cages Market Growth 2020-2025

https://marketpublishers.com/r/GC40B2FC5E0EN.html

Date: September 2020

Pages: 162

Price: US\$ 3,660.00 (Single User License)

ID: GC40B2FC5E0EN

Abstracts

The report requires updating with new data and is sent in 48 hours after order is placed.

According to this study, over the next five years the Modular Veterinary Cages market will register a xx%% CAGR in terms of revenue, the global market size will reach \$ xx million by 2025, from \$ xx million in 2019. In particular, this report presents the global market share (sales and revenue) of key companies in Modular Veterinary Cages business, shared in Chapter 3.

This report presents a comprehensive overview, market shares, and growth opportunities of Modular Veterinary Cages market by product type, application, key manufacturers and key regions and countries.

This study specially analyses the impact of Covid-19 outbreak on the Modular Veterinary Cages, covering the supply chain analysis, impact assessment to the Modular Veterinary Cages market size growth rate in several scenarios, and the measures to be undertaken by Modular Veterinary Cages companies in response to the COVID-19 epidemic.

Segmentation by type: breakdown data from 2015 to 2020, in Section 2.3; and forecast to 2025 in section 11.7.

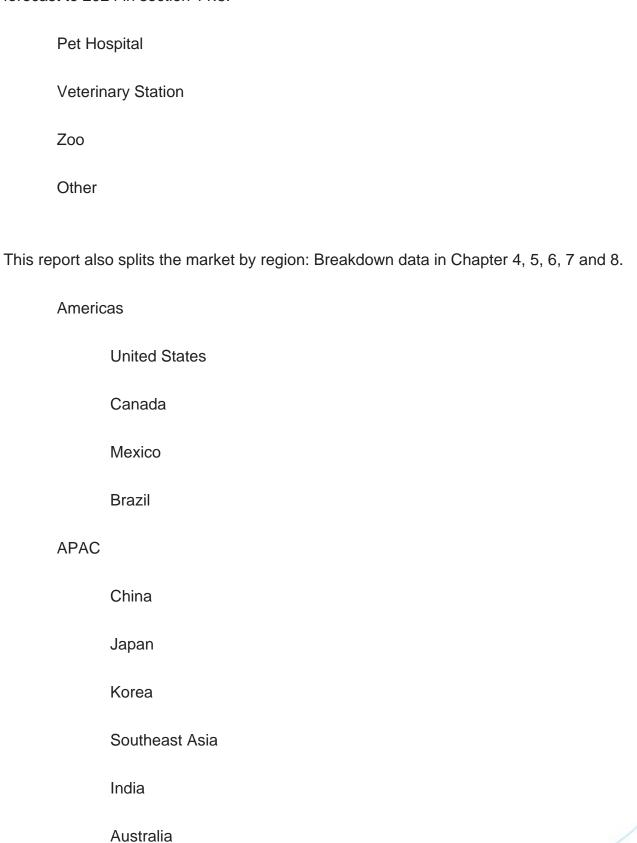
Metal

Plastic

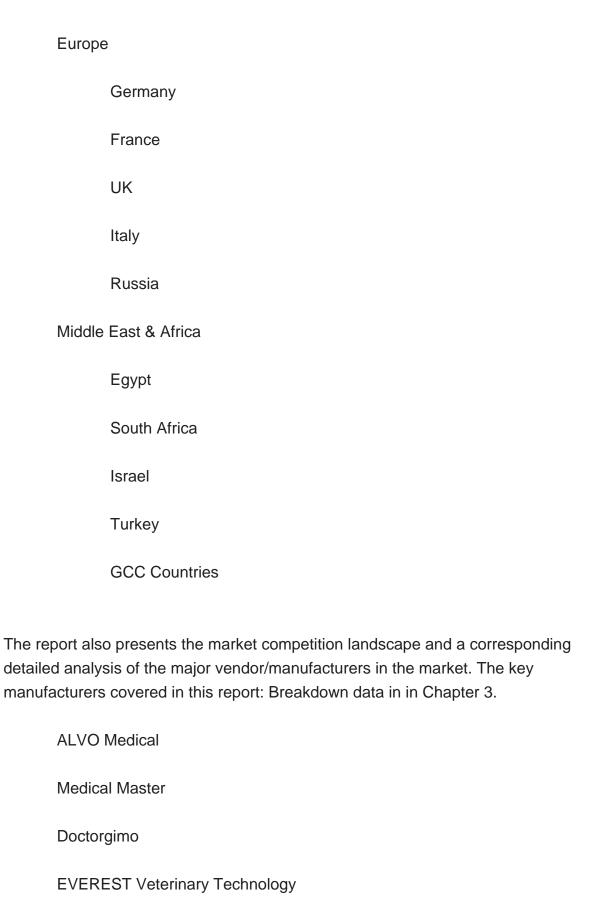
Other



Segmentation by application: breakdown data from 2015 to 2020, in Section 2.4; and forecast to 2024 in section 11.8.

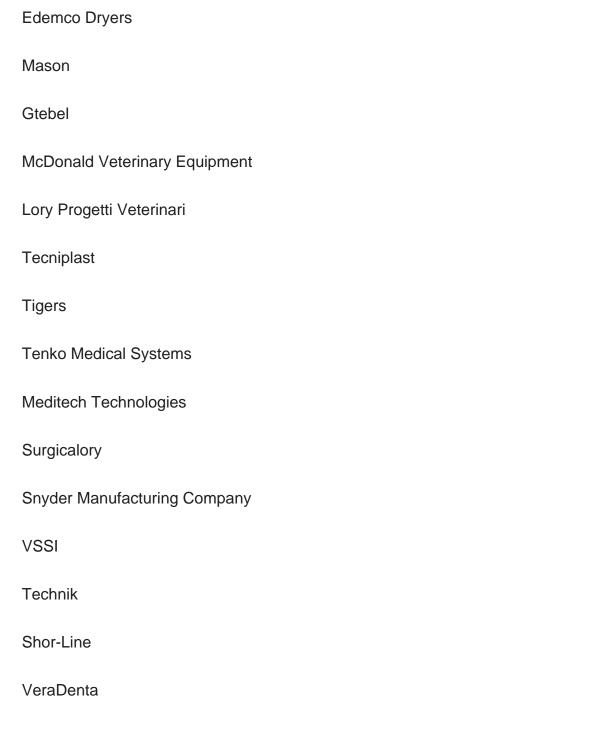






Groomers Best





In addition, this report discusses the key drivers influencing market growth, opportunities, the challenges and the risks faced by key manufacturers and the market as a whole. It also analyzes key emerging trends and their impact on present and future development.

Research objectives



To study and analyze the global Modular Veterinary Cages consumption (value & volume) by key regions/countries, type and application, history data from 2015 to 2019, and forecast to 2025.

To understand the structure of Modular Veterinary Cages market by identifying its various subsegments.

Focuses on the key global Modular Veterinary Cages manufacturers, to define, describe and analyze the sales volume, value, market share, market competition landscape, SWOT analysis and development plans in next few years.

To analyze the Modular Veterinary Cages with respect to individual growth trends, future prospects, and their contribution to the total market.

To share detailed information about the key factors influencing the growth of the market (growth potential, opportunities, drivers, industry-specific challenges and risks).

To project the consumption of Modular Veterinary Cages submarkets, with respect to key regions (along with their respective key countries).

To analyze competitive developments such as expansions, agreements, new product launches, and acquisitions in the market.

To strategically profile the key players and comprehensively analyze their growth strategies.



Contents

1 SCOPE OF THE REPORT

- 1.1 Market Introduction
- 1.2 Research Objectives
- 1.3 Years Considered
- 1.4 Market Research Methodology
- 1.5 Data Source
- 1.6 Economic Indicators
- 1.7 Currency Considered

2 EXECUTIVE SUMMARY

- 2.1 World Market Overview
 - 2.1.1 Global Modular Veterinary Cages Consumption 2015-2025
 - 2.1.2 Modular Veterinary Cages Consumption CAGR by Region
- 2.2 Modular Veterinary Cages Segment by Type
 - 2.2.1 Metal
 - 2.2.2 Plastic
 - 2.2.3 Other
- 2.3 Modular Veterinary Cages Consumption by Type
- 2.3.1 Global Modular Veterinary Cages Consumption Market Share by Type (2015-2020)
- 2.3.2 Global Modular Veterinary Cages Revenue and Market Share by Type (2015-2020)
- 2.3.3 Global Modular Veterinary Cages Sale Price by Type (2015-2020)
- 2.4 Modular Veterinary Cages Segment by Application
 - 2.4.1 Pet Hospital
 - 2.4.2 Veterinary Station
 - 2.4.3 Zoo
 - 2.4.4 Other
- 2.5 Modular Veterinary Cages Consumption by Application
- 2.5.1 Global Modular Veterinary Cages Consumption Market Share by Type (2015-2020)
 - 2.5.2 Global Modular Veterinary Cages Value and Market Share by Type (2015-2020)
 - 2.5.3 Global Modular Veterinary Cages Sale Price by Type (2015-2020)

3 GLOBAL MODULAR VETERINARY CAGES BY COMPANY



- 3.1 Global Modular Veterinary Cages Sales Market Share by Company
 - 3.1.1 Global Modular Veterinary Cages Sales by Company (2018-2020)
 - 3.1.2 Global Modular Veterinary Cages Sales Market Share by Company (2018-2020)
- 3.2 Global Modular Veterinary Cages Revenue Market Share by Company
 - 3.2.1 Global Modular Veterinary Cages Revenue by Company (2018-2020)
- 3.2.2 Global Modular Veterinary Cages Revenue Market Share by Company (2018-2020)
- 3.3 Global Modular Veterinary Cages Sale Price by Company
- 3.4 Global Modular Veterinary Cages Manufacturing Base Distribution, Sales Area, Type by Company
- 3.4.1 Global Modular Veterinary Cages Manufacturing Base Distribution and Sales Area by Company
- 3.4.2 Players Modular Veterinary Cages Products Offered
- 3.5 Market Concentration Rate Analysis
 - 3.5.1 Competition Landscape Analysis
 - 3.5.2 Concentration Ratio (CR3, CR5 and CR10) (2018-2020)
- 3.6 New Products and Potential Entrants
- 3.7 Mergers & Acquisitions, Expansion

4 MODULAR VETERINARY CAGES BY REGIONS

- 4.1 Modular Veterinary Cages by Regions
- 4.2 Americas Modular Veterinary Cages Consumption Growth
- 4.3 APAC Modular Veterinary Cages Consumption Growth
- 4.4 Europe Modular Veterinary Cages Consumption Growth
- 4.5 Middle East & Africa Modular Veterinary Cages Consumption Growth

5 AMERICAS

- 5.1 Americas Modular Veterinary Cages Consumption by Countries
- 5.1.1 Americas Modular Veterinary Cages Consumption by Countries (2015-2020)
- 5.1.2 Americas Modular Veterinary Cages Value by Countries (2015-2020)
- 5.2 Americas Modular Veterinary Cages Consumption by Type
- 5.3 Americas Modular Veterinary Cages Consumption by Application
- 5.4 United States
- 5.5 Canada
- 5.6 Mexico
- 5.7 Brazil



5.8 Key Economic Indicators of Few Americas Countries

6 APAC

- 6.1 APAC Modular Veterinary Cages Consumption by Regions
 - 6.1.1 APAC Modular Veterinary Cages Consumption by Regions (2015-2020)
- 6.1.2 APAC Modular Veterinary Cages Value by Regions (2015-2020)
- 6.2 APAC Modular Veterinary Cages Consumption by Type
- 6.3 APAC Modular Veterinary Cages Consumption by Application
- 6.4 China
- 6.5 Japan
- 6.6 Korea
- 6.7 Southeast Asia
- 6.8 India
- 6.9 Australia
- 6.10 Key Economic Indicators of Few APAC Regions

7 EUROPE

- 7.1 Europe Modular Veterinary Cages by Countries
 - 7.1.1 Europe Modular Veterinary Cages Consumption by Countries (2015-2020)
 - 7.1.2 Europe Modular Veterinary Cages Value by Countries (2015-2020)
- 7.2 Europe Modular Veterinary Cages Consumption by Type
- 7.3 Europe Modular Veterinary Cages Consumption by Application
- 7.4 Germany
- 7.5 France
- 7.6 UK
- 7.7 Italy
- 7.8 Russia
- 7.9 Key Economic Indicators of Few Europe Countries

8 MIDDLE EAST & AFRICA

- 8.1 Middle East & Africa Modular Veterinary Cages by Countries
- 8.1.1 Middle East & Africa Modular Veterinary Cages Consumption by Countries (2015-2020)
 - 8.1.2 Middle East & Africa Modular Veterinary Cages Value by Countries (2015-2020)
- 8.2 Middle East & Africa Modular Veterinary Cages Consumption by Type
- 8.3 Middle East & Africa Modular Veterinary Cages Consumption by Application



- 8.4 Egypt
- 8.5 South Africa
- 8.6 Israel
- 8.7 Turkey
- 8.8 GCC Countries

9 MARKET DRIVERS, CHALLENGES AND TRENDS

- 9.1 Market Drivers and Impact
 - 9.1.1 Growing Demand from Key Regions
 - 9.1.2 Growing Demand from Key Applications and Potential Industries
- 9.2 Market Challenges and Impact
- 9.3 Market Trends

10 MARKETING, DISTRIBUTORS AND CUSTOMER

- 10.1 Sales Channel
 - 10.1.1 Direct Channels
 - 10.1.2 Indirect Channels
- 10.2 Modular Veterinary Cages Distributors
- 10.3 Modular Veterinary Cages Customer

11 GLOBAL MODULAR VETERINARY CAGES MARKET FORECAST

- 11.1 Global Modular Veterinary Cages Consumption Forecast (2021-2025)
- 11.2 Global Modular Veterinary Cages Forecast by Regions
 - 11.2.1 Global Modular Veterinary Cages Forecast by Regions (2021-2025)
 - 11.2.2 Global Modular Veterinary Cages Value Forecast by Regions (2021-2025)
 - 11.2.3 Americas Consumption Forecast
 - 11.2.4 APAC Consumption Forecast
 - 11.2.5 Europe Consumption Forecast
 - 11.2.6 Middle East & Africa Consumption Forecast
- 11.3 Americas Forecast by Countries
 - 11.3.1 United States Market Forecast
 - 11.3.2 Canada Market Forecast
 - 11.3.3 Mexico Market Forecast
 - 11.3.4 Brazil Market Forecast
- 11.4 APAC Forecast by Countries
 - 11.4.1 China Market Forecast



- 11.4.2 Japan Market Forecast
- 11.4.3 Korea Market Forecast
- 11.4.4 Southeast Asia Market Forecast
- 11.4.5 India Market Forecast
- 11.4.6 Australia Market Forecast
- 11.5 Europe Forecast by Countries
 - 11.5.1 Germany Market Forecast
 - 11.5.2 France Market Forecast
 - 11.5.3 UK Market Forecast
 - 11.5.4 Italy Market Forecast
 - 11.5.5 Russia Market Forecast
- 11.6 Middle East & Africa Forecast by Countries
 - 11.6.1 Egypt Market Forecast
 - 11.6.2 South Africa Market Forecast
 - 11.6.3 Israel Market Forecast
 - 11.6.4 Turkey Market Forecast
 - 11.6.5 GCC Countries Market Forecast
- 11.7 Global Modular Veterinary Cages Forecast by Type
- 11.8 Global Modular Veterinary Cages Forecast by Application

12 KEY PLAYERS ANALYSIS

- 12.1 ALVO Medical
 - 12.1.1 Company Information
 - 12.1.2 Modular Veterinary Cages Product Offered
 - 12.1.3 ALVO Medical Modular Veterinary Cages Sales, Revenue, Price and Gross
- Margin (2018-2020)
 - 12.1.4 Main Business Overview
 - 12.1.5 ALVO Medical Latest Developments
- 12.2 Medical Master
 - 12.2.1 Company Information
 - 12.2.2 Modular Veterinary Cages Product Offered
- 12.2.3 Medical Master Modular Veterinary Cages Sales, Revenue, Price and Gross Margin (2018-2020)
- 12.2.4 Main Business Overview
- 12.2.5 Medical Master Latest Developments
- 12.3 Doctorgimo
 - 12.3.1 Company Information
 - 12.3.2 Modular Veterinary Cages Product Offered



- 12.3.3 Doctorgimo Modular Veterinary Cages Sales, Revenue, Price and Gross Margin (2018-2020)
 - 12.3.4 Main Business Overview
 - 12.3.5 Doctorgimo Latest Developments
- 12.4 EVEREST Veterinary Technology
 - 12.4.1 Company Information
 - 12.4.2 Modular Veterinary Cages Product Offered
- 12.4.3 EVEREST Veterinary Technology Modular Veterinary Cages Sales, Revenue,

Price and Gross Margin (2018-2020)

- 12.4.4 Main Business Overview
- 12.4.5 EVEREST Veterinary Technology Latest Developments
- 12.5 Groomers Best
 - 12.5.1 Company Information
 - 12.5.2 Modular Veterinary Cages Product Offered
- 12.5.3 Groomers Best Modular Veterinary Cages Sales, Revenue, Price and Gross Margin (2018-2020)
 - 12.5.4 Main Business Overview
 - 12.5.5 Groomers Best Latest Developments
- 12.6 Edemco Dryers
 - 12.6.1 Company Information
 - 12.6.2 Modular Veterinary Cages Product Offered
- 12.6.3 Edemco Dryers Modular Veterinary Cages Sales, Revenue, Price and Gross Margin (2018-2020)
 - 12.6.4 Main Business Overview
 - 12.6.5 Edemco Dryers Latest Developments
- 12.7 Mason
 - 12.7.1 Company Information
 - 12.7.2 Modular Veterinary Cages Product Offered
- 12.7.3 Mason Modular Veterinary Cages Sales, Revenue, Price and Gross Margin (2018-2020)
 - 12.7.4 Main Business Overview
 - 12.7.5 Mason Latest Developments
- 12.8 Gtebel
 - 12.8.1 Company Information
 - 12.8.2 Modular Veterinary Cages Product Offered
- 12.8.3 Gtebel Modular Veterinary Cages Sales, Revenue, Price and Gross Margin (2018-2020)
 - 12.8.4 Main Business Overview
 - 12.8.5 Gtebel Latest Developments



- 12.9 McDonald Veterinary Equipment
 - 12.9.1 Company Information
 - 12.9.2 Modular Veterinary Cages Product Offered
 - 12.9.3 McDonald Veterinary Equipment Modular Veterinary Cages Sales, Revenue,

Price and Gross Margin (2018-2020)

- 12.9.4 Main Business Overview
- 12.9.5 McDonald Veterinary Equipment Latest Developments
- 12.10 Lory Progetti Veterinari
 - 12.10.1 Company Information
 - 12.10.2 Modular Veterinary Cages Product Offered
- 12.10.3 Lory Progetti Veterinari Modular Veterinary Cages Sales, Revenue, Price and Gross Margin (2018-2020)
 - 12.10.4 Main Business Overview
 - 12.10.5 Lory Progetti Veterinari Latest Developments
- 12.11 Tecniplast
 - 12.11.1 Company Information
 - 12.11.2 Modular Veterinary Cages Product Offered
- 12.11.3 Tecniplast Modular Veterinary Cages Sales, Revenue, Price and Gross

Margin (2018-2020)

- 12.11.4 Main Business Overview
- 12.11.5 Tecniplast Latest Developments
- 12.12 Tigers
 - 12.12.1 Company Information
 - 12.12.2 Modular Veterinary Cages Product Offered
- 12.12.3 Tigers Modular Veterinary Cages Sales, Revenue, Price and Gross Margin (2018-2020)
 - 12.12.4 Main Business Overview
 - 12.12.5 Tigers Latest Developments
- 12.13 Tenko Medical Systems
 - 12.13.1 Company Information
 - 12.13.2 Modular Veterinary Cages Product Offered
- 12.13.3 Tenko Medical Systems Modular Veterinary Cages Sales, Revenue, Price and Gross Margin (2018-2020)
 - 12.13.4 Main Business Overview
 - 12.13.5 Tenko Medical Systems Latest Developments
- 12.14 Meditech Technologies
 - 12.14.1 Company Information
 - 12.14.2 Modular Veterinary Cages Product Offered
 - 12.14.3 Meditech Technologies Modular Veterinary Cages Sales, Revenue, Price and



Gross Margin (2018-2020)

- 12.14.4 Main Business Overview
- 12.14.5 Meditech Technologies Latest Developments
- 12.15 Surgicalory
 - 12.15.1 Company Information
 - 12.15.2 Modular Veterinary Cages Product Offered
- 12.15.3 Surgicalory Modular Veterinary Cages Sales, Revenue, Price and Gross

Margin (2018-2020)

- 12.15.4 Main Business Overview
- 12.15.5 Surgicalory Latest Developments
- 12.16 Snyder Manufacturing Company
 - 12.16.1 Company Information
 - 12.16.2 Modular Veterinary Cages Product Offered
- 12.16.3 Snyder Manufacturing Company Modular Veterinary Cages Sales, Revenue,

Price and Gross Margin (2018-2020)

- 12.16.4 Main Business Overview
- 12.16.5 Snyder Manufacturing Company Latest Developments
- 12.17 VSSI
 - 12.17.1 Company Information
 - 12.17.2 Modular Veterinary Cages Product Offered
- 12.17.3 VSSI Modular Veterinary Cages Sales, Revenue, Price and Gross Margin (2018-2020)
 - 12.17.4 Main Business Overview
 - 12.17.5 VSSI Latest Developments
- 12.18 Technik
 - 12.18.1 Company Information
 - 12.18.2 Modular Veterinary Cages Product Offered
- 12.18.3 Technik Modular Veterinary Cages Sales, Revenue, Price and Gross Margin (2018-2020)
 - 12.18.4 Main Business Overview
 - 12.18.5 Technik Latest Developments
- 12.19 Shor-Line
 - 12.19.1 Company Information
 - 12.19.2 Modular Veterinary Cages Product Offered
- 12.19.3 Shor-Line Modular Veterinary Cages Sales, Revenue, Price and Gross Margin (2018-2020)
 - 12.19.4 Main Business Overview
 - 12.19.5 Shor-Line Latest Developments
- 12.20 VeraDenta



- 12.20.1 Company Information
- 12.20.2 Modular Veterinary Cages Product Offered
- 12.20.3 VeraDenta Modular Veterinary Cages Sales, Revenue, Price and Gross Margin (2018-2020)
 - 12.20.4 Main Business Overview
 - 12.20.5 VeraDenta Latest Developments

13 RESEARCH FINDINGS AND CONCLUSION



List Of Tables

LIST OF TABLES

- Table 1. Research Methodology
- Table 2. Data Source
- Table 3. Modular Veterinary Cages Consumption CAGR by Region 2015-2025 (\$ Millions)
- Table 4. Major Players of Metal
- Table 5. Major Players of Plastic
- Table 6. Major Players of Other
- Table 7. Global Consumption Sales by Type (2015-2020)
- Table 8. Global Modular Veterinary Cages Consumption Market Share by Type (2015-2020)
- Table 9. Global Modular Veterinary Cages Revenue by Type (2015-2020) (\$ million)
- Table 10. Global Modular Veterinary Cages Value Market Share by Type (2015-2020) (\$ Millions)
- Table 11. Global Modular Veterinary Cages Sale Price by Type (2015-2020)
- Table 12. Global Consumption Sales by Application (2015-2020)
- Table 13. Global Modular Veterinary Cages Consumption Market Share by Application (2015-2020)
- Table 14. Global Modular Veterinary Cages Value by Application (2015-2020)
- Table 15. Global Modular Veterinary Cages Value Market Share by Application (2015-2020)
- Table 16. Global Modular Veterinary Cages Sale Price by Application (2015-2020)
- Table 17. Global Modular Veterinary Cages Sales by Company (2017-2019) (K Units)
- Table 18. Global Modular Veterinary Cages Sales Market Share by Company (2017-2019)
- Table 19. Global Modular Veterinary Cages Revenue by Company (2017-2019) (\$ Millions)
- Table 20. Global Modular Veterinary Cages Revenue Market Share by Company (2017-2019)
- Table 21. Global Modular Veterinary Cages Sale Price by Company (2017-2019)
- Table 22. Global Modular Veterinary Cages Manufacturing Base Distribution and Sales Area by Manufacturers
- Table 23. Players Modular Veterinary Cages Products Offered
- Table 24. Modular Veterinary Cages Concentration Ratio (CR3, CR5 and CR10) (2017-2019)
- Table 25. Global Modular Veterinary Cages Consumption by Regions 2015-2020 (K



Units)

- Table 26. Global Modular Veterinary Cages Consumption Market Share by Regions 2015-2020
- Table 27. Global Modular Veterinary Cages Value by Regions 2015-2020 (\$ Millions)
- Table 28. Global Modular Veterinary Cages Value Market Share by Regions 2015-2020
- Table 29. Americas Modular Veterinary Cages Consumption by Countries (2015-2020) (K Units)
- Table 30. Americas Modular Veterinary Cages Consumption Market Share by Countries (2015-2020)
- Table 31. Americas Modular Veterinary Cages Value by Countries (2015-2020) (\$ Millions)
- Table 32. Americas Modular Veterinary Cages Value Market Share by Countries (2015-2020)
- Table 33. Americas Modular Veterinary Cages Consumption by Type (2015-2020) (K Units)
- Table 34. Americas Modular Veterinary Cages Consumption Market Share by Type (2015-2020)
- Table 35. Americas Modular Veterinary Cages Consumption by Application (2015-2020) (K Units)
- Table 36. Americas Modular Veterinary Cages Consumption Market Share by Application (2015-2020)
- Table 37. APAC Modular Veterinary Cages Consumption by Countries (2015-2020) (K Units)
- Table 38. APAC Modular Veterinary Cages Consumption Market Share by Countries (2015-2020)
- Table 39. APAC Modular Veterinary Cages Value by Regions (2015-2020) (\$ Millions)
- Table 40. APAC Modular Veterinary Cages Value Market Share by Regions (2015-2020)
- Table 41. APAC Modular Veterinary Cages Consumption by Type (2015-2020) (K Units)
- Table 42. APAC Modular Veterinary Cages Consumption Market Share by Type (2015-2020)
- Table 43. APAC Modular Veterinary Cages Consumption by Application (2015-2020) (K Units)
- Table 44. APAC Modular Veterinary Cages Consumption Market Share by Application (2015-2020)
- Table 45. Europe Modular Veterinary Cages Consumption by Countries (2015-2020) (K Units)
- Table 46. Europe Modular Veterinary Cages Consumption Market Share by Countries (2015-2020)



- Table 47. Europe Modular Veterinary Cages Value by Countries (2015-2020) (\$ Millions)
- Table 48. Europe Modular Veterinary Cages Value Market Share by Countries (2015-2020)
- Table 49. Europe Modular Veterinary Cages Consumption by Type (2015-2020) (K Units)
- Table 50. Europe Modular Veterinary Cages Consumption Market Share by Type (2015-2020)
- Table 51. Europe Modular Veterinary Cages Consumption by Application (2015-2020) (K Units)
- Table 52. Europe Modular Veterinary Cages Consumption Market Share by Application (2015-2020)
- Table 53. Middle East & Africa Modular Veterinary Cages Consumption by Countries (2015-2020) (K Units)
- Table 54. Middle East & Africa Modular Veterinary Cages Consumption Market Share by Countries (2015-2020)
- Table 55. Middle East & Africa Modular Veterinary Cages Value by Countries (2015-2020) (\$ Millions)
- Table 56. Middle East & Africa Modular Veterinary Cages Value Market Share by Countries (2015-2020)
- Table 57. Middle East & Africa Modular Veterinary Cages Consumption by Type (2015-2020) (K Units)
- Table 58. Middle East & Africa Modular Veterinary Cages Consumption Market Share by Type (2015-2020)
- Table 59. Middle East & Africa Modular Veterinary Cages Consumption by Application (2015-2020) (K Units)
- Table 60. Middle East & Africa Modular Veterinary Cages Consumption Market Share by Application (2015-2020)
- Table 61. Modular Veterinary Cages Distributors List
- Table 62. Modular Veterinary Cages Customer List
- Table 63. Global Modular Veterinary Cages Consumption Forecast by Countries (2021-2025) (K Units)
- Table 64. Global Modular Veterinary Cages Consumption Market Forecast by Regions
- Table 65. Global Modular Veterinary Cages Value Forecast by Countries (2021-2025) (\$ Millions)
- Table 66. Global Modular Veterinary Cages Value Market Share Forecast by Regions
- Table 67. Global Modular Veterinary Cages Consumption Forecast by Type (2021-2025) (K Units)
- Table 68. Global Modular Veterinary Cages Consumption Market Share Forecast by



Type (2021-2025)

Table 69. Global Modular Veterinary Cages Value Forecast by Type (2021-2025) (\$ Millions)

Table 70. Global Modular Veterinary Cages Value Market Share Forecast by Type (2021-2025)

Table 71. Global Modular Veterinary Cages Consumption Forecast by Application (2021-2025) (K Units)

Table 72. Global Modular Veterinary Cages Consumption Market Share Forecast by Application (2021-2025)

Table 73. Global Modular Veterinary Cages Value Forecast by Application (2021-2025) (\$ Millions)

Table 74. Global Modular Veterinary Cages Value Market Share Forecast by Application (2021-2025)

Table 75. ALVO Medical Product Offered

Table 76. ALVO Medical Modular Veterinary Cages Sales (K Units), Revenue (\$ Million), Price (USD/Unit) and Gross Margin (2018-2020E)

Table 77. ALVO Medical Main Business

Table 78. ALVO Medical Latest Developments

Table 79. ALVO Medical Basic Information, Company Total Revenue (in \$ million),

Modular Veterinary Cages Manufacturing Base, Sales Area and Its Competitors

Table 80. Medical Master Product Offered

Table 81. Medical Master Modular Veterinary Cages Sales (K Units), Revenue (\$

Million), Price (USD/Unit) and Gross Margin (2018-2020E)

Table 82. Medical Master Main Business

Table 83. Medical Master Latest Developments

Table 84. Medical Master Basic Information, Company Total Revenue (in \$ million),

Modular Veterinary Cages Manufacturing Base, Sales Area and Its Competitors

Table 85. Doctorgimo Product Offered

Table 86. Doctorgimo Modular Veterinary Cages Sales (K Units), Revenue (\$ Million),

Price (USD/Unit) and Gross Margin (2018-2020E)

Table 87. Doctorgimo Main Business

Table 88. Doctorgimo Latest Developments

Table 89. Doctorgimo Basic Information, Company Total Revenue (in \$ million),

Modular Veterinary Cages Manufacturing Base, Sales Area and Its Competitors

Table 90. EVEREST Veterinary Technology Product Offered

Table 91. EVEREST Veterinary Technology Modular Veterinary Cages Sales (K Units),

Revenue (\$ Million), Price (USD/Unit) and Gross Margin (2018-2020E)

Table 92. EVEREST Veterinary Technology Main Business

Table 93. EVEREST Veterinary Technology Latest Developments



Table 94. EVEREST Veterinary Technology Basic Information, Company Total Revenue (in \$ million), Modular Veterinary Cages Manufacturing Base, Sales Area and Its Competitors

Table 95. Groomers Best Product Offered

Table 96. Groomers Best Modular Veterinary Cages Sales (K Units), Revenue (\$

Million), Price (USD/Unit) and Gross Margin (2018-2020E)

Table 97. Groomers Best Main Business

Table 98. Groomers Best Latest Developments

Table 99. Groomers Best Basic Information, Company Total Revenue (in \$ million),

Modular Veterinary Cages Manufacturing Base, Sales Area and Its Competitors

Table 100. Edemco Dryers Product Offered

Table 101. Edemco Dryers Modular Veterinary Cages Sales (K Units), Revenue (\$

Million), Price (USD/Unit) and Gross Margin (2018-2020E)

Table 102. Edemco Dryers Main Business

Table 103. Edemco Dryers Latest Developments

Table 104. Edemco Dryers Basic Information, Company Total Revenue (in \$ million),

Modular Veterinary Cages Manufacturing Base, Sales Area and Its Competitors

Table 105. Mason Product Offered

Table 106. Mason Basic Information, Company Total Revenue (in \$ million), Modular

Veterinary Cages Manufacturing Base, Sales Area and Its Competitors

Table 107. Mason Main Business

Table 108. Mason Latest Developments

Table 109. Mason Modular Veterinary Cages Sales (K Units), Revenue (\$ Million), Price (USD/Unit) and Gross Margin (2018-2020E)

Table 110. Gtebel Product Offered

Table 111. Gtebel Modular Veterinary Cages Sales (K Units), Revenue (\$ Million), Price (USD/Unit) and Gross Margin (2018-2020E)

Table 112. Gtebel Main Business

Table 113. Gtebel Latest Developments

Table 114. Gtebel Basic Information, Company Total Revenue (in \$ million), Modular

Veterinary Cages Manufacturing Base, Sales Area and Its Competitors

Table 115. McDonald Veterinary Equipment Product Offered

Table 116. McDonald Veterinary Equipment Modular Veterinary Cages Sales (K Units),

Revenue (\$ Million), Price (USD/Unit) and Gross Margin (2018-2020E)

Table 117. McDonald Veterinary Equipment Main Business

Table 118. McDonald Veterinary Equipment Latest Developments

Table 119. McDonald Veterinary Equipment Basic Information, Company Total

Revenue (in \$ million), Modular Veterinary Cages Manufacturing Base, Sales Area and Its Competitors



Table 120. Lory Progetti Veterinari Product Offered

Table 121. Lory Progetti Veterinari Modular Veterinary Cages Sales (K Units), Revenue

(\$ Million), Price (USD/Unit) and Gross Margin (2018-2020E)

Table 122. Lory Progetti Veterinari Main Business

Table 123. Lory Progetti Veterinari Latest Developments

Table 124. Lory Progetti Veterinari Basic Information, Company Total Revenue (in \$

million), Modular Veterinary Cages Manufacturing Base, Sales Area and Its Competitors

Table 125. Tecniplast Product Offered

Table 126. Tecniplast Modular Veterinary Cages Sales (K Units), Revenue (\$ Million),

Price (USD/Unit) and Gross Margin (2018-2020E)

Table 127. Tecniplast Main Business

Table 128. Tecniplast Basic Information, Manufacturing Base, Sales Area and Its

Competitors

Table 129. Tecniplast Latest Developments

Table 130. Tigers Product Offered

Table 131. Tigers Modular Veterinary Cages Sales (K Units), Revenue (\$ Million), Price

(USD/Unit) and Gross Margin (2018-2020E)

Table 132. Tigers Main Business

Table 133. Tigers Basic Information, Manufacturing Base, Sales Area and Its

Competitors

Table 134. Tigers Latest Developments

Table 135. Tenko Medical Systems Product Offered

Table 136. Tenko Medical Systems Modular Veterinary Cages Sales (K Units),

Revenue (\$ Million), Price (USD/Unit) and Gross Margin (2018-2020E)

Table 137. Tenko Medical Systems Main Business

Table 138. Tenko Medical Systems Latest Developments

Table 139. Tenko Medical Systems Basic Information, Manufacturing Base, Sales Area

and Its Competitors

Table 140. Meditech Technologies Product Offered

Table 141. Meditech Technologies Modular Veterinary Cages Sales (K Units), Revenue

(\$ Million), Price (USD/Unit) and Gross Margin (2018-2020E)

Table 142. Meditech Technologies Main Business

Table 143. Meditech Technologies Latest Developments

Table 144. Meditech Technologies Basic Information, Manufacturing Base, Sales Area

and Its Competitors

Table 145. Surgicalory Product Offered

Table 146. Surgicalory Modular Veterinary Cages Sales (K Units), Revenue (\$ Million),

Price (USD/Unit) and Gross Margin (2018-2020E)

Table 147. Surgicalory Main Business



Table 148. Surgicalory Latest Developments

Table 149. Surgicalory Basic Information, Manufacturing Base, Sales Area and Its Competitors

Table 150. Snyder Manufacturing Company Product Offered

Table 151. Snyder Manufacturing Company Modular Veterinary Cages Sales (K Units),

Revenue (\$ Million), Price (USD/Unit) and Gross Margin (2018-2020E)

Table 152. Snyder Manufacturing Company Main Business

Table 153. Snyder Manufacturing Company Latest Developments

Table 154. Snyder Manufacturing Company Basic Information, Manufacturing Base,

Sales Area and Its Competitors

Table 155. VSSI Product Offered

Table 156. VSSI Modular Veterinary Cages Sales (K Units), Revenue (\$ Million), Price

(USD/Unit) and Gross Margin (2018-2020E)

Table 157. VSSI Main Business

Table 158. VSSI Latest Developments

Table 159. VSSI Basic Information, Manufacturing Base, Sales Area and Its

Competitors

Table 160. Technik Product Offered

Table 161. Technik Modular Veterinary Cages Sales (K Units), Revenue (\$ Million),

Price (USD/Unit) and Gross Margin (2018-2020E)

Table 162. Technik Main Business

Table 163. Technik Latest Developments

Table 164. Technik Basic Information, Manufacturing Base, Sales Area and Its

Competitors

Table 165. Shor-Line Product Offered

Table 166. Shor-Line Modular Veterinary Cages Sales (K Units), Revenue (\$ Million),

Price (USD/Unit) and Gross Margin (2018-2020E)

Table 167. Shor-Line Main Business

Table 168. Shor-Line Latest Developments

Table 169. Shor-Line Basic Information, Manufacturing Base, Sales Area and Its

Competitors

Table 170. VeraDenta Product Offered

Table 171. VeraDenta Modular Veterinary Cages Sales (K Units), Revenue (\$ Million),

Price (USD/Unit) and Gross Margin (2018-2020E)

Table 172. VeraDenta Main Business

Table 173. VeraDenta Latest Developments

Table 174. VeraDenta Basic Information, Manufacturing Base, Sales Area and Its

Competitors



List Of Figures

LIST OF FIGURES

- Figure 1. Picture of Modular Veterinary Cages
- Figure 2. Modular Veterinary Cages Report Years Considered
- Figure 3. Market Research Methodology
- Figure 4. Global Modular Veterinary Cages Consumption Growth Rate 2015-2025 (K Units)
- Figure 5. Global Modular Veterinary Cages Value Growth Rate 2015-2025 (\$ Millions)
- Figure 6. Product Picture of Metal
- Figure 7. Product Picture of Plastic
- Figure 8. Product Picture of Other
- Figure 9. Global Modular Veterinary Cages Consumption Market Share by Type (2015-2020)
- Figure 10. Global Modular Veterinary Cages Value Market Share by Type (2015-2020)
- Figure 11. Modular Veterinary Cages Consumed in Pet Hospital
- Figure 12. Global Modular Veterinary Cages Market: Pet Hospital (2015-2020) (K Units)
- Figure 13. Global Modular Veterinary Cages Market: Pet Hospital (2015-2020) (\$ Millions)
- Figure 14. Modular Veterinary Cages Consumed in Veterinary Station
- Figure 15. Global Modular Veterinary Cages Market: Veterinary Station (2015-2020) (K Units)
- Figure 16. Global Modular Veterinary Cages Market: Veterinary Station (2015-2020) (\$ Millions)
- Figure 17. Modular Veterinary Cages Consumed in Zoo
- Figure 18. Global Modular Veterinary Cages Market: Zoo (2015-2020) (K Units)
- Figure 19. Global Modular Veterinary Cages Market: Zoo (2015-2020) (\$ Millions)
- Figure 20. Modular Veterinary Cages Consumed in Other
- Figure 21. Global Modular Veterinary Cages Market: Other (2015-2020) (K Units)
- Figure 22. Global Modular Veterinary Cages Market: Other (2015-2020) (\$ Millions)
- Figure 23. Global Modular Veterinary Cages Consumption Market Share by Application (2015-2020)
- Figure 24. Global Modular Veterinary Cages Value Market Share by Application (2015-2020)
- Figure 25. Global Modular Veterinary Cages Sales Market Share by Company in 2017
- Figure 26. Global Modular Veterinary Cages Sales Market Share by Company in 2019
- Figure 27. Global Modular Veterinary Cages Revenue Market Share by Company in 2017



- Figure 28. Global Modular Veterinary Cages Revenue Market Share by Company in 2019
- Figure 29. Global Modular Veterinary Cages Sale Price by Company in 2019
- Figure 30. Global Modular Veterinary Cages Consumption Market Share by Regions 2015-2020
- Figure 31. Global Modular Veterinary Cages Value Market Share by Regions 2015-2020
- Figure 32. Americas Modular Veterinary Cages Consumption 2015-2020 (K Units)
- Figure 33. Americas Modular Veterinary Cages Value 2015-2020 (\$ Millions)
- Figure 34. APAC Modular Veterinary Cages Consumption 2015-2020 (K Units)
- Figure 35. APAC Modular Veterinary Cages Value 2015-2020 (\$ Millions)
- Figure 36. Europe Modular Veterinary Cages Consumption 2015-2020 (K Units)
- Figure 37. Europe Modular Veterinary Cages Value 2015-2020 (\$ Millions)
- Figure 38. Middle East & Africa Modular Veterinary Cages Consumption 2015-2020 (K Units)
- Figure 39. Middle East & Africa Modular Veterinary Cages Value 2015-2020 (\$ Millions)
- Figure 40. Americas Modular Veterinary Cages Consumption Market Share by Countries in 2019
- Figure 41. Americas Modular Veterinary Cages Value Market Share by Countries in 2019
- Figure 42. Americas Modular Veterinary Cages Consumption Market Share by Type in 2019
- Figure 43. Americas Modular Veterinary Cages Consumption Market Share by Application in 2019
- Figure 44. United States Modular Veterinary Cages Consumption Growth 2015-2020 (K Units)
- Figure 45. United States Modular Veterinary Cages Value Growth 2015-2020 (\$ Millions)
- Figure 46. Canada Modular Veterinary Cages Consumption Growth 2015-2020 (K Units)
- Figure 47. Canada Modular Veterinary Cages Value Growth 2015-2020 (\$ Millions)
- Figure 48. Mexico Modular Veterinary Cages Consumption Growth 2015-2020 (K Units)
- Figure 49. Mexico Modular Veterinary Cages Value Growth 2015-2020 (\$ Millions)
- Figure 50. APAC Modular Veterinary Cages Consumption Market Share by Countries in 2019
- Figure 51. APAC Modular Veterinary Cages Value Market Share by Regions in 2019
- Figure 52. APAC Modular Veterinary Cages Consumption Market Share by Type in 2019
- Figure 53. APAC Modular Veterinary Cages Consumption Market Share by Application



in 2019

- Figure 54. China Modular Veterinary Cages Consumption Growth 2015-2020 (K Units)
- Figure 55. China Modular Veterinary Cages Value Growth 2015-2020 (\$ Millions)
- Figure 56. Japan Modular Veterinary Cages Consumption Growth 2015-2020 (K Units)
- Figure 57. Japan Modular Veterinary Cages Value Growth 2015-2020 (\$ Millions)
- Figure 58. Korea Modular Veterinary Cages Consumption Growth 2015-2020 (K Units)
- Figure 59. Korea Modular Veterinary Cages Value Growth 2015-2020 (\$ Millions)
- Figure 60. Southeast Asia Modular Veterinary Cages Consumption Growth 2015-2020 (K Units)
- Figure 61. Southeast Asia Modular Veterinary Cages Value Growth 2015-2020 (\$ Millions)
- Figure 62. India Modular Veterinary Cages Consumption Growth 2015-2020 (K Units)
- Figure 63. India Modular Veterinary Cages Value Growth 2015-2020 (\$ Millions)
- Figure 64. Australia Modular Veterinary Cages Consumption Growth 2015-2020 (K Units)
- Figure 65. Australia Modular Veterinary Cages Value Growth 2015-2020 (\$ Millions)
- Figure 66. Europe Modular Veterinary Cages Consumption Market Share by Countries in 2019
- Figure 67. Europe Modular Veterinary Cages Value Market Share by Countries in 2019
- Figure 68. Europe Modular Veterinary Cages Consumption Market Share by Type in 2019
- Figure 69. Europe Modular Veterinary Cages Consumption Market Share by Application in 2019
- Figure 70. Germany Modular Veterinary Cages Consumption Growth 2015-2020 (K Units)
- Figure 71. Germany Modular Veterinary Cages Value Growth 2015-2020 (\$ Millions)
- Figure 72. France Modular Veterinary Cages Consumption Growth 2015-2020 (K Units)
- Figure 73. France Modular Veterinary Cages Value Growth 2015-2020 (\$ Millions)
- Figure 74. UK Modular Veterinary Cages Consumption Growth 2015-2020 (K Units)
- Figure 75. UK Modular Veterinary Cages Value Growth 2015-2020 (\$ Millions)
- Figure 76. Italy Modular Veterinary Cages Consumption Growth 2015-2020 (K Units)
- Figure 77. Italy Modular Veterinary Cages Value Growth 2015-2020 (\$ Millions)
- Figure 78. Russia Modular Veterinary Cages Consumption Growth 2015-2020 (K Units)
- Figure 79. Russia Modular Veterinary Cages Value Growth 2015-2020 (\$ Millions)
- Figure 80. Middle East & Africa Modular Veterinary Cages Consumption Market Share by Countries in 2019
- Figure 81. Middle East & Africa Modular Veterinary Cages Value Market Share by Countries in 2019
- Figure 82. Middle East & Africa Modular Veterinary Cages Consumption Market Share



by Type in 2019

Figure 83. Middle East & Africa Modular Veterinary Cages Consumption Market Share by Application in 2019

Figure 84. Egypt Modular Veterinary Cages Consumption Growth 2015-2020 (K Units)

Figure 85. Egypt Modular Veterinary Cages Value Growth 2015-2020 (\$ Millions)

Figure 86. South Africa Modular Veterinary Cages Consumption Growth 2015-2020 (K Units)

Figure 87. South Africa Modular Veterinary Cages Value Growth 2015-2020 (\$ Millions)

Figure 88. Israel Modular Veterinary Cages Consumption Growth 2015-2020 (K Units)

Figure 89. Israel Modular Veterinary Cages Value Growth 2015-2020 (\$ Millions)

Figure 90. Turkey Modular Veterinary Cages Consumption Growth 2015-2020 (K Units)

Figure 91. Turkey Modular Veterinary Cages Value Growth 2015-2020 (\$ Millions)

Figure 92. GCC Countries Modular Veterinary Cages Consumption Growth 2015-2020 (K Units)

Figure 93. GCC Countries Modular Veterinary Cages Value Growth 2015-2020 (\$ Millions)

Figure 94. Global Modular Veterinary Cages Consumption Growth Rate Forecast (2021-2025) (K Units)

Figure 95. Global Modular Veterinary Cages Value Growth Rate Forecast (2021-2025) (\$ Millions)

Figure 96. Americas Modular Veterinary Cages Consumption 2021-2025 (K Units)

Figure 97. Americas Modular Veterinary Cages Value 2021-2025 (\$ Millions)

Figure 98. APAC Modular Veterinary Cages Consumption 2021-2025 (K Units)

Figure 99. APAC Modular Veterinary Cages Value 2021-2025 (\$ Millions)

Figure 100. Europe Modular Veterinary Cages Consumption 2021-2025 (K Units)

Figure 101. Europe Modular Veterinary Cages Value 2021-2025 (\$ Millions)

Figure 102. Middle East & Africa Modular Veterinary Cages Consumption 2021-2025 (K Units)

Figure 103. Middle East & Africa Modular Veterinary Cages Value 2021-2025 (\$ Millions)

Figure 104. United States Modular Veterinary Cages Consumption 2021-2025 (K Units)

Figure 105. United States Modular Veterinary Cages Value 2021-2025 (\$ Millions)

Figure 106. Canada Modular Veterinary Cages Consumption 2021-2025 (K Units)

Figure 107. Canada Modular Veterinary Cages Value 2021-2025 (\$ Millions)

Figure 108. Mexico Modular Veterinary Cages Consumption 2021-2025 (K Units)

Figure 109. Mexico Modular Veterinary Cages Value 2021-2025 (\$ Millions)

Figure 110. Brazil Modular Veterinary Cages Consumption 2021-2025 (K Units)

Figure 111. Brazil Modular Veterinary Cages Value 2021-2025 (\$ Millions)

Figure 112. China Modular Veterinary Cages Consumption 2021-2025 (K Units)



- Figure 113. China Modular Veterinary Cages Value 2021-2025 (\$ Millions)
- Figure 114. Japan Modular Veterinary Cages Consumption 2021-2025 (K Units)
- Figure 115. Japan Modular Veterinary Cages Value 2021-2025 (\$ Millions)
- Figure 116. Korea Modular Veterinary Cages Consumption 2021-2025 (K Units)
- Figure 117. Korea Modular Veterinary Cages Value 2021-2025 (\$ Millions)
- Figure 118. Southeast Asia Modular Veterinary Cages Consumption 2021-2025 (K Units)
- Figure 119. Southeast Asia Modular Veterinary Cages Value 2021-2025 (\$ Millions)
- Figure 120. India Modular Veterinary Cages Consumption 2021-2025 (K Units)
- Figure 121. India Modular Veterinary Cages Value 2021-2025 (\$ Millions)
- Figure 122. Australia Modular Veterinary Cages Consumption 2021-2025 (K Units)
- Figure 123. Australia Modular Veterinary Cages Value 2021-2025 (\$ Millions)
- Figure 124. Germany Modular Veterinary Cages Consumption 2021-2025 (K Units)
- Figure 125. Germany Modular Veterinary Cages Value 2021-2025 (\$ Millions)
- Figure 126. France Modular Veterinary Cages Consumption 2021-2025 (K Units)
- Figure 127. France Modular Veterinary Cages Value 2021-2025 (\$ Millions)
- Figure 128. UK Modular Veterinary Cages Consumption 2021-2025 (K Units)
- Figure 129. UK Modular Veterinary Cages Value 2021-2025 (\$ Millions)
- Figure 130. Italy Modular Veterinary Cages Consumption 2021-2025 (K Units)
- Figure 131. Italy Modular Veterinary Cages Value 2021-2025 (\$ Millions)
- Figure 132. Russia Modular Veterinary Cages Consumption 2021-2025 (K Units)
- Figure 133. Russia Modular Veterinary Cages Value 2021-2025 (\$ Millions)
- Figure 134. Spain Modular Veterinary Cages Consumption 2021-2025 (K Units)
- Figure 135. Spain Modular Veterinary Cages Value 2021-2025 (\$ Millions)
- Figure 136. Egypt Modular Veterinary Cages Consumption 2021-2025 (K Units)
- Figure 137. Egypt Modular Veterinary Cages Value 2021-2025 (\$ Millions)
- Figure 138. South Africa Modular Veterinary Cages Consumption 2021-2025 (K Units)
- Figure 139. South Africa Modular Veterinary Cages Value 2021-2025 (\$ Millions)
- Figure 140. Israel Modular Veterinary Cages Consumption 2021-2025 (K Units)
- Figure 141. Israel Modular Veterinary Cages Value 2021-2025 (\$ Millions)
- Figure 142. Turkey Modular Veterinary Cages Consumption 2021-2025 (K Units)
- Figure 143. Turkey Modular Veterinary Cages Value 2021-2025 (\$ Millions)
- Figure 144. GCC Countries Modular Veterinary Cages Consumption 2021-2025 (K Units)
- Figure 145. GCC Countries Modular Veterinary Cages Value 2021-2025 (\$ Millions)
- Figure 146. ALVO Medical Modular Veterinary Cages Market Share (2018-2020)
- Figure 147. Medical Master Modular Veterinary Cages Market Share (2018-2020)
- Figure 148. Doctorgimo Modular Veterinary Cages Market Share (2018-2020)
- Figure 149. EVEREST Veterinary Technology Modular Veterinary Cages Market Share



(2018-2020)

Figure 150. Groomers Best Modular Veterinary Cages Market Share (2018-2020)

Figure 151. Edemco Dryers Modular Veterinary Cages Market Share (2018-2020)

Figure 152. Mason Modular Veterinary Cages Market Share (2018-2020)

Figure 153. Gtebel Modular Veterinary Cages Market Share (2018-2020)

Figure 154. McDonald Veterinary Equipment Modular Veterinary Cages Market Share (2018-2020)

Figure 155. Lory Progetti Veterinari Modular Veterinary Cages Market Share (2018-2020)

Figure 156. Tecniplast Modular Veterinary Cages Market Share (2018-2020)

Figure 157. Tigers Modular Veterinary Cages Market Share (2018-2020)

Figure 158. Tenko Medical Systems Modular Veterinary Cages Market Share (2018-2020)

Figure 159. Meditech Technologies Modular Veterinary Cages Market Share (2018-2020)

Figure 160. Surgicalory Modular Veterinary Cages Market Share (2018-2020)

Figure 161. Snyder Manufacturing Company Modular Veterinary Cages Market Share (2018-2020)

Figure 162. VSSI Modular Veterinary Cages Market Share (2018-2020)

Figure 163. Technik Modular Veterinary Cages Market Share (2018-2020)

Figure 164. Shor-Line Modular Veterinary Cages Market Share (2018-2020)

Figure 165. VeraDenta Modular Veterinary Cages Market Share (2018-2020)



I would like to order

Product name: Global Modular Veterinary Cages Market Growth 2020-2025

Product link: https://marketpublishers.com/r/GC40B2FC5E0EN.html

Price: US\$ 3,660.00 (Single User License / Electronic Delivery)

If you want to order Corporate License or Hard Copy, please, contact our Customer

Service:

info@marketpublishers.com

Payment

First name: Last name:

To pay by Credit Card (Visa, MasterCard, American Express, PayPal), please, click button on product page https://marketpublishers.com/r/GC40B2FC5E0EN.html

To pay by Wire Transfer, please, fill in your contact details in the form below:

Email:	
Company:	
Address:	
City:	
Zip code:	
Country:	
Tel:	
Fax:	
Your message:	
	**All fields are required
	Custumer signature

Please, note that by ordering from marketpublishers.com you are agreeing to our Terms & Conditions at https://marketpublishers.com/docs/terms.html

To place an order via fax simply print this form, fill in the information below and fax the completed form to +44 20 7900 3970