

# Global Modular Vertical-type Automatic Storage System Market Growth 2023-2029

https://marketpublishers.com/r/G30B22A4DBE2EN.html

Date: January 2023

Pages: 119

Price: US\$ 3,660.00 (Single User License)

ID: G30B22A4DBE2EN

# **Abstracts**

The vertical automatic storage system optimizes surface development by maximizing the amount of material stored per square meter of surface. The inbound and outbound activities of warehouse management are fully automated, ensuring a high level of productivity and overall efficiency.

LPI (LP Information)' newest research report, the "Modular Vertical-type Automatic Storage System Industry Forecast" looks at past sales and reviews total world Modular Vertical-type Automatic Storage System sales in 2022, providing a comprehensive analysis by region and market sector of projected Modular Vertical-type Automatic Storage System sales for 2023 through 2029. With Modular Vertical-type Automatic Storage System sales broken down by region, market sector and sub-sector, this report provides a detailed analysis in US\$ millions of the world Modular Vertical-type Automatic Storage System industry.

This Insight Report provides a comprehensive analysis of the global Modular Vertical-type Automatic Storage System landscape and highlights key trends related to product segmentation, company formation, revenue, and market share, latest development, and M&A activity. This report also analyzes the strategies of leading global companies with a focus on Modular Vertical-type Automatic Storage System portfolios and capabilities, market entry strategies, market positions, and geographic footprints, to better understand these firms' unique position in an accelerating global Modular Vertical-type Automatic Storage System market.

This Insight Report evaluates the key market trends, drivers, and affecting factors shaping the global outlook for Modular Vertical-type Automatic Storage System and breaks down the forecast by type, by application, geography, and market size to



highlight emerging pockets of opportunity. With a transparent methodology based on hundreds of bottom-up qualitative and quantitative market inputs, this study forecast offers a highly nuanced view of the current state and future trajectory in the global Modular Vertical-type Automatic Storage System.

The global Modular Vertical-type Automatic Storage System market size is projected to grow from US\$ million in 2022 to US\$ million in 2029; it is expected to grow at a CAGR of % from 2023 to 2029.

United States market for Modular Vertical-type Automatic Storage System is estimated to increase from US\$ million in 2022 to US\$ million by 2029, at a CAGR of % from 2023 through 2029.

China market for Modular Vertical-type Automatic Storage System is estimated to increase from US\$ million in 2022 to US\$ million by 2029, at a CAGR of % from 2023 through 2029.

Europe market for Modular Vertical-type Automatic Storage System is estimated to increase from US\$ million in 2022 to US\$ million by 2029, at a CAGR of % from 2023 through 2029.

Global key Modular Vertical-type Automatic Storage System players cover Modula, Teymasa, Kardex, Mecalux, Matter, TRIAX, DF Duro Felguera, Vanderlande and Windmoeller and Hoelscher, etc. In terms of revenue, the global two largest companies occupied for a share nearly % in 2022.

This report presents a comprehensive overview, market shares, and growth opportunities of Modular Vertical-type Automatic Storage System market by product type, application, key manufacturers and key regions and countries.

Market Segmentation:

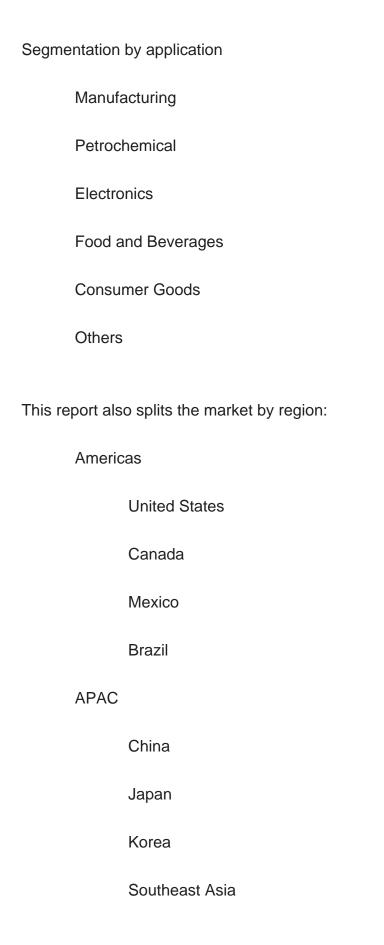
Segmentation by type

Large Object Storage

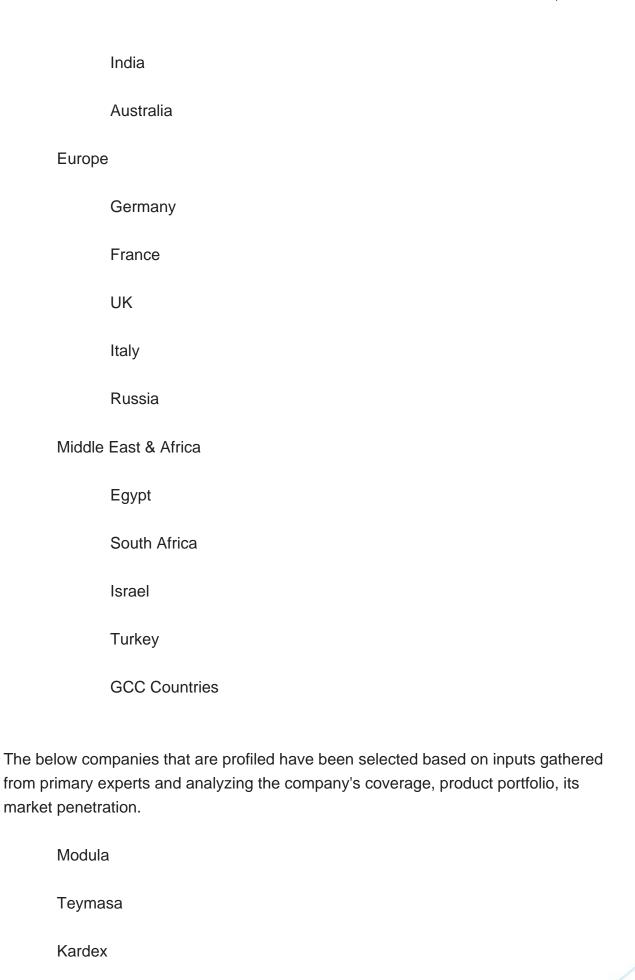
Small Object Storage

**Customized Storage** 

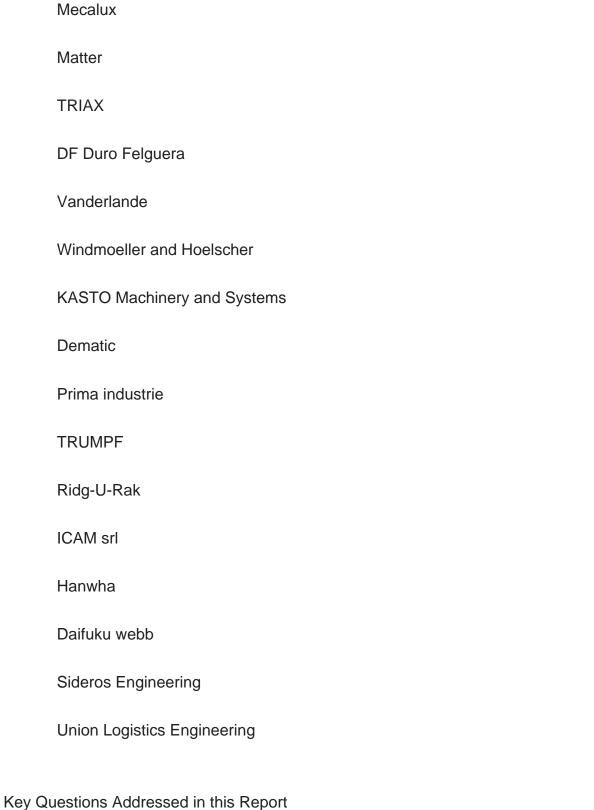












What is the 10-year outlook for the global Modular Vertical-type Automatic Storage System market?

What factors are driving Modular Vertical-type Automatic Storage System market



growth, globally and by region?

Which technologies are poised for the fastest growth by market and region?

How do Modular Vertical-type Automatic Storage System market opportunities vary by end market size?

How does Modular Vertical-type Automatic Storage System break out type, application?

What are the influences of COVID-19 and Russia-Ukraine war?



# **Contents**

#### 1 SCOPE OF THE REPORT

- 1.1 Market Introduction
- 1.2 Years Considered
- 1.3 Research Objectives
- 1.4 Market Research Methodology
- 1.5 Research Process and Data Source
- 1.6 Economic Indicators
- 1.7 Currency Considered
- 1.8 Market Estimation Caveats

### **2 EXECUTIVE SUMMARY**

- 2.1 World Market Overview
- 2.1.1 Global Modular Vertical-type Automatic Storage System Annual Sales 2018-2029
- 2.1.2 World Current & Future Analysis for Modular Vertical-type Automatic Storage System by Geographic Region, 2018, 2022 & 2029
- 2.1.3 World Current & Future Analysis for Modular Vertical-type Automatic Storage System by Country/Region, 2018, 2022 & 2029
- 2.2 Modular Vertical-type Automatic Storage System Segment by Type
  - 2.2.1 Large Object Storage
  - 2.2.2 Small Object Storage
  - 2.2.3 Customized Storage
- 2.3 Modular Vertical-type Automatic Storage System Sales by Type
- 2.3.1 Global Modular Vertical-type Automatic Storage System Sales Market Share by Type (2018-2023)
- 2.3.2 Global Modular Vertical-type Automatic Storage System Revenue and Market Share by Type (2018-2023)
- 2.3.3 Global Modular Vertical-type Automatic Storage System Sale Price by Type (2018-2023)
- 2.4 Modular Vertical-type Automatic Storage System Segment by Application
  - 2.4.1 Manufacturing
  - 2.4.2 Petrochemical
  - 2.4.3 Electronics
  - 2.4.4 Food and Beverages
  - 2.4.5 Consumer Goods



### 2.4.6 Others

- 2.5 Modular Vertical-type Automatic Storage System Sales by Application
- 2.5.1 Global Modular Vertical-type Automatic Storage System Sale Market Share by Application (2018-2023)
- 2.5.2 Global Modular Vertical-type Automatic Storage System Revenue and Market Share by Application (2018-2023)
- 2.5.3 Global Modular Vertical-type Automatic Storage System Sale Price by Application (2018-2023)

# 3 GLOBAL MODULAR VERTICAL-TYPE AUTOMATIC STORAGE SYSTEM BY COMPANY

- 3.1 Global Modular Vertical-type Automatic Storage System Breakdown Data by Company
- 3.1.1 Global Modular Vertical-type Automatic Storage System Annual Sales by Company (2018-2023)
- 3.1.2 Global Modular Vertical-type Automatic Storage System Sales Market Share by Company (2018-2023)
- 3.2 Global Modular Vertical-type Automatic Storage System Annual Revenue by Company (2018-2023)
- 3.2.1 Global Modular Vertical-type Automatic Storage System Revenue by Company (2018-2023)
- 3.2.2 Global Modular Vertical-type Automatic Storage System Revenue Market Share by Company (2018-2023)
- 3.3 Global Modular Vertical-type Automatic Storage System Sale Price by Company
- 3.4 Key Manufacturers Modular Vertical-type Automatic Storage System Producing Area Distribution, Sales Area, Product Type
- 3.4.1 Key Manufacturers Modular Vertical-type Automatic Storage System Product Location Distribution
- 3.4.2 Players Modular Vertical-type Automatic Storage System Products Offered
- 3.5 Market Concentration Rate Analysis
  - 3.5.1 Competition Landscape Analysis
  - 3.5.2 Concentration Ratio (CR3, CR5 and CR10) & (2018-2023)
- 3.6 New Products and Potential Entrants
- 3.7 Mergers & Acquisitions, Expansion

# 4 WORLD HISTORIC REVIEW FOR MODULAR VERTICAL-TYPE AUTOMATIC STORAGE SYSTEM BY GEOGRAPHIC REGION



- 4.1 World Historic Modular Vertical-type Automatic Storage System Market Size by Geographic Region (2018-2023)
- 4.1.1 Global Modular Vertical-type Automatic Storage System Annual Sales by Geographic Region (2018-2023)
- 4.1.2 Global Modular Vertical-type Automatic Storage System Annual Revenue by Geographic Region (2018-2023)
- 4.2 World Historic Modular Vertical-type Automatic Storage System Market Size by Country/Region (2018-2023)
- 4.2.1 Global Modular Vertical-type Automatic Storage System Annual Sales by Country/Region (2018-2023)
- 4.2.2 Global Modular Vertical-type Automatic Storage System Annual Revenue by Country/Region (2018-2023)
- 4.3 Americas Modular Vertical-type Automatic Storage System Sales Growth
- 4.4 APAC Modular Vertical-type Automatic Storage System Sales Growth
- 4.5 Europe Modular Vertical-type Automatic Storage System Sales Growth
- 4.6 Middle East & Africa Modular Vertical-type Automatic Storage System Sales Growth

### **5 AMERICAS**

- 5.1 Americas Modular Vertical-type Automatic Storage System Sales by Country
- 5.1.1 Americas Modular Vertical-type Automatic Storage System Sales by Country (2018-2023)
- 5.1.2 Americas Modular Vertical-type Automatic Storage System Revenue by Country (2018-2023)
- 5.2 Americas Modular Vertical-type Automatic Storage System Sales by Type
- 5.3 Americas Modular Vertical-type Automatic Storage System Sales by Application
- 5.4 United States
- 5.5 Canada
- 5.6 Mexico
- 5.7 Brazil

### 6 APAC

- 6.1 APAC Modular Vertical-type Automatic Storage System Sales by Region
- 6.1.1 APAC Modular Vertical-type Automatic Storage System Sales by Region (2018-2023)
- 6.1.2 APAC Modular Vertical-type Automatic Storage System Revenue by Region (2018-2023)
- 6.2 APAC Modular Vertical-type Automatic Storage System Sales by Type



- 6.3 APAC Modular Vertical-type Automatic Storage System Sales by Application
- 6.4 China
- 6.5 Japan
- 6.6 South Korea
- 6.7 Southeast Asia
- 6.8 India
- 6.9 Australia
- 6.10 China Taiwan

## **7 EUROPE**

- 7.1 Europe Modular Vertical-type Automatic Storage System by Country
- 7.1.1 Europe Modular Vertical-type Automatic Storage System Sales by Country (2018-2023)
- 7.1.2 Europe Modular Vertical-type Automatic Storage System Revenue by Country (2018-2023)
- 7.2 Europe Modular Vertical-type Automatic Storage System Sales by Type
- 7.3 Europe Modular Vertical-type Automatic Storage System Sales by Application
- 7.4 Germany
- 7.5 France
- 7.6 UK
- 7.7 Italy
- 7.8 Russia

### **8 MIDDLE EAST & AFRICA**

- 8.1 Middle East & Africa Modular Vertical-type Automatic Storage System by Country
- 8.1.1 Middle East & Africa Modular Vertical-type Automatic Storage System Sales by Country (2018-2023)
- 8.1.2 Middle East & Africa Modular Vertical-type Automatic Storage System Revenue by Country (2018-2023)
- 8.2 Middle East & Africa Modular Vertical-type Automatic Storage System Sales by Type
- 8.3 Middle East & Africa Modular Vertical-type Automatic Storage System Sales by Application
- 8.4 Egypt
- 8.5 South Africa
- 8.6 Israel
- 8.7 Turkey



### 8.8 GCC Countries

# 9 MARKET DRIVERS, CHALLENGES AND TRENDS

- 9.1 Market Drivers & Growth Opportunities
- 9.2 Market Challenges & Risks
- 9.3 Industry Trends

#### 10 MANUFACTURING COST STRUCTURE ANALYSIS

- 10.1 Raw Material and Suppliers
- 10.2 Manufacturing Cost Structure Analysis of Modular Vertical-type Automatic Storage System
- 10.3 Manufacturing Process Analysis of Modular Vertical-type Automatic Storage System
- 10.4 Industry Chain Structure of Modular Vertical-type Automatic Storage System

# 11 MARKETING, DISTRIBUTORS AND CUSTOMER

- 11.1 Sales Channel
  - 11.1.1 Direct Channels
  - 11.1.2 Indirect Channels
- 11.2 Modular Vertical-type Automatic Storage System Distributors
- 11.3 Modular Vertical-type Automatic Storage System Customer

# 12 WORLD FORECAST REVIEW FOR MODULAR VERTICAL-TYPE AUTOMATIC STORAGE SYSTEM BY GEOGRAPHIC REGION

- 12.1 Global Modular Vertical-type Automatic Storage System Market Size Forecast by Region
- 12.1.1 Global Modular Vertical-type Automatic Storage System Forecast by Region (2024-2029)
- 12.1.2 Global Modular Vertical-type Automatic Storage System Annual Revenue Forecast by Region (2024-2029)
- 12.2 Americas Forecast by Country
- 12.3 APAC Forecast by Region
- 12.4 Europe Forecast by Country
- 12.5 Middle East & Africa Forecast by Country
- 12.6 Global Modular Vertical-type Automatic Storage System Forecast by Type



# 12.7 Global Modular Vertical-type Automatic Storage System Forecast by Application

### 13 KEY PLAYERS ANALYSIS

- 13.1 Modula
  - 13.1.1 Modula Company Information
- 13.1.2 Modula Modular Vertical-type Automatic Storage System Product Portfolios and Specifications
- 13.1.3 Modula Modular Vertical-type Automatic Storage System Sales, Revenue, Price and Gross Margin (2018-2023)
  - 13.1.4 Modula Main Business Overview
  - 13.1.5 Modula Latest Developments
- 13.2 Teymasa
  - 13.2.1 Teymasa Company Information
- 13.2.2 Teymasa Modular Vertical-type Automatic Storage System Product Portfolios and Specifications
- 13.2.3 Teymasa Modular Vertical-type Automatic Storage System Sales, Revenue, Price and Gross Margin (2018-2023)
  - 13.2.4 Teymasa Main Business Overview
  - 13.2.5 Teymasa Latest Developments
- 13.3 Kardex
  - 13.3.1 Kardex Company Information
- 13.3.2 Kardex Modular Vertical-type Automatic Storage System Product Portfolios and Specifications
- 13.3.3 Kardex Modular Vertical-type Automatic Storage System Sales, Revenue, Price and Gross Margin (2018-2023)
  - 13.3.4 Kardex Main Business Overview
  - 13.3.5 Kardex Latest Developments
- 13.4 Mecalux
- 13.4.1 Mecalux Company Information
- 13.4.2 Mecalux Modular Vertical-type Automatic Storage System Product Portfolios and Specifications
- 13.4.3 Mecalux Modular Vertical-type Automatic Storage System Sales, Revenue, Price and Gross Margin (2018-2023)
  - 13.4.4 Mecalux Main Business Overview
  - 13.4.5 Mecalux Latest Developments
- 13.5 Matter
- 13.5.1 Matter Company Information
- 13.5.2 Matter Modular Vertical-type Automatic Storage System Product Portfolios and



# **Specifications**

- 13.5.3 Matter Modular Vertical-type Automatic Storage System Sales, Revenue, Price and Gross Margin (2018-2023)
  - 13.5.4 Matter Main Business Overview
  - 13.5.5 Matter Latest Developments
- **13.6 TRIAX** 
  - 13.6.1 TRIAX Company Information
- 13.6.2 TRIAX Modular Vertical-type Automatic Storage System Product Portfolios and Specifications
- 13.6.3 TRIAX Modular Vertical-type Automatic Storage System Sales, Revenue, Price and Gross Margin (2018-2023)
  - 13.6.4 TRIAX Main Business Overview
  - 13.6.5 TRIAX Latest Developments
- 13.7 DF Duro Felguera
  - 13.7.1 DF Duro Felguera Company Information
- 13.7.2 DF Duro Felguera Modular Vertical-type Automatic Storage System Product Portfolios and Specifications
- 13.7.3 DF Duro Felguera Modular Vertical-type Automatic Storage System Sales, Revenue, Price and Gross Margin (2018-2023)
  - 13.7.4 DF Duro Felguera Main Business Overview
  - 13.7.5 DF Duro Felguera Latest Developments
- 13.8 Vanderlande
  - 13.8.1 Vanderlande Company Information
- 13.8.2 Vanderlande Modular Vertical-type Automatic Storage System Product
- Portfolios and Specifications
- 13.8.3 Vanderlande Modular Vertical-type Automatic Storage System Sales, Revenue, Price and Gross Margin (2018-2023)
  - 13.8.4 Vanderlande Main Business Overview
  - 13.8.5 Vanderlande Latest Developments
- 13.9 Windmoeller and Hoelscher
  - 13.9.1 Windmoeller and Hoelscher Company Information
- 13.9.2 Windmoeller and Hoelscher Modular Vertical-type Automatic Storage System Product Portfolios and Specifications
- 13.9.3 Windmoeller and Hoelscher Modular Vertical-type Automatic Storage System Sales, Revenue, Price and Gross Margin (2018-2023)
  - 13.9.4 Windmoeller and Hoelscher Main Business Overview
  - 13.9.5 Windmoeller and Hoelscher Latest Developments
- 13.10 KASTO Machinery and Systems
- 13.10.1 KASTO Machinery and Systems Company Information



- 13.10.2 KASTO Machinery and Systems Modular Vertical-type Automatic Storage System Product Portfolios and Specifications
- 13.10.3 KASTO Machinery and Systems Modular Vertical-type Automatic Storage System Sales, Revenue, Price and Gross Margin (2018-2023)
- 13.10.4 KASTO Machinery and Systems Main Business Overview
- 13.10.5 KASTO Machinery and Systems Latest Developments
- 13.11 Dematic
  - 13.11.1 Dematic Company Information
- 13.11.2 Dematic Modular Vertical-type Automatic Storage System Product Portfolios and Specifications
- 13.11.3 Dematic Modular Vertical-type Automatic Storage System Sales, Revenue, Price and Gross Margin (2018-2023)
  - 13.11.4 Dematic Main Business Overview
  - 13.11.5 Dematic Latest Developments
- 13.12 Prima industrie
  - 13.12.1 Prima industrie Company Information
- 13.12.2 Prima industrie Modular Vertical-type Automatic Storage System Product Portfolios and Specifications
- 13.12.3 Prima industrie Modular Vertical-type Automatic Storage System Sales, Revenue, Price and Gross Margin (2018-2023)
  - 13.12.4 Prima industrie Main Business Overview
  - 13.12.5 Prima industrie Latest Developments
- **13.13 TRUMPF** 
  - 13.13.1 TRUMPF Company Information
- 13.13.2 TRUMPF Modular Vertical-type Automatic Storage System Product Portfolios and Specifications
- 13.13.3 TRUMPF Modular Vertical-type Automatic Storage System Sales, Revenue, Price and Gross Margin (2018-2023)
  - 13.13.4 TRUMPF Main Business Overview
  - 13.13.5 TRUMPF Latest Developments
- 13.14 Ridg-U-Rak
  - 13.14.1 Ridg-U-Rak Company Information
- 13.14.2 Ridg-U-Rak Modular Vertical-type Automatic Storage System Product Portfolios and Specifications
- 13.14.3 Ridg-U-Rak Modular Vertical-type Automatic Storage System Sales, Revenue, Price and Gross Margin (2018-2023)
  - 13.14.4 Ridg-U-Rak Main Business Overview
  - 13.14.5 Ridg-U-Rak Latest Developments
- 13.15 ICAM srl



- 13.15.1 ICAM srl Company Information
- 13.15.2 ICAM srl Modular Vertical-type Automatic Storage System Product Portfolios and Specifications
- 13.15.3 ICAM srl Modular Vertical-type Automatic Storage System Sales, Revenue, Price and Gross Margin (2018-2023)
  - 13.15.4 ICAM srl Main Business Overview
  - 13.15.5 ICAM srl Latest Developments
- 13.16 Hanwha
  - 13.16.1 Hanwha Company Information
- 13.16.2 Hanwha Modular Vertical-type Automatic Storage System Product Portfolios and Specifications
- 13.16.3 Hanwha Modular Vertical-type Automatic Storage System Sales, Revenue, Price and Gross Margin (2018-2023)
  - 13.16.4 Hanwha Main Business Overview
  - 13.16.5 Hanwha Latest Developments
- 13.17 Daifuku webb
  - 13.17.1 Daifuku webb Company Information
- 13.17.2 Daifuku webb Modular Vertical-type Automatic Storage System Product Portfolios and Specifications
- 13.17.3 Daifuku webb Modular Vertical-type Automatic Storage System Sales,
- Revenue, Price and Gross Margin (2018-2023)
  - 13.17.4 Daifuku webb Main Business Overview
  - 13.17.5 Daifuku webb Latest Developments
- 13.18 Sideros Engineering
  - 13.18.1 Sideros Engineering Company Information
- 13.18.2 Sideros Engineering Modular Vertical-type Automatic Storage System Product Portfolios and Specifications
- 13.18.3 Sideros Engineering Modular Vertical-type Automatic Storage System Sales, Revenue, Price and Gross Margin (2018-2023)
  - 13.18.4 Sideros Engineering Main Business Overview
  - 13.18.5 Sideros Engineering Latest Developments
- 13.19 Union Logistics Engineering
  - 13.19.1 Union Logistics Engineering Company Information
- 13.19.2 Union Logistics Engineering Modular Vertical-type Automatic Storage System Product Portfolios and Specifications
- 13.19.3 Union Logistics Engineering Modular Vertical-type Automatic Storage System Sales, Revenue, Price and Gross Margin (2018-2023)
- 13.19.4 Union Logistics Engineering Main Business Overview
- 13.19.5 Union Logistics Engineering Latest Developments



# 14 RESEARCH FINDINGS AND CONCLUSION



# **List Of Tables**

### LIST OF TABLES

Table 1. Modular Vertical-type Automatic Storage System Annual Sales CAGR by Geographic Region (2018, 2022 & 2029) & (\$ millions)

Table 2. Modular Vertical-type Automatic Storage System Annual Sales CAGR by Country/Region (2018, 2022 & 2029) & (\$ millions)

Table 3. Major Players of Large Object Storage

Table 4. Major Players of Small Object Storage

Table 5. Major Players of Customized Storage

Table 6. Global Modular Vertical-type Automatic Storage System Sales by Type (2018-2023) & (Units)

Table 7. Global Modular Vertical-type Automatic Storage System Sales Market Share by Type (2018-2023)

Table 8. Global Modular Vertical-type Automatic Storage System Revenue by Type (2018-2023) & (\$ million)

Table 9. Global Modular Vertical-type Automatic Storage System Revenue Market Share by Type (2018-2023)

Table 10. Global Modular Vertical-type Automatic Storage System Sale Price by Type (2018-2023) & (US\$/Unit)

Table 11. Global Modular Vertical-type Automatic Storage System Sales by Application (2018-2023) & (Units)

Table 12. Global Modular Vertical-type Automatic Storage System Sales Market Share by Application (2018-2023)

Table 13. Global Modular Vertical-type Automatic Storage System Revenue by Application (2018-2023)

Table 14. Global Modular Vertical-type Automatic Storage System Revenue Market Share by Application (2018-2023)

Table 15. Global Modular Vertical-type Automatic Storage System Sale Price by Application (2018-2023) & (US\$/Unit)

Table 16. Global Modular Vertical-type Automatic Storage System Sales by Company (2018-2023) & (Units)

Table 17. Global Modular Vertical-type Automatic Storage System Sales Market Share by Company (2018-2023)

Table 18. Global Modular Vertical-type Automatic Storage System Revenue by Company (2018-2023) (\$ Millions)

Table 19. Global Modular Vertical-type Automatic Storage System Revenue Market Share by Company (2018-2023)



- Table 20. Global Modular Vertical-type Automatic Storage System Sale Price by Company (2018-2023) & (US\$/Unit)
- Table 21. Key Manufacturers Modular Vertical-type Automatic Storage System Producing Area Distribution and Sales Area
- Table 22. Players Modular Vertical-type Automatic Storage System Products Offered
- Table 23. Modular Vertical-type Automatic Storage System Concentration Ratio (CR3, CR5 and CR10) & (2018-2023)
- Table 24. New Products and Potential Entrants
- Table 25. Mergers & Acquisitions, Expansion
- Table 26. Global Modular Vertical-type Automatic Storage System Sales by Geographic Region (2018-2023) & (Units)
- Table 27. Global Modular Vertical-type Automatic Storage System Sales Market Share Geographic Region (2018-2023)
- Table 28. Global Modular Vertical-type Automatic Storage System Revenue by Geographic Region (2018-2023) & (\$ millions)
- Table 29. Global Modular Vertical-type Automatic Storage System Revenue Market Share by Geographic Region (2018-2023)
- Table 30. Global Modular Vertical-type Automatic Storage System Sales by Country/Region (2018-2023) & (Units)
- Table 31. Global Modular Vertical-type Automatic Storage System Sales Market Share by Country/Region (2018-2023)
- Table 32. Global Modular Vertical-type Automatic Storage System Revenue by Country/Region (2018-2023) & (\$ millions)
- Table 33. Global Modular Vertical-type Automatic Storage System Revenue Market Share by Country/Region (2018-2023)
- Table 34. Americas Modular Vertical-type Automatic Storage System Sales by Country (2018-2023) & (Units)
- Table 35. Americas Modular Vertical-type Automatic Storage System Sales Market Share by Country (2018-2023)
- Table 36. Americas Modular Vertical-type Automatic Storage System Revenue by Country (2018-2023) & (\$ Millions)
- Table 37. Americas Modular Vertical-type Automatic Storage System Revenue Market Share by Country (2018-2023)
- Table 38. Americas Modular Vertical-type Automatic Storage System Sales by Type (2018-2023) & (Units)
- Table 39. Americas Modular Vertical-type Automatic Storage System Sales by Application (2018-2023) & (Units)
- Table 40. APAC Modular Vertical-type Automatic Storage System Sales by Region (2018-2023) & (Units)



Table 41. APAC Modular Vertical-type Automatic Storage System Sales Market Share by Region (2018-2023)

Table 42. APAC Modular Vertical-type Automatic Storage System Revenue by Region (2018-2023) & (\$ Millions)

Table 43. APAC Modular Vertical-type Automatic Storage System Revenue Market Share by Region (2018-2023)

Table 44. APAC Modular Vertical-type Automatic Storage System Sales by Type (2018-2023) & (Units)

Table 45. APAC Modular Vertical-type Automatic Storage System Sales by Application (2018-2023) & (Units)

Table 46. Europe Modular Vertical-type Automatic Storage System Sales by Country (2018-2023) & (Units)

Table 47. Europe Modular Vertical-type Automatic Storage System Sales Market Share by Country (2018-2023)

Table 48. Europe Modular Vertical-type Automatic Storage System Revenue by Country (2018-2023) & (\$ Millions)

Table 49. Europe Modular Vertical-type Automatic Storage System Revenue Market Share by Country (2018-2023)

Table 50. Europe Modular Vertical-type Automatic Storage System Sales by Type (2018-2023) & (Units)

Table 51. Europe Modular Vertical-type Automatic Storage System Sales by Application (2018-2023) & (Units)

Table 52. Middle East & Africa Modular Vertical-type Automatic Storage System Sales by Country (2018-2023) & (Units)

Table 53. Middle East & Africa Modular Vertical-type Automatic Storage System Sales Market Share by Country (2018-2023)

Table 54. Middle East & Africa Modular Vertical-type Automatic Storage System Revenue by Country (2018-2023) & (\$ Millions)

Table 55. Middle East & Africa Modular Vertical-type Automatic Storage System Revenue Market Share by Country (2018-2023)

Table 56. Middle East & Africa Modular Vertical-type Automatic Storage System Sales by Type (2018-2023) & (Units)

Table 57. Middle East & Africa Modular Vertical-type Automatic Storage System Sales by Application (2018-2023) & (Units)

Table 58. Key Market Drivers & Growth Opportunities of Modular Vertical-type Automatic Storage System

Table 59. Key Market Challenges & Risks of Modular Vertical-type Automatic Storage System

Table 60. Key Industry Trends of Modular Vertical-type Automatic Storage System



- Table 61. Modular Vertical-type Automatic Storage System Raw Material
- Table 62. Key Suppliers of Raw Materials
- Table 63. Modular Vertical-type Automatic Storage System Distributors List
- Table 64. Modular Vertical-type Automatic Storage System Customer List
- Table 65. Global Modular Vertical-type Automatic Storage System Sales Forecast by Region (2024-2029) & (Units)
- Table 66. Global Modular Vertical-type Automatic Storage System Revenue Forecast by Region (2024-2029) & (\$ millions)
- Table 67. Americas Modular Vertical-type Automatic Storage System Sales Forecast by Country (2024-2029) & (Units)
- Table 68. Americas Modular Vertical-type Automatic Storage System Revenue Forecast by Country (2024-2029) & (\$ millions)
- Table 69. APAC Modular Vertical-type Automatic Storage System Sales Forecast by Region (2024-2029) & (Units)
- Table 70. APAC Modular Vertical-type Automatic Storage System Revenue Forecast by Region (2024-2029) & (\$ millions)
- Table 71. Europe Modular Vertical-type Automatic Storage System Sales Forecast by Country (2024-2029) & (Units)
- Table 72. Europe Modular Vertical-type Automatic Storage System Revenue Forecast by Country (2024-2029) & (\$ millions)
- Table 73. Middle East & Africa Modular Vertical-type Automatic Storage System Sales Forecast by Country (2024-2029) & (Units)
- Table 74. Middle East & Africa Modular Vertical-type Automatic Storage System Revenue Forecast by Country (2024-2029) & (\$ millions)
- Table 75. Global Modular Vertical-type Automatic Storage System Sales Forecast by Type (2024-2029) & (Units)
- Table 76. Global Modular Vertical-type Automatic Storage System Revenue Forecast by Type (2024-2029) & (\$ Millions)
- Table 77. Global Modular Vertical-type Automatic Storage System Sales Forecast by Application (2024-2029) & (Units)
- Table 78. Global Modular Vertical-type Automatic Storage System Revenue Forecast by Application (2024-2029) & (\$ Millions)
- Table 79. Modula Basic Information, Modular Vertical-type Automatic Storage System Manufacturing Base, Sales Area and Its Competitors
- Table 80. Modula Modular Vertical-type Automatic Storage System Product Portfolios and Specifications
- Table 81. Modula Modular Vertical-type Automatic Storage System Sales (Units),
- Revenue (\$ Million), Price (US\$/Unit) and Gross Margin (2018-2023)
- Table 82. Modula Main Business



Table 83. Modula Latest Developments

Table 84. Teymasa Basic Information, Modular Vertical-type Automatic Storage System Manufacturing Base, Sales Area and Its Competitors

Table 85. Teymasa Modular Vertical-type Automatic Storage System Product Portfolios and Specifications

Table 86. Teymasa Modular Vertical-type Automatic Storage System Sales (Units),

Revenue (\$ Million), Price (US\$/Unit) and Gross Margin (2018-2023)

Table 87. Teymasa Main Business

Table 88. Teymasa Latest Developments

Table 89. Kardex Basic Information, Modular Vertical-type Automatic Storage System Manufacturing Base, Sales Area and Its Competitors

Table 90. Kardex Modular Vertical-type Automatic Storage System Product Portfolios and Specifications

Table 91. Kardex Modular Vertical-type Automatic Storage System Sales (Units),

Revenue (\$ Million), Price (US\$/Unit) and Gross Margin (2018-2023)

Table 92. Kardex Main Business

Table 93. Kardex Latest Developments

Table 94. Mecalux Basic Information, Modular Vertical-type Automatic Storage System Manufacturing Base, Sales Area and Its Competitors

Table 95. Mecalux Modular Vertical-type Automatic Storage System Product Portfolios and Specifications

Table 96. Mecalux Modular Vertical-type Automatic Storage System Sales (Units),

Revenue (\$ Million), Price (US\$/Unit) and Gross Margin (2018-2023)

Table 97. Mecalux Main Business

Table 98. Mecalux Latest Developments

Table 99. Matter Basic Information, Modular Vertical-type Automatic Storage System Manufacturing Base, Sales Area and Its Competitors

Table 100. Matter Modular Vertical-type Automatic Storage System Product Portfolios and Specifications

Table 101. Matter Modular Vertical-type Automatic Storage System Sales (Units),

Revenue (\$ Million), Price (US\$/Unit) and Gross Margin (2018-2023)

Table 102. Matter Main Business

Table 103. Matter Latest Developments

Table 104. TRIAX Basic Information, Modular Vertical-type Automatic Storage System Manufacturing Base, Sales Area and Its Competitors

Table 105. TRIAX Modular Vertical-type Automatic Storage System Product Portfolios and Specifications

Table 106. TRIAX Modular Vertical-type Automatic Storage System Sales (Units), Revenue (\$ Million), Price (US\$/Unit) and Gross Margin (2018-2023)



Table 107. TRIAX Main Business

Table 108. TRIAX Latest Developments

Table 109. DF Duro Felguera Basic Information, Modular Vertical-type Automatic

Storage System Manufacturing Base, Sales Area and Its Competitors

Table 110. DF Duro Felguera Modular Vertical-type Automatic Storage System Product Portfolios and Specifications

Table 111. DF Duro Felguera Modular Vertical-type Automatic Storage System Sales

(Units), Revenue (\$ Million), Price (US\$/Unit) and Gross Margin (2018-2023)

Table 112. DF Duro Felguera Main Business

Table 113. DF Duro Felguera Latest Developments

Table 114. Vanderlande Basic Information, Modular Vertical-type Automatic Storage

System Manufacturing Base, Sales Area and Its Competitors

Table 115. Vanderlande Modular Vertical-type Automatic Storage System Product Portfolios and Specifications

Table 116. Vanderlande Modular Vertical-type Automatic Storage System Sales (Units),

Revenue (\$ Million), Price (US\$/Unit) and Gross Margin (2018-2023)

Table 117. Vanderlande Main Business

Table 118. Vanderlande Latest Developments

Table 119. Windmoeller and Hoelscher Basic Information, Modular Vertical-type

Automatic Storage System Manufacturing Base, Sales Area and Its Competitors

Table 120. Windmoeller and Hoelscher Modular Vertical-type Automatic Storage

System Product Portfolios and Specifications

Table 121. Windmoeller and Hoelscher Modular Vertical-type Automatic Storage System Sales (Units), Revenue (\$ Million), Price (US\$/Unit) and Gross Margin

(2018-2023)

Table 122. Windmoeller and Hoelscher Main Business

Table 123. Windmoeller and Hoelscher Latest Developments

Table 124. KASTO Machinery and Systems Basic Information, Modular Vertical-type

Automatic Storage System Manufacturing Base, Sales Area and Its Competitors

Table 125. KASTO Machinery and Systems Modular Vertical-type Automatic Storage

System Product Portfolios and Specifications

Table 126. KASTO Machinery and Systems Modular Vertical-type Automatic Storage

System Sales (Units), Revenue (\$ Million), Price (US\$/Unit) and Gross Margin (2018-2023)

Table 127. KASTO Machinery and Systems Main Business

Table 128. KASTO Machinery and Systems Latest Developments

Table 129. Dematic Basic Information, Modular Vertical-type Automatic Storage System

Manufacturing Base, Sales Area and Its Competitors

Table 130. Dematic Modular Vertical-type Automatic Storage System Product Portfolios



# and Specifications

Table 131. Dematic Modular Vertical-type Automatic Storage System Sales (Units),

Revenue (\$ Million), Price (US\$/Unit) and Gross Margin (2018-2023)

Table 132. Dematic Main Business

Table 133. Dematic Latest Developments

Table 134. Prima industrie Basic Information, Modular Vertical-type Automatic Storage

System Manufacturing Base, Sales Area and Its Competitors

Table 135. Prima industrie Modular Vertical-type Automatic Storage System Product

Portfolios and Specifications

Table 136. Prima industrie Modular Vertical-type Automatic Storage System Sales

(Units), Revenue (\$ Million), Price (US\$/Unit) and Gross Margin (2018-2023)

Table 137. Prima industrie Main Business

Table 138. Prima industrie Latest Developments

Table 139. TRUMPF Basic Information, Modular Vertical-type Automatic Storage

System Manufacturing Base, Sales Area and Its Competitors

Table 140. TRUMPF Modular Vertical-type Automatic Storage System Product

Portfolios and Specifications

Table 141. TRUMPF Modular Vertical-type Automatic Storage System Sales (Units),

Revenue (\$ Million), Price (US\$/Unit) and Gross Margin (2018-2023)

Table 142. TRUMPF Main Business

Table 143. TRUMPF Latest Developments

Table 144. Ridg-U-Rak Basic Information, Modular Vertical-type Automatic Storage

System Manufacturing Base, Sales Area and Its Competitors

Table 145. Ridg-U-Rak Modular Vertical-type Automatic Storage System Product

Portfolios and Specifications

Table 146. Ridg-U-Rak Modular Vertical-type Automatic Storage System Sales (Units),

Revenue (\$ Million), Price (US\$/Unit) and Gross Margin (2018-2023)

Table 147. Ridg-U-Rak Main Business

Table 148. Ridg-U-Rak Latest Developments

Table 149. ICAM srl Basic Information, Modular Vertical-type Automatic Storage System

Manufacturing Base, Sales Area and Its Competitors

Table 150. ICAM srl Modular Vertical-type Automatic Storage System Product Portfolios

and Specifications

Table 151. ICAM srl Modular Vertical-type Automatic Storage System Sales (Units),

Revenue (\$ Million), Price (US\$/Unit) and Gross Margin (2018-2023)

Table 152. ICAM srl Main Business

Table 153. ICAM srl Latest Developments

Table 154. Hanwha Basic Information, Modular Vertical-type Automatic Storage System

Manufacturing Base, Sales Area and Its Competitors



Table 155. Hanwha Modular Vertical-type Automatic Storage System Product Portfolios and Specifications

Table 156. Hanwha Modular Vertical-type Automatic Storage System Sales (Units),

Revenue (\$ Million), Price (US\$/Unit) and Gross Margin (2018-2023)

Table 157. Hanwha Main Business

Table 158. Hanwha Latest Developments

Table 159. Daifuku webb Basic Information, Modular Vertical-type Automatic Storage

System Manufacturing Base, Sales Area and Its Competitors

Table 160. Daifuku webb Modular Vertical-type Automatic Storage System Product Portfolios and Specifications

Table 161. Daifuku webb Modular Vertical-type Automatic Storage System Sales (Units), Revenue (\$ Million), Price (US\$/Unit) and Gross Margin (2018-2023)

Table 162. Daifuku webb Main Business

Table 163. Daifuku webb Latest Developments

Table 164. Sideros Engineering Basic Information, Modular Vertical-type Automatic

Storage System Manufacturing Base, Sales Area and Its Competitors

Table 165. Sideros Engineering Modular Vertical-type Automatic Storage System Product Portfolios and Specifications

Table 166. Sideros Engineering Modular Vertical-type Automatic Storage System Sales (Units), Revenue (\$ Million), Price (US\$/Unit) and Gross Margin (2018-2023)

Table 167. Sideros Engineering Main Business

Table 168. Sideros Engineering Latest Developments

Table 169. Union Logistics Engineering Basic Information, Modular Vertical-type

Automatic Storage System Manufacturing Base, Sales Area and Its Competitors

Table 170. Union Logistics Engineering Modular Vertical-type Automatic Storage System Product Portfolios and Specifications

Table 171. Union Logistics Engineering Modular Vertical-type Automatic Storage System Sales (Units), Revenue (\$ Million), Price (US\$/Unit) and Gross Margin (2018-2023)

Table 172. Union Logistics Engineering Main Business

Table 173. Union Logistics Engineering Latest Developments



# **List Of Figures**

### **LIST OF FIGURES**

- Figure 1. Picture of Modular Vertical-type Automatic Storage System
- Figure 2. Modular Vertical-type Automatic Storage System Report Years Considered
- Figure 3. Research Objectives
- Figure 4. Research Methodology
- Figure 5. Research Process and Data Source
- Figure 6. Global Modular Vertical-type Automatic Storage System Sales Growth Rate 2018-2029 (Units)
- Figure 7. Global Modular Vertical-type Automatic Storage System Revenue Growth Rate 2018-2029 (\$ Millions)
- Figure 8. Modular Vertical-type Automatic Storage System Sales by Region (2018, 2022 & 2029) & (\$ Millions)
- Figure 9. Product Picture of Large Object Storage
- Figure 10. Product Picture of Small Object Storage
- Figure 11. Product Picture of Customized Storage
- Figure 12. Global Modular Vertical-type Automatic Storage System Sales Market Share by Type in 2022
- Figure 13. Global Modular Vertical-type Automatic Storage System Revenue Market Share by Type (2018-2023)
- Figure 14. Modular Vertical-type Automatic Storage System Consumed in Manufacturing
- Figure 15. Global Modular Vertical-type Automatic Storage System Market:

Manufacturing (2018-2023) & (Units)

- Figure 16. Modular Vertical-type Automatic Storage System Consumed in Petrochemical
- Figure 17. Global Modular Vertical-type Automatic Storage System Market:

Petrochemical (2018-2023) & (Units)

- Figure 18. Modular Vertical-type Automatic Storage System Consumed in Electronics
- Figure 19. Global Modular Vertical-type Automatic Storage System Market: Electronics (2018-2023) & (Units)
- Figure 20. Modular Vertical-type Automatic Storage System Consumed in Food and Beverages
- Figure 21. Global Modular Vertical-type Automatic Storage System Market: Food and Beverages (2018-2023) & (Units)
- Figure 22. Modular Vertical-type Automatic Storage System Consumed in Consumer Goods



- Figure 23. Global Modular Vertical-type Automatic Storage System Market: Consumer Goods (2018-2023) & (Units)
- Figure 24. Modular Vertical-type Automatic Storage System Consumed in Others
- Figure 25. Global Modular Vertical-type Automatic Storage System Market: Others (2018-2023) & (Units)
- Figure 26. Global Modular Vertical-type Automatic Storage System Sales Market Share by Application (2022)
- Figure 27. Global Modular Vertical-type Automatic Storage System Revenue Market Share by Application in 2022
- Figure 28. Modular Vertical-type Automatic Storage System Sales Market by Company in 2022 (Units)
- Figure 29. Global Modular Vertical-type Automatic Storage System Sales Market Share by Company in 2022
- Figure 30. Modular Vertical-type Automatic Storage System Revenue Market by Company in 2022 (\$ Million)
- Figure 31. Global Modular Vertical-type Automatic Storage System Revenue Market Share by Company in 2022
- Figure 32. Global Modular Vertical-type Automatic Storage System Sales Market Share by Geographic Region (2018-2023)
- Figure 33. Global Modular Vertical-type Automatic Storage System Revenue Market Share by Geographic Region in 2022
- Figure 34. Americas Modular Vertical-type Automatic Storage System Sales 2018-2023 (Units)
- Figure 35. Americas Modular Vertical-type Automatic Storage System Revenue 2018-2023 (\$ Millions)
- Figure 36. APAC Modular Vertical-type Automatic Storage System Sales 2018-2023 (Units)
- Figure 37. APAC Modular Vertical-type Automatic Storage System Revenue 2018-2023 (\$ Millions)
- Figure 38. Europe Modular Vertical-type Automatic Storage System Sales 2018-2023 (Units)
- Figure 39. Europe Modular Vertical-type Automatic Storage System Revenue 2018-2023 (\$ Millions)
- Figure 40. Middle East & Africa Modular Vertical-type Automatic Storage System Sales 2018-2023 (Units)
- Figure 41. Middle East & Africa Modular Vertical-type Automatic Storage System Revenue 2018-2023 (\$ Millions)
- Figure 42. Americas Modular Vertical-type Automatic Storage System Sales Market Share by Country in 2022



Figure 43. Americas Modular Vertical-type Automatic Storage System Revenue Market Share by Country in 2022

Figure 44. Americas Modular Vertical-type Automatic Storage System Sales Market Share by Type (2018-2023)

Figure 45. Americas Modular Vertical-type Automatic Storage System Sales Market Share by Application (2018-2023)

Figure 46. United States Modular Vertical-type Automatic Storage System Revenue Growth 2018-2023 (\$ Millions)

Figure 47. Canada Modular Vertical-type Automatic Storage System Revenue Growth 2018-2023 (\$ Millions)

Figure 48. Mexico Modular Vertical-type Automatic Storage System Revenue Growth 2018-2023 (\$ Millions)

Figure 49. Brazil Modular Vertical-type Automatic Storage System Revenue Growth 2018-2023 (\$ Millions)

Figure 50. APAC Modular Vertical-type Automatic Storage System Sales Market Share by Region in 2022

Figure 51. APAC Modular Vertical-type Automatic Storage System Revenue Market Share by Regions in 2022

Figure 52. APAC Modular Vertical-type Automatic Storage System Sales Market Share by Type (2018-2023)

Figure 53. APAC Modular Vertical-type Automatic Storage System Sales Market Share by Application (2018-2023)

Figure 54. China Modular Vertical-type Automatic Storage System Revenue Growth 2018-2023 (\$ Millions)

Figure 55. Japan Modular Vertical-type Automatic Storage System Revenue Growth 2018-2023 (\$ Millions)

Figure 56. South Korea Modular Vertical-type Automatic Storage System Revenue Growth 2018-2023 (\$ Millions)

Figure 57. Southeast Asia Modular Vertical-type Automatic Storage System Revenue Growth 2018-2023 (\$ Millions)

Figure 58. India Modular Vertical-type Automatic Storage System Revenue Growth 2018-2023 (\$ Millions)

Figure 59. Australia Modular Vertical-type Automatic Storage System Revenue Growth 2018-2023 (\$ Millions)

Figure 60. China Taiwan Modular Vertical-type Automatic Storage System Revenue Growth 2018-2023 (\$ Millions)

Figure 61. Europe Modular Vertical-type Automatic Storage System Sales Market Share by Country in 2022

Figure 62. Europe Modular Vertical-type Automatic Storage System Revenue Market



Share by Country in 2022

Figure 63. Europe Modular Vertical-type Automatic Storage System Sales Market Share by Type (2018-2023)

Figure 64. Europe Modular Vertical-type Automatic Storage System Sales Market Share by Application (2018-2023)

Figure 65. Germany Modular Vertical-type Automatic Storage System Revenue Growth 2018-2023 (\$ Millions)

Figure 66. France Modular Vertical-type Automatic Storage System Revenue Growth 2018-2023 (\$ Millions)

Figure 67. UK Modular Vertical-type Automatic Storage System Revenue Growth 2018-2023 (\$ Millions)

Figure 68. Italy Modular Vertical-type Automatic Storage System Revenue Growth 2018-2023 (\$ Millions)

Figure 69. Russia Modular Vertical-type Automatic Storage System Revenue Growth 2018-2023 (\$ Millions)

Figure 70. Middle East & Africa Modular Vertical-type Automatic Storage System Sales Market Share by Country in 2022

Figure 71. Middle East & Africa Modular Vertical-type Automatic Storage System Revenue Market Share by Country in 2022

Figure 72. Middle East & Africa Modular Vertical-type Automatic Storage System Sales Market Share by Type (2018-2023)

Figure 73. Middle East & Africa Modular Vertical-type Automatic Storage System Sales Market Share by Application (2018-2023)

Figure 74. Egypt Modular Vertical-type Automatic Storage System Revenue Growth 2018-2023 (\$ Millions)

Figure 75. South Africa Modular Vertical-type Automatic Storage System Revenue Growth 2018-2023 (\$ Millions)

Figure 76. Israel Modular Vertical-type Automatic Storage System Revenue Growth 2018-2023 (\$ Millions)

Figure 77. Turkey Modular Vertical-type Automatic Storage System Revenue Growth 2018-2023 (\$ Millions)

Figure 78. GCC Country Modular Vertical-type Automatic Storage System Revenue Growth 2018-2023 (\$ Millions)

Figure 79. Manufacturing Cost Structure Analysis of Modular Vertical-type Automatic Storage System in 2022

Figure 80. Manufacturing Process Analysis of Modular Vertical-type Automatic Storage System

Figure 81. Industry Chain Structure of Modular Vertical-type Automatic Storage System Figure 82. Channels of Distribution



Figure 83. Global Modular Vertical-type Automatic Storage System Sales Market Forecast by Region (2024-2029)

Figure 84. Global Modular Vertical-type Automatic Storage System Revenue Market Share Forecast by Region (2024-2029)

Figure 85. Global Modular Vertical-type Automatic Storage System Sales Market Share Forecast by Type (2024-2029)

Figure 86. Global Modular Vertical-type Automatic Storage System Revenue Market Share Forecast by Type (2024-2029)

Figure 87. Global Modular Vertical-type Automatic Storage System Sales Market Share Forecast by Application (2024-2029)

Figure 88. Global Modular Vertical-type Automatic Storage System Revenue Market Share Forecast by Application (2024-2029)



# I would like to order

Product name: Global Modular Vertical-type Automatic Storage System Market Growth 2023-2029

Product link: https://marketpublishers.com/r/G30B22A4DBE2EN.html

Price: US\$ 3,660.00 (Single User License / Electronic Delivery)

If you want to order Corporate License or Hard Copy, please, contact our Customer

Service:

info@marketpublishers.com

# **Payment**

To pay by Credit Card (Visa, MasterCard, American Express, PayPal), please, click button on product page <a href="https://marketpublishers.com/r/G30B22A4DBE2EN.html">https://marketpublishers.com/r/G30B22A4DBE2EN.html</a>

To pay by Wire Transfer, please, fill in your contact details in the form below:

First name:	
Last name:	
Email:	
Company:	
Address:	
City:	
Zip code:	
Country:	
Tel:	
Fax:	
Your message:	
	**All fields are required
	Custumer signature

Please, note that by ordering from marketpublishers.com you are agreeing to our Terms & Conditions at <a href="https://marketpublishers.com/docs/terms.html">https://marketpublishers.com/docs/terms.html</a>

To place an order via fax simply print this form, fill in the information below and fax the completed form to +44 20 7900 3970