

Global Modified Propylene Polymer Market Growth 2024-2030

https://marketpublishers.com/r/G6A075B0C867EN.html

Date: June 2024

Pages: 112

Price: US\$ 3,660.00 (Single User License)

ID: G6A075B0C867EN

Abstracts

The report requires updating with new data and is sent in 48 hours after order is placed.

According to our LPI (LP Information) latest study, the global Modified Propylene Polymer market size was valued at US\$ million in 2023. With growing demand in downstream market, the Modified Propylene Polymer is forecast to a readjusted size of US\$ million by 2030 with a CAGR of % during review period.

The research report highlights the growth potential of the global Modified Propylene Polymer market. Modified Propylene Polymer are expected to show stable growth in the future market. However, product differentiation, reducing costs, and supply chain optimization remain crucial for the widespread adoption of Modified Propylene Polymer. Market players need to invest in research and development, forge strategic partnerships, and align their offerings with evolving consumer preferences to capitalize on the immense opportunities presented by the Modified Propylene Polymer market.

Key Features:

The report on Modified Propylene Polymer market reflects various aspects and provide valuable insights into the industry.

Market Size and Growth: The research report provide an overview of the current size and growth of the Modified Propylene Polymer market. It may include historical data, market segmentation by Type (e.g., Physical Modification, Chemical Modification), and regional breakdowns.

Market Drivers and Challenges: The report can identify and analyse the factors driving



the growth of the Modified Propylene Polymer market, such as government regulations, environmental concerns, technological advancements, and changing consumer preferences. It can also highlight the challenges faced by the industry, including infrastructure limitations, range anxiety, and high upfront costs.

Competitive Landscape: The research report provides analysis of the competitive landscape within the Modified Propylene Polymer market. It includes profiles of key players, their market share, strategies, and product offerings. The report can also highlight emerging players and their potential impact on the market.

Technological Developments: The research report can delve into the latest technological developments in the Modified Propylene Polymer industry. This include advancements in Modified Propylene Polymer technology, Modified Propylene Polymer new entrants, Modified Propylene Polymer new investment, and other innovations that are shaping the future of Modified Propylene Polymer.

Downstream Procumbent Preference: The report can shed light on customer procumbent behaviour and adoption trends in the Modified Propylene Polymer market. It includes factors influencing customer 'purchasing decisions, preferences for Modified Propylene Polymer product.

Government Policies and Incentives: The research report analyse the impact of government policies and incentives on the Modified Propylene Polymer market. This may include an assessment of regulatory frameworks, subsidies, tax incentives, and other measures aimed at promoting Modified Propylene Polymer market. The report also evaluates the effectiveness of these policies in driving market growth.

Environmental Impact and Sustainability: The research report assess the environmental impact and sustainability aspects of the Modified Propylene Polymer market.

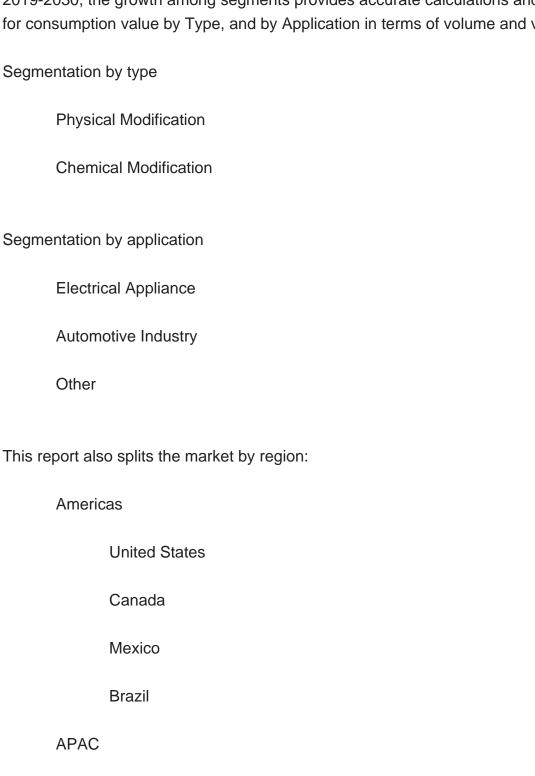
Market Forecasts and Future Outlook: Based on the analysis conducted, the research report provide market forecasts and outlook for the Modified Propylene Polymer industry. This includes projections of market size, growth rates, regional trends, and predictions on technological advancements and policy developments.

Recommendations and Opportunities: The report conclude with recommendations for industry stakeholders, policymakers, and investors. It highlights potential opportunities for market players to capitalize on emerging trends, overcome challenges, and contribute to the growth and development of the Modified Propylene Polymer market.



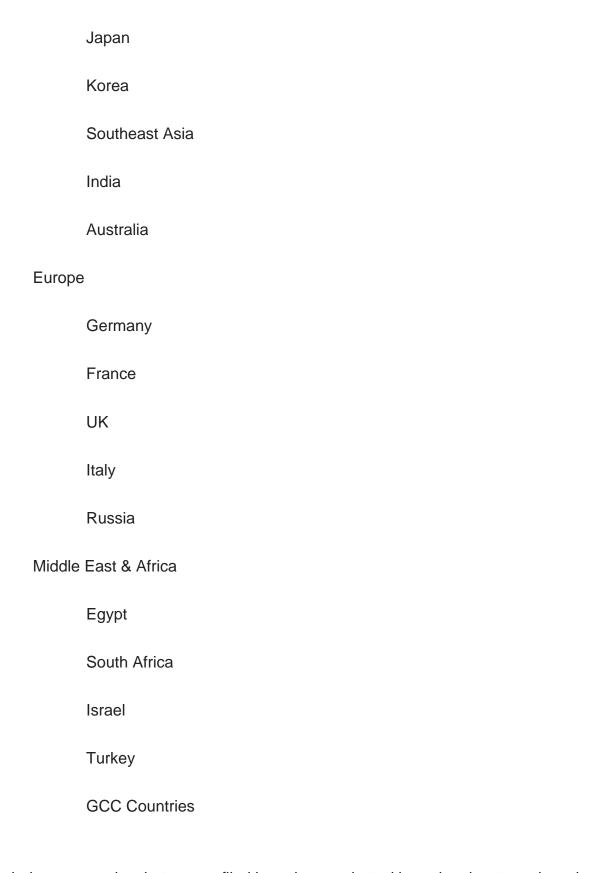
Market Segmentation:

Modified Propylene Polymer market is split by Type and by Application. For the period 2019-2030, the growth among segments provides accurate calculations and forecasts for consumption value by Type, and by Application in terms of volume and value.



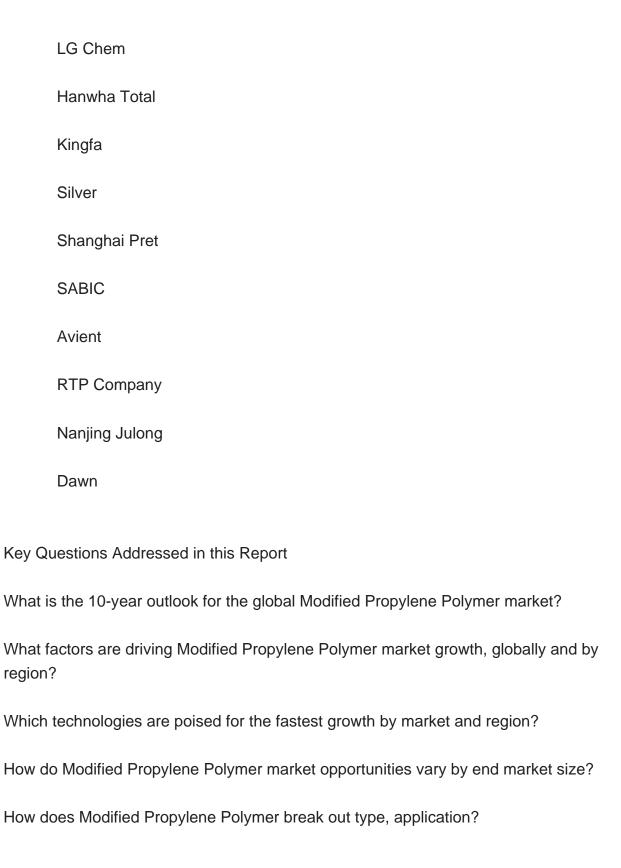
China





The below companies that are profiled have been selected based on inputs gathered from primary experts and analyzing the company's coverage, product portfolio, its market penetration.







Contents

1 SCOPE OF THE REPORT

- 1.1 Market Introduction
- 1.2 Years Considered
- 1.3 Research Objectives
- 1.4 Market Research Methodology
- 1.5 Research Process and Data Source
- 1.6 Economic Indicators
- 1.7 Currency Considered
- 1.8 Market Estimation Caveats

2 EXECUTIVE SUMMARY

- 2.1 World Market Overview
 - 2.1.1 Global Modified Propylene Polymer Annual Sales 2019-2030
- 2.1.2 World Current & Future Analysis for Modified Propylene Polymer by Geographic Region, 2019, 2023 & 2030
- 2.1.3 World Current & Future Analysis for Modified Propylene Polymer by Country/Region, 2019, 2023 & 2030
- 2.2 Modified Propylene Polymer Segment by Type
 - 2.2.1 Physical Modification
 - 2.2.2 Chemical Modification
- 2.3 Modified Propylene Polymer Sales by Type
 - 2.3.1 Global Modified Propylene Polymer Sales Market Share by Type (2019-2024)
- 2.3.2 Global Modified Propylene Polymer Revenue and Market Share by Type (2019-2024)
 - 2.3.3 Global Modified Propylene Polymer Sale Price by Type (2019-2024)
- 2.4 Modified Propylene Polymer Segment by Application
 - 2.4.1 Electrical Appliance
 - 2.4.2 Automotive Industry
 - 2.4.3 Other
- 2.5 Modified Propylene Polymer Sales by Application
- 2.5.1 Global Modified Propylene Polymer Sale Market Share by Application (2019-2024)
- 2.5.2 Global Modified Propylene Polymer Revenue and Market Share by Application (2019-2024)
- 2.5.3 Global Modified Propylene Polymer Sale Price by Application (2019-2024)



3 GLOBAL MODIFIED PROPYLENE POLYMER BY COMPANY

- 3.1 Global Modified Propylene Polymer Breakdown Data by Company
 - 3.1.1 Global Modified Propylene Polymer Annual Sales by Company (2019-2024)
- 3.1.2 Global Modified Propylene Polymer Sales Market Share by Company (2019-2024)
- 3.2 Global Modified Propylene Polymer Annual Revenue by Company (2019-2024)
 - 3.2.1 Global Modified Propylene Polymer Revenue by Company (2019-2024)
- 3.2.2 Global Modified Propylene Polymer Revenue Market Share by Company (2019-2024)
- 3.3 Global Modified Propylene Polymer Sale Price by Company
- 3.4 Key Manufacturers Modified Propylene Polymer Producing Area Distribution, Sales Area, Product Type
 - 3.4.1 Key Manufacturers Modified Propylene Polymer Product Location Distribution
 - 3.4.2 Players Modified Propylene Polymer Products Offered
- 3.5 Market Concentration Rate Analysis
 - 3.5.1 Competition Landscape Analysis
 - 3.5.2 Concentration Ratio (CR3, CR5 and CR10) & (2019-2024)
- 3.6 New Products and Potential Entrants
- 3.7 Mergers & Acquisitions, Expansion

4 WORLD HISTORIC REVIEW FOR MODIFIED PROPYLENE POLYMER BY GEOGRAPHIC REGION

- 4.1 World Historic Modified Propylene Polymer Market Size by Geographic Region (2019-2024)
- 4.1.1 Global Modified Propylene Polymer Annual Sales by Geographic Region (2019-2024)
- 4.1.2 Global Modified Propylene Polymer Annual Revenue by Geographic Region (2019-2024)
- 4.2 World Historic Modified Propylene Polymer Market Size by Country/Region (2019-2024)
- 4.2.1 Global Modified Propylene Polymer Annual Sales by Country/Region (2019-2024)
- 4.2.2 Global Modified Propylene Polymer Annual Revenue by Country/Region (2019-2024)
- 4.3 Americas Modified Propylene Polymer Sales Growth
- 4.4 APAC Modified Propylene Polymer Sales Growth



- 4.5 Europe Modified Propylene Polymer Sales Growth
- 4.6 Middle East & Africa Modified Propylene Polymer Sales Growth

5 AMERICAS

- 5.1 Americas Modified Propylene Polymer Sales by Country
 - 5.1.1 Americas Modified Propylene Polymer Sales by Country (2019-2024)
- 5.1.2 Americas Modified Propylene Polymer Revenue by Country (2019-2024)
- 5.2 Americas Modified Propylene Polymer Sales by Type
- 5.3 Americas Modified Propylene Polymer Sales by Application
- 5.4 United States
- 5.5 Canada
- 5.6 Mexico
- 5.7 Brazil

6 APAC

- 6.1 APAC Modified Propylene Polymer Sales by Region
 - 6.1.1 APAC Modified Propylene Polymer Sales by Region (2019-2024)
 - 6.1.2 APAC Modified Propylene Polymer Revenue by Region (2019-2024)
- 6.2 APAC Modified Propylene Polymer Sales by Type
- 6.3 APAC Modified Propylene Polymer Sales by Application
- 6.4 China
- 6.5 Japan
- 6.6 South Korea
- 6.7 Southeast Asia
- 6.8 India
- 6.9 Australia
- 6.10 China Taiwan

7 EUROPE

- 7.1 Europe Modified Propylene Polymer by Country
- 7.1.1 Europe Modified Propylene Polymer Sales by Country (2019-2024)
- 7.1.2 Europe Modified Propylene Polymer Revenue by Country (2019-2024)
- 7.2 Europe Modified Propylene Polymer Sales by Type
- 7.3 Europe Modified Propylene Polymer Sales by Application
- 7.4 Germany
- 7.5 France



- 7.6 UK
- 7.7 Italy
- 7.8 Russia

8 MIDDLE EAST & AFRICA

- 8.1 Middle East & Africa Modified Propylene Polymer by Country
 - 8.1.1 Middle East & Africa Modified Propylene Polymer Sales by Country (2019-2024)
- 8.1.2 Middle East & Africa Modified Propylene Polymer Revenue by Country (2019-2024)
- 8.2 Middle East & Africa Modified Propylene Polymer Sales by Type
- 8.3 Middle East & Africa Modified Propylene Polymer Sales by Application
- 8.4 Egypt
- 8.5 South Africa
- 8.6 Israel
- 8.7 Turkey
- 8.8 GCC Countries

9 MARKET DRIVERS, CHALLENGES AND TRENDS

- 9.1 Market Drivers & Growth Opportunities
- 9.2 Market Challenges & Risks
- 9.3 Industry Trends

10 MANUFACTURING COST STRUCTURE ANALYSIS

- 10.1 Raw Material and Suppliers
- 10.2 Manufacturing Cost Structure Analysis of Modified Propylene Polymer
- 10.3 Manufacturing Process Analysis of Modified Propylene Polymer
- 10.4 Industry Chain Structure of Modified Propylene Polymer

11 MARKETING, DISTRIBUTORS AND CUSTOMER

- 11.1 Sales Channel
 - 11.1.1 Direct Channels
 - 11.1.2 Indirect Channels
- 11.2 Modified Propylene Polymer Distributors
- 11.3 Modified Propylene Polymer Customer



12 WORLD FORECAST REVIEW FOR MODIFIED PROPYLENE POLYMER BY GEOGRAPHIC REGION

- 12.1 Global Modified Propylene Polymer Market Size Forecast by Region
 - 12.1.1 Global Modified Propylene Polymer Forecast by Region (2025-2030)
- 12.1.2 Global Modified Propylene Polymer Annual Revenue Forecast by Region (2025-2030)
- 12.2 Americas Forecast by Country
- 12.3 APAC Forecast by Region
- 12.4 Europe Forecast by Country
- 12.5 Middle East & Africa Forecast by Country
- 12.6 Global Modified Propylene Polymer Forecast by Type
- 12.7 Global Modified Propylene Polymer Forecast by Application

13 KEY PLAYERS ANALYSIS

- 13.1 LG Chem
 - 13.1.1 LG Chem Company Information
 - 13.1.2 LG Chem Modified Propylene Polymer Product Portfolios and Specifications
- 13.1.3 LG Chem Modified Propylene Polymer Sales, Revenue, Price and Gross Margin (2019-2024)
 - 13.1.4 LG Chem Main Business Overview
 - 13.1.5 LG Chem Latest Developments
- 13.2 Hanwha Total
 - 13.2.1 Hanwha Total Company Information
- 13.2.2 Hanwha Total Modified Propylene Polymer Product Portfolios and Specifications
- 13.2.3 Hanwha Total Modified Propylene Polymer Sales, Revenue, Price and Gross Margin (2019-2024)
 - 13.2.4 Hanwha Total Main Business Overview
 - 13.2.5 Hanwha Total Latest Developments
- 13.3 Kingfa
 - 13.3.1 Kingfa Company Information
 - 13.3.2 Kingfa Modified Propylene Polymer Product Portfolios and Specifications
- 13.3.3 Kingfa Modified Propylene Polymer Sales, Revenue, Price and Gross Margin (2019-2024)
 - 13.3.4 Kingfa Main Business Overview
 - 13.3.5 Kingfa Latest Developments
- 13.4 Silver



- 13.4.1 Silver Company Information
- 13.4.2 Silver Modified Propylene Polymer Product Portfolios and Specifications
- 13.4.3 Silver Modified Propylene Polymer Sales, Revenue, Price and Gross Margin (2019-2024)
 - 13.4.4 Silver Main Business Overview
 - 13.4.5 Silver Latest Developments
- 13.5 Shanghai Pret
 - 13.5.1 Shanghai Pret Company Information
- 13.5.2 Shanghai Pret Modified Propylene Polymer Product Portfolios and Specifications
- 13.5.3 Shanghai Pret Modified Propylene Polymer Sales, Revenue, Price and Gross Margin (2019-2024)
 - 13.5.4 Shanghai Pret Main Business Overview
 - 13.5.5 Shanghai Pret Latest Developments
- **13.6 SABIC**
 - 13.6.1 SABIC Company Information
 - 13.6.2 SABIC Modified Propylene Polymer Product Portfolios and Specifications
- 13.6.3 SABIC Modified Propylene Polymer Sales, Revenue, Price and Gross Margin (2019-2024)
 - 13.6.4 SABIC Main Business Overview
 - 13.6.5 SABIC Latest Developments
- 13.7 Avient
 - 13.7.1 Avient Company Information
 - 13.7.2 Avient Modified Propylene Polymer Product Portfolios and Specifications
- 13.7.3 Avient Modified Propylene Polymer Sales, Revenue, Price and Gross Margin (2019-2024)
 - 13.7.4 Avient Main Business Overview
 - 13.7.5 Avient Latest Developments
- 13.8 RTP Company
 - 13.8.1 RTP Company Company Information
- 13.8.2 RTP Company Modified Propylene Polymer Product Portfolios and Specifications
- 13.8.3 RTP Company Modified Propylene Polymer Sales, Revenue, Price and Gross Margin (2019-2024)
 - 13.8.4 RTP Company Main Business Overview
 - 13.8.5 RTP Company Latest Developments
- 13.9 Nanjing Julong
- 13.9.1 Nanjing Julong Company Information
- 13.9.2 Nanjing Julong Modified Propylene Polymer Product Portfolios and



Specifications

- 13.9.3 Nanjing Julong Modified Propylene Polymer Sales, Revenue, Price and Gross Margin (2019-2024)
 - 13.9.4 Nanjing Julong Main Business Overview
 - 13.9.5 Nanjing Julong Latest Developments
- 13.10 Dawn
 - 13.10.1 Dawn Company Information
 - 13.10.2 Dawn Modified Propylene Polymer Product Portfolios and Specifications
- 13.10.3 Dawn Modified Propylene Polymer Sales, Revenue, Price and Gross Margin (2019-2024)
 - 13.10.4 Dawn Main Business Overview
 - 13.10.5 Dawn Latest Developments

14 RESEARCH FINDINGS AND CONCLUSION



List Of Tables

LIST OF TABLES

- Table 1. Modified Propylene Polymer Annual Sales CAGR by Geographic Region (2019, 2023 & 2030) & (\$ millions)
- Table 2. Modified Propylene Polymer Annual Sales CAGR by Country/Region (2019, 2023 & 2030) & (\$ millions)
- Table 3. Major Players of Physical Modification
- Table 4. Major Players of Chemical Modification
- Table 5. Global Modified Propylene Polymer Sales by Type (2019-2024) & (Tons)
- Table 6. Global Modified Propylene Polymer Sales Market Share by Type (2019-2024)
- Table 7. Global Modified Propylene Polymer Revenue by Type (2019-2024) & (\$ million)
- Table 8. Global Modified Propylene Polymer Revenue Market Share by Type (2019-2024)
- Table 9. Global Modified Propylene Polymer Sale Price by Type (2019-2024) & (US\$/Ton)
- Table 10. Global Modified Propylene Polymer Sales by Application (2019-2024) & (Tons)
- Table 11. Global Modified Propylene Polymer Sales Market Share by Application (2019-2024)
- Table 12. Global Modified Propylene Polymer Revenue by Application (2019-2024)
- Table 13. Global Modified Propylene Polymer Revenue Market Share by Application (2019-2024)
- Table 14. Global Modified Propylene Polymer Sale Price by Application (2019-2024) & (US\$/Ton)
- Table 15. Global Modified Propylene Polymer Sales by Company (2019-2024) & (Tons)
- Table 16. Global Modified Propylene Polymer Sales Market Share by Company (2019-2024)
- Table 17. Global Modified Propylene Polymer Revenue by Company (2019-2024) (\$ Millions)
- Table 18. Global Modified Propylene Polymer Revenue Market Share by Company (2019-2024)
- Table 19. Global Modified Propylene Polymer Sale Price by Company (2019-2024) & (US\$/Ton)
- Table 20. Key Manufacturers Modified Propylene Polymer Producing Area Distribution and Sales Area
- Table 21. Players Modified Propylene Polymer Products Offered
- Table 22. Modified Propylene Polymer Concentration Ratio (CR3, CR5 and CR10) &



(2019-2024)

Table 23. New Products and Potential Entrants

Table 24. Mergers & Acquisitions, Expansion

Table 25. Global Modified Propylene Polymer Sales by Geographic Region (2019-2024) & (Tons)

Table 26. Global Modified Propylene Polymer Sales Market Share Geographic Region (2019-2024)

Table 27. Global Modified Propylene Polymer Revenue by Geographic Region (2019-2024) & (\$ millions)

Table 28. Global Modified Propylene Polymer Revenue Market Share by Geographic Region (2019-2024)

Table 29. Global Modified Propylene Polymer Sales by Country/Region (2019-2024) & (Tons)

Table 30. Global Modified Propylene Polymer Sales Market Share by Country/Region (2019-2024)

Table 31. Global Modified Propylene Polymer Revenue by Country/Region (2019-2024) & (\$ millions)

Table 32. Global Modified Propylene Polymer Revenue Market Share by Country/Region (2019-2024)

Table 33. Americas Modified Propylene Polymer Sales by Country (2019-2024) & (Tons)

Table 34. Americas Modified Propylene Polymer Sales Market Share by Country (2019-2024)

Table 35. Americas Modified Propylene Polymer Revenue by Country (2019-2024) & (\$ Millions)

Table 36. Americas Modified Propylene Polymer Revenue Market Share by Country (2019-2024)

Table 37. Americas Modified Propylene Polymer Sales by Type (2019-2024) & (Tons)

Table 38. Americas Modified Propylene Polymer Sales by Application (2019-2024) & (Tons)

Table 39. APAC Modified Propylene Polymer Sales by Region (2019-2024) & (Tons)

Table 40. APAC Modified Propylene Polymer Sales Market Share by Region (2019-2024)

Table 41. APAC Modified Propylene Polymer Revenue by Region (2019-2024) & (\$ Millions)

Table 42. APAC Modified Propylene Polymer Revenue Market Share by Region (2019-2024)

Table 43. APAC Modified Propylene Polymer Sales by Type (2019-2024) & (Tons)

Table 44. APAC Modified Propylene Polymer Sales by Application (2019-2024) &



(Tons)

Table 45. Europe Modified Propylene Polymer Sales by Country (2019-2024) & (Tons)

Table 46. Europe Modified Propylene Polymer Sales Market Share by Country (2019-2024)

Table 47. Europe Modified Propylene Polymer Revenue by Country (2019-2024) & (\$ Millions)

Table 48. Europe Modified Propylene Polymer Revenue Market Share by Country (2019-2024)

Table 49. Europe Modified Propylene Polymer Sales by Type (2019-2024) & (Tons)

Table 50. Europe Modified Propylene Polymer Sales by Application (2019-2024) & (Tons)

Table 51. Middle East & Africa Modified Propylene Polymer Sales by Country (2019-2024) & (Tons)

Table 52. Middle East & Africa Modified Propylene Polymer Sales Market Share by Country (2019-2024)

Table 53. Middle East & Africa Modified Propylene Polymer Revenue by Country (2019-2024) & (\$ Millions)

Table 54. Middle East & Africa Modified Propylene Polymer Revenue Market Share by Country (2019-2024)

Table 55. Middle East & Africa Modified Propylene Polymer Sales by Type (2019-2024) & (Tons)

Table 56. Middle East & Africa Modified Propylene Polymer Sales by Application (2019-2024) & (Tons)

Table 57. Key Market Drivers & Growth Opportunities of Modified Propylene Polymer

Table 58. Key Market Challenges & Risks of Modified Propylene Polymer

Table 59. Key Industry Trends of Modified Propylene Polymer

Table 60. Modified Propylene Polymer Raw Material

Table 61. Key Suppliers of Raw Materials

Table 62. Modified Propylene Polymer Distributors List

Table 63. Modified Propylene Polymer Customer List

Table 64. Global Modified Propylene Polymer Sales Forecast by Region (2025-2030) & (Tons)

Table 65. Global Modified Propylene Polymer Revenue Forecast by Region (2025-2030) & (\$ millions)

Table 66. Americas Modified Propylene Polymer Sales Forecast by Country (2025-2030) & (Tons)

Table 67. Americas Modified Propylene Polymer Revenue Forecast by Country (2025-2030) & (\$ millions)

Table 68. APAC Modified Propylene Polymer Sales Forecast by Region (2025-2030) &



(Tons)

Table 69. APAC Modified Propylene Polymer Revenue Forecast by Region (2025-2030) & (\$ millions)

Table 70. Europe Modified Propylene Polymer Sales Forecast by Country (2025-2030) & (Tons)

Table 71. Europe Modified Propylene Polymer Revenue Forecast by Country (2025-2030) & (\$ millions)

Table 72. Middle East & Africa Modified Propylene Polymer Sales Forecast by Country (2025-2030) & (Tons)

Table 73. Middle East & Africa Modified Propylene Polymer Revenue Forecast by Country (2025-2030) & (\$ millions)

Table 74. Global Modified Propylene Polymer Sales Forecast by Type (2025-2030) & (Tons)

Table 75. Global Modified Propylene Polymer Revenue Forecast by Type (2025-2030) & (\$ Millions)

Table 76. Global Modified Propylene Polymer Sales Forecast by Application (2025-2030) & (Tons)

Table 77. Global Modified Propylene Polymer Revenue Forecast by Application (2025-2030) & (\$ Millions)

Table 78. LG Chem Basic Information, Modified Propylene Polymer Manufacturing Base, Sales Area and Its Competitors

Table 79. LG Chem Modified Propylene Polymer Product Portfolios and Specifications

Table 80. LG Chem Modified Propylene Polymer Sales (Tons), Revenue (\$ Million),

Price (US\$/Ton) and Gross Margin (2019-2024)

Table 81. LG Chem Main Business

Table 82. LG Chem Latest Developments

Table 83. Hanwha Total Basic Information, Modified Propylene Polymer Manufacturing Base, Sales Area and Its Competitors

Table 84. Hanwha Total Modified Propylene Polymer Product Portfolios and Specifications

Table 85. Hanwha Total Modified Propylene Polymer Sales (Tons), Revenue (\$ Million), Price (US\$/Ton) and Gross Margin (2019-2024)

Table 86. Hanwha Total Main Business

Table 87. Hanwha Total Latest Developments

Table 88. Kingfa Basic Information, Modified Propylene Polymer Manufacturing Base, Sales Area and Its Competitors

Table 89. Kingfa Modified Propylene Polymer Product Portfolios and Specifications

Table 90. Kingfa Modified Propylene Polymer Sales (Tons), Revenue (\$ Million), Price (US\$/Ton) and Gross Margin (2019-2024)



Table 91. Kingfa Main Business

Table 92. Kingfa Latest Developments

Table 93. Silver Basic Information, Modified Propylene Polymer Manufacturing Base,

Sales Area and Its Competitors

Table 94. Silver Modified Propylene Polymer Product Portfolios and Specifications

Table 95. Silver Modified Propylene Polymer Sales (Tons), Revenue (\$ Million), Price

(US\$/Ton) and Gross Margin (2019-2024)

Table 96. Silver Main Business

Table 97. Silver Latest Developments

Table 98. Shanghai Pret Basic Information, Modified Propylene Polymer Manufacturing

Base, Sales Area and Its Competitors

Table 99. Shanghai Pret Modified Propylene Polymer Product Portfolios and

Specifications

Table 100. Shanghai Pret Modified Propylene Polymer Sales (Tons), Revenue (\$

Million), Price (US\$/Ton) and Gross Margin (2019-2024)

Table 101. Shanghai Pret Main Business

Table 102. Shanghai Pret Latest Developments

Table 103. SABIC Basic Information, Modified Propylene Polymer Manufacturing Base,

Sales Area and Its Competitors

Table 104. SABIC Modified Propylene Polymer Product Portfolios and Specifications

Table 105. SABIC Modified Propylene Polymer Sales (Tons), Revenue (\$ Million), Price

(US\$/Ton) and Gross Margin (2019-2024)

Table 106. SABIC Main Business

Table 107. SABIC Latest Developments

Table 108. Avient Basic Information, Modified Propylene Polymer Manufacturing Base,

Sales Area and Its Competitors

Table 109. Avient Modified Propylene Polymer Product Portfolios and Specifications

Table 110. Avient Modified Propylene Polymer Sales (Tons), Revenue (\$ Million), Price

(US\$/Ton) and Gross Margin (2019-2024)

Table 111. Avient Main Business

Table 112. Avient Latest Developments

Table 113. RTP Company Basic Information, Modified Propylene Polymer

Manufacturing Base, Sales Area and Its Competitors

Table 114. RTP Company Modified Propylene Polymer Product Portfolios and

Specifications

Table 115. RTP Company Modified Propylene Polymer Sales (Tons), Revenue (\$

Million), Price (US\$/Ton) and Gross Margin (2019-2024)

Table 116. RTP Company Main Business

Table 117. RTP Company Latest Developments



Table 118. Nanjing Julong Basic Information, Modified Propylene Polymer Manufacturing Base, Sales Area and Its Competitors

Table 119. Nanjing Julong Modified Propylene Polymer Product Portfolios and Specifications

Table 120. Nanjing Julong Modified Propylene Polymer Sales (Tons), Revenue (\$ Million), Price (US\$/Ton) and Gross Margin (2019-2024)

Table 121. Nanjing Julong Main Business

Table 122. Nanjing Julong Latest Developments

Table 123. Dawn Basic Information, Modified Propylene Polymer Manufacturing Base, Sales Area and Its Competitors

Table 124. Dawn Modified Propylene Polymer Product Portfolios and Specifications

Table 125. Dawn Modified Propylene Polymer Sales (Tons), Revenue (\$ Million), Price (US\$/Ton) and Gross Margin (2019-2024)

Table 126. Dawn Main Business

Table 127. Dawn Latest Developments



List Of Figures

LIST OF FIGURES

- Figure 1. Picture of Modified Propylene Polymer
- Figure 2. Modified Propylene Polymer Report Years Considered
- Figure 3. Research Objectives
- Figure 4. Research Methodology
- Figure 5. Research Process and Data Source
- Figure 6. Global Modified Propylene Polymer Sales Growth Rate 2019-2030 (Tons)
- Figure 7. Global Modified Propylene Polymer Revenue Growth Rate 2019-2030 (\$ Millions)
- Figure 8. Modified Propylene Polymer Sales by Region (2019, 2023 & 2030) & (\$ Millions)
- Figure 9. Product Picture of Physical Modification
- Figure 10. Product Picture of Chemical Modification
- Figure 11. Global Modified Propylene Polymer Sales Market Share by Type in 2023
- Figure 12. Global Modified Propylene Polymer Revenue Market Share by Type (2019-2024)
- Figure 13. Modified Propylene Polymer Consumed in Electrical Appliance
- Figure 14. Global Modified Propylene Polymer Market: Electrical Appliance (2019-2024) & (Tons)
- Figure 15. Modified Propylene Polymer Consumed in Automotive Industry
- Figure 16. Global Modified Propylene Polymer Market: Automotive Industry (2019-2024) & (Tons)
- Figure 17. Modified Propylene Polymer Consumed in Other
- Figure 18. Global Modified Propylene Polymer Market: Other (2019-2024) & (Tons)
- Figure 19. Global Modified Propylene Polymer Sales Market Share by Application (2023)
- Figure 20. Global Modified Propylene Polymer Revenue Market Share by Application in 2023
- Figure 21. Modified Propylene Polymer Sales Market by Company in 2023 (Tons)
- Figure 22. Global Modified Propylene Polymer Sales Market Share by Company in 2023
- Figure 23. Modified Propylene Polymer Revenue Market by Company in 2023 (\$ Million)
- Figure 24. Global Modified Propylene Polymer Revenue Market Share by Company in 2023
- Figure 25. Global Modified Propylene Polymer Sales Market Share by Geographic Region (2019-2024)
- Figure 26. Global Modified Propylene Polymer Revenue Market Share by Geographic



- Region in 2023
- Figure 27. Americas Modified Propylene Polymer Sales 2019-2024 (Tons)
- Figure 28. Americas Modified Propylene Polymer Revenue 2019-2024 (\$ Millions)
- Figure 29. APAC Modified Propylene Polymer Sales 2019-2024 (Tons)
- Figure 30. APAC Modified Propylene Polymer Revenue 2019-2024 (\$ Millions)
- Figure 31. Europe Modified Propylene Polymer Sales 2019-2024 (Tons)
- Figure 32. Europe Modified Propylene Polymer Revenue 2019-2024 (\$ Millions)
- Figure 33. Middle East & Africa Modified Propylene Polymer Sales 2019-2024 (Tons)
- Figure 34. Middle East & Africa Modified Propylene Polymer Revenue 2019-2024 (\$ Millions)
- Figure 35. Americas Modified Propylene Polymer Sales Market Share by Country in 2023
- Figure 36. Americas Modified Propylene Polymer Revenue Market Share by Country in 2023
- Figure 37. Americas Modified Propylene Polymer Sales Market Share by Type (2019-2024)
- Figure 38. Americas Modified Propylene Polymer Sales Market Share by Application (2019-2024)
- Figure 39. United States Modified Propylene Polymer Revenue Growth 2019-2024 (\$ Millions)
- Figure 40. Canada Modified Propylene Polymer Revenue Growth 2019-2024 (\$ Millions)
- Figure 41. Mexico Modified Propylene Polymer Revenue Growth 2019-2024 (\$ Millions)
- Figure 42. Brazil Modified Propylene Polymer Revenue Growth 2019-2024 (\$ Millions)
- Figure 43. APAC Modified Propylene Polymer Sales Market Share by Region in 2023
- Figure 44. APAC Modified Propylene Polymer Revenue Market Share by Regions in 2023
- Figure 45. APAC Modified Propylene Polymer Sales Market Share by Type (2019-2024)
- Figure 46. APAC Modified Propylene Polymer Sales Market Share by Application (2019-2024)
- Figure 47. China Modified Propylene Polymer Revenue Growth 2019-2024 (\$ Millions)
- Figure 48. Japan Modified Propylene Polymer Revenue Growth 2019-2024 (\$ Millions)
- Figure 49. South Korea Modified Propylene Polymer Revenue Growth 2019-2024 (\$ Millions)
- Figure 50. Southeast Asia Modified Propylene Polymer Revenue Growth 2019-2024 (\$ Millions)
- Figure 51. India Modified Propylene Polymer Revenue Growth 2019-2024 (\$ Millions)
- Figure 52. Australia Modified Propylene Polymer Revenue Growth 2019-2024 (\$ Millions)



- Figure 53. China Taiwan Modified Propylene Polymer Revenue Growth 2019-2024 (\$ Millions)
- Figure 54. Europe Modified Propylene Polymer Sales Market Share by Country in 2023
- Figure 55. Europe Modified Propylene Polymer Revenue Market Share by Country in 2023
- Figure 56. Europe Modified Propylene Polymer Sales Market Share by Type (2019-2024)
- Figure 57. Europe Modified Propylene Polymer Sales Market Share by Application (2019-2024)
- Figure 58. Germany Modified Propylene Polymer Revenue Growth 2019-2024 (\$ Millions)
- Figure 59. France Modified Propylene Polymer Revenue Growth 2019-2024 (\$ Millions)
- Figure 60. UK Modified Propylene Polymer Revenue Growth 2019-2024 (\$ Millions)
- Figure 61. Italy Modified Propylene Polymer Revenue Growth 2019-2024 (\$ Millions)
- Figure 62. Russia Modified Propylene Polymer Revenue Growth 2019-2024 (\$ Millions)
- Figure 63. Middle East & Africa Modified Propylene Polymer Sales Market Share by Country in 2023
- Figure 64. Middle East & Africa Modified Propylene Polymer Revenue Market Share by Country in 2023
- Figure 65. Middle East & Africa Modified Propylene Polymer Sales Market Share by Type (2019-2024)
- Figure 66. Middle East & Africa Modified Propylene Polymer Sales Market Share by Application (2019-2024)
- Figure 67. Egypt Modified Propylene Polymer Revenue Growth 2019-2024 (\$ Millions)
- Figure 68. South Africa Modified Propylene Polymer Revenue Growth 2019-2024 (\$ Millions)
- Figure 69. Israel Modified Propylene Polymer Revenue Growth 2019-2024 (\$ Millions)
- Figure 70. Turkey Modified Propylene Polymer Revenue Growth 2019-2024 (\$ Millions)
- Figure 71. GCC Country Modified Propylene Polymer Revenue Growth 2019-2024 (\$ Millions)
- Figure 72. Manufacturing Cost Structure Analysis of Modified Propylene Polymer in 2023
- Figure 73. Manufacturing Process Analysis of Modified Propylene Polymer
- Figure 74. Industry Chain Structure of Modified Propylene Polymer
- Figure 75. Channels of Distribution
- Figure 76. Global Modified Propylene Polymer Sales Market Forecast by Region (2025-2030)
- Figure 77. Global Modified Propylene Polymer Revenue Market Share Forecast by Region (2025-2030)



Figure 78. Global Modified Propylene Polymer Sales Market Share Forecast by Type (2025-2030)

Figure 79. Global Modified Propylene Polymer Revenue Market Share Forecast by Type (2025-2030)

Figure 80. Global Modified Propylene Polymer Sales Market Share Forecast by Application (2025-2030)

Figure 81. Global Modified Propylene Polymer Revenue Market Share Forecast by Application (2025-2030)



I would like to order

Product name: Global Modified Propylene Polymer Market Growth 2024-2030

Product link: https://marketpublishers.com/r/G6A075B0C867EN.html

Price: US\$ 3,660.00 (Single User License / Electronic Delivery)

If you want to order Corporate License or Hard Copy, please, contact our Customer

Service:

info@marketpublishers.com

Payment

First name:

To pay by Credit Card (Visa, MasterCard, American Express, PayPal), please, click button on product page https://marketpublishers.com/r/G6A075B0C867EN.html

To pay by Wire Transfer, please, fill in your contact details in the form below:

Last name:	
Email:	
Company:	
Address:	
City:	
Zip code:	
Country:	
Tel:	
Fax:	
Your message:	
	**All fields are required
	Custumer signature
	·

Please, note that by ordering from marketpublishers.com you are agreeing to our Terms & Conditions at https://marketpublishers.com/docs/terms.html

To place an order via fax simply print this form, fill in the information below and fax the completed form to +44 20 7900 3970