

## Global Mobile Privacy Filter Market Growth 2024-2030

https://marketpublishers.com/r/GBAA23DBD1ACEN.html

Date: March 2024

Pages: 96

Price: US\$ 3,660.00 (Single User License)

ID: GBAA23DBD1ACEN

## **Abstracts**

The report requires updating with new data and is sent in 48 hours after order is placed.

According to our LPI (LP Information) latest study, the global Mobile Privacy Filter market size was valued at US\$ million in 2023. With growing demand in downstream market, the Mobile Privacy Filter is forecast to a readjusted size of US\$ million by 2030 with a CAGR of % during review period.

The research report highlights the growth potential of the global Mobile Privacy Filter market. Mobile Privacy Filter are expected to show stable growth in the future market. However, product differentiation, reducing costs, and supply chain optimization remain crucial for the widespread adoption of Mobile Privacy Filter. Market players need to invest in research and development, forge strategic partnerships, and align their offerings with evolving consumer preferences to capitalize on the immense opportunities presented by the Mobile Privacy Filter market.

## **Key Features:**

The report on Mobile Privacy Filter market reflects various aspects and provide valuable insights into the industry.

Market Size and Growth: The research report provide an overview of the current size and growth of the Mobile Privacy Filter market. It may include historical data, market segmentation by Type (e.g., Under 14 Inches, 14 to 15.9 Inches), and regional breakdowns.

Market Drivers and Challenges: The report can identify and analyse the factors driving the growth of the Mobile Privacy Filter market, such as government regulations, environmental concerns, technological advancements, and changing consumer



preferences. It can also highlight the challenges faced by the industry, including infrastructure limitations, range anxiety, and high upfront costs.

Competitive Landscape: The research report provides analysis of the competitive landscape within the Mobile Privacy Filter market. It includes profiles of key players, their market share, strategies, and product offerings. The report can also highlight emerging players and their potential impact on the market.

Technological Developments: The research report can delve into the latest technological developments in the Mobile Privacy Filter industry. This include advancements in Mobile Privacy Filter technology, Mobile Privacy Filter new entrants, Mobile Privacy Filter new investment, and other innovations that are shaping the future of Mobile Privacy Filter.

Downstream Procumbent Preference: The report can shed light on customer procumbent behaviour and adoption trends in the Mobile Privacy Filter market. It includes factors influencing customer 'purchasing decisions, preferences for Mobile Privacy Filter product.

Government Policies and Incentives: The research report analyse the impact of government policies and incentives on the Mobile Privacy Filter market. This may include an assessment of regulatory frameworks, subsidies, tax incentives, and other measures aimed at promoting Mobile Privacy Filter market. The report also evaluates the effectiveness of these policies in driving market growth.

Environmental Impact and Sustainability: The research report assess the environmental impact and sustainability aspects of the Mobile Privacy Filter market.

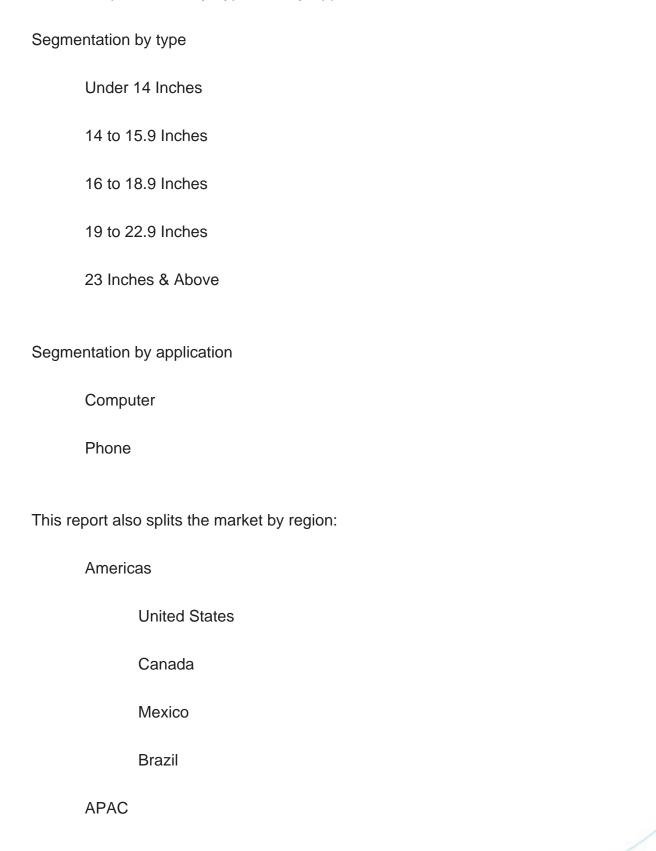
Market Forecasts and Future Outlook: Based on the analysis conducted, the research report provide market forecasts and outlook for the Mobile Privacy Filter industry. This includes projections of market size, growth rates, regional trends, and predictions on technological advancements and policy developments.

Recommendations and Opportunities: The report conclude with recommendations for industry stakeholders, policymakers, and investors. It highlights potential opportunities for market players to capitalize on emerging trends, overcome challenges, and contribute to the growth and development of the Mobile Privacy Filter market.

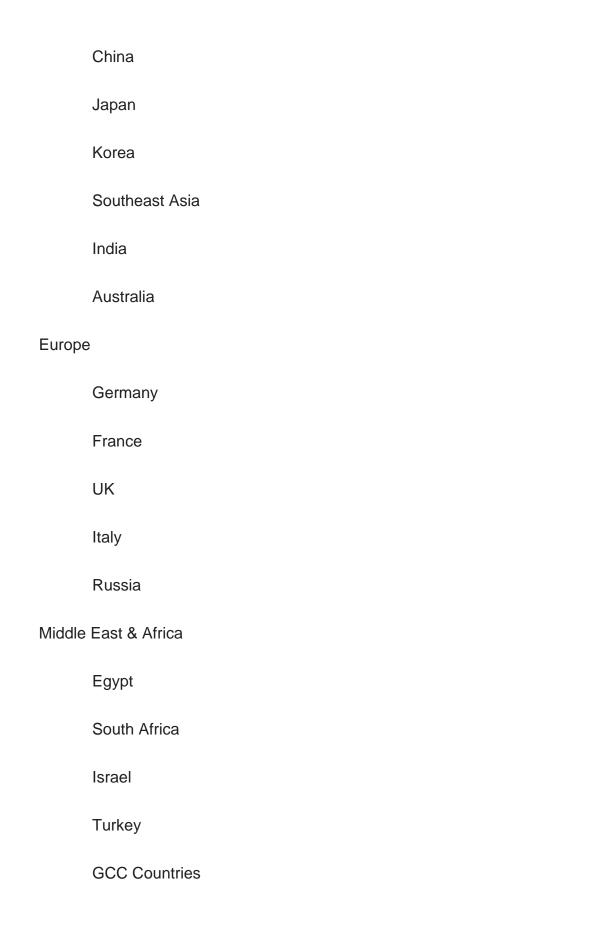
Market Segmentation:



Mobile Privacy Filter market is split by Type and by Application. For the period 2019-2030, the growth among segments provides accurate calculations and forecasts for consumption value by Type, and by Application in terms of volume and value.

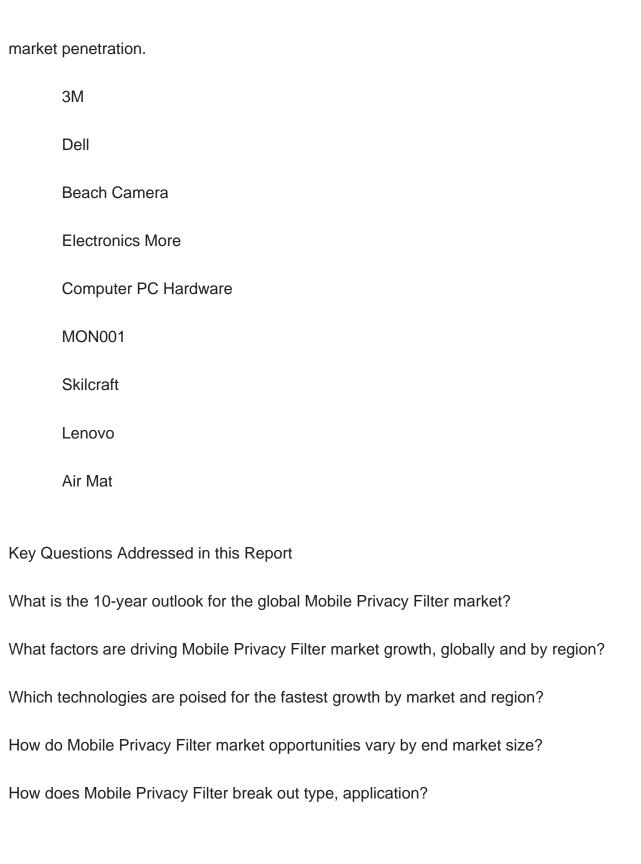






The below companies that are profiled have been selected based on inputs gathered from primary experts and analyzing the company's coverage, product portfolio, its







## **Contents**

#### 1 SCOPE OF THE REPORT

- 1.1 Market Introduction
- 1.2 Years Considered
- 1.3 Research Objectives
- 1.4 Market Research Methodology
- 1.5 Research Process and Data Source
- 1.6 Economic Indicators
- 1.7 Currency Considered
- 1.8 Market Estimation Caveats

### **2 EXECUTIVE SUMMARY**

- 2.1 World Market Overview
  - 2.1.1 Global Mobile Privacy Filter Annual Sales 2019-2030
- 2.1.2 World Current & Future Analysis for Mobile Privacy Filter by Geographic Region, 2019, 2023 & 2030
- 2.1.3 World Current & Future Analysis for Mobile Privacy Filter by Country/Region, 2019, 2023 & 2030
- 2.2 Mobile Privacy Filter Segment by Type
  - 2.2.1 Under 14 Inches
  - 2.2.2 14 to 15.9 Inches
  - 2.2.3 16 to 18.9 Inches
  - 2.2.4 19 to 22.9 Inches
  - 2.2.5 23 Inches & Above
- 2.3 Mobile Privacy Filter Sales by Type
  - 2.3.1 Global Mobile Privacy Filter Sales Market Share by Type (2019-2024)
  - 2.3.2 Global Mobile Privacy Filter Revenue and Market Share by Type (2019-2024)
  - 2.3.3 Global Mobile Privacy Filter Sale Price by Type (2019-2024)
- 2.4 Mobile Privacy Filter Segment by Application
  - 2.4.1 Computer
  - 2.4.2 Phone
- 2.5 Mobile Privacy Filter Sales by Application
  - 2.5.1 Global Mobile Privacy Filter Sale Market Share by Application (2019-2024)
- 2.5.2 Global Mobile Privacy Filter Revenue and Market Share by Application (2019-2024)
  - 2.5.3 Global Mobile Privacy Filter Sale Price by Application (2019-2024)



#### 3 GLOBAL MOBILE PRIVACY FILTER BY COMPANY

- 3.1 Global Mobile Privacy Filter Breakdown Data by Company
  - 3.1.1 Global Mobile Privacy Filter Annual Sales by Company (2019-2024)
  - 3.1.2 Global Mobile Privacy Filter Sales Market Share by Company (2019-2024)
- 3.2 Global Mobile Privacy Filter Annual Revenue by Company (2019-2024)
- 3.2.1 Global Mobile Privacy Filter Revenue by Company (2019-2024)
- 3.2.2 Global Mobile Privacy Filter Revenue Market Share by Company (2019-2024)
- 3.3 Global Mobile Privacy Filter Sale Price by Company
- 3.4 Key Manufacturers Mobile Privacy Filter Producing Area Distribution, Sales Area, Product Type
  - 3.4.1 Key Manufacturers Mobile Privacy Filter Product Location Distribution
  - 3.4.2 Players Mobile Privacy Filter Products Offered
- 3.5 Market Concentration Rate Analysis
  - 3.5.1 Competition Landscape Analysis
  - 3.5.2 Concentration Ratio (CR3, CR5 and CR10) & (2019-2024)
- 3.6 New Products and Potential Entrants
- 3.7 Mergers & Acquisitions, Expansion

# 4 WORLD HISTORIC REVIEW FOR MOBILE PRIVACY FILTER BY GEOGRAPHIC REGION

- 4.1 World Historic Mobile Privacy Filter Market Size by Geographic Region (2019-2024)
- 4.1.1 Global Mobile Privacy Filter Annual Sales by Geographic Region (2019-2024)
- 4.1.2 Global Mobile Privacy Filter Annual Revenue by Geographic Region (2019-2024)
- 4.2 World Historic Mobile Privacy Filter Market Size by Country/Region (2019-2024)
  - 4.2.1 Global Mobile Privacy Filter Annual Sales by Country/Region (2019-2024)
  - 4.2.2 Global Mobile Privacy Filter Annual Revenue by Country/Region (2019-2024)
- 4.3 Americas Mobile Privacy Filter Sales Growth
- 4.4 APAC Mobile Privacy Filter Sales Growth
- 4.5 Europe Mobile Privacy Filter Sales Growth
- 4.6 Middle East & Africa Mobile Privacy Filter Sales Growth

## **5 AMERICAS**

- 5.1 Americas Mobile Privacy Filter Sales by Country
  - 5.1.1 Americas Mobile Privacy Filter Sales by Country (2019-2024)
  - 5.1.2 Americas Mobile Privacy Filter Revenue by Country (2019-2024)



- 5.2 Americas Mobile Privacy Filter Sales by Type
- 5.3 Americas Mobile Privacy Filter Sales by Application
- 5.4 United States
- 5.5 Canada
- 5.6 Mexico
- 5.7 Brazil

## 6 APAC

- 6.1 APAC Mobile Privacy Filter Sales by Region
  - 6.1.1 APAC Mobile Privacy Filter Sales by Region (2019-2024)
  - 6.1.2 APAC Mobile Privacy Filter Revenue by Region (2019-2024)
- 6.2 APAC Mobile Privacy Filter Sales by Type
- 6.3 APAC Mobile Privacy Filter Sales by Application
- 6.4 China
- 6.5 Japan
- 6.6 South Korea
- 6.7 Southeast Asia
- 6.8 India
- 6.9 Australia
- 6.10 China Taiwan

### **7 EUROPE**

- 7.1 Europe Mobile Privacy Filter by Country
  - 7.1.1 Europe Mobile Privacy Filter Sales by Country (2019-2024)
  - 7.1.2 Europe Mobile Privacy Filter Revenue by Country (2019-2024)
- 7.2 Europe Mobile Privacy Filter Sales by Type
- 7.3 Europe Mobile Privacy Filter Sales by Application
- 7.4 Germany
- 7.5 France
- 7.6 UK
- 7.7 Italy
- 7.8 Russia

### **8 MIDDLE EAST & AFRICA**

- 8.1 Middle East & Africa Mobile Privacy Filter by Country
  - 8.1.1 Middle East & Africa Mobile Privacy Filter Sales by Country (2019-2024)



- 8.1.2 Middle East & Africa Mobile Privacy Filter Revenue by Country (2019-2024)
- 8.2 Middle East & Africa Mobile Privacy Filter Sales by Type
- 8.3 Middle East & Africa Mobile Privacy Filter Sales by Application
- 8.4 Egypt
- 8.5 South Africa
- 8.6 Israel
- 8.7 Turkey
- 8.8 GCC Countries

## 9 MARKET DRIVERS, CHALLENGES AND TRENDS

- 9.1 Market Drivers & Growth Opportunities
- 9.2 Market Challenges & Risks
- 9.3 Industry Trends

### 10 MANUFACTURING COST STRUCTURE ANALYSIS

- 10.1 Raw Material and Suppliers
- 10.2 Manufacturing Cost Structure Analysis of Mobile Privacy Filter
- 10.3 Manufacturing Process Analysis of Mobile Privacy Filter
- 10.4 Industry Chain Structure of Mobile Privacy Filter

## 11 MARKETING, DISTRIBUTORS AND CUSTOMER

- 11.1 Sales Channel
  - 11.1.1 Direct Channels
  - 11.1.2 Indirect Channels
- 11.2 Mobile Privacy Filter Distributors
- 11.3 Mobile Privacy Filter Customer

# 12 WORLD FORECAST REVIEW FOR MOBILE PRIVACY FILTER BY GEOGRAPHIC REGION

- 12.1 Global Mobile Privacy Filter Market Size Forecast by Region
  - 12.1.1 Global Mobile Privacy Filter Forecast by Region (2025-2030)
  - 12.1.2 Global Mobile Privacy Filter Annual Revenue Forecast by Region (2025-2030)
- 12.2 Americas Forecast by Country
- 12.3 APAC Forecast by Region
- 12.4 Europe Forecast by Country



- 12.5 Middle East & Africa Forecast by Country
- 12.6 Global Mobile Privacy Filter Forecast by Type
- 12.7 Global Mobile Privacy Filter Forecast by Application

### 13 KEY PLAYERS ANALYSIS

- 13.1 3M
  - 13.1.1 3M Company Information
  - 13.1.2 3M Mobile Privacy Filter Product Portfolios and Specifications
  - 13.1.3 3M Mobile Privacy Filter Sales, Revenue, Price and Gross Margin (2019-2024)
  - 13.1.4 3M Main Business Overview
  - 13.1.5 3M Latest Developments
- 13.2 Dell
  - 13.2.1 Dell Company Information
  - 13.2.2 Dell Mobile Privacy Filter Product Portfolios and Specifications
- 13.2.3 Dell Mobile Privacy Filter Sales, Revenue, Price and Gross Margin (2019-2024)
- 13.2.4 Dell Main Business Overview
- 13.2.5 Dell Latest Developments
- 13.3 Beach Camera
  - 13.3.1 Beach Camera Company Information
  - 13.3.2 Beach Camera Mobile Privacy Filter Product Portfolios and Specifications
- 13.3.3 Beach Camera Mobile Privacy Filter Sales, Revenue, Price and Gross Margin (2019-2024)
  - 13.3.4 Beach Camera Main Business Overview
  - 13.3.5 Beach Camera Latest Developments
- 13.4 Electronics More
  - 13.4.1 Electronics More Company Information
  - 13.4.2 Electronics More Mobile Privacy Filter Product Portfolios and Specifications
- 13.4.3 Electronics More Mobile Privacy Filter Sales, Revenue, Price and Gross Margin (2019-2024)
  - 13.4.4 Electronics More Main Business Overview
  - 13.4.5 Electronics More Latest Developments
- 13.5 Computer PC Hardware
  - 13.5.1 Computer PC Hardware Company Information
  - 13.5.2 Computer PC Hardware Mobile Privacy Filter Product Portfolios and

## **Specifications**

- 13.5.3 Computer PC Hardware Mobile Privacy Filter Sales, Revenue, Price and Gross Margin (2019-2024)
  - 13.5.4 Computer PC Hardware Main Business Overview



- 13.5.5 Computer PC Hardware Latest Developments
- 13.6 MON001
  - 13.6.1 MON001 Company Information
  - 13.6.2 MON001 Mobile Privacy Filter Product Portfolios and Specifications
- 13.6.3 MON001 Mobile Privacy Filter Sales, Revenue, Price and Gross Margin (2019-2024)
  - 13.6.4 MON001 Main Business Overview
  - 13.6.5 MON001 Latest Developments
- 13.7 Skilcraft
  - 13.7.1 Skilcraft Company Information
  - 13.7.2 Skilcraft Mobile Privacy Filter Product Portfolios and Specifications
- 13.7.3 Skilcraft Mobile Privacy Filter Sales, Revenue, Price and Gross Margin (2019-2024)
  - 13.7.4 Skilcraft Main Business Overview
  - 13.7.5 Skilcraft Latest Developments
- 13.8 Lenovo
  - 13.8.1 Lenovo Company Information
  - 13.8.2 Lenovo Mobile Privacy Filter Product Portfolios and Specifications
- 13.8.3 Lenovo Mobile Privacy Filter Sales, Revenue, Price and Gross Margin (2019-2024)
  - 13.8.4 Lenovo Main Business Overview
  - 13.8.5 Lenovo Latest Developments
- 13.9 Air Mat
  - 13.9.1 Air Mat Company Information
  - 13.9.2 Air Mat Mobile Privacy Filter Product Portfolios and Specifications
- 13.9.3 Air Mat Mobile Privacy Filter Sales, Revenue, Price and Gross Margin (2019-2024)
  - 13.9.4 Air Mat Main Business Overview
  - 13.9.5 Air Mat Latest Developments

## 14 RESEARCH FINDINGS AND CONCLUSION



## **List Of Tables**

### LIST OF TABLES

- Table 1. Mobile Privacy Filter Annual Sales CAGR by Geographic Region (2019, 2023 & 2030) & (\$ millions)
- Table 2. Mobile Privacy Filter Annual Sales CAGR by Country/Region (2019, 2023 &
- 2030) & (\$ millions)
- Table 3. Major Players of Under 14 Inches
- Table 4. Major Players of 14 to 15.9 Inches
- Table 5. Major Players of 16 to 18.9 Inches
- Table 6. Major Players of 19 to 22.9 Inches
- Table 7. Major Players of 23 Inches & Above
- Table 8. Global Mobile Privacy Filter Sales by Type (2019-2024) & (K Units)
- Table 9. Global Mobile Privacy Filter Sales Market Share by Type (2019-2024)
- Table 10. Global Mobile Privacy Filter Revenue by Type (2019-2024) & (\$ million)
- Table 11. Global Mobile Privacy Filter Revenue Market Share by Type (2019-2024)
- Table 12. Global Mobile Privacy Filter Sale Price by Type (2019-2024) & (USD/Unit)
- Table 13. Global Mobile Privacy Filter Sales by Application (2019-2024) & (K Units)
- Table 14. Global Mobile Privacy Filter Sales Market Share by Application (2019-2024)
- Table 15. Global Mobile Privacy Filter Revenue by Application (2019-2024)
- Table 16. Global Mobile Privacy Filter Revenue Market Share by Application (2019-2024)
- Table 17. Global Mobile Privacy Filter Sale Price by Application (2019-2024) & (USD/Unit)
- Table 18. Global Mobile Privacy Filter Sales by Company (2019-2024) & (K Units)
- Table 19. Global Mobile Privacy Filter Sales Market Share by Company (2019-2024)
- Table 20. Global Mobile Privacy Filter Revenue by Company (2019-2024) (\$ Millions)
- Table 21. Global Mobile Privacy Filter Revenue Market Share by Company (2019-2024)
- Table 22. Global Mobile Privacy Filter Sale Price by Company (2019-2024) & (USD/Unit)
- Table 23. Key Manufacturers Mobile Privacy Filter Producing Area Distribution and Sales Area
- Table 24. Players Mobile Privacy Filter Products Offered
- Table 25. Mobile Privacy Filter Concentration Ratio (CR3, CR5 and CR10) & (2019-2024)
- Table 26. New Products and Potential Entrants
- Table 27. Mergers & Acquisitions, Expansion
- Table 28. Global Mobile Privacy Filter Sales by Geographic Region (2019-2024) & (K



## Units)

- Table 29. Global Mobile Privacy Filter Sales Market Share Geographic Region (2019-2024)
- Table 30. Global Mobile Privacy Filter Revenue by Geographic Region (2019-2024) & (\$ millions)
- Table 31. Global Mobile Privacy Filter Revenue Market Share by Geographic Region (2019-2024)
- Table 32. Global Mobile Privacy Filter Sales by Country/Region (2019-2024) & (K Units)
- Table 33. Global Mobile Privacy Filter Sales Market Share by Country/Region (2019-2024)
- Table 34. Global Mobile Privacy Filter Revenue by Country/Region (2019-2024) & (\$ millions)
- Table 35. Global Mobile Privacy Filter Revenue Market Share by Country/Region (2019-2024)
- Table 36. Americas Mobile Privacy Filter Sales by Country (2019-2024) & (K Units)
- Table 37. Americas Mobile Privacy Filter Sales Market Share by Country (2019-2024)
- Table 38. Americas Mobile Privacy Filter Revenue by Country (2019-2024) & (\$ Millions)
- Table 39. Americas Mobile Privacy Filter Revenue Market Share by Country (2019-2024)
- Table 40. Americas Mobile Privacy Filter Sales by Type (2019-2024) & (K Units)
- Table 41. Americas Mobile Privacy Filter Sales by Application (2019-2024) & (K Units)
- Table 42. APAC Mobile Privacy Filter Sales by Region (2019-2024) & (K Units)
- Table 43. APAC Mobile Privacy Filter Sales Market Share by Region (2019-2024)
- Table 44. APAC Mobile Privacy Filter Revenue by Region (2019-2024) & (\$ Millions)
- Table 45. APAC Mobile Privacy Filter Revenue Market Share by Region (2019-2024)
- Table 46. APAC Mobile Privacy Filter Sales by Type (2019-2024) & (K Units)
- Table 47. APAC Mobile Privacy Filter Sales by Application (2019-2024) & (K Units)
- Table 48. Europe Mobile Privacy Filter Sales by Country (2019-2024) & (K Units)
- Table 49. Europe Mobile Privacy Filter Sales Market Share by Country (2019-2024)
- Table 50. Europe Mobile Privacy Filter Revenue by Country (2019-2024) & (\$ Millions)
- Table 51. Europe Mobile Privacy Filter Revenue Market Share by Country (2019-2024)
- Table 52. Europe Mobile Privacy Filter Sales by Type (2019-2024) & (K Units)
- Table 53. Europe Mobile Privacy Filter Sales by Application (2019-2024) & (K Units)
- Table 54. Middle East & Africa Mobile Privacy Filter Sales by Country (2019-2024) & (K Units)
- Table 55. Middle East & Africa Mobile Privacy Filter Sales Market Share by Country (2019-2024)
- Table 56. Middle East & Africa Mobile Privacy Filter Revenue by Country (2019-2024) &



## (\$ Millions)

- Table 57. Middle East & Africa Mobile Privacy Filter Revenue Market Share by Country (2019-2024)
- Table 58. Middle East & Africa Mobile Privacy Filter Sales by Type (2019-2024) & (K Units)
- Table 59. Middle East & Africa Mobile Privacy Filter Sales by Application (2019-2024) & (K Units)
- Table 60. Key Market Drivers & Growth Opportunities of Mobile Privacy Filter
- Table 61. Key Market Challenges & Risks of Mobile Privacy Filter
- Table 62. Key Industry Trends of Mobile Privacy Filter
- Table 63. Mobile Privacy Filter Raw Material
- Table 64. Key Suppliers of Raw Materials
- Table 65. Mobile Privacy Filter Distributors List
- Table 66. Mobile Privacy Filter Customer List
- Table 67. Global Mobile Privacy Filter Sales Forecast by Region (2025-2030) & (K Units)
- Table 68. Global Mobile Privacy Filter Revenue Forecast by Region (2025-2030) & (\$ millions)
- Table 69. Americas Mobile Privacy Filter Sales Forecast by Country (2025-2030) & (K Units)
- Table 70. Americas Mobile Privacy Filter Revenue Forecast by Country (2025-2030) & (\$ millions)
- Table 71. APAC Mobile Privacy Filter Sales Forecast by Region (2025-2030) & (K Units)
- Table 72. APAC Mobile Privacy Filter Revenue Forecast by Region (2025-2030) & (\$ millions)
- Table 73. Europe Mobile Privacy Filter Sales Forecast by Country (2025-2030) & (K Units)
- Table 74. Europe Mobile Privacy Filter Revenue Forecast by Country (2025-2030) & (\$ millions)
- Table 75. Middle East & Africa Mobile Privacy Filter Sales Forecast by Country (2025-2030) & (K Units)
- Table 76. Middle East & Africa Mobile Privacy Filter Revenue Forecast by Country (2025-2030) & (\$ millions)
- Table 77. Global Mobile Privacy Filter Sales Forecast by Type (2025-2030) & (K Units)
- Table 78. Global Mobile Privacy Filter Revenue Forecast by Type (2025-2030) & (\$ Millions)
- Table 79. Global Mobile Privacy Filter Sales Forecast by Application (2025-2030) & (K Units)



Table 80. Global Mobile Privacy Filter Revenue Forecast by Application (2025-2030) & (\$ Millions)

Table 81. 3M Basic Information, Mobile Privacy Filter Manufacturing Base, Sales Area and Its Competitors

Table 82. 3M Mobile Privacy Filter Product Portfolios and Specifications

Table 83. 3M Mobile Privacy Filter Sales (K Units), Revenue (\$ Million), Price (USD/Unit) and Gross Margin (2019-2024)

Table 84. 3M Main Business

Table 85. 3M Latest Developments

Table 86. Dell Basic Information, Mobile Privacy Filter Manufacturing Base, Sales Area and Its Competitors

Table 87. Dell Mobile Privacy Filter Product Portfolios and Specifications

Table 88. Dell Mobile Privacy Filter Sales (K Units), Revenue (\$ Million), Price (USD/Unit) and Gross Margin (2019-2024)

Table 89. Dell Main Business

Table 90. Dell Latest Developments

Table 91. Beach Camera Basic Information, Mobile Privacy Filter Manufacturing Base, Sales Area and Its Competitors

Table 92. Beach Camera Mobile Privacy Filter Product Portfolios and Specifications

Table 93. Beach Camera Mobile Privacy Filter Sales (K Units), Revenue (\$ Million),

Price (USD/Unit) and Gross Margin (2019-2024)

Table 94. Beach Camera Main Business

Table 95. Beach Camera Latest Developments

Table 96. Electronics More Basic Information, Mobile Privacy Filter Manufacturing Base,

Sales Area and Its Competitors

Table 97. Electronics More Mobile Privacy Filter Product Portfolios and Specifications

Table 98. Electronics More Mobile Privacy Filter Sales (K Units), Revenue (\$ Million),

Price (USD/Unit) and Gross Margin (2019-2024)

Table 99. Electronics More Main Business

Table 100. Electronics More Latest Developments

Table 101. Computer PC Hardware Basic Information, Mobile Privacy Filter

Manufacturing Base, Sales Area and Its Competitors

Table 102. Computer PC Hardware Mobile Privacy Filter Product Portfolios and Specifications

Table 103. Computer PC Hardware Mobile Privacy Filter Sales (K Units), Revenue (\$

Million), Price (USD/Unit) and Gross Margin (2019-2024)

Table 104. Computer PC Hardware Main Business

Table 105. Computer PC Hardware Latest Developments

Table 106. MON001 Basic Information, Mobile Privacy Filter Manufacturing Base, Sales



Area and Its Competitors

Table 107. MON001 Mobile Privacy Filter Product Portfolios and Specifications

Table 108. MON001 Mobile Privacy Filter Sales (K Units), Revenue (\$ Million), Price

(USD/Unit) and Gross Margin (2019-2024)

Table 109. MON001 Main Business

Table 110. MON001 Latest Developments

Table 111. Skilcraft Basic Information, Mobile Privacy Filter Manufacturing Base, Sales

Area and Its Competitors

Table 112. Skilcraft Mobile Privacy Filter Product Portfolios and Specifications

Table 113. Skilcraft Mobile Privacy Filter Sales (K Units), Revenue (\$ Million), Price

(USD/Unit) and Gross Margin (2019-2024)

Table 114. Skilcraft Main Business

Table 115. Skilcraft Latest Developments

Table 116. Lenovo Basic Information, Mobile Privacy Filter Manufacturing Base, Sales

Area and Its Competitors

Table 117. Lenovo Mobile Privacy Filter Product Portfolios and Specifications

Table 118. Lenovo Mobile Privacy Filter Sales (K Units), Revenue (\$ Million), Price

(USD/Unit) and Gross Margin (2019-2024)

Table 119. Lenovo Main Business

Table 120. Lenovo Latest Developments

Table 121. Air Mat Basic Information, Mobile Privacy Filter Manufacturing Base, Sales

Area and Its Competitors

Table 122. Air Mat Mobile Privacy Filter Product Portfolios and Specifications

Table 123. Air Mat Mobile Privacy Filter Sales (K Units), Revenue (\$ Million), Price

(USD/Unit) and Gross Margin (2019-2024)

Table 124. Air Mat Main Business

Table 125. Air Mat Latest Developments



## **List Of Figures**

### **LIST OF FIGURES**

- Figure 1. Picture of Mobile Privacy Filter
- Figure 2. Mobile Privacy Filter Report Years Considered
- Figure 3. Research Objectives
- Figure 4. Research Methodology
- Figure 5. Research Process and Data Source
- Figure 6. Global Mobile Privacy Filter Sales Growth Rate 2019-2030 (K Units)
- Figure 7. Global Mobile Privacy Filter Revenue Growth Rate 2019-2030 (\$ Millions)
- Figure 8. Mobile Privacy Filter Sales by Region (2019, 2023 & 2030) & (\$ Millions)
- Figure 9. Product Picture of Under 14 Inches
- Figure 10. Product Picture of 14 to 15.9 Inches
- Figure 11. Product Picture of 16 to 18.9 Inches
- Figure 12. Product Picture of 19 to 22.9 Inches
- Figure 13. Product Picture of 23 Inches & Above
- Figure 14. Global Mobile Privacy Filter Sales Market Share by Type in 2023
- Figure 15. Global Mobile Privacy Filter Revenue Market Share by Type (2019-2024)
- Figure 16. Mobile Privacy Filter Consumed in Computer
- Figure 17. Global Mobile Privacy Filter Market: Computer (2019-2024) & (K Units)
- Figure 18. Mobile Privacy Filter Consumed in Phone
- Figure 19. Global Mobile Privacy Filter Market: Phone (2019-2024) & (K Units)
- Figure 20. Global Mobile Privacy Filter Sales Market Share by Application (2023)
- Figure 21. Global Mobile Privacy Filter Revenue Market Share by Application in 2023
- Figure 22. Mobile Privacy Filter Sales Market by Company in 2023 (K Units)
- Figure 23. Global Mobile Privacy Filter Sales Market Share by Company in 2023
- Figure 24. Mobile Privacy Filter Revenue Market by Company in 2023 (\$ Million)
- Figure 25. Global Mobile Privacy Filter Revenue Market Share by Company in 2023
- Figure 26. Global Mobile Privacy Filter Sales Market Share by Geographic Region (2019-2024)
- Figure 27. Global Mobile Privacy Filter Revenue Market Share by Geographic Region in 2023
- Figure 28. Americas Mobile Privacy Filter Sales 2019-2024 (K Units)
- Figure 29. Americas Mobile Privacy Filter Revenue 2019-2024 (\$ Millions)
- Figure 30. APAC Mobile Privacy Filter Sales 2019-2024 (K Units)
- Figure 31. APAC Mobile Privacy Filter Revenue 2019-2024 (\$ Millions)
- Figure 32. Europe Mobile Privacy Filter Sales 2019-2024 (K Units)
- Figure 33. Europe Mobile Privacy Filter Revenue 2019-2024 (\$ Millions)



- Figure 34. Middle East & Africa Mobile Privacy Filter Sales 2019-2024 (K Units)
- Figure 35. Middle East & Africa Mobile Privacy Filter Revenue 2019-2024 (\$ Millions)
- Figure 36. Americas Mobile Privacy Filter Sales Market Share by Country in 2023
- Figure 37. Americas Mobile Privacy Filter Revenue Market Share by Country in 2023
- Figure 38. Americas Mobile Privacy Filter Sales Market Share by Type (2019-2024)
- Figure 39. Americas Mobile Privacy Filter Sales Market Share by Application (2019-2024)
- Figure 40. United States Mobile Privacy Filter Revenue Growth 2019-2024 (\$ Millions)
- Figure 41. Canada Mobile Privacy Filter Revenue Growth 2019-2024 (\$ Millions)
- Figure 42. Mexico Mobile Privacy Filter Revenue Growth 2019-2024 (\$ Millions)
- Figure 43. Brazil Mobile Privacy Filter Revenue Growth 2019-2024 (\$ Millions)
- Figure 44. APAC Mobile Privacy Filter Sales Market Share by Region in 2023
- Figure 45. APAC Mobile Privacy Filter Revenue Market Share by Regions in 2023
- Figure 46. APAC Mobile Privacy Filter Sales Market Share by Type (2019-2024)
- Figure 47. APAC Mobile Privacy Filter Sales Market Share by Application (2019-2024)
- Figure 48. China Mobile Privacy Filter Revenue Growth 2019-2024 (\$ Millions)
- Figure 49. Japan Mobile Privacy Filter Revenue Growth 2019-2024 (\$ Millions)
- Figure 50. South Korea Mobile Privacy Filter Revenue Growth 2019-2024 (\$ Millions)
- Figure 51. Southeast Asia Mobile Privacy Filter Revenue Growth 2019-2024 (\$ Millions)
- Figure 52. India Mobile Privacy Filter Revenue Growth 2019-2024 (\$ Millions)
- Figure 53. Australia Mobile Privacy Filter Revenue Growth 2019-2024 (\$ Millions)
- Figure 54. China Taiwan Mobile Privacy Filter Revenue Growth 2019-2024 (\$ Millions)
- Figure 55. Europe Mobile Privacy Filter Sales Market Share by Country in 2023
- Figure 56. Europe Mobile Privacy Filter Revenue Market Share by Country in 2023
- Figure 57. Europe Mobile Privacy Filter Sales Market Share by Type (2019-2024)
- Figure 58. Europe Mobile Privacy Filter Sales Market Share by Application (2019-2024)
- Figure 59. Germany Mobile Privacy Filter Revenue Growth 2019-2024 (\$ Millions)
- Figure 60. France Mobile Privacy Filter Revenue Growth 2019-2024 (\$ Millions)
- Figure 61. UK Mobile Privacy Filter Revenue Growth 2019-2024 (\$ Millions)
- Figure 62. Italy Mobile Privacy Filter Revenue Growth 2019-2024 (\$ Millions)
- Figure 63. Russia Mobile Privacy Filter Revenue Growth 2019-2024 (\$ Millions)
- Figure 64. Middle East & Africa Mobile Privacy Filter Sales Market Share by Country in 2023
- Figure 65. Middle East & Africa Mobile Privacy Filter Revenue Market Share by Country in 2023
- Figure 66. Middle East & Africa Mobile Privacy Filter Sales Market Share by Type (2019-2024)
- Figure 67. Middle East & Africa Mobile Privacy Filter Sales Market Share by Application (2019-2024)



- Figure 68. Egypt Mobile Privacy Filter Revenue Growth 2019-2024 (\$ Millions)
- Figure 69. South Africa Mobile Privacy Filter Revenue Growth 2019-2024 (\$ Millions)
- Figure 70. Israel Mobile Privacy Filter Revenue Growth 2019-2024 (\$ Millions)
- Figure 71. Turkey Mobile Privacy Filter Revenue Growth 2019-2024 (\$ Millions)
- Figure 72. GCC Country Mobile Privacy Filter Revenue Growth 2019-2024 (\$ Millions)
- Figure 73. Manufacturing Cost Structure Analysis of Mobile Privacy Filter in 2023
- Figure 74. Manufacturing Process Analysis of Mobile Privacy Filter
- Figure 75. Industry Chain Structure of Mobile Privacy Filter
- Figure 76. Channels of Distribution
- Figure 77. Global Mobile Privacy Filter Sales Market Forecast by Region (2025-2030)
- Figure 78. Global Mobile Privacy Filter Revenue Market Share Forecast by Region (2025-2030)
- Figure 79. Global Mobile Privacy Filter Sales Market Share Forecast by Type (2025-2030)
- Figure 80. Global Mobile Privacy Filter Revenue Market Share Forecast by Type (2025-2030)
- Figure 81. Global Mobile Privacy Filter Sales Market Share Forecast by Application (2025-2030)
- Figure 82. Global Mobile Privacy Filter Revenue Market Share Forecast by Application (2025-2030)



## I would like to order

Product name: Global Mobile Privacy Filter Market Growth 2024-2030
Product link: <a href="https://marketpublishers.com/r/GBAA23DBD1ACEN.html">https://marketpublishers.com/r/GBAA23DBD1ACEN.html</a>

Price: US\$ 3,660.00 (Single User License / Electronic Delivery)

If you want to order Corporate License or Hard Copy, please, contact our Customer

Service:

info@marketpublishers.com

## **Payment**

To pay by Credit Card (Visa, MasterCard, American Express, PayPal), please, click button on product page <a href="https://marketpublishers.com/r/GBAA23DBD1ACEN.html">https://marketpublishers.com/r/GBAA23DBD1ACEN.html</a>

To pay by Wire Transfer, please, fill in your contact details in the form below:

First name:	
Last name:	
Email:	
Company:	
Address:	
City:	
Zip code:	
Country:	
Tel:	
Fax:	
Your message:	
	**All fields are required
	Custumer signature

Please, note that by ordering from marketpublishers.com you are agreeing to our Terms & Conditions at <a href="https://marketpublishers.com/docs/terms.html">https://marketpublishers.com/docs/terms.html</a>

To place an order via fax simply print this form, fill in the information below and fax the completed form to +44 20 7900 3970