

Global Mobile C-arm Machine Market Growth 2024-2030

https://marketpublishers.com/r/G9778E6D211FEN.html

Date: June 2024

Pages: 121

Price: US\$ 3,660.00 (Single User License)

ID: G9778E6D211FEN

Abstracts

The report requires updating with new data and is sent in 48 hours after order is placed.

According to our LPI (LP Information) latest study, the global Mobile C-arm Machine market size was valued at US\$ 1328.5 million in 2023. With growing demand in downstream market, the Mobile C-arm Machine is forecast to a readjusted size of US\$ 1853.8 million by 2030 with a CAGR of 4.9% during review period.

The research report highlights the growth potential of the global Mobile C-arm Machine market. Mobile C-arm Machine are expected to show stable growth in the future market. However, product differentiation, reducing costs, and supply chain optimization remain crucial for the widespread adoption of Mobile C-arm Machine. Market players need to invest in research and development, forge strategic partnerships, and align their offerings with evolving consumer preferences to capitalize on the immense opportunities presented by the Mobile C-arm Machine market.

Key Features:

The report on Mobile C-arm Machine market reflects various aspects and provide valuable insights into the industry.

Market Size and Growth: The research report provide an overview of the current size and growth of the Mobile C-arm Machine market. It may include historical data, market segmentation by Type (e.g., 2D, 3D), and regional breakdowns.

Market Drivers and Challenges: The report can identify and analyse the factors driving the growth of the Mobile C-arm Machine market, such as government regulations,



environmental concerns, technological advancements, and changing consumer preferences. It can also highlight the challenges faced by the industry, including infrastructure limitations, range anxiety, and high upfront costs.

Competitive Landscape: The research report provides analysis of the competitive landscape within the Mobile C-arm Machine market. It includes profiles of key players, their market share, strategies, and product offerings. The report can also highlight emerging players and their potential impact on the market.

Technological Developments: The research report can delve into the latest technological developments in the Mobile C-arm Machine industry. This include advancements in Mobile C-arm Machine technology, Mobile C-arm Machine new entrants, Mobile C-arm Machine new investment, and other innovations that are shaping the future of Mobile C-arm Machine.

Downstream Procumbent Preference: The report can shed light on customer procumbent behaviour and adoption trends in the Mobile C-arm Machine market. It includes factors influencing customer ' purchasing decisions, preferences for Mobile C-arm Machine product.

Government Policies and Incentives: The research report analyse the impact of government policies and incentives on the Mobile C-arm Machine market. This may include an assessment of regulatory frameworks, subsidies, tax incentives, and other measures aimed at promoting Mobile C-arm Machine market. The report also evaluates the effectiveness of these policies in driving market growth.

Environmental Impact and Sustainability: The research report assess the environmental impact and sustainability aspects of the Mobile C-arm Machine market.

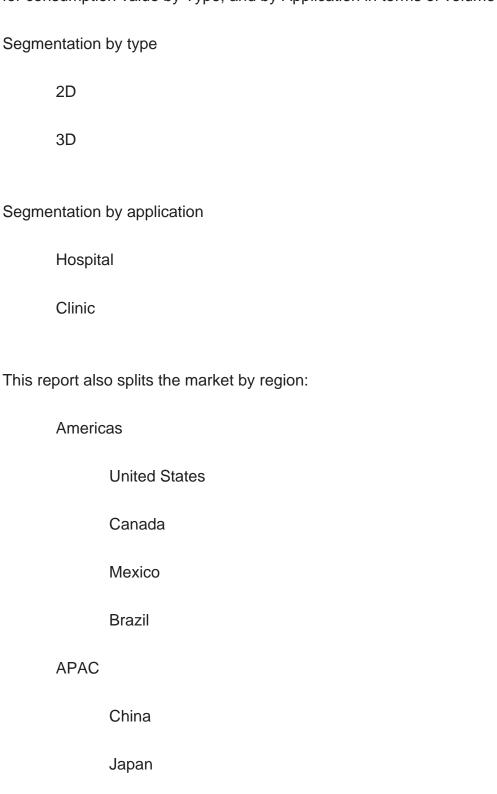
Market Forecasts and Future Outlook: Based on the analysis conducted, the research report provide market forecasts and outlook for the Mobile C-arm Machine industry. This includes projections of market size, growth rates, regional trends, and predictions on technological advancements and policy developments.

Recommendations and Opportunities: The report conclude with recommendations for industry stakeholders, policymakers, and investors. It highlights potential opportunities for market players to capitalize on emerging trends, overcome challenges, and contribute to the growth and development of the Mobile C-arm Machine market.




Market Segmentation:

Mobile C-arm Machine market is split by Type and by Application. For the period 2019-2030, the growth among segments provides accurate calculations and forecasts for consumption value by Type, and by Application in terms of volume and value.



Korea



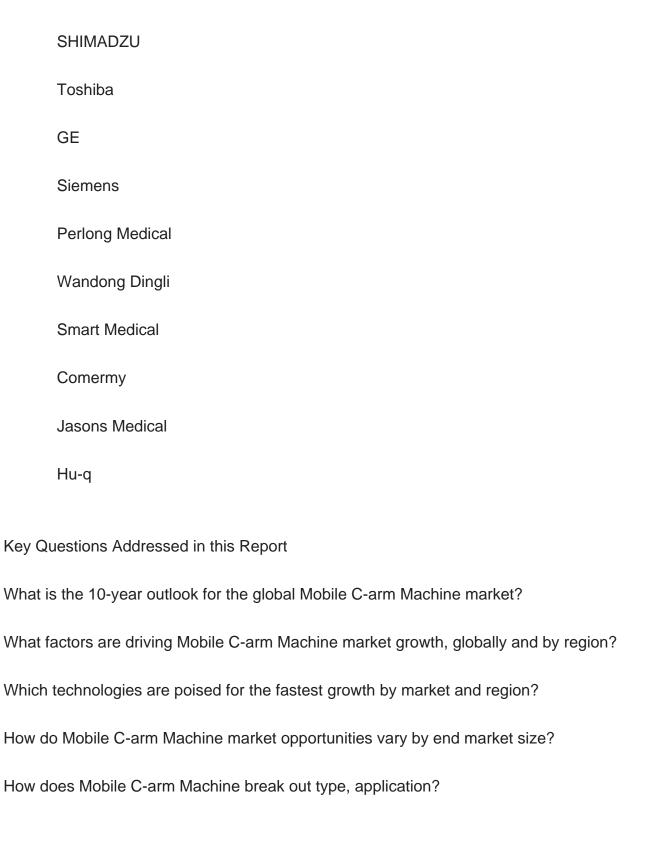


The below companies that are profiled have been selected based on inputs gathered from primary experts and analyzing the company's coverage, product portfolio, its market penetration.

Philips

Ziehm







Contents

1 SCOPE OF THE REPORT

- 1.1 Market Introduction
- 1.2 Years Considered
- 1.3 Research Objectives
- 1.4 Market Research Methodology
- 1.5 Research Process and Data Source
- 1.6 Economic Indicators
- 1.7 Currency Considered
- 1.8 Market Estimation Caveats

2 EXECUTIVE SUMMARY

- 2.1 World Market Overview
 - 2.1.1 Global Mobile C-arm Machine Annual Sales 2019-2030
- 2.1.2 World Current & Future Analysis for Mobile C-arm Machine by Geographic Region, 2019, 2023 & 2030
- 2.1.3 World Current & Future Analysis for Mobile C-arm Machine by Country/Region, 2019, 2023 & 2030
- 2.2 Mobile C-arm Machine Segment by Type
 - 2.2.1 2D
 - 2.2.2 3D
- 2.3 Mobile C-arm Machine Sales by Type
 - 2.3.1 Global Mobile C-arm Machine Sales Market Share by Type (2019-2024)
 - 2.3.2 Global Mobile C-arm Machine Revenue and Market Share by Type (2019-2024)
 - 2.3.3 Global Mobile C-arm Machine Sale Price by Type (2019-2024)
- 2.4 Mobile C-arm Machine Segment by Application
 - 2.4.1 Hospital
 - 2.4.2 Clinic
- 2.5 Mobile C-arm Machine Sales by Application
 - 2.5.1 Global Mobile C-arm Machine Sale Market Share by Application (2019-2024)
- 2.5.2 Global Mobile C-arm Machine Revenue and Market Share by Application (2019-2024)
 - 2.5.3 Global Mobile C-arm Machine Sale Price by Application (2019-2024)

3 GLOBAL MOBILE C-ARM MACHINE BY COMPANY



- 3.1 Global Mobile C-arm Machine Breakdown Data by Company
 - 3.1.1 Global Mobile C-arm Machine Annual Sales by Company (2019-2024)
 - 3.1.2 Global Mobile C-arm Machine Sales Market Share by Company (2019-2024)
- 3.2 Global Mobile C-arm Machine Annual Revenue by Company (2019-2024)
 - 3.2.1 Global Mobile C-arm Machine Revenue by Company (2019-2024)
- 3.2.2 Global Mobile C-arm Machine Revenue Market Share by Company (2019-2024)
- 3.3 Global Mobile C-arm Machine Sale Price by Company
- 3.4 Key Manufacturers Mobile C-arm Machine Producing Area Distribution, Sales Area, Product Type
- 3.4.1 Key Manufacturers Mobile C-arm Machine Product Location Distribution
- 3.4.2 Players Mobile C-arm Machine Products Offered
- 3.5 Market Concentration Rate Analysis
 - 3.5.1 Competition Landscape Analysis
 - 3.5.2 Concentration Ratio (CR3, CR5 and CR10) & (2019-2024)
- 3.6 New Products and Potential Entrants
- 3.7 Mergers & Acquisitions, Expansion

4 WORLD HISTORIC REVIEW FOR MOBILE C-ARM MACHINE BY GEOGRAPHIC REGION

- 4.1 World Historic Mobile C-arm Machine Market Size by Geographic Region (2019-2024)
- 4.1.1 Global Mobile C-arm Machine Annual Sales by Geographic Region (2019-2024)
- 4.1.2 Global Mobile C-arm Machine Annual Revenue by Geographic Region (2019-2024)
- 4.2 World Historic Mobile C-arm Machine Market Size by Country/Region (2019-2024)
 - 4.2.1 Global Mobile C-arm Machine Annual Sales by Country/Region (2019-2024)
 - 4.2.2 Global Mobile C-arm Machine Annual Revenue by Country/Region (2019-2024)
- 4.3 Americas Mobile C-arm Machine Sales Growth
- 4.4 APAC Mobile C-arm Machine Sales Growth
- 4.5 Europe Mobile C-arm Machine Sales Growth
- 4.6 Middle East & Africa Mobile C-arm Machine Sales Growth

5 AMERICAS

- 5.1 Americas Mobile C-arm Machine Sales by Country
 - 5.1.1 Americas Mobile C-arm Machine Sales by Country (2019-2024)
 - 5.1.2 Americas Mobile C-arm Machine Revenue by Country (2019-2024)
- 5.2 Americas Mobile C-arm Machine Sales by Type



- 5.3 Americas Mobile C-arm Machine Sales by Application
- 5.4 United States
- 5.5 Canada
- 5.6 Mexico
- 5.7 Brazil

6 APAC

- 6.1 APAC Mobile C-arm Machine Sales by Region
 - 6.1.1 APAC Mobile C-arm Machine Sales by Region (2019-2024)
 - 6.1.2 APAC Mobile C-arm Machine Revenue by Region (2019-2024)
- 6.2 APAC Mobile C-arm Machine Sales by Type
- 6.3 APAC Mobile C-arm Machine Sales by Application
- 6.4 China
- 6.5 Japan
- 6.6 South Korea
- 6.7 Southeast Asia
- 6.8 India
- 6.9 Australia
- 6.10 China Taiwan

7 EUROPE

- 7.1 Europe Mobile C-arm Machine by Country
 - 7.1.1 Europe Mobile C-arm Machine Sales by Country (2019-2024)
 - 7.1.2 Europe Mobile C-arm Machine Revenue by Country (2019-2024)
- 7.2 Europe Mobile C-arm Machine Sales by Type
- 7.3 Europe Mobile C-arm Machine Sales by Application
- 7.4 Germany
- 7.5 France
- 7.6 UK
- 7.7 Italy
- 7.8 Russia

8 MIDDLE EAST & AFRICA

- 8.1 Middle East & Africa Mobile C-arm Machine by Country
- 8.1.1 Middle East & Africa Mobile C-arm Machine Sales by Country (2019-2024)
- 8.1.2 Middle East & Africa Mobile C-arm Machine Revenue by Country (2019-2024)



- 8.2 Middle East & Africa Mobile C-arm Machine Sales by Type
- 8.3 Middle East & Africa Mobile C-arm Machine Sales by Application
- 8.4 Egypt
- 8.5 South Africa
- 8.6 Israel
- 8.7 Turkey
- 8.8 GCC Countries

9 MARKET DRIVERS, CHALLENGES AND TRENDS

- 9.1 Market Drivers & Growth Opportunities
- 9.2 Market Challenges & Risks
- 9.3 Industry Trends

10 MANUFACTURING COST STRUCTURE ANALYSIS

- 10.1 Raw Material and Suppliers
- 10.2 Manufacturing Cost Structure Analysis of Mobile C-arm Machine
- 10.3 Manufacturing Process Analysis of Mobile C-arm Machine
- 10.4 Industry Chain Structure of Mobile C-arm Machine

11 MARKETING, DISTRIBUTORS AND CUSTOMER

- 11.1 Sales Channel
 - 11.1.1 Direct Channels
 - 11.1.2 Indirect Channels
- 11.2 Mobile C-arm Machine Distributors
- 11.3 Mobile C-arm Machine Customer

12 WORLD FORECAST REVIEW FOR MOBILE C-ARM MACHINE BY GEOGRAPHIC REGION

- 12.1 Global Mobile C-arm Machine Market Size Forecast by Region
 - 12.1.1 Global Mobile C-arm Machine Forecast by Region (2025-2030)
- 12.1.2 Global Mobile C-arm Machine Annual Revenue Forecast by Region (2025-2030)
- 12.2 Americas Forecast by Country
- 12.3 APAC Forecast by Region
- 12.4 Europe Forecast by Country



- 12.5 Middle East & Africa Forecast by Country
- 12.6 Global Mobile C-arm Machine Forecast by Type
- 12.7 Global Mobile C-arm Machine Forecast by Application

13 KEY PLAYERS ANALYSIS

- 13.1 Philips
 - 13.1.1 Philips Company Information
 - 13.1.2 Philips Mobile C-arm Machine Product Portfolios and Specifications
- 13.1.3 Philips Mobile C-arm Machine Sales, Revenue, Price and Gross Margin (2019-2024)
 - 13.1.4 Philips Main Business Overview
 - 13.1.5 Philips Latest Developments
- 13.2 Ziehm
 - 13.2.1 Ziehm Company Information
 - 13.2.2 Ziehm Mobile C-arm Machine Product Portfolios and Specifications
- 13.2.3 Ziehm Mobile C-arm Machine Sales, Revenue, Price and Gross Margin (2019-2024)
 - 13.2.4 Ziehm Main Business Overview
 - 13.2.5 Ziehm Latest Developments
- 13.3 SHIMADZU
 - 13.3.1 SHIMADZU Company Information
 - 13.3.2 SHIMADZU Mobile C-arm Machine Product Portfolios and Specifications
- 13.3.3 SHIMADZU Mobile C-arm Machine Sales, Revenue, Price and Gross Margin (2019-2024)
 - 13.3.4 SHIMADZU Main Business Overview
 - 13.3.5 SHIMADZU Latest Developments
- 13.4 Toshiba
 - 13.4.1 Toshiba Company Information
 - 13.4.2 Toshiba Mobile C-arm Machine Product Portfolios and Specifications
- 13.4.3 Toshiba Mobile C-arm Machine Sales, Revenue, Price and Gross Margin (2019-2024)
 - 13.4.4 Toshiba Main Business Overview
 - 13.4.5 Toshiba Latest Developments
- 13.5 GE
 - 13.5.1 GE Company Information
 - 13.5.2 GE Mobile C-arm Machine Product Portfolios and Specifications
- 13.5.3 GE Mobile C-arm Machine Sales, Revenue, Price and Gross Margin (2019-2024)



- 13.5.4 GE Main Business Overview
- 13.5.5 GE Latest Developments
- 13.6 Siemens
- 13.6.1 Siemens Company Information
- 13.6.2 Siemens Mobile C-arm Machine Product Portfolios and Specifications
- 13.6.3 Siemens Mobile C-arm Machine Sales, Revenue, Price and Gross Margin (2019-2024)
 - 13.6.4 Siemens Main Business Overview
 - 13.6.5 Siemens Latest Developments
- 13.7 Perlong Medical
 - 13.7.1 Perlong Medical Company Information
 - 13.7.2 Perlong Medical Mobile C-arm Machine Product Portfolios and Specifications
- 13.7.3 Perlong Medical Mobile C-arm Machine Sales, Revenue, Price and Gross Margin (2019-2024)
 - 13.7.4 Perlong Medical Main Business Overview
 - 13.7.5 Perlong Medical Latest Developments
- 13.8 Wandong Dingli
 - 13.8.1 Wandong Dingli Company Information
 - 13.8.2 Wandong Dingli Mobile C-arm Machine Product Portfolios and Specifications
- 13.8.3 Wandong Dingli Mobile C-arm Machine Sales, Revenue, Price and Gross Margin (2019-2024)
 - 13.8.4 Wandong Dingli Main Business Overview
 - 13.8.5 Wandong Dingli Latest Developments
- 13.9 Smart Medical
 - 13.9.1 Smart Medical Company Information
 - 13.9.2 Smart Medical Mobile C-arm Machine Product Portfolios and Specifications
- 13.9.3 Smart Medical Mobile C-arm Machine Sales, Revenue, Price and Gross Margin (2019-2024)
 - 13.9.4 Smart Medical Main Business Overview
 - 13.9.5 Smart Medical Latest Developments
- 13.10 Comermy
 - 13.10.1 Comermy Company Information
 - 13.10.2 Comermy Mobile C-arm Machine Product Portfolios and Specifications
- 13.10.3 Comermy Mobile C-arm Machine Sales, Revenue, Price and Gross Margin (2019-2024)
 - 13.10.4 Comermy Main Business Overview
 - 13.10.5 Comermy Latest Developments
- 13.11 Jasons Medical
- 13.11.1 Jasons Medical Company Information



- 13.11.2 Jasons Medical Mobile C-arm Machine Product Portfolios and Specifications
- 13.11.3 Jasons Medical Mobile C-arm Machine Sales, Revenue, Price and Gross Margin (2019-2024)
 - 13.11.4 Jasons Medical Main Business Overview
 - 13.11.5 Jasons Medical Latest Developments
- 13.12 Hu-q
 - 13.12.1 Hu-q Company Information
 - 13.12.2 Hu-q Mobile C-arm Machine Product Portfolios and Specifications
- 13.12.3 Hu-q Mobile C-arm Machine Sales, Revenue, Price and Gross Margin (2019-2024)
 - 13.12.4 Hu-q Main Business Overview
 - 13.12.5 Hu-q Latest Developments

14 RESEARCH FINDINGS AND CONCLUSION



List Of Tables

LIST OF TABLES

- Table 1. Mobile C-arm Machine Annual Sales CAGR by Geographic Region (2019,
- 2023 & 2030) & (\$ millions)
- Table 2. Mobile C-arm Machine Annual Sales CAGR by Country/Region (2019, 2023 &
- 2030) & (\$ millions)
- Table 3. Major Players of 2D
- Table 4. Major Players of 3D
- Table 5. Global Mobile C-arm Machine Sales by Type (2019-2024) & (K Units)
- Table 6. Global Mobile C-arm Machine Sales Market Share by Type (2019-2024)
- Table 7. Global Mobile C-arm Machine Revenue by Type (2019-2024) & (\$ million)
- Table 8. Global Mobile C-arm Machine Revenue Market Share by Type (2019-2024)
- Table 9. Global Mobile C-arm Machine Sale Price by Type (2019-2024) & (US\$/Unit)
- Table 10. Global Mobile C-arm Machine Sales by Application (2019-2024) & (K Units)
- Table 11. Global Mobile C-arm Machine Sales Market Share by Application (2019-2024)
- Table 12. Global Mobile C-arm Machine Revenue by Application (2019-2024)
- Table 13. Global Mobile C-arm Machine Revenue Market Share by Application (2019-2024)
- Table 14. Global Mobile C-arm Machine Sale Price by Application (2019-2024) & (US\$/Unit)
- Table 15. Global Mobile C-arm Machine Sales by Company (2019-2024) & (K Units)
- Table 16. Global Mobile C-arm Machine Sales Market Share by Company (2019-2024)
- Table 17. Global Mobile C-arm Machine Revenue by Company (2019-2024) (\$ Millions)
- Table 18. Global Mobile C-arm Machine Revenue Market Share by Company (2019-2024)
- Table 19. Global Mobile C-arm Machine Sale Price by Company (2019-2024) & (US\$/Unit)
- Table 20. Key Manufacturers Mobile C-arm Machine Producing Area Distribution and Sales Area
- Table 21. Players Mobile C-arm Machine Products Offered
- Table 22. Mobile C-arm Machine Concentration Ratio (CR3, CR5 and CR10) & (2019-2024)
- Table 23. New Products and Potential Entrants
- Table 24. Mergers & Acquisitions, Expansion
- Table 25. Global Mobile C-arm Machine Sales by Geographic Region (2019-2024) & (K Units)
- Table 26. Global Mobile C-arm Machine Sales Market Share Geographic Region



(2019-2024)

- Table 27. Global Mobile C-arm Machine Revenue by Geographic Region (2019-2024) & (\$ millions)
- Table 28. Global Mobile C-arm Machine Revenue Market Share by Geographic Region (2019-2024)
- Table 29. Global Mobile C-arm Machine Sales by Country/Region (2019-2024) & (K Units)
- Table 30. Global Mobile C-arm Machine Sales Market Share by Country/Region (2019-2024)
- Table 31. Global Mobile C-arm Machine Revenue by Country/Region (2019-2024) & (\$ millions)
- Table 32. Global Mobile C-arm Machine Revenue Market Share by Country/Region (2019-2024)
- Table 33. Americas Mobile C-arm Machine Sales by Country (2019-2024) & (K Units)
- Table 34. Americas Mobile C-arm Machine Sales Market Share by Country (2019-2024)
- Table 35. Americas Mobile C-arm Machine Revenue by Country (2019-2024) & (\$ Millions)
- Table 36. Americas Mobile C-arm Machine Revenue Market Share by Country (2019-2024)
- Table 37. Americas Mobile C-arm Machine Sales by Type (2019-2024) & (K Units)
- Table 38. Americas Mobile C-arm Machine Sales by Application (2019-2024) & (K Units)
- Table 39. APAC Mobile C-arm Machine Sales by Region (2019-2024) & (K Units)
- Table 40. APAC Mobile C-arm Machine Sales Market Share by Region (2019-2024)
- Table 41. APAC Mobile C-arm Machine Revenue by Region (2019-2024) & (\$ Millions)
- Table 42. APAC Mobile C-arm Machine Revenue Market Share by Region (2019-2024)
- Table 43. APAC Mobile C-arm Machine Sales by Type (2019-2024) & (K Units)
- Table 44. APAC Mobile C-arm Machine Sales by Application (2019-2024) & (K Units)
- Table 45. Europe Mobile C-arm Machine Sales by Country (2019-2024) & (K Units)
- Table 46. Europe Mobile C-arm Machine Sales Market Share by Country (2019-2024)
- Table 47. Europe Mobile C-arm Machine Revenue by Country (2019-2024) & (\$ Millions)
- Table 48. Europe Mobile C-arm Machine Revenue Market Share by Country (2019-2024)
- Table 49. Europe Mobile C-arm Machine Sales by Type (2019-2024) & (K Units)
- Table 50. Europe Mobile C-arm Machine Sales by Application (2019-2024) & (K Units)
- Table 51. Middle East & Africa Mobile C-arm Machine Sales by Country (2019-2024) & (K Units)
- Table 52. Middle East & Africa Mobile C-arm Machine Sales Market Share by Country



(2019-2024)

Table 53. Middle East & Africa Mobile C-arm Machine Revenue by Country (2019-2024) & (\$ Millions)

Table 54. Middle East & Africa Mobile C-arm Machine Revenue Market Share by Country (2019-2024)

Table 55. Middle East & Africa Mobile C-arm Machine Sales by Type (2019-2024) & (K Units)

Table 56. Middle East & Africa Mobile C-arm Machine Sales by Application (2019-2024) & (K Units)

Table 57. Key Market Drivers & Growth Opportunities of Mobile C-arm Machine

Table 58. Key Market Challenges & Risks of Mobile C-arm Machine

Table 59. Key Industry Trends of Mobile C-arm Machine

Table 60. Mobile C-arm Machine Raw Material

Table 61. Key Suppliers of Raw Materials

Table 62. Mobile C-arm Machine Distributors List

Table 63. Mobile C-arm Machine Customer List

Table 64. Global Mobile C-arm Machine Sales Forecast by Region (2025-2030) & (K Units)

Table 65. Global Mobile C-arm Machine Revenue Forecast by Region (2025-2030) & (\$ millions)

Table 66. Americas Mobile C-arm Machine Sales Forecast by Country (2025-2030) & (K Units)

Table 67. Americas Mobile C-arm Machine Revenue Forecast by Country (2025-2030) & (\$ millions)

Table 68. APAC Mobile C-arm Machine Sales Forecast by Region (2025-2030) & (K Units)

Table 69. APAC Mobile C-arm Machine Revenue Forecast by Region (2025-2030) & (\$ millions)

Table 70. Europe Mobile C-arm Machine Sales Forecast by Country (2025-2030) & (K Units)

Table 71. Europe Mobile C-arm Machine Revenue Forecast by Country (2025-2030) & (\$ millions)

Table 72. Middle East & Africa Mobile C-arm Machine Sales Forecast by Country (2025-2030) & (K Units)

Table 73. Middle East & Africa Mobile C-arm Machine Revenue Forecast by Country (2025-2030) & (\$ millions)

Table 74. Global Mobile C-arm Machine Sales Forecast by Type (2025-2030) & (K Units)

Table 75. Global Mobile C-arm Machine Revenue Forecast by Type (2025-2030) & (\$



Millions)

Table 76. Global Mobile C-arm Machine Sales Forecast by Application (2025-2030) & (K Units)

Table 77. Global Mobile C-arm Machine Revenue Forecast by Application (2025-2030) & (\$ Millions)

Table 78. Philips Basic Information, Mobile C-arm Machine Manufacturing Base, Sales Area and Its Competitors

Table 79. Philips Mobile C-arm Machine Product Portfolios and Specifications

Table 80. Philips Mobile C-arm Machine Sales (K Units), Revenue (\$ Million), Price (US\$/Unit) and Gross Margin (2019-2024)

Table 81. Philips Main Business

Table 82. Philips Latest Developments

Table 83. Ziehm Basic Information, Mobile C-arm Machine Manufacturing Base, Sales Area and Its Competitors

Table 84. Ziehm Mobile C-arm Machine Product Portfolios and Specifications

Table 85. Ziehm Mobile C-arm Machine Sales (K Units), Revenue (\$ Million), Price (US\$/Unit) and Gross Margin (2019-2024)

Table 86. Ziehm Main Business

Table 87. Ziehm Latest Developments

Table 88. SHIMADZU Basic Information, Mobile C-arm Machine Manufacturing Base, Sales Area and Its Competitors

Table 89. SHIMADZU Mobile C-arm Machine Product Portfolios and Specifications

Table 90. SHIMADZU Mobile C-arm Machine Sales (K Units), Revenue (\$ Million), Price (US\$/Unit) and Gross Margin (2019-2024)

Table 91. SHIMADZU Main Business

Table 92. SHIMADZU Latest Developments

Table 93. Toshiba Basic Information, Mobile C-arm Machine Manufacturing Base, Sales Area and Its Competitors

Table 94. Toshiba Mobile C-arm Machine Product Portfolios and Specifications

Table 95. Toshiba Mobile C-arm Machine Sales (K Units), Revenue (\$ Million), Price (US\$/Unit) and Gross Margin (2019-2024)

Table 96. Toshiba Main Business

Table 97. Toshiba Latest Developments

Table 98. GE Basic Information, Mobile C-arm Machine Manufacturing Base, Sales Area and Its Competitors

Table 99. GE Mobile C-arm Machine Product Portfolios and Specifications

Table 100. GE Mobile C-arm Machine Sales (K Units), Revenue (\$ Million), Price (US\$/Unit) and Gross Margin (2019-2024)

Table 101. GE Main Business



Table 102. GE Latest Developments

Table 103. Siemens Basic Information, Mobile C-arm Machine Manufacturing Base,

Sales Area and Its Competitors

Table 104. Siemens Mobile C-arm Machine Product Portfolios and Specifications

Table 105. Siemens Mobile C-arm Machine Sales (K Units), Revenue (\$ Million), Price

(US\$/Unit) and Gross Margin (2019-2024)

Table 106. Siemens Main Business

Table 107. Siemens Latest Developments

Table 108. Perlong Medical Basic Information, Mobile C-arm Machine Manufacturing

Base, Sales Area and Its Competitors

Table 109. Perlong Medical Mobile C-arm Machine Product Portfolios and

Specifications

Table 110. Perlong Medical Mobile C-arm Machine Sales (K Units), Revenue (\$ Million),

Price (US\$/Unit) and Gross Margin (2019-2024)

Table 111. Perlong Medical Main Business

Table 112. Perlong Medical Latest Developments

Table 113. Wandong Dingli Basic Information, Mobile C-arm Machine Manufacturing

Base, Sales Area and Its Competitors

Table 114. Wandong Dingli Mobile C-arm Machine Product Portfolios and Specifications

Table 115. Wandong Dingli Mobile C-arm Machine Sales (K Units), Revenue (\$ Million),

Price (US\$/Unit) and Gross Margin (2019-2024)

Table 116. Wandong Dingli Main Business

Table 117. Wandong Dingli Latest Developments

Table 118. Smart Medical Basic Information, Mobile C-arm Machine Manufacturing

Base, Sales Area and Its Competitors

Table 119. Smart Medical Mobile C-arm Machine Product Portfolios and Specifications

Table 120. Smart Medical Mobile C-arm Machine Sales (K Units), Revenue (\$ Million),

Price (US\$/Unit) and Gross Margin (2019-2024)

Table 121. Smart Medical Main Business

Table 122. Smart Medical Latest Developments

Table 123. Comermy Basic Information, Mobile C-arm Machine Manufacturing Base,

Sales Area and Its Competitors

Table 124. Comermy Mobile C-arm Machine Product Portfolios and Specifications

Table 125. Comermy Mobile C-arm Machine Sales (K Units), Revenue (\$ Million), Price

(US\$/Unit) and Gross Margin (2019-2024)

Table 126. Comermy Main Business

Table 127. Comermy Latest Developments

Table 128. Jasons Medical Basic Information, Mobile C-arm Machine Manufacturing

Base, Sales Area and Its Competitors



Table 129. Jasons Medical Mobile C-arm Machine Product Portfolios and Specifications

Table 130. Jasons Medical Mobile C-arm Machine Sales (K Units), Revenue (\$ Million),

Price (US\$/Unit) and Gross Margin (2019-2024)

Table 131. Jasons Medical Main Business

Table 132. Jasons Medical Latest Developments

Table 133. Hu-q Basic Information, Mobile C-arm Machine Manufacturing Base, Sales Area and Its Competitors

Table 134. Hu-q Mobile C-arm Machine Product Portfolios and Specifications

Table 135. Hu-q Mobile C-arm Machine Sales (K Units), Revenue (\$ Million), Price

(US\$/Unit) and Gross Margin (2019-2024)

Table 136. Hu-q Main Business

Table 137. Hu-q Latest Developments



List Of Figures

LIST OF FIGURES

- Figure 1. Picture of Mobile C-arm Machine
- Figure 2. Mobile C-arm Machine Report Years Considered
- Figure 3. Research Objectives
- Figure 4. Research Methodology
- Figure 5. Research Process and Data Source
- Figure 6. Global Mobile C-arm Machine Sales Growth Rate 2019-2030 (K Units)
- Figure 7. Global Mobile C-arm Machine Revenue Growth Rate 2019-2030 (\$ Millions)
- Figure 8. Mobile C-arm Machine Sales by Region (2019, 2023 & 2030) & (\$ Millions)
- Figure 9. Product Picture of 2D
- Figure 10. Product Picture of 3D
- Figure 11. Global Mobile C-arm Machine Sales Market Share by Type in 2023
- Figure 12. Global Mobile C-arm Machine Revenue Market Share by Type (2019-2024)
- Figure 13. Mobile C-arm Machine Consumed in Hospital
- Figure 14. Global Mobile C-arm Machine Market: Hospital (2019-2024) & (K Units)
- Figure 15. Mobile C-arm Machine Consumed in Clinic
- Figure 16. Global Mobile C-arm Machine Market: Clinic (2019-2024) & (K Units)
- Figure 17. Global Mobile C-arm Machine Sales Market Share by Application (2023)
- Figure 18. Global Mobile C-arm Machine Revenue Market Share by Application in 2023
- Figure 19. Mobile C-arm Machine Sales Market by Company in 2023 (K Units)
- Figure 20. Global Mobile C-arm Machine Sales Market Share by Company in 2023
- Figure 21. Mobile C-arm Machine Revenue Market by Company in 2023 (\$ Million)
- Figure 22. Global Mobile C-arm Machine Revenue Market Share by Company in 2023
- Figure 23. Global Mobile C-arm Machine Sales Market Share by Geographic Region (2019-2024)
- Figure 24. Global Mobile C-arm Machine Revenue Market Share by Geographic Region in 2023
- Figure 25. Americas Mobile C-arm Machine Sales 2019-2024 (K Units)
- Figure 26. Americas Mobile C-arm Machine Revenue 2019-2024 (\$ Millions)
- Figure 27. APAC Mobile C-arm Machine Sales 2019-2024 (K Units)
- Figure 28. APAC Mobile C-arm Machine Revenue 2019-2024 (\$ Millions)
- Figure 29. Europe Mobile C-arm Machine Sales 2019-2024 (K Units)
- Figure 30. Europe Mobile C-arm Machine Revenue 2019-2024 (\$ Millions)
- Figure 31. Middle East & Africa Mobile C-arm Machine Sales 2019-2024 (K Units)
- Figure 32. Middle East & Africa Mobile C-arm Machine Revenue 2019-2024 (\$ Millions)
- Figure 33. Americas Mobile C-arm Machine Sales Market Share by Country in 2023



- Figure 34. Americas Mobile C-arm Machine Revenue Market Share by Country in 2023
- Figure 35. Americas Mobile C-arm Machine Sales Market Share by Type (2019-2024)
- Figure 36. Americas Mobile C-arm Machine Sales Market Share by Application (2019-2024)
- Figure 37. United States Mobile C-arm Machine Revenue Growth 2019-2024 (\$ Millions)
- Figure 38. Canada Mobile C-arm Machine Revenue Growth 2019-2024 (\$ Millions)
- Figure 39. Mexico Mobile C-arm Machine Revenue Growth 2019-2024 (\$ Millions)
- Figure 40. Brazil Mobile C-arm Machine Revenue Growth 2019-2024 (\$ Millions)
- Figure 41. APAC Mobile C-arm Machine Sales Market Share by Region in 2023
- Figure 42. APAC Mobile C-arm Machine Revenue Market Share by Regions in 2023
- Figure 43. APAC Mobile C-arm Machine Sales Market Share by Type (2019-2024)
- Figure 44. APAC Mobile C-arm Machine Sales Market Share by Application (2019-2024)
- Figure 45. China Mobile C-arm Machine Revenue Growth 2019-2024 (\$ Millions)
- Figure 46. Japan Mobile C-arm Machine Revenue Growth 2019-2024 (\$ Millions)
- Figure 47. South Korea Mobile C-arm Machine Revenue Growth 2019-2024 (\$ Millions)
- Figure 48. Southeast Asia Mobile C-arm Machine Revenue Growth 2019-2024 (\$ Millions)
- Figure 49. India Mobile C-arm Machine Revenue Growth 2019-2024 (\$ Millions)
- Figure 50. Australia Mobile C-arm Machine Revenue Growth 2019-2024 (\$ Millions)
- Figure 51. China Taiwan Mobile C-arm Machine Revenue Growth 2019-2024 (\$ Millions)
- Figure 52. Europe Mobile C-arm Machine Sales Market Share by Country in 2023
- Figure 53. Europe Mobile C-arm Machine Revenue Market Share by Country in 2023
- Figure 54. Europe Mobile C-arm Machine Sales Market Share by Type (2019-2024)
- Figure 55. Europe Mobile C-arm Machine Sales Market Share by Application (2019-2024)
- Figure 56. Germany Mobile C-arm Machine Revenue Growth 2019-2024 (\$ Millions)
- Figure 57. France Mobile C-arm Machine Revenue Growth 2019-2024 (\$ Millions)
- Figure 58. UK Mobile C-arm Machine Revenue Growth 2019-2024 (\$ Millions)
- Figure 59. Italy Mobile C-arm Machine Revenue Growth 2019-2024 (\$ Millions)
- Figure 60. Russia Mobile C-arm Machine Revenue Growth 2019-2024 (\$ Millions)
- Figure 61. Middle East & Africa Mobile C-arm Machine Sales Market Share by Country in 2023
- Figure 62. Middle East & Africa Mobile C-arm Machine Revenue Market Share by Country in 2023
- Figure 63. Middle East & Africa Mobile C-arm Machine Sales Market Share by Type (2019-2024)



- Figure 64. Middle East & Africa Mobile C-arm Machine Sales Market Share by Application (2019-2024)
- Figure 65. Egypt Mobile C-arm Machine Revenue Growth 2019-2024 (\$ Millions)
- Figure 66. South Africa Mobile C-arm Machine Revenue Growth 2019-2024 (\$ Millions)
- Figure 67. Israel Mobile C-arm Machine Revenue Growth 2019-2024 (\$ Millions)
- Figure 68. Turkey Mobile C-arm Machine Revenue Growth 2019-2024 (\$ Millions)
- Figure 69. GCC Country Mobile C-arm Machine Revenue Growth 2019-2024 (\$ Millions)
- Figure 70. Manufacturing Cost Structure Analysis of Mobile C-arm Machine in 2023
- Figure 71. Manufacturing Process Analysis of Mobile C-arm Machine
- Figure 72. Industry Chain Structure of Mobile C-arm Machine
- Figure 73. Channels of Distribution
- Figure 74. Global Mobile C-arm Machine Sales Market Forecast by Region (2025-2030)
- Figure 75. Global Mobile C-arm Machine Revenue Market Share Forecast by Region (2025-2030)
- Figure 76. Global Mobile C-arm Machine Sales Market Share Forecast by Type (2025-2030)
- Figure 77. Global Mobile C-arm Machine Revenue Market Share Forecast by Type (2025-2030)
- Figure 78. Global Mobile C-arm Machine Sales Market Share Forecast by Application (2025-2030)
- Figure 79. Global Mobile C-arm Machine Revenue Market Share Forecast by Application (2025-2030)



I would like to order

Product name: Global Mobile C-arm Machine Market Growth 2024-2030 Product link: https://marketpublishers.com/r/G9778E6D211FEN.html

Price: US\$ 3,660.00 (Single User License / Electronic Delivery)

If you want to order Corporate License or Hard Copy, please, contact our Customer

Service:

info@marketpublishers.com

Payment

To pay by Credit Card (Visa, MasterCard, American Express, PayPal), please, click button on product page https://marketpublishers.com/r/G9778E6D211FEN.html

To pay by Wire Transfer, please, fill in your contact details in the form below:

First name:	
Last name:	
Email:	
Company:	
Address:	
City:	
Zip code:	
Country:	
Tel:	
Fax:	
Your message:	
	**All fields are required
	Custumer signature

Please, note that by ordering from marketpublishers.com you are agreeing to our Terms & Conditions at https://marketpublishers.com/docs/terms.html

To place an order via fax simply print this form, fill in the information below and fax the completed form to +44 20 7900 3970