

Global Mirror Heaters Market Growth 2019-2024

https://marketpublishers.com/r/GE7D1DA551FEN.html

Date: January 2019

Pages: 158

Price: US\$ 3,660.00 (Single User License)

ID: GE7D1DA551FEN

Abstracts

The report requires updating with new data and is sent in 48 hours after order is placed.

Mirror Heaters not only heats the mirror, making it always fog-free, but also heats the entire bathroom and bedroom.

According to this study, over the next five years the Mirror Heaters market will register a xx% CAGR in terms of revenue, the global market size will reach US\$ xx million by 2024, from US\$ xx million in 2017. In particular, this report presents the global market share (sales and revenue) of key companies in Mirror Heaters business, shared in Chapter 3.

This report presents a comprehensive overview, market shares, and growth opportunities of Mirror Heaters market by product type, application, key manufacturers and key regions and countries.

This study considers the Mirror Heaters value and volume generated from the sales of the following segments:

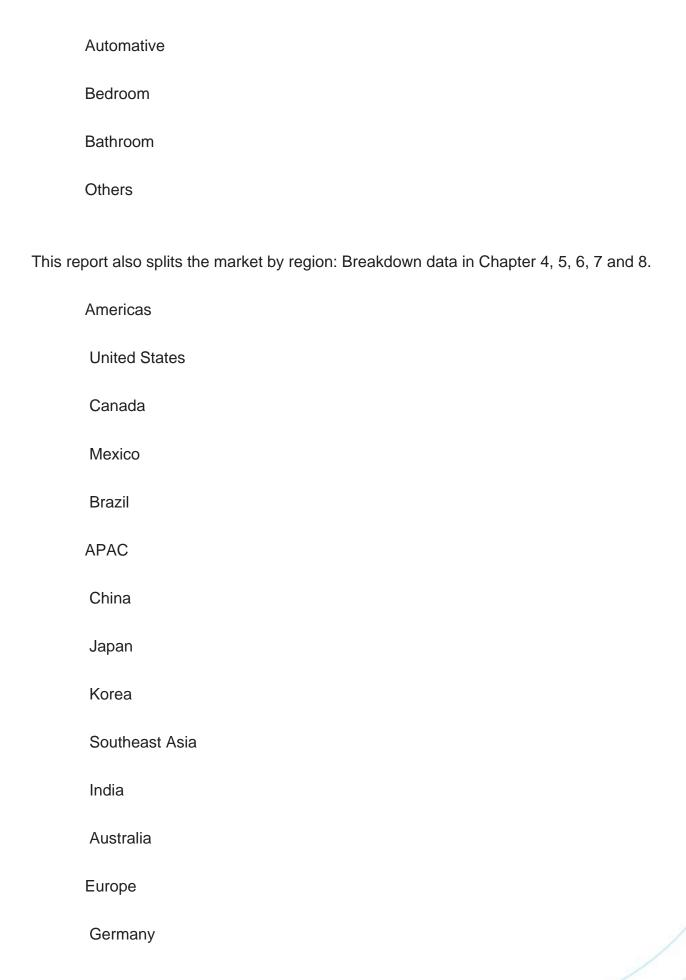
Segmentation by product type: breakdown data from 2013 to 2018, in Section 2.3; and forecast to 2024 in section 11.7.

Infrared Type

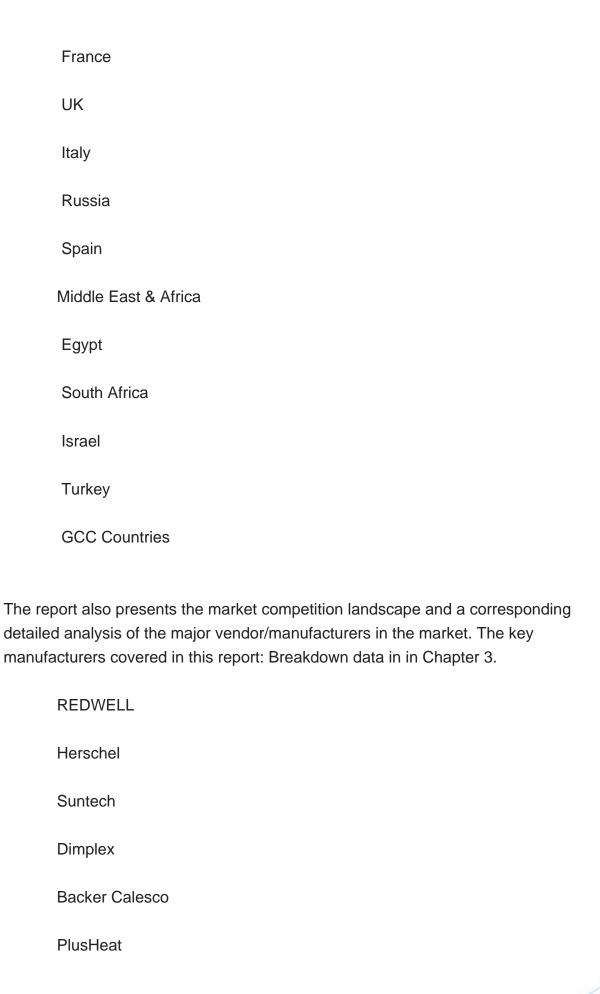
Traditional Type

Segmentation by application: breakdown data from 2013 to 2018, in Section 2.4; and forecast to 2024 in section 11.8.














In addition, this report discusses the key drivers influencing market growth, opportunities, the challenges and the risks faced by key manufacturers and the market as a whole. It also analyzes key emerging trends and their impact on present and future development.

Research objectives

To study and analyze the global Mirror Heaters consumption (value & volume) by key regions/countries, product type and application, history data from 2013 to 2017, and forecast to 2024.

To understand the structure of Mirror Heaters market by identifying its various subsegments.

Focuses on the key global Mirror Heaters manufacturers, to define, describe and analyze the sales volume, value, market share, market competition landscape, SWOT analysis and development plans in next few years.

To analyze the Mirror Heaters with respect to individual growth trends, future prospects, and their contribution to the total market.



To share detailed information about the key factors influencing the growth of the market (growth potential, opportunities, drivers, industry-specific challenges and risks).

To project the consumption of Mirror Heaters submarkets, with respect to key regions (along with their respective key countries).

To analyze competitive developments such as expansions, agreements, new product launches, and acquisitions in the market.

To strategically profile the key players and comprehensively analyze their growth strategies.



Contents

1 SCOPE OF THE REPORT

- 1.1 Market Introduction
- 1.2 Research Objectives
- 1.3 Years Considered
- 1.4 Market Research Methodology
- 1.5 Economic Indicators
- 1.6 Currency Considered

2 EXECUTIVE SUMMARY

- 2.1 World Market Overview
 - 2.1.1 Global Mirror Heaters Consumption 2013-2023
 - 2.1.2 Mirror Heaters Consumption CAGR by Region
- 2.2 Mirror Heaters Segment by Type
 - 2.2.1 Infrared Type
 - 2.2.2 Traditional Type
- 2.3 Mirror Heaters Consumption by Type
 - 2.3.1 Global Mirror Heaters Consumption Market Share by Type (2013-2018)
 - 2.3.2 Global Mirror Heaters Revenue and Market Share by Type (2013-2018)
 - 2.3.3 Global Mirror Heaters Sale Price by Type (2013-2018)
- 2.4 Mirror Heaters Segment by Application
 - 2.4.1 Automative
 - 2.4.2 Bedroom
 - 2.4.3 Bathroom
 - 2.4.4 Others
- 2.5 Mirror Heaters Consumption by Application
 - 2.5.1 Global Mirror Heaters Consumption Market Share by Application (2013-2018)
 - 2.5.2 Global Mirror Heaters Value and Market Share by Application (2013-2018)
 - 2.5.3 Global Mirror Heaters Sale Price by Application (2013-2018)

3 GLOBAL MIRROR HEATERS BY PLAYERS

- 3.1 Global Mirror Heaters Sales Market Share by Players
 - 3.1.1 Global Mirror Heaters Sales by Players (2016-2018)
 - 3.1.2 Global Mirror Heaters Sales Market Share by Players (2016-2018)
- 3.2 Global Mirror Heaters Revenue Market Share by Players



- 3.2.1 Global Mirror Heaters Revenue by Players (2016-2018)
- 3.2.2 Global Mirror Heaters Revenue Market Share by Players (2016-2018)
- 3.3 Global Mirror Heaters Sale Price by Players
- 3.4 Global Mirror Heaters Manufacturing Base Distribution, Sales Area, Product Types by Players
- 3.4.1 Global Mirror Heaters Manufacturing Base Distribution and Sales Area by Players
 - 3.4.2 Players Mirror Heaters Products Offered
- 3.5 Market Concentration Rate Analysis
 - 3.5.1 Competition Landscape Analysis
 - 3.5.2 Concentration Ratio (CR3, CR5 and CR10) (2016-2018)
- 3.6 New Products and Potential Entrants
- 3.7 Mergers & Acquisitions, Expansion

4 MIRROR HEATERS BY REGIONS

- 4.1 Mirror Heaters by Regions
 - 4.1.1 Global Mirror Heaters Consumption by Regions
 - 4.1.2 Global Mirror Heaters Value by Regions
- 4.2 Americas Mirror Heaters Consumption Growth
- 4.3 APAC Mirror Heaters Consumption Growth
- 4.4 Europe Mirror Heaters Consumption Growth
- 4.5 Middle East & Africa Mirror Heaters Consumption Growth

5 AMERICAS

- 5.1 Americas Mirror Heaters Consumption by Countries
 - 5.1.1 Americas Mirror Heaters Consumption by Countries (2013-2018)
 - 5.1.2 Americas Mirror Heaters Value by Countries (2013-2018)
- 5.2 Americas Mirror Heaters Consumption by Type
- 5.3 Americas Mirror Heaters Consumption by Application
- 5.4 United States
- 5.5 Canada
- 5.6 Mexico
- 5.7 Key Economic Indicators of Few Americas Countries

6 APAC

6.1 APAC Mirror Heaters Consumption by Countries



- 6.1.1 APAC Mirror Heaters Consumption by Countries (2013-2018)
- 6.1.2 APAC Mirror Heaters Value by Countries (2013-2018)
- 6.2 APAC Mirror Heaters Consumption by Type
- 6.3 APAC Mirror Heaters Consumption by Application
- 6.4 China
- 6.5 Japan
- 6.6 Korea
- 6.7 Southeast Asia
- 6.8 India
- 6.9 Australia
- 6.10 Key Economic Indicators of Few APAC Countries

7 EUROPE

- 7.1 Europe Mirror Heaters by Countries
 - 7.1.1 Europe Mirror Heaters Consumption by Countries (2013-2018)
 - 7.1.2 Europe Mirror Heaters Value by Countries (2013-2018)
- 7.2 Europe Mirror Heaters Consumption by Type
- 7.3 Europe Mirror Heaters Consumption by Application
- 7.4 Germany
- 7.5 France
- 7.6 UK
- 7.7 Italy
- 7.8 Russia
- 7.9 Spain
- 7.10 Key Economic Indicators of Few Europe Countries

8 MIDDLE EAST & AFRICA

- 8.1 Middle East & Africa Mirror Heaters by Countries
 - 8.1.1 Middle East & Africa Mirror Heaters Consumption by Countries (2013-2018)
 - 8.1.2 Middle East & Africa Mirror Heaters Value by Countries (2013-2018)
- 8.2 Middle East & Africa Mirror Heaters Consumption by Type
- 8.3 Middle East & Africa Mirror Heaters Consumption by Application
- 8.4 Egypt
- 8.5 South Africa
- 8.6 Israel
- 8.7 Turkey
- 8.8 GCC Countries



9 MARKET DRIVERS, CHALLENGES AND TRENDS

- 9.1 Market Drivers and Impact
 - 9.1.1 Growing Demand from Key Regions
 - 9.1.2 Growing Demand from Key Applications and Potential Industries
- 9.2 Market Challenges and Impact
- 9.3 Market Trends

10 MARKETING, DISTRIBUTORS AND CUSTOMER

- 10.1 Sales Channel
 - 10.1.1 Direct Marketing
 - 10.1.2 Indirect Marketing
- 10.2 Mirror Heaters Distributors
- 10.3 Mirror Heaters Customer

11 GLOBAL MIRROR HEATERS MARKET FORECAST

- 11.1 Global Mirror Heaters Consumption Forecast (2018-2023)
- 11.2 Global Mirror Heaters Forecast by Regions
- 11.2.1 Global Mirror Heaters Forecast by Regions (2018-2023)
- 11.2.2 Global Mirror Heaters Value Forecast by Regions (2018-2023)
- 11.2.3 Americas Consumption Forecast
- 11.2.4 APAC Consumption Forecast
- 11.2.5 Europe Consumption Forecast
- 11.2.6 Middle East & Africa Consumption Forecast
- 11.3 Americas Forecast by Countries
 - 11.3.1 United States Market Forecast
 - 11.3.2 Canada Market Forecast
 - 11.3.3 Mexico Market Forecast
 - 11.3.4 Brazil Market Forecast
- 11.4 APAC Forecast by Countries
 - 11.4.1 China Market Forecast
 - 11.4.2 Japan Market Forecast
 - 11.4.3 Korea Market Forecast
 - 11.4.4 Southeast Asia Market Forecast
 - 11.4.5 India Market Forecast
 - 11.4.6 Australia Market Forecast



- 11.5 Europe Forecast by Countries
 - 11.5.1 Germany Market Forecast
 - 11.5.2 France Market Forecast
 - 11.5.3 UK Market Forecast
 - 11.5.4 Italy Market Forecast
 - 11.5.5 Russia Market Forecast
 - 11.5.6 Spain Market Forecast
- 11.6 Middle East & Africa Forecast by Countries
 - 11.6.1 Egypt Market Forecast
 - 11.6.2 South Africa Market Forecast
 - 11.6.3 Israel Market Forecast
 - 11.6.4 Turkey Market Forecast
 - 11.6.5 GCC Countries Market Forecast
- 11.7 Global Mirror Heaters Forecast by Type
- 11.8 Global Mirror Heaters Forecast by Application

12 KEY PLAYERS ANALYSIS

- 12.1 REDWELL
 - 12.1.1 Company Details
 - 12.1.2 Mirror Heaters Product Offered
 - 12.1.3 REDWELL Mirror Heaters Sales, Revenue, Price and Gross Margin
- (2016-2018)
 - 12.1.4 Main Business Overview
 - 12.1.5 REDWELL News
- 12.2 Herschel
 - 12.2.1 Company Details
 - 12.2.2 Mirror Heaters Product Offered
 - 12.2.3 Herschel Mirror Heaters Sales, Revenue, Price and Gross Margin (2016-2018)
 - 12.2.4 Main Business Overview
 - 12.2.5 Herschel News
- 12.3 Suntech
 - 12.3.1 Company Details
 - 12.3.2 Mirror Heaters Product Offered
 - 12.3.3 Suntech Mirror Heaters Sales, Revenue, Price and Gross Margin (2016-2018)
 - 12.3.4 Main Business Overview
 - 12.3.5 Suntech News
- 12.4 Dimplex
- 12.4.1 Company Details



- 12.4.2 Mirror Heaters Product Offered
- 12.4.3 Dimplex Mirror Heaters Sales, Revenue, Price and Gross Margin (2016-2018)
- 12.4.4 Main Business Overview
- 12.4.5 Dimplex News
- 12.5 Backer Calesco
 - 12.5.1 Company Details
 - 12.5.2 Mirror Heaters Product Offered
- 12.5.3 Backer Calesco Mirror Heaters Sales, Revenue, Price and Gross Margin
- (2016-2018)
 - 12.5.4 Main Business Overview
 - 12.5.5 Backer Calesco News
- 12.6 PlusHeat
 - 12.6.1 Company Details
 - 12.6.2 Mirror Heaters Product Offered
 - 12.6.3 PlusHeat Mirror Heaters Sales, Revenue, Price and Gross Margin (2016-2018)
 - 12.6.4 Main Business Overview
 - 12.6.5 PlusHeat News
- 12.7 Ishizaki
 - 12.7.1 Company Details
 - 12.7.2 Mirror Heaters Product Offered
 - 12.7.3 Ishizaki Mirror Heaters Sales, Revenue, Price and Gross Margin (2016-2018)
 - 12.7.4 Main Business Overview
 - 12.7.5 Ishizaki News
- 12.8 Infralia
 - 12.8.1 Company Details
 - 12.8.2 Mirror Heaters Product Offered
 - 12.8.3 Infralia Mirror Heaters Sales, Revenue, Price and Gross Margin (2016-2018)
 - 12.8.4 Main Business Overview
 - 12.8.5 Infralia News
- **12.9 REHHD**
 - 12.9.1 Company Details
 - 12.9.2 Mirror Heaters Product Offered
 - 12.9.3 REHHD Mirror Heaters Sales, Revenue, Price and Gross Margin (2016-2018)
 - 12.9.4 Main Business Overview
 - 12.9.5 REHHD News
- 12.10 MAGNUM Heating
 - 12.10.1 Company Details
 - 12.10.2 Mirror Heaters Product Offered
- 12.10.3 MAGNUM Heating Mirror Heaters Sales, Revenue, Price and Gross Margin



(2016-2018)

12.10.4 Main Business Overview

12.10.5 MAGNUM Heating News

12.11 Livella

12.12 Mirrorstone

12.13 MIYO

12.14 Greenie

12.15 Byecold Technology

13 RESEARCH FINDINGS AND CONCLUSION



List Of Tables

LIST OF TABLES AND FIGURES

Figure Picture of Mirror Heaters

Table Product Specifications of Mirror Heaters

Figure Mirror Heaters Report Years Considered

Figure Market Research Methodology

Figure Global Mirror Heaters Consumption Growth Rate 2013-2023 (K Units)

Figure Global Mirror Heaters Value Growth Rate 2013-2023 (\$ Millions)

Table Mirror Heaters Consumption CAGR by Region 2013-2023 (\$ Millions)

Figure Product Picture of Infrared Type

Table Major Players of Infrared Type

Figure Product Picture of Traditional Type

Table Major Players of Traditional Type

Table Global Consumption Sales by Type (2013-2018)

Table Global Mirror Heaters Consumption Market Share by Type (2013-2018)

Figure Global Mirror Heaters Consumption Market Share by Type (2013-2018)

Table Global Mirror Heaters Revenue by Type (2013-2018) (\$ million)

Table Global Mirror Heaters Value Market Share by Type (2013-2018) (\$ Millions)

Figure Global Mirror Heaters Value Market Share by Type (2013-2018)

Table Global Mirror Heaters Sale Price by Type (2013-2018)

Figure Mirror Heaters Consumed in Automative

Figure Global Mirror Heaters Market: Automative (2013-2018) (K Units)

Figure Global Mirror Heaters Market: Automative (2013-2018) (\$ Millions)

Figure Global Automative YoY Growth (\$ Millions)

Figure Mirror Heaters Consumed in Bedroom

Figure Global Mirror Heaters Market: Bedroom (2013-2018) (K Units)

Figure Global Mirror Heaters Market: Bedroom (2013-2018) (\$ Millions)

Figure Global Bedroom YoY Growth (\$ Millions)

Figure Mirror Heaters Consumed in Bathroom

Figure Global Mirror Heaters Market: Bathroom (2013-2018) (K Units)

Figure Global Mirror Heaters Market: Bathroom (2013-2018) (\$ Millions)

Figure Global Bathroom YoY Growth (\$ Millions)

Figure Mirror Heaters Consumed in Others

Figure Global Mirror Heaters Market: Others (2013-2018) (K Units)

Figure Global Mirror Heaters Market: Others (2013-2018) (\$ Millions)

Figure Global Others YoY Growth (\$ Millions)

Table Global Consumption Sales by Application (2013-2018)



Table Global Mirror Heaters Consumption Market Share by Application (2013-2018)

Figure Global Mirror Heaters Consumption Market Share by Application (2013-2018)

Table Global Mirror Heaters Value by Application (2013-2018)

Table Global Mirror Heaters Value Market Share by Application (2013-2018)

Figure Global Mirror Heaters Value Market Share by Application (2013-2018)

Table Global Mirror Heaters Sale Price by Application (2013-2018)

Table Global Mirror Heaters Sales by Players (2016-2018) (K Units)

Table Global Mirror Heaters Sales Market Share by Players (2016-2018)

Figure Global Mirror Heaters Sales Market Share by Players in 2016

Figure Global Mirror Heaters Sales Market Share by Players in 2017

Table Global Mirror Heaters Revenue by Players (2016-2018) (\$ Millions)

Table Global Mirror Heaters Revenue Market Share by Players (2016-2018)

Figure Global Mirror Heaters Revenue Market Share by Players in 2016

Figure Global Mirror Heaters Revenue Market Share by Players in 2017

Table Global Mirror Heaters Sale Price by Players (2016-2018)

Figure Global Mirror Heaters Sale Price by Players in 2017

Table Global Mirror Heaters Manufacturing Base Distribution and Sales Area by Players

Table Players Mirror Heaters Products Offered

Table Mirror Heaters Concentration Ratio (CR3, CR5 and CR10) (2016-2018)

Table Global Mirror Heaters Consumption by Regions 2013-2018 (K Units)

Table Global Mirror Heaters Consumption Market Share by Regions 2013-2018

Figure Global Mirror Heaters Consumption Market Share by Regions 2013-2018

Table Global Mirror Heaters Value by Regions 2013-2018 (\$ Millions)

Table Global Mirror Heaters Value Market Share by Regions 2013-2018

Figure Global Mirror Heaters Value Market Share by Regions 2013-2018

Figure Americas Mirror Heaters Consumption 2013-2018 (K Units)

Figure Americas Mirror Heaters Value 2013-2018 (\$ Millions)

Figure APAC Mirror Heaters Consumption 2013-2018 (K Units)

Figure APAC Mirror Heaters Value 2013-2018 (\$ Millions)

Figure Europe Mirror Heaters Consumption 2013-2018 (K Units)

Figure Europe Mirror Heaters Value 2013-2018 (\$ Millions)

Figure Middle East & Africa Mirror Heaters Consumption 2013-2018 (K Units)

Figure Middle East & Africa Mirror Heaters Value 2013-2018 (\$ Millions)

Table Americas Mirror Heaters Consumption by Countries (2013-2018) (K Units)

Table Americas Mirror Heaters Consumption Market Share by Countries (2013-2018)

Figure Americas Mirror Heaters Consumption Market Share by Countries in 2017

Table Americas Mirror Heaters Value by Countries (2013-2018) (\$ Millions)

Table Americas Mirror Heaters Value Market Share by Countries (2013-2018)

Figure Americas Mirror Heaters Value Market Share by Countries in 2017



Table Americas Mirror Heaters Consumption by Type (2013-2018) (K Units)

Table Americas Mirror Heaters Consumption Market Share by Type (2013-2018)

Figure Americas Mirror Heaters Consumption Market Share by Type in 2017

Table Americas Mirror Heaters Consumption by Application (2013-2018) (K Units)

Table Americas Mirror Heaters Consumption Market Share by Application (2013-2018)

Figure Americas Mirror Heaters Consumption Market Share by Application in 2017

Figure United States Mirror Heaters Consumption Growth 2013-2018 (K Units)

Figure United States Mirror Heaters Value Growth 2013-2018 (\$ Millions)

Figure Canada Mirror Heaters Consumption Growth 2013-2018 (K Units)

Figure Canada Mirror Heaters Value Growth 2013-2018 (\$ Millions)

Figure Mexico Mirror Heaters Consumption Growth 2013-2018 (K Units)

Figure Mexico Mirror Heaters Value Growth 2013-2018 (\$ Millions)

Table APAC Mirror Heaters Consumption by Countries (2013-2018) (K Units)

Table APAC Mirror Heaters Consumption Market Share by Countries (2013-2018)

Figure APAC Mirror Heaters Consumption Market Share by Countries in 2017

Table APAC Mirror Heaters Value by Countries (2013-2018) (\$ Millions)

Table APAC Mirror Heaters Value Market Share by Countries (2013-2018)

Figure APAC Mirror Heaters Value Market Share by Countries in 2017

Table APAC Mirror Heaters Consumption by Type (2013-2018) (K Units)

Table APAC Mirror Heaters Consumption Market Share by Type (2013-2018)

Figure APAC Mirror Heaters Consumption Market Share by Type in 2017

Table APAC Mirror Heaters Consumption by Application (2013-2018) (K Units)

Table APAC Mirror Heaters Consumption Market Share by Application (2013-2018)

Figure APAC Mirror Heaters Consumption Market Share by Application in 2017

Figure China Mirror Heaters Consumption Growth 2013-2018 (K Units)

Figure China Mirror Heaters Value Growth 2013-2018 (\$ Millions)

Figure Japan Mirror Heaters Consumption Growth 2013-2018 (K Units)

Figure Japan Mirror Heaters Value Growth 2013-2018 (\$ Millions)

Figure Korea Mirror Heaters Consumption Growth 2013-2018 (K Units)

Figure Korea Mirror Heaters Value Growth 2013-2018 (\$ Millions)

Figure Southeast Asia Mirror Heaters Consumption Growth 2013-2018 (K Units)

Figure Southeast Asia Mirror Heaters Value Growth 2013-2018 (\$ Millions)

Figure India Mirror Heaters Consumption Growth 2013-2018 (K Units)

Figure India Mirror Heaters Value Growth 2013-2018 (\$ Millions)

Figure Australia Mirror Heaters Consumption Growth 2013-2018 (K Units)

Figure Australia Mirror Heaters Value Growth 2013-2018 (\$ Millions)

Table Europe Mirror Heaters Consumption by Countries (2013-2018) (K Units)

Table Europe Mirror Heaters Consumption Market Share by Countries (2013-2018)

Figure Europe Mirror Heaters Consumption Market Share by Countries in 2017



Table Europe Mirror Heaters Value by Countries (2013-2018) (\$ Millions)

Table Europe Mirror Heaters Value Market Share by Countries (2013-2018)

Figure Europe Mirror Heaters Value Market Share by Countries in 2017

Table Europe Mirror Heaters Consumption by Type (2013-2018) (K Units)

Table Europe Mirror Heaters Consumption Market Share by Type (2013-2018)

Figure Europe Mirror Heaters Consumption Market Share by Type in 2017

Table Europe Mirror Heaters Consumption by Application (2013-2018) (K Units)

Table Europe Mirror Heaters Consumption Market Share by Application (2013-2018)

Figure Europe Mirror Heaters Consumption Market Share by Application in 2017

Figure Germany Mirror Heaters Consumption Growth 2013-2018 (K Units)

Figure Germany Mirror Heaters Value Growth 2013-2018 (\$ Millions)

Figure France Mirror Heaters Consumption Growth 2013-2018 (K Units)

Figure France Mirror Heaters Value Growth 2013-2018 (\$ Millions)

Figure UK Mirror Heaters Consumption Growth 2013-2018 (K Units)

Figure UK Mirror Heaters Value Growth 2013-2018 (\$ Millions)

Figure Italy Mirror Heaters Consumption Growth 2013-2018 (K Units)

Figure Italy Mirror Heaters Value Growth 2013-2018 (\$ Millions)

Figure Russia Mirror Heaters Consumption Growth 2013-2018 (K Units)

Figure Russia Mirror Heaters Value Growth 2013-2018 (\$ Millions)

Figure Spain Mirror Heaters Consumption Growth 2013-2018 (K Units)

Figure Spain Mirror Heaters Value Growth 2013-2018 (\$ Millions)

Table Middle East & Africa Mirror Heaters Consumption by Countries (2013-2018) (K Units)

Table Middle East & Africa Mirror Heaters Consumption Market Share by Countries (2013-2018)

Figure Middle East & Africa Mirror Heaters Consumption Market Share by Countries in 2017

Table Middle East & Africa Mirror Heaters Value by Countries (2013-2018) (\$ Millions) Table Middle East & Africa Mirror Heaters Value Market Share by Countries (2013-2018)

Figure Middle East & Africa Mirror Heaters Value Market Share by Countries in 2017 Table Middle East & Africa Mirror Heaters Consumption by Type (2013-2018) (K Units) Table Middle East & Africa Mirror Heaters Consumption Market Share by Type (2013-2018)

Figure Middle East & Africa Mirror Heaters Consumption Market Share by Type in 2017 Table Middle East & Africa Mirror Heaters Consumption by Application (2013-2018) (K Units)

Table Middle East & Africa Mirror Heaters Consumption Market Share by Application (2013-2018)



Figure Middle East & Africa Mirror Heaters Consumption Market Share by Application in 2017

Figure Egypt Mirror Heaters Consumption Growth 2013-2018 (K Units)

Figure Egypt Mirror Heaters Value Growth 2013-2018 (\$ Millions)

Figure South Africa Mirror Heaters Consumption Growth 2013-2018 (K Units)

Figure South Africa Mirror Heaters Value Growth 2013-2018 (\$ Millions)

Figure Israel Mirror Heaters Consumption Growth 2013-2018 (K Units)

Figure Israel Mirror Heaters Value Growth 2013-2018 (\$ Millions)

Figure Turkey Mirror Heaters Consumption Growth 2013-2018 (K Units)

Figure Turkey Mirror Heaters Value Growth 2013-2018 (\$ Millions)

Figure GCC Countries Mirror Heaters Consumption Growth 2013-2018 (K Units)

Figure GCC Countries Mirror Heaters Value Growth 2013-2018 (\$ Millions)

Table Mirror Heaters Distributors List

Table Mirror Heaters Customer List

Figure Global Mirror Heaters Consumption Growth Rate Forecast (2018-2023) (K Units)

Figure Global Mirror Heaters Value Growth Rate Forecast (2018-2023) (\$ Millions)

Table Global Mirror Heaters Consumption Forecast by Countries (2018-2023) (K Units)

Table Global Mirror Heaters Consumption Market Forecast by Regions

Table Global Mirror Heaters Value Forecast by Countries (2018-2023) (\$ Millions)

Table Global Mirror Heaters Value Market Share Forecast by Regions

Figure Americas Mirror Heaters Consumption 2018-2023 (K Units)

Figure Americas Mirror Heaters Value 2018-2023 (\$ Millions)

Figure APAC Mirror Heaters Consumption 2018-2023 (K Units)

Figure APAC Mirror Heaters Value 2018-2023 (\$ Millions)

Figure Europe Mirror Heaters Consumption 2018-2023 (K Units)

Figure Europe Mirror Heaters Value 2018-2023 (\$ Millions)

Figure Middle East & Africa Mirror Heaters Consumption 2018-2023 (K Units)

Figure Middle East & Africa Mirror Heaters Value 2018-2023 (\$ Millions)

Figure United States Mirror Heaters Consumption 2018-2023 (K Units)

Figure United States Mirror Heaters Value 2018-2023 (\$ Millions)

Figure Canada Mirror Heaters Consumption 2018-2023 (K Units)

Figure Canada Mirror Heaters Value 2018-2023 (\$ Millions)

Figure Mexico Mirror Heaters Consumption 2018-2023 (K Units)

Figure Mexico Mirror Heaters Value 2018-2023 (\$ Millions)

Figure Brazil Mirror Heaters Consumption 2018-2023 (K Units)

Figure Brazil Mirror Heaters Value 2018-2023 (\$ Millions)

Figure China Mirror Heaters Consumption 2018-2023 (K Units)

Figure China Mirror Heaters Value 2018-2023 (\$ Millions)

Figure Japan Mirror Heaters Consumption 2018-2023 (K Units)



Figure Japan Mirror Heaters Value 2018-2023 (\$ Millions)

Figure Korea Mirror Heaters Consumption 2018-2023 (K Units)

Figure Korea Mirror Heaters Value 2018-2023 (\$ Millions)

Figure Southeast Asia Mirror Heaters Consumption 2018-2023 (K Units)

Figure Southeast Asia Mirror Heaters Value 2018-2023 (\$ Millions)

Figure India Mirror Heaters Consumption 2018-2023 (K Units)

Figure India Mirror Heaters Value 2018-2023 (\$ Millions)

Figure Australia Mirror Heaters Consumption 2018-2023 (K Units)

Figure Australia Mirror Heaters Value 2018-2023 (\$ Millions)

Figure Germany Mirror Heaters Consumption 2018-2023 (K Units)

Figure Germany Mirror Heaters Value 2018-2023 (\$ Millions)

Figure France Mirror Heaters Consumption 2018-2023 (K Units)

Figure France Mirror Heaters Value 2018-2023 (\$ Millions)

Figure UK Mirror Heaters Consumption 2018-2023 (K Units)

Figure UK Mirror Heaters Value 2018-2023 (\$ Millions)

Figure Italy Mirror Heaters Consumption 2018-2023 (K Units)

Figure Italy Mirror Heaters Value 2018-2023 (\$ Millions)

Figure Russia Mirror Heaters Consumption 2018-2023 (K Units)

Figure Russia Mirror Heaters Value 2018-2023 (\$ Millions)

Figure Spain Mirror Heaters Consumption 2018-2023 (K Units)

Figure Spain Mirror Heaters Value 2018-2023 (\$ Millions)

Figure Egypt Mirror Heaters Consumption 2018-2023 (K Units)

Figure Egypt Mirror Heaters Value 2018-2023 (\$ Millions)

Figure South Africa Mirror Heaters Consumption 2018-2023 (K Units)

Figure South Africa Mirror Heaters Value 2018-2023 (\$ Millions)

Figure Israel Mirror Heaters Consumption 2018-2023 (K Units)

Figure Israel Mirror Heaters Value 2018-2023 (\$ Millions)

Figure Turkey Mirror Heaters Consumption 2018-2023 (K Units)

Figure Turkey Mirror Heaters Value 2018-2023 (\$ Millions)

Figure GCC Countries Mirror Heaters Consumption 2018-2023 (K Units)

Figure GCC Countries Mirror Heaters Value 2018-2023 (\$ Millions)

Table Global Mirror Heaters Consumption Forecast by Type (2018-2023) (K Units)

Table Global Mirror Heaters Consumption Market Share Forecast by Type (2018-2023)

Table Global Mirror Heaters Value Forecast by Type (2018-2023) (\$ Millions)

Table Global Mirror Heaters Value Market Share Forecast by Type (2018-2023)

Table Global Mirror Heaters Consumption Forecast by Application (2018-2023) (K Units)

Table Global Mirror Heaters Consumption Market Share Forecast by Application (2018-2023)



Table Global Mirror Heaters Value Forecast by Application (2018-2023) (\$ Millions)
Table Global Mirror Heaters Value Market Share Forecast by Application (2018-2023)
Table REDWELL Basic Information, Manufacturing Base, Sales Area and Its
Competitors

Table REDWELL Mirror Heaters Sales, Revenue, Price and Gross Margin (2016-2018) Figure REDWELL Mirror Heaters Market Share (2016-2018)

Table Herschel Basic Information, Manufacturing Base, Sales Area and Its Competitors Table Herschel Mirror Heaters Sales, Revenue, Price and Gross Margin (2016-2018) Figure Herschel Mirror Heaters Market Share (2016-2018)

Table Suntech Basic Information, Manufacturing Base, Sales Area and Its Competitors Table Suntech Mirror Heaters Sales, Revenue, Price and Gross Margin (2016-2018) Figure Suntech Mirror Heaters Market Share (2016-2018)

Table Dimplex Basic Information, Manufacturing Base, Sales Area and Its Competitors Table Dimplex Mirror Heaters Sales, Revenue, Price and Gross Margin (2016-2018) Figure Dimplex Mirror Heaters Market Share (2016-2018)

Table Backer Calesco Basic Information, Manufacturing Base, Sales Area and Its Competitors

Table Backer Calesco Mirror Heaters Sales, Revenue, Price and Gross Margin (2016-2018)

Figure Backer Calesco Mirror Heaters Market Share (2016-2018)

Table PlusHeat Basic Information, Manufacturing Base, Sales Area and Its Competitors Table PlusHeat Mirror Heaters Sales, Revenue, Price and Gross Margin (2016-2018) Figure PlusHeat Mirror Heaters Market Share (2016-2018)

Table Ishizaki Basic Information, Manufacturing Base, Sales Area and Its Competitors Table Ishizaki Mirror Heaters Sales, Revenue, Price and Gross Margin (2016-2018) Figure Ishizaki Mirror Heaters Market Share (2016-2018)

Table Infralia Basic Information, Manufacturing Base, Sales Area and Its Competitors Table Infralia Mirror Heaters Sales, Revenue, Price and Gross Margin (2016-2018) Figure Infralia Mirror Heaters Market Share (2016-2018)

Table REHHD Basic Information, Manufacturing Base, Sales Area and Its Competitors Table REHHD Mirror Heaters Sales, Revenue, Price and Gross Margin (2016-2018) Figure REHHD Mirror Heaters Market Share (2016-2018)

Table MAGNUM Heating Basic Information, Manufacturing Base, Sales Area and Its Competitors

Table MAGNUM Heating Mirror Heaters Sales, Revenue, Price and Gross Margin (2016-2018)

Figure MAGNUM Heating Mirror Heaters Market Share (2016-2018)

Table Livella Basic Information, Manufacturing Base, Sales Area and Its Competitors Table Mirrorstone Basic Information, Manufacturing Base, Sales Area and Its



Competitors

Table MIYO Basic Information, Manufacturing Base, Sales Area and Its Competitors Table Greenie Basic Information, Manufacturing Base, Sales Area and Its Competitors Table Byecold Technology Basic Information, Manufacturing Base, Sales Area and Its



I would like to order

Product name: Global Mirror Heaters Market Growth 2019-2024

Product link: https://marketpublishers.com/r/GE7D1DA551FEN.html

Price: US\$ 3,660.00 (Single User License / Electronic Delivery)

If you want to order Corporate License or Hard Copy, please, contact our Customer

Service:

info@marketpublishers.com

Payment

To pay by Credit Card (Visa, MasterCard, American Express, PayPal), please, click button on product page https://marketpublishers.com/r/GE7D1DA551FEN.html

To pay by Wire Transfer, please, fill in your contact details in the form below:

First name:	
Last name:	
Email:	
Company:	
Address:	
City:	
Zip code:	
Country:	
Tel:	
Fax:	
Your message:	
	**All fields are required
	Custumer signature

Please, note that by ordering from marketpublishers.com you are agreeing to our Terms & Conditions at https://marketpublishers.com/docs/terms.html

To place an order via fax simply print this form, fill in the information below and fax the completed form to +44 20 7900 3970