

## Global Mirabegron Reagent Market Growth 2024-2030

https://marketpublishers.com/r/GEFDDE98BE88EN.html

Date: June 2024

Pages: 116

Price: US\$ 3,660.00 (Single User License)

ID: GEFDDE98BE88EN

## **Abstracts**

The report requires updating with new data and is sent in 48 hours after order is placed.

According to our LPI (LP Information) latest study, the global Mirabegron Reagent market size was valued at US\$ million in 2023. With growing demand in downstream market, the Mirabegron Reagent is forecast to a readjusted size of US\$ million by 2030 with a CAGR of % during review period.

The research report highlights the growth potential of the global Mirabegron Reagent market. Mirabegron Reagent are expected to show stable growth in the future market. However, product differentiation, reducing costs, and supply chain optimization remain crucial for the widespread adoption of Mirabegron Reagent. Market players need to invest in research and development, forge strategic partnerships, and align their offerings with evolving consumer preferences to capitalize on the immense opportunities presented by the Mirabegron Reagent market.

Mirabegron is a ?3-AR (?3 adrenergic receptor) agonist of bladder muscles

#### Key Features:

The report on Mirabegron Reagent market reflects various aspects and provide valuable insights into the industry.

Market Size and Growth: The research report provide an overview of the current size and growth of the Mirabegron Reagent market. It may include historical data, market segmentation by Type (e.g., Min Purity Less Than 98%, Min Purity 98%-99%), and regional breakdowns.

Market Drivers and Challenges: The report can identify and analyse the factors driving



the growth of the Mirabegron Reagent market, such as government regulations, environmental concerns, technological advancements, and changing consumer preferences. It can also highlight the challenges faced by the industry, including infrastructure limitations, range anxiety, and high upfront costs.

Competitive Landscape: The research report provides analysis of the competitive landscape within the Mirabegron Reagent market. It includes profiles of key players, their market share, strategies, and product offerings. The report can also highlight emerging players and their potential impact on the market.

Technological Developments: The research report can delve into the latest technological developments in the Mirabegron Reagent industry. This include advancements in Mirabegron Reagent technology, Mirabegron Reagent new entrants, Mirabegron Reagent new investment, and other innovations that are shaping the future of Mirabegron Reagent.

Downstream Procumbent Preference: The report can shed light on customer procumbent behaviour and adoption trends in the Mirabegron Reagent market. It includes factors influencing customer ' purchasing decisions, preferences for Mirabegron Reagent product.

Government Policies and Incentives: The research report analyse the impact of government policies and incentives on the Mirabegron Reagent market. This may include an assessment of regulatory frameworks, subsidies, tax incentives, and other measures aimed at promoting Mirabegron Reagent market. The report also evaluates the effectiveness of these policies in driving market growth.

Environmental Impact and Sustainability: The research report assess the environmental impact and sustainability aspects of the Mirabegron Reagent market.

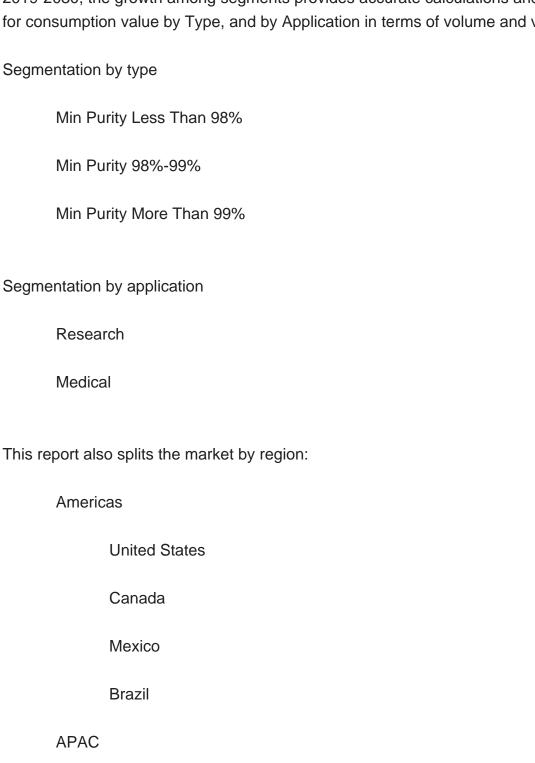
Market Forecasts and Future Outlook: Based on the analysis conducted, the research report provide market forecasts and outlook for the Mirabegron Reagent industry. This includes projections of market size, growth rates, regional trends, and predictions on technological advancements and policy developments.

Recommendations and Opportunities: The report conclude with recommendations for industry stakeholders, policymakers, and investors. It highlights potential opportunities for market players to capitalize on emerging trends, overcome challenges, and contribute to the growth and development of the Mirabegron Reagent market.



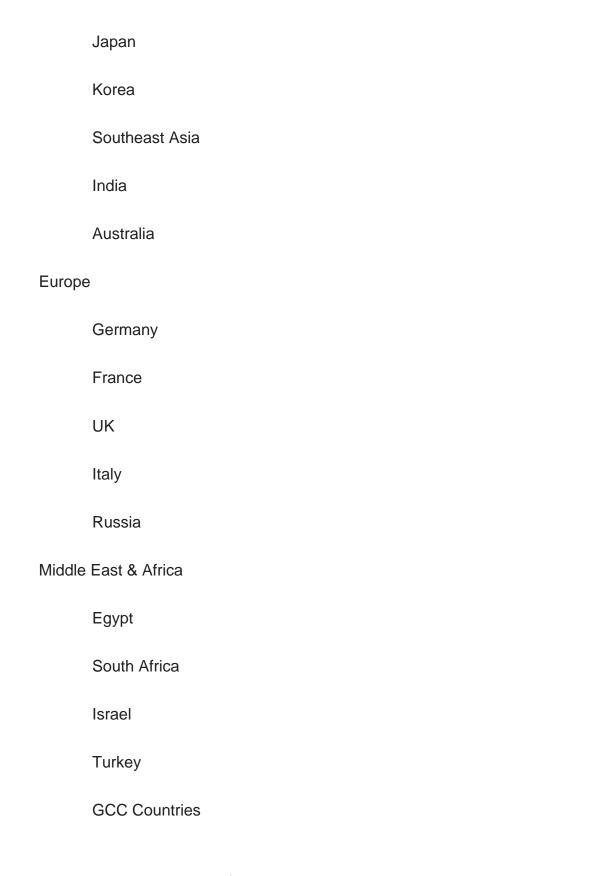
## Market Segmentation:

Mirabegron Reagent market is split by Type and by Application. For the period 2019-2030, the growth among segments provides accurate calculations and forecasts for consumption value by Type, and by Application in terms of volume and value.



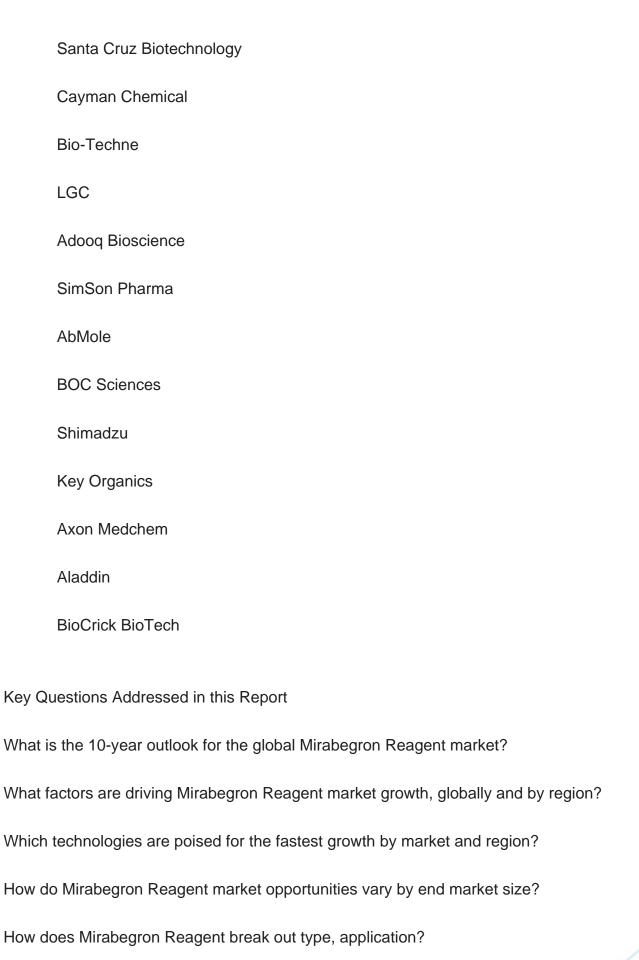
China





The below companies that are profiled have been selected based on inputs gathered from primary experts and analyzing the company's coverage, product portfolio, its market penetration.







### **Contents**

#### 1 SCOPE OF THE REPORT

- 1.1 Market Introduction
- 1.2 Years Considered
- 1.3 Research Objectives
- 1.4 Market Research Methodology
- 1.5 Research Process and Data Source
- 1.6 Economic Indicators
- 1.7 Currency Considered
- 1.8 Market Estimation Caveats

#### **2 EXECUTIVE SUMMARY**

- 2.1 World Market Overview
- 2.1.1 Global Mirabegron Reagent Annual Sales 2019-2030
- 2.1.2 World Current & Future Analysis for Mirabegron Reagent by Geographic Region, 2019, 2023 & 2030
- 2.1.3 World Current & Future Analysis for Mirabegron Reagent by Country/Region, 2019, 2023 & 2030
- 2.2 Mirabegron Reagent Segment by Type
  - 2.2.1 Min Purity Less Than 98%
  - 2.2.2 Min Purity 98%-99%
  - 2.2.3 Min Purity More Than 99%
- 2.3 Mirabegron Reagent Sales by Type
  - 2.3.1 Global Mirabegron Reagent Sales Market Share by Type (2019-2024)
  - 2.3.2 Global Mirabegron Reagent Revenue and Market Share by Type (2019-2024)
  - 2.3.3 Global Mirabegron Reagent Sale Price by Type (2019-2024)
- 2.4 Mirabegron Reagent Segment by Application
  - 2.4.1 Research
  - 2.4.2 Medical
- 2.5 Mirabegron Reagent Sales by Application
  - 2.5.1 Global Mirabegron Reagent Sale Market Share by Application (2019-2024)
- 2.5.2 Global Mirabegron Reagent Revenue and Market Share by Application (2019-2024)
  - 2.5.3 Global Mirabegron Reagent Sale Price by Application (2019-2024)

#### **3 GLOBAL MIRABEGRON REAGENT BY COMPANY**



- 3.1 Global Mirabegron Reagent Breakdown Data by Company
  - 3.1.1 Global Mirabegron Reagent Annual Sales by Company (2019-2024)
  - 3.1.2 Global Mirabegron Reagent Sales Market Share by Company (2019-2024)
- 3.2 Global Mirabegron Reagent Annual Revenue by Company (2019-2024)
  - 3.2.1 Global Mirabegron Reagent Revenue by Company (2019-2024)
  - 3.2.2 Global Mirabegron Reagent Revenue Market Share by Company (2019-2024)
- 3.3 Global Mirabegron Reagent Sale Price by Company
- 3.4 Key Manufacturers Mirabegron Reagent Producing Area Distribution, Sales Area, Product Type
  - 3.4.1 Key Manufacturers Mirabegron Reagent Product Location Distribution
  - 3.4.2 Players Mirabegron Reagent Products Offered
- 3.5 Market Concentration Rate Analysis
  - 3.5.1 Competition Landscape Analysis
  - 3.5.2 Concentration Ratio (CR3, CR5 and CR10) & (2019-2024)
- 3.6 New Products and Potential Entrants
- 3.7 Mergers & Acquisitions, Expansion

# 4 WORLD HISTORIC REVIEW FOR MIRABEGRON REAGENT BY GEOGRAPHIC REGION

- 4.1 World Historic Mirabegron Reagent Market Size by Geographic Region (2019-2024)
- 4.1.1 Global Mirabegron Reagent Annual Sales by Geographic Region (2019-2024)
- 4.1.2 Global Mirabegron Reagent Annual Revenue by Geographic Region (2019-2024)
- 4.2 World Historic Mirabegron Reagent Market Size by Country/Region (2019-2024)
  - 4.2.1 Global Mirabegron Reagent Annual Sales by Country/Region (2019-2024)
  - 4.2.2 Global Mirabegron Reagent Annual Revenue by Country/Region (2019-2024)
- 4.3 Americas Mirabegron Reagent Sales Growth
- 4.4 APAC Mirabegron Reagent Sales Growth
- 4.5 Europe Mirabegron Reagent Sales Growth
- 4.6 Middle East & Africa Mirabegron Reagent Sales Growth

#### **5 AMERICAS**

- 5.1 Americas Mirabegron Reagent Sales by Country
  - 5.1.1 Americas Mirabegron Reagent Sales by Country (2019-2024)
  - 5.1.2 Americas Mirabegron Reagent Revenue by Country (2019-2024)
- 5.2 Americas Mirabegron Reagent Sales by Type
- 5.3 Americas Mirabegron Reagent Sales by Application



- 5.4 United States
- 5.5 Canada
- 5.6 Mexico
- 5.7 Brazil

#### 6 APAC

- 6.1 APAC Mirabegron Reagent Sales by Region
  - 6.1.1 APAC Mirabegron Reagent Sales by Region (2019-2024)
  - 6.1.2 APAC Mirabegron Reagent Revenue by Region (2019-2024)
- 6.2 APAC Mirabegron Reagent Sales by Type
- 6.3 APAC Mirabegron Reagent Sales by Application
- 6.4 China
- 6.5 Japan
- 6.6 South Korea
- 6.7 Southeast Asia
- 6.8 India
- 6.9 Australia
- 6.10 China Taiwan

#### **7 EUROPE**

- 7.1 Europe Mirabegron Reagent by Country
  - 7.1.1 Europe Mirabegron Reagent Sales by Country (2019-2024)
- 7.1.2 Europe Mirabegron Reagent Revenue by Country (2019-2024)
- 7.2 Europe Mirabegron Reagent Sales by Type
- 7.3 Europe Mirabegron Reagent Sales by Application
- 7.4 Germany
- 7.5 France
- 7.6 UK
- 7.7 Italy
- 7.8 Russia

#### **8 MIDDLE EAST & AFRICA**

- 8.1 Middle East & Africa Mirabegron Reagent by Country
  - 8.1.1 Middle East & Africa Mirabegron Reagent Sales by Country (2019-2024)
  - 8.1.2 Middle East & Africa Mirabegron Reagent Revenue by Country (2019-2024)
- 8.2 Middle East & Africa Mirabegron Reagent Sales by Type



- 8.3 Middle East & Africa Mirabegron Reagent Sales by Application
- 8.4 Egypt
- 8.5 South Africa
- 8.6 Israel
- 8.7 Turkey
- 8.8 GCC Countries

#### 9 MARKET DRIVERS, CHALLENGES AND TRENDS

- 9.1 Market Drivers & Growth Opportunities
- 9.2 Market Challenges & Risks
- 9.3 Industry Trends

#### 10 MANUFACTURING COST STRUCTURE ANALYSIS

- 10.1 Raw Material and Suppliers
- 10.2 Manufacturing Cost Structure Analysis of Mirabegron Reagent
- 10.3 Manufacturing Process Analysis of Mirabegron Reagent
- 10.4 Industry Chain Structure of Mirabegron Reagent

#### 11 MARKETING, DISTRIBUTORS AND CUSTOMER

- 11.1 Sales Channel
  - 11.1.1 Direct Channels
  - 11.1.2 Indirect Channels
- 11.2 Mirabegron Reagent Distributors
- 11.3 Mirabegron Reagent Customer

## 12 WORLD FORECAST REVIEW FOR MIRABEGRON REAGENT BY GEOGRAPHIC REGION

- 12.1 Global Mirabegron Reagent Market Size Forecast by Region
  - 12.1.1 Global Mirabegron Reagent Forecast by Region (2025-2030)
  - 12.1.2 Global Mirabegron Reagent Annual Revenue Forecast by Region (2025-2030)
- 12.2 Americas Forecast by Country
- 12.3 APAC Forecast by Region
- 12.4 Europe Forecast by Country
- 12.5 Middle East & Africa Forecast by Country
- 12.6 Global Mirabegron Reagent Forecast by Type



## 12.7 Global Mirabegron Reagent Forecast by Application

#### 13 KEY PLAYERS ANALYSIS

- 13.1 Santa Cruz Biotechnology
  - 13.1.1 Santa Cruz Biotechnology Company Information
- 13.1.2 Santa Cruz Biotechnology Mirabegron Reagent Product Portfolios and Specifications
- 13.1.3 Santa Cruz Biotechnology Mirabegron Reagent Sales, Revenue, Price and Gross Margin (2019-2024)
  - 13.1.4 Santa Cruz Biotechnology Main Business Overview
  - 13.1.5 Santa Cruz Biotechnology Latest Developments
- 13.2 Cayman Chemical
- 13.2.1 Cayman Chemical Company Information
- 13.2.2 Cayman Chemical Mirabegron Reagent Product Portfolios and Specifications
- 13.2.3 Cayman Chemical Mirabegron Reagent Sales, Revenue, Price and Gross Margin (2019-2024)
  - 13.2.4 Cayman Chemical Main Business Overview
  - 13.2.5 Cayman Chemical Latest Developments
- 13.3 Bio-Techne
  - 13.3.1 Bio-Techne Company Information
  - 13.3.2 Bio-Techne Mirabegron Reagent Product Portfolios and Specifications
- 13.3.3 Bio-Techne Mirabegron Reagent Sales, Revenue, Price and Gross Margin (2019-2024)
  - 13.3.4 Bio-Techne Main Business Overview
  - 13.3.5 Bio-Techne Latest Developments
- 13.4 LGC
  - 13.4.1 LGC Company Information
  - 13.4.2 LGC Mirabegron Reagent Product Portfolios and Specifications
- 13.4.3 LGC Mirabegron Reagent Sales, Revenue, Price and Gross Margin (2019-2024)
  - 13.4.4 LGC Main Business Overview
  - 13.4.5 LGC Latest Developments
- 13.5 Adoog Bioscience
  - 13.5.1 Adoog Bioscience Company Information
  - 13.5.2 Adooq Bioscience Mirabegron Reagent Product Portfolios and Specifications
- 13.5.3 Adooq Bioscience Mirabegron Reagent Sales, Revenue, Price and Gross Margin (2019-2024)
- 13.5.4 Adoog Bioscience Main Business Overview



- 13.5.5 Adooq Bioscience Latest Developments
- 13.6 SimSon Pharma
  - 13.6.1 SimSon Pharma Company Information
  - 13.6.2 SimSon Pharma Mirabegron Reagent Product Portfolios and Specifications
- 13.6.3 SimSon Pharma Mirabegron Reagent Sales, Revenue, Price and Gross Margin (2019-2024)
  - 13.6.4 SimSon Pharma Main Business Overview
  - 13.6.5 SimSon Pharma Latest Developments
- 13.7 AbMole
  - 13.7.1 AbMole Company Information
  - 13.7.2 AbMole Mirabegron Reagent Product Portfolios and Specifications
- 13.7.3 AbMole Mirabegron Reagent Sales, Revenue, Price and Gross Margin (2019-2024)
  - 13.7.4 AbMole Main Business Overview
  - 13.7.5 AbMole Latest Developments
- 13.8 BOC Sciences
  - 13.8.1 BOC Sciences Company Information
  - 13.8.2 BOC Sciences Mirabegron Reagent Product Portfolios and Specifications
- 13.8.3 BOC Sciences Mirabegron Reagent Sales, Revenue, Price and Gross Margin (2019-2024)
  - 13.8.4 BOC Sciences Main Business Overview
  - 13.8.5 BOC Sciences Latest Developments
- 13.9 Shimadzu
  - 13.9.1 Shimadzu Company Information
  - 13.9.2 Shimadzu Mirabegron Reagent Product Portfolios and Specifications
- 13.9.3 Shimadzu Mirabegron Reagent Sales, Revenue, Price and Gross Margin (2019-2024)
  - 13.9.4 Shimadzu Main Business Overview
  - 13.9.5 Shimadzu Latest Developments
- 13.10 Key Organics
  - 13.10.1 Key Organics Company Information
  - 13.10.2 Key Organics Mirabegron Reagent Product Portfolios and Specifications
- 13.10.3 Key Organics Mirabegron Reagent Sales, Revenue, Price and Gross Margin (2019-2024)
  - 13.10.4 Key Organics Main Business Overview
  - 13.10.5 Key Organics Latest Developments
- 13.11 Axon Medchem
  - 13.11.1 Axon Medchem Company Information
- 13.11.2 Axon Medchem Mirabegron Reagent Product Portfolios and Specifications



- 13.11.3 Axon Medchem Mirabegron Reagent Sales, Revenue, Price and Gross Margin (2019-2024)
  - 13.11.4 Axon Medchem Main Business Overview
  - 13.11.5 Axon Medchem Latest Developments
- 13.12 Aladdin
  - 13.12.1 Aladdin Company Information
  - 13.12.2 Aladdin Mirabegron Reagent Product Portfolios and Specifications
- 13.12.3 Aladdin Mirabegron Reagent Sales, Revenue, Price and Gross Margin (2019-2024)
  - 13.12.4 Aladdin Main Business Overview
  - 13.12.5 Aladdin Latest Developments
- 13.13 BioCrick BioTech
  - 13.13.1 BioCrick BioTech Company Information
  - 13.13.2 BioCrick BioTech Mirabegron Reagent Product Portfolios and Specifications
- 13.13.3 BioCrick BioTech Mirabegron Reagent Sales, Revenue, Price and Gross Margin (2019-2024)
  - 13.13.4 BioCrick BioTech Main Business Overview
  - 13.13.5 BioCrick BioTech Latest Developments

#### 14 RESEARCH FINDINGS AND CONCLUSION



## **List Of Tables**

#### LIST OF TABLES

- Table 1. Mirabegron Reagent Annual Sales CAGR by Geographic Region (2019, 2023
- & 2030) & (\$ millions)
- Table 2. Mirabegron Reagent Annual Sales CAGR by Country/Region (2019, 2023 &
- 2030) & (\$ millions)
- Table 3. Major Players of Min Purity Less Than 98%
- Table 4. Major Players of Min Purity 98%-99%
- Table 5. Major Players of Min Purity More Than 99%
- Table 6. Global Mirabegron Reagent Sales by Type (2019-2024) & (Kg)
- Table 7. Global Mirabegron Reagent Sales Market Share by Type (2019-2024)
- Table 8. Global Mirabegron Reagent Revenue by Type (2019-2024) & (\$ million)
- Table 9. Global Mirabegron Reagent Revenue Market Share by Type (2019-2024)
- Table 10. Global Mirabegron Reagent Sale Price by Type (2019-2024) & (K USD/Kg)
- Table 11. Global Mirabegron Reagent Sales by Application (2019-2024) & (Kg)
- Table 12. Global Mirabegron Reagent Sales Market Share by Application (2019-2024)
- Table 13. Global Mirabegron Reagent Revenue by Application (2019-2024)
- Table 14. Global Mirabegron Reagent Revenue Market Share by Application (2019-2024)
- Table 15. Global Mirabegron Reagent Sale Price by Application (2019-2024) & (K USD/Kg)
- Table 16. Global Mirabegron Reagent Sales by Company (2019-2024) & (Kg)
- Table 17. Global Mirabegron Reagent Sales Market Share by Company (2019-2024)
- Table 18. Global Mirabegron Reagent Revenue by Company (2019-2024) (\$ Millions)
- Table 19. Global Mirabegron Reagent Revenue Market Share by Company (2019-2024)
- Table 20. Global Mirabegron Reagent Sale Price by Company (2019-2024) & (K USD/Kg)
- Table 21. Key Manufacturers Mirabegron Reagent Producing Area Distribution and Sales Area
- Table 22. Players Mirabegron Reagent Products Offered
- Table 23. Mirabegron Reagent Concentration Ratio (CR3, CR5 and CR10) & (2019-2024)
- Table 24. New Products and Potential Entrants
- Table 25. Mergers & Acquisitions, Expansion
- Table 26. Global Mirabegron Reagent Sales by Geographic Region (2019-2024) & (Kg)
- Table 27. Global Mirabegron Reagent Sales Market Share Geographic Region (2019-2024)



- Table 28. Global Mirabegron Reagent Revenue by Geographic Region (2019-2024) & (\$ millions)
- Table 29. Global Mirabegron Reagent Revenue Market Share by Geographic Region (2019-2024)
- Table 30. Global Mirabegron Reagent Sales by Country/Region (2019-2024) & (Kg)
- Table 31. Global Mirabegron Reagent Sales Market Share by Country/Region (2019-2024)
- Table 32. Global Mirabegron Reagent Revenue by Country/Region (2019-2024) & (\$ millions)
- Table 33. Global Mirabegron Reagent Revenue Market Share by Country/Region (2019-2024)
- Table 34. Americas Mirabegron Reagent Sales by Country (2019-2024) & (Kg)
- Table 35. Americas Mirabegron Reagent Sales Market Share by Country (2019-2024)
- Table 36. Americas Mirabegron Reagent Revenue by Country (2019-2024) & (\$ Millions)
- Table 37. Americas Mirabegron Reagent Revenue Market Share by Country (2019-2024)
- Table 38. Americas Mirabegron Reagent Sales by Type (2019-2024) & (Kg)
- Table 39. Americas Mirabegron Reagent Sales by Application (2019-2024) & (Kg)
- Table 40. APAC Mirabegron Reagent Sales by Region (2019-2024) & (Kg)
- Table 41. APAC Mirabegron Reagent Sales Market Share by Region (2019-2024)
- Table 42. APAC Mirabegron Reagent Revenue by Region (2019-2024) & (\$ Millions)
- Table 43. APAC Mirabegron Reagent Revenue Market Share by Region (2019-2024)
- Table 44. APAC Mirabegron Reagent Sales by Type (2019-2024) & (Kg)
- Table 45. APAC Mirabegron Reagent Sales by Application (2019-2024) & (Kg)
- Table 46. Europe Mirabegron Reagent Sales by Country (2019-2024) & (Kg)
- Table 47. Europe Mirabegron Reagent Sales Market Share by Country (2019-2024)
- Table 48. Europe Mirabegron Reagent Revenue by Country (2019-2024) & (\$ Millions)
- Table 49. Europe Mirabegron Reagent Revenue Market Share by Country (2019-2024)
- Table 50. Europe Mirabegron Reagent Sales by Type (2019-2024) & (Kg)
- Table 51. Europe Mirabegron Reagent Sales by Application (2019-2024) & (Kg)
- Table 52. Middle East & Africa Mirabegron Reagent Sales by Country (2019-2024) & (Kg)
- Table 53. Middle East & Africa Mirabegron Reagent Sales Market Share by Country (2019-2024)
- Table 54. Middle East & Africa Mirabegron Reagent Revenue by Country (2019-2024) & (\$ Millions)
- Table 55. Middle East & Africa Mirabegron Reagent Revenue Market Share by Country (2019-2024)



- Table 56. Middle East & Africa Mirabegron Reagent Sales by Type (2019-2024) & (Kg)
- Table 57. Middle East & Africa Mirabegron Reagent Sales by Application (2019-2024) & (Kg)
- Table 58. Key Market Drivers & Growth Opportunities of Mirabegron Reagent
- Table 59. Key Market Challenges & Risks of Mirabegron Reagent
- Table 60. Key Industry Trends of Mirabegron Reagent
- Table 61. Mirabegron Reagent Raw Material
- Table 62. Key Suppliers of Raw Materials
- Table 63. Mirabegron Reagent Distributors List
- Table 64. Mirabegron Reagent Customer List
- Table 65. Global Mirabegron Reagent Sales Forecast by Region (2025-2030) & (Kg)
- Table 66. Global Mirabegron Reagent Revenue Forecast by Region (2025-2030) & (\$ millions)
- Table 67. Americas Mirabegron Reagent Sales Forecast by Country (2025-2030) & (Kg)
- Table 68. Americas Mirabegron Reagent Revenue Forecast by Country (2025-2030) & (\$ millions)
- Table 69. APAC Mirabegron Reagent Sales Forecast by Region (2025-2030) & (Kg)
- Table 70. APAC Mirabegron Reagent Revenue Forecast by Region (2025-2030) & (\$ millions)
- Table 71. Europe Mirabegron Reagent Sales Forecast by Country (2025-2030) & (Kg)
- Table 72. Europe Mirabegron Reagent Revenue Forecast by Country (2025-2030) & (\$ millions)
- Table 73. Middle East & Africa Mirabegron Reagent Sales Forecast by Country (2025-2030) & (Kg)
- Table 74. Middle East & Africa Mirabegron Reagent Revenue Forecast by Country (2025-2030) & (\$ millions)
- Table 75. Global Mirabegron Reagent Sales Forecast by Type (2025-2030) & (Kg)
- Table 76. Global Mirabegron Reagent Revenue Forecast by Type (2025-2030) & (\$ Millions)
- Table 77. Global Mirabegron Reagent Sales Forecast by Application (2025-2030) & (Kg)
- Table 78. Global Mirabegron Reagent Revenue Forecast by Application (2025-2030) & (\$ Millions)
- Table 79. Santa Cruz Biotechnology Basic Information, Mirabegron Reagent Manufacturing Base, Sales Area and Its Competitors
- Table 80. Santa Cruz Biotechnology Mirabegron Reagent Product Portfolios and Specifications
- Table 81. Santa Cruz Biotechnology Mirabegron Reagent Sales (Kg), Revenue (\$ Million), Price (K USD/Kg) and Gross Margin (2019-2024)



Table 82. Santa Cruz Biotechnology Main Business

Table 83. Santa Cruz Biotechnology Latest Developments

Table 84. Cayman Chemical Basic Information, Mirabegron Reagent Manufacturing

Base, Sales Area and Its Competitors

Table 85. Cayman Chemical Mirabegron Reagent Product Portfolios and Specifications

Table 86. Cayman Chemical Mirabegron Reagent Sales (Kg), Revenue (\$ Million), Price

(K USD/Kg) and Gross Margin (2019-2024)

Table 87. Cayman Chemical Main Business

Table 88. Cayman Chemical Latest Developments

Table 89. Bio-Techne Basic Information, Mirabegron Reagent Manufacturing Base,

Sales Area and Its Competitors

Table 90. Bio-Techne Mirabegron Reagent Product Portfolios and Specifications

Table 91. Bio-Techne Mirabegron Reagent Sales (Kg), Revenue (\$ Million), Price (K

USD/Kg) and Gross Margin (2019-2024)

Table 92. Bio-Techne Main Business

Table 93. Bio-Techne Latest Developments

Table 94. LGC Basic Information, Mirabegron Reagent Manufacturing Base, Sales Area and Its Competitors

Table 95. LGC Mirabegron Reagent Product Portfolios and Specifications

Table 96. LGC Mirabegron Reagent Sales (Kg), Revenue (\$ Million), Price (K USD/Kg)

and Gross Margin (2019-2024)

Table 97. LGC Main Business

Table 98. LGC Latest Developments

Table 99. Adoog Bioscience Basic Information, Mirabegron Reagent Manufacturing

Base, Sales Area and Its Competitors

Table 100. Adooq Bioscience Mirabegron Reagent Product Portfolios and Specifications

Table 101. Adooq Bioscience Mirabegron Reagent Sales (Kg), Revenue (\$ Million),

Price (K USD/Kg) and Gross Margin (2019-2024)

Table 102. Adoog Bioscience Main Business

Table 103. Adooq Bioscience Latest Developments

Table 104. SimSon Pharma Basic Information, Mirabegron Reagent Manufacturing

Base, Sales Area and Its Competitors

Table 105. SimSon Pharma Mirabegron Reagent Product Portfolios and Specifications

Table 106. SimSon Pharma Mirabegron Reagent Sales (Kg), Revenue (\$ Million), Price

(K USD/Kg) and Gross Margin (2019-2024)

Table 107. SimSon Pharma Main Business

Table 108. SimSon Pharma Latest Developments

Table 109. AbMole Basic Information, Mirabegron Reagent Manufacturing Base, Sales

Area and Its Competitors



Table 110. AbMole Mirabegron Reagent Product Portfolios and Specifications

Table 111. AbMole Mirabegron Reagent Sales (Kg), Revenue (\$ Million), Price (K

USD/Kg) and Gross Margin (2019-2024)

Table 112. AbMole Main Business

Table 113. AbMole Latest Developments

Table 114. BOC Sciences Basic Information, Mirabegron Reagent Manufacturing Base,

Sales Area and Its Competitors

Table 115. BOC Sciences Mirabegron Reagent Product Portfolios and Specifications

Table 116. BOC Sciences Mirabegron Reagent Sales (Kg), Revenue (\$ Million), Price

(K USD/Kg) and Gross Margin (2019-2024)

Table 117. BOC Sciences Main Business

Table 118. BOC Sciences Latest Developments

Table 119. Shimadzu Basic Information, Mirabegron Reagent Manufacturing Base,

Sales Area and Its Competitors

Table 120. Shimadzu Mirabegron Reagent Product Portfolios and Specifications

Table 121. Shimadzu Mirabegron Reagent Sales (Kg), Revenue (\$ Million), Price (K

USD/Kg) and Gross Margin (2019-2024)

Table 122. Shimadzu Main Business

Table 123. Shimadzu Latest Developments

Table 124. Key Organics Basic Information, Mirabegron Reagent Manufacturing Base,

Sales Area and Its Competitors

Table 125. Key Organics Mirabegron Reagent Product Portfolios and Specifications

Table 126. Key Organics Mirabegron Reagent Sales (Kg), Revenue (\$ Million), Price (K

USD/Kg) and Gross Margin (2019-2024)

Table 127. Key Organics Main Business

Table 128. Key Organics Latest Developments

Table 129. Axon Medchem Basic Information, Mirabegron Reagent Manufacturing

Base, Sales Area and Its Competitors

Table 130. Axon Medchem Mirabegron Reagent Product Portfolios and Specifications

Table 131. Axon Medchem Mirabegron Reagent Sales (Kg), Revenue (\$ Million), Price

(K USD/Kg) and Gross Margin (2019-2024)

Table 132. Axon Medchem Main Business

Table 133. Axon Medchem Latest Developments

Table 134. Aladdin Basic Information, Mirabegron Reagent Manufacturing Base, Sales

Area and Its Competitors

Table 135. Aladdin Mirabegron Reagent Product Portfolios and Specifications

Table 136. Aladdin Mirabegron Reagent Sales (Kg), Revenue (\$ Million), Price (K

USD/Kg) and Gross Margin (2019-2024)

Table 137. Aladdin Main Business



Table 138. Aladdin Latest Developments

Table 139. BioCrick BioTech Basic Information, Mirabegron Reagent Manufacturing

Base, Sales Area and Its Competitors

Table 140. BioCrick BioTech Mirabegron Reagent Product Portfolios and Specifications

Table 141. BioCrick BioTech Mirabegron Reagent Sales (Kg), Revenue (\$ Million),

Price (K USD/Kg) and Gross Margin (2019-2024)

Table 142. BioCrick BioTech Main Business

Table 143. BioCrick BioTech Latest Developments



## **List Of Figures**

#### **LIST OF FIGURES**

- Figure 1. Picture of Mirabegron Reagent
- Figure 2. Mirabegron Reagent Report Years Considered
- Figure 3. Research Objectives
- Figure 4. Research Methodology
- Figure 5. Research Process and Data Source
- Figure 6. Global Mirabegron Reagent Sales Growth Rate 2019-2030 (Kg)
- Figure 7. Global Mirabegron Reagent Revenue Growth Rate 2019-2030 (\$ Millions)
- Figure 8. Mirabegron Reagent Sales by Region (2019, 2023 & 2030) & (\$ Millions)
- Figure 9. Product Picture of Min Purity Less Than 98%
- Figure 10. Product Picture of Min Purity 98%-99%
- Figure 11. Product Picture of Min Purity More Than 99%
- Figure 12. Global Mirabegron Reagent Sales Market Share by Type in 2023
- Figure 13. Global Mirabegron Reagent Revenue Market Share by Type (2019-2024)
- Figure 14. Mirabegron Reagent Consumed in Research
- Figure 15. Global Mirabegron Reagent Market: Research (2019-2024) & (Kg)
- Figure 16. Mirabegron Reagent Consumed in Medical
- Figure 17. Global Mirabegron Reagent Market: Medical (2019-2024) & (Kg)
- Figure 18. Global Mirabegron Reagent Sales Market Share by Application (2023)
- Figure 19. Global Mirabegron Reagent Revenue Market Share by Application in 2023
- Figure 20. Mirabegron Reagent Sales Market by Company in 2023 (Kg)
- Figure 21. Global Mirabegron Reagent Sales Market Share by Company in 2023
- Figure 22. Mirabegron Reagent Revenue Market by Company in 2023 (\$ Million)
- Figure 23. Global Mirabegron Reagent Revenue Market Share by Company in 2023
- Figure 24. Global Mirabegron Reagent Sales Market Share by Geographic Region (2019-2024)
- Figure 25. Global Mirabegron Reagent Revenue Market Share by Geographic Region in 2023
- Figure 26. Americas Mirabegron Reagent Sales 2019-2024 (Kg)
- Figure 27. Americas Mirabegron Reagent Revenue 2019-2024 (\$ Millions)
- Figure 28. APAC Mirabegron Reagent Sales 2019-2024 (Kg)
- Figure 29. APAC Mirabegron Reagent Revenue 2019-2024 (\$ Millions)
- Figure 30. Europe Mirabegron Reagent Sales 2019-2024 (Kg)
- Figure 31. Europe Mirabegron Reagent Revenue 2019-2024 (\$ Millions)
- Figure 32. Middle East & Africa Mirabegron Reagent Sales 2019-2024 (Kg)
- Figure 33. Middle East & Africa Mirabegron Reagent Revenue 2019-2024 (\$ Millions)



- Figure 34. Americas Mirabegron Reagent Sales Market Share by Country in 2023
- Figure 35. Americas Mirabegron Reagent Revenue Market Share by Country in 2023
- Figure 36. Americas Mirabegron Reagent Sales Market Share by Type (2019-2024)
- Figure 37. Americas Mirabegron Reagent Sales Market Share by Application (2019-2024)
- Figure 38. United States Mirabegron Reagent Revenue Growth 2019-2024 (\$ Millions)
- Figure 39. Canada Mirabegron Reagent Revenue Growth 2019-2024 (\$ Millions)
- Figure 40. Mexico Mirabegron Reagent Revenue Growth 2019-2024 (\$ Millions)
- Figure 41. Brazil Mirabegron Reagent Revenue Growth 2019-2024 (\$ Millions)
- Figure 42. APAC Mirabegron Reagent Sales Market Share by Region in 2023
- Figure 43. APAC Mirabegron Reagent Revenue Market Share by Regions in 2023
- Figure 44. APAC Mirabegron Reagent Sales Market Share by Type (2019-2024)
- Figure 45. APAC Mirabegron Reagent Sales Market Share by Application (2019-2024)
- Figure 46. China Mirabegron Reagent Revenue Growth 2019-2024 (\$ Millions)
- Figure 47. Japan Mirabegron Reagent Revenue Growth 2019-2024 (\$ Millions)
- Figure 48. South Korea Mirabegron Reagent Revenue Growth 2019-2024 (\$ Millions)
- Figure 49. Southeast Asia Mirabegron Reagent Revenue Growth 2019-2024 (\$ Millions)
- Figure 50. India Mirabegron Reagent Revenue Growth 2019-2024 (\$ Millions)
- Figure 51. Australia Mirabegron Reagent Revenue Growth 2019-2024 (\$ Millions)
- Figure 52. China Taiwan Mirabegron Reagent Revenue Growth 2019-2024 (\$ Millions)
- Figure 53. Europe Mirabegron Reagent Sales Market Share by Country in 2023
- Figure 54. Europe Mirabegron Reagent Revenue Market Share by Country in 2023
- Figure 55. Europe Mirabegron Reagent Sales Market Share by Type (2019-2024)
- Figure 56. Europe Mirabegron Reagent Sales Market Share by Application (2019-2024)
- Figure 57. Germany Mirabegron Reagent Revenue Growth 2019-2024 (\$ Millions)
- Figure 58. France Mirabegron Reagent Revenue Growth 2019-2024 (\$ Millions)
- Figure 59. UK Mirabegron Reagent Revenue Growth 2019-2024 (\$ Millions)
- Figure 60. Italy Mirabegron Reagent Revenue Growth 2019-2024 (\$ Millions)
- Figure 61. Russia Mirabegron Reagent Revenue Growth 2019-2024 (\$ Millions)
- Figure 62. Middle East & Africa Mirabegron Reagent Sales Market Share by Country in 2023
- Figure 63. Middle East & Africa Mirabegron Reagent Revenue Market Share by Country in 2023
- Figure 64. Middle East & Africa Mirabegron Reagent Sales Market Share by Type (2019-2024)
- Figure 65. Middle East & Africa Mirabegron Reagent Sales Market Share by Application (2019-2024)
- Figure 66. Egypt Mirabegron Reagent Revenue Growth 2019-2024 (\$ Millions)
- Figure 67. South Africa Mirabegron Reagent Revenue Growth 2019-2024 (\$ Millions)



- Figure 68. Israel Mirabegron Reagent Revenue Growth 2019-2024 (\$ Millions)
- Figure 69. Turkey Mirabegron Reagent Revenue Growth 2019-2024 (\$ Millions)
- Figure 70. GCC Country Mirabegron Reagent Revenue Growth 2019-2024 (\$ Millions)
- Figure 71. Manufacturing Cost Structure Analysis of Mirabegron Reagent in 2023
- Figure 72. Manufacturing Process Analysis of Mirabegron Reagent
- Figure 73. Industry Chain Structure of Mirabegron Reagent
- Figure 74. Channels of Distribution
- Figure 75. Global Mirabegron Reagent Sales Market Forecast by Region (2025-2030)
- Figure 76. Global Mirabegron Reagent Revenue Market Share Forecast by Region (2025-2030)
- Figure 77. Global Mirabegron Reagent Sales Market Share Forecast by Type (2025-2030)
- Figure 78. Global Mirabegron Reagent Revenue Market Share Forecast by Type (2025-2030)
- Figure 79. Global Mirabegron Reagent Sales Market Share Forecast by Application (2025-2030)
- Figure 80. Global Mirabegron Reagent Revenue Market Share Forecast by Application (2025-2030)



#### I would like to order

Product name: Global Mirabegron Reagent Market Growth 2024-2030
Product link: <a href="https://marketpublishers.com/r/GEFDDE98BE88EN.html">https://marketpublishers.com/r/GEFDDE98BE88EN.html</a>

Price: US\$ 3,660.00 (Single User License / Electronic Delivery)

If you want to order Corporate License or Hard Copy, please, contact our Customer

Service:

info@marketpublishers.com

## **Payment**

To pay by Credit Card (Visa, MasterCard, American Express, PayPal), please, click button on product page <a href="https://marketpublishers.com/r/GEFDDE98BE88EN.html">https://marketpublishers.com/r/GEFDDE98BE88EN.html</a>

To pay by Wire Transfer, please, fill in your contact details in the form below:

First name:		
Last name:		
Email:		
Company:		
Address:		
City:		
Zip code:		
Country:		
Tel:		
Fax:		
Your message:		
	**All fields are required	
	Custumer signature	

Please, note that by ordering from marketpublishers.com you are agreeing to our Terms & Conditions at <a href="https://marketpublishers.com/docs/terms.html">https://marketpublishers.com/docs/terms.html</a>

To place an order via fax simply print this form, fill in the information below and fax the completed form to +44 20 7900 3970