

Global Miniature Preserved Flower Market Growth 2023-2029

https://marketpublishers.com/r/G0A04BC9749CEN.html

Date: October 2023

Pages: 104

Price: US\$ 3,660.00 (Single User License)

ID: G0A04BC9749CEN

Abstracts

The report requires updating with new data and is sent in 48 hours after order is placed.

According to our LPI (LP Information) latest study, the global Miniature Preserved Flower market size was valued at US\$ million in 2022. With growing demand in downstream market, the Miniature Preserved Flower is forecast to a readjusted size of US\$ million by 2029 with a CAGR of % during review period.

The research report highlights the growth potential of the global Miniature Preserved Flower market. Miniature Preserved Flower are expected to show stable growth in the future market. However, product differentiation, reducing costs, and supply chain optimization remain crucial for the widespread adoption of Miniature Preserved Flower. Market players need to invest in research and development, forge strategic partnerships, and align their offerings with evolving consumer preferences to capitalize on the immense opportunities presented by the Miniature Preserved Flower market.

Key Features:

The report on Miniature Preserved Flower market reflects various aspects and provide valuable insights into the industry.

Market Size and Growth: The research report provide an overview of the current size and growth of the Miniature Preserved Flower market. It may include historical data, market segmentation by Type (e.g., Flower, Bionic Flowers), and regional breakdowns.

Market Drivers and Challenges: The report can identify and analyse the factors driving the growth of the Miniature Preserved Flower market, such as government regulations,



environmental concerns, technological advancements, and changing consumer preferences. It can also highlight the challenges faced by the industry, including infrastructure limitations, range anxiety, and high upfront costs.

Competitive Landscape: The research report provides analysis of the competitive landscape within the Miniature Preserved Flower market. It includes profiles of key players, their market share, strategies, and product offerings. The report can also highlight emerging players and their potential impact on the market.

Technological Developments: The research report can delve into the latest technological developments in the Miniature Preserved Flower industry. This include advancements in Miniature Preserved Flower technology, Miniature Preserved Flower new entrants, Miniature Preserved Flower new investment, and other innovations that are shaping the future of Miniature Preserved Flower.

Downstream Procumbent Preference: The report can shed light on customer procumbent behaviour and adoption trends in the Miniature Preserved Flower market. It includes factors influencing customer 'purchasing decisions, preferences for Miniature Preserved Flower product.

Government Policies and Incentives: The research report analyse the impact of government policies and incentives on the Miniature Preserved Flower market. This may include an assessment of regulatory frameworks, subsidies, tax incentives, and other measures aimed at promoting Miniature Preserved Flower market. The report also evaluates the effectiveness of these policies in driving market growth.

Environmental Impact and Sustainability: The research report assess the environmental impact and sustainability aspects of the Miniature Preserved Flower market.

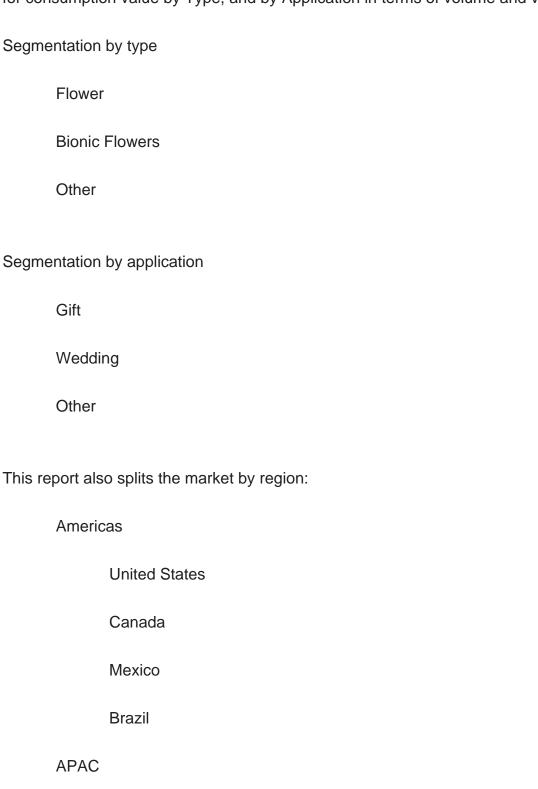
Market Forecasts and Future Outlook: Based on the analysis conducted, the research report provide market forecasts and outlook for the Miniature Preserved Flower industry. This includes projections of market size, growth rates, regional trends, and predictions on technological advancements and policy developments.

Recommendations and Opportunities: The report conclude with recommendations for industry stakeholders, policymakers, and investors. It highlights potential opportunities for market players to capitalize on emerging trends, overcome challenges, and contribute to the growth and development of the Miniature Preserved Flower market.



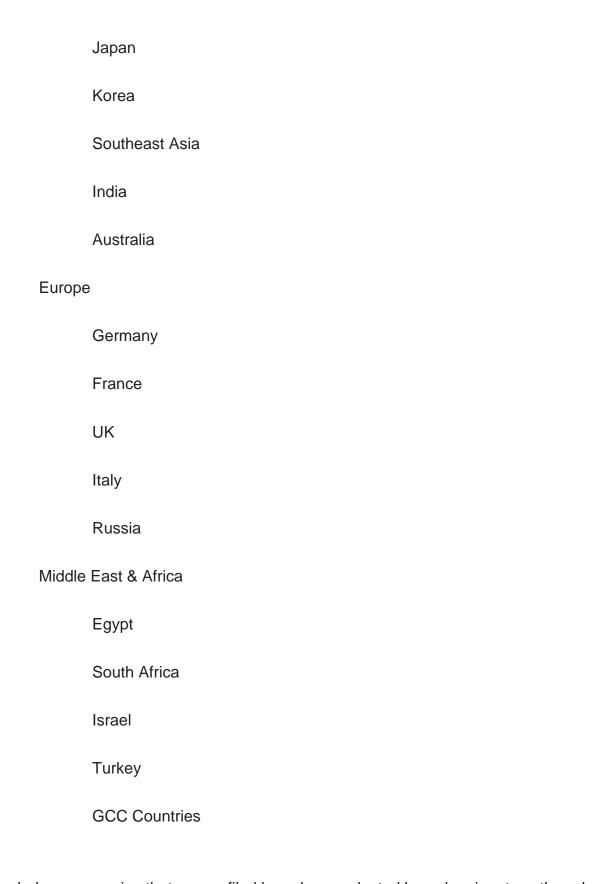
Market Segmentation:

Miniature Preserved Flower market is split by Type and by Application. For the period 2018-2029, the growth among segments provides accurate calculations and forecasts for consumption value by Type, and by Application in terms of volume and value.



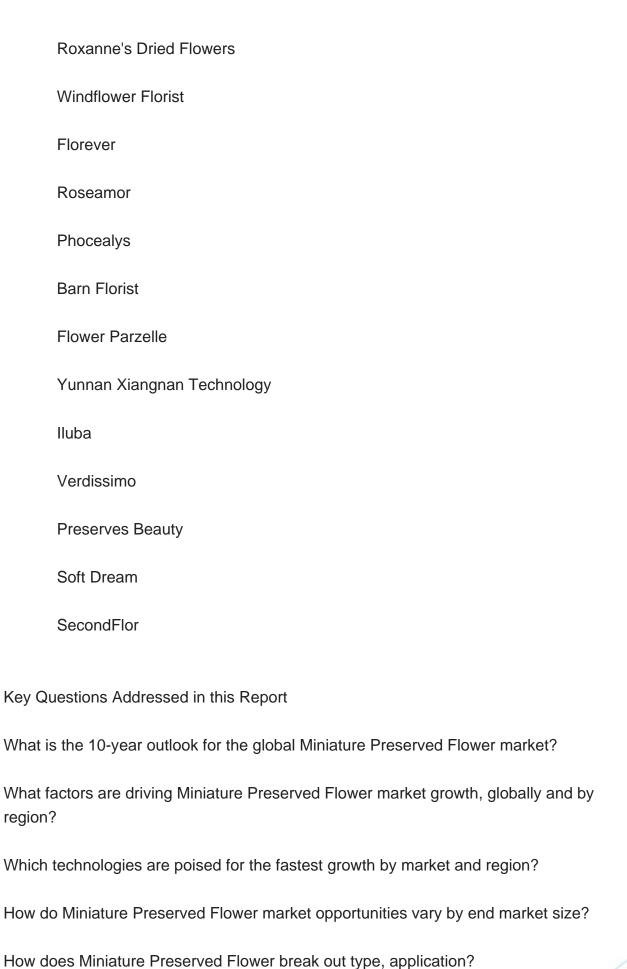
China





The below companies that are profiled have been selected based on inputs gathered from primary experts and analyzing the company's coverage, product portfolio, its market penetration.







Contents

1 SCOPE OF THE REPORT

- 1.1 Market Introduction
- 1.2 Years Considered
- 1.3 Research Objectives
- 1.4 Market Research Methodology
- 1.5 Research Process and Data Source
- 1.6 Economic Indicators
- 1.7 Currency Considered
- 1.8 Market Estimation Caveats

2 EXECUTIVE SUMMARY

- 2.1 World Market Overview
 - 2.1.1 Global Miniature Preserved Flower Annual Sales 2018-2029
- 2.1.2 World Current & Future Analysis for Miniature Preserved Flower by Geographic Region, 2018, 2022 & 2029
- 2.1.3 World Current & Future Analysis for Miniature Preserved Flower by Country/Region, 2018, 2022 & 2029
- 2.2 Miniature Preserved Flower Segment by Type
 - 2.2.1 Flower
 - 2.2.2 Bionic Flowers
 - 2.2.3 Other
- 2.3 Miniature Preserved Flower Sales by Type
 - 2.3.1 Global Miniature Preserved Flower Sales Market Share by Type (2018-2023)
- 2.3.2 Global Miniature Preserved Flower Revenue and Market Share by Type (2018-2023)
- 2.3.3 Global Miniature Preserved Flower Sale Price by Type (2018-2023)
- 2.4 Miniature Preserved Flower Segment by Application
 - 2.4.1 Gift
 - 2.4.2 Wedding
 - 2.4.3 Other
- 2.5 Miniature Preserved Flower Sales by Application
- 2.5.1 Global Miniature Preserved Flower Sale Market Share by Application (2018-2023)
- 2.5.2 Global Miniature Preserved Flower Revenue and Market Share by Application (2018-2023)



2.5.3 Global Miniature Preserved Flower Sale Price by Application (2018-2023)

3 GLOBAL MINIATURE PRESERVED FLOWER BY COMPANY

- 3.1 Global Miniature Preserved Flower Breakdown Data by Company
 - 3.1.1 Global Miniature Preserved Flower Annual Sales by Company (2018-2023)
- 3.1.2 Global Miniature Preserved Flower Sales Market Share by Company (2018-2023)
- 3.2 Global Miniature Preserved Flower Annual Revenue by Company (2018-2023)
 - 3.2.1 Global Miniature Preserved Flower Revenue by Company (2018-2023)
- 3.2.2 Global Miniature Preserved Flower Revenue Market Share by Company (2018-2023)
- 3.3 Global Miniature Preserved Flower Sale Price by Company
- 3.4 Key Manufacturers Miniature Preserved Flower Producing Area Distribution, Sales Area, Product Type
 - 3.4.1 Key Manufacturers Miniature Preserved Flower Product Location Distribution
 - 3.4.2 Players Miniature Preserved Flower Products Offered
- 3.5 Market Concentration Rate Analysis
 - 3.5.1 Competition Landscape Analysis
 - 3.5.2 Concentration Ratio (CR3, CR5 and CR10) & (2018-2023)
- 3.6 New Products and Potential Entrants
- 3.7 Mergers & Acquisitions, Expansion

4 WORLD HISTORIC REVIEW FOR MINIATURE PRESERVED FLOWER BY GEOGRAPHIC REGION

- 4.1 World Historic Miniature Preserved Flower Market Size by Geographic Region (2018-2023)
- 4.1.1 Global Miniature Preserved Flower Annual Sales by Geographic Region (2018-2023)
- 4.1.2 Global Miniature Preserved Flower Annual Revenue by Geographic Region (2018-2023)
- 4.2 World Historic Miniature Preserved Flower Market Size by Country/Region (2018-2023)
 - 4.2.1 Global Miniature Preserved Flower Annual Sales by Country/Region (2018-2023)
- 4.2.2 Global Miniature Preserved Flower Annual Revenue by Country/Region (2018-2023)
- 4.3 Americas Miniature Preserved Flower Sales Growth
- 4.4 APAC Miniature Preserved Flower Sales Growth



- 4.5 Europe Miniature Preserved Flower Sales Growth
- 4.6 Middle East & Africa Miniature Preserved Flower Sales Growth

5 AMERICAS

- 5.1 Americas Miniature Preserved Flower Sales by Country
- 5.1.1 Americas Miniature Preserved Flower Sales by Country (2018-2023)
- 5.1.2 Americas Miniature Preserved Flower Revenue by Country (2018-2023)
- 5.2 Americas Miniature Preserved Flower Sales by Type
- 5.3 Americas Miniature Preserved Flower Sales by Application
- 5.4 United States
- 5.5 Canada
- 5.6 Mexico
- 5.7 Brazil

6 APAC

- 6.1 APAC Miniature Preserved Flower Sales by Region
 - 6.1.1 APAC Miniature Preserved Flower Sales by Region (2018-2023)
 - 6.1.2 APAC Miniature Preserved Flower Revenue by Region (2018-2023)
- 6.2 APAC Miniature Preserved Flower Sales by Type
- 6.3 APAC Miniature Preserved Flower Sales by Application
- 6.4 China
- 6.5 Japan
- 6.6 South Korea
- 6.7 Southeast Asia
- 6.8 India
- 6.9 Australia
- 6.10 China Taiwan

7 EUROPE

- 7.1 Europe Miniature Preserved Flower by Country
 - 7.1.1 Europe Miniature Preserved Flower Sales by Country (2018-2023)
- 7.1.2 Europe Miniature Preserved Flower Revenue by Country (2018-2023)
- 7.2 Europe Miniature Preserved Flower Sales by Type
- 7.3 Europe Miniature Preserved Flower Sales by Application
- 7.4 Germany
- 7.5 France



- 7.6 UK
- 7.7 Italy
- 7.8 Russia

8 MIDDLE EAST & AFRICA

- 8.1 Middle East & Africa Miniature Preserved Flower by Country
 - 8.1.1 Middle East & Africa Miniature Preserved Flower Sales by Country (2018-2023)
- 8.1.2 Middle East & Africa Miniature Preserved Flower Revenue by Country (2018-2023)
- 8.2 Middle East & Africa Miniature Preserved Flower Sales by Type
- 8.3 Middle East & Africa Miniature Preserved Flower Sales by Application
- 8.4 Egypt
- 8.5 South Africa
- 8.6 Israel
- 8.7 Turkey
- 8.8 GCC Countries

9 MARKET DRIVERS, CHALLENGES AND TRENDS

- 9.1 Market Drivers & Growth Opportunities
- 9.2 Market Challenges & Risks
- 9.3 Industry Trends

10 MANUFACTURING COST STRUCTURE ANALYSIS

- 10.1 Raw Material and Suppliers
- 10.2 Manufacturing Cost Structure Analysis of Miniature Preserved Flower
- 10.3 Manufacturing Process Analysis of Miniature Preserved Flower
- 10.4 Industry Chain Structure of Miniature Preserved Flower

11 MARKETING, DISTRIBUTORS AND CUSTOMER

- 11.1 Sales Channel
 - 11.1.1 Direct Channels
 - 11.1.2 Indirect Channels
- 11.2 Miniature Preserved Flower Distributors
- 11.3 Miniature Preserved Flower Customer



12 WORLD FORECAST REVIEW FOR MINIATURE PRESERVED FLOWER BY GEOGRAPHIC REGION

- 12.1 Global Miniature Preserved Flower Market Size Forecast by Region
 - 12.1.1 Global Miniature Preserved Flower Forecast by Region (2024-2029)
- 12.1.2 Global Miniature Preserved Flower Annual Revenue Forecast by Region (2024-2029)
- 12.2 Americas Forecast by Country
- 12.3 APAC Forecast by Region
- 12.4 Europe Forecast by Country
- 12.5 Middle East & Africa Forecast by Country
- 12.6 Global Miniature Preserved Flower Forecast by Type
- 12.7 Global Miniature Preserved Flower Forecast by Application

13 KEY PLAYERS ANALYSIS

- 13.1 Roxanne's Dried Flowers
 - 13.1.1 Roxanne's Dried Flowers Company Information
- 13.1.2 Roxanne's Dried Flowers Miniature Preserved Flower Product Portfolios and Specifications
- 13.1.3 Roxanne's Dried Flowers Miniature Preserved Flower Sales, Revenue, Price and Gross Margin (2018-2023)
 - 13.1.4 Roxanne's Dried Flowers Main Business Overview
 - 13.1.5 Roxanne's Dried Flowers Latest Developments
- 13.2 Windflower Florist
 - 13.2.1 Windflower Florist Company Information
- 13.2.2 Windflower Florist Miniature Preserved Flower Product Portfolios and Specifications
- 13.2.3 Windflower Florist Miniature Preserved Flower Sales, Revenue, Price and Gross Margin (2018-2023)
 - 13.2.4 Windflower Florist Main Business Overview
 - 13.2.5 Windflower Florist Latest Developments
- 13.3 Florever
- 13.3.1 Florever Company Information
- 13.3.2 Florever Miniature Preserved Flower Product Portfolios and Specifications
- 13.3.3 Florever Miniature Preserved Flower Sales, Revenue, Price and Gross Margin (2018-2023)
 - 13.3.4 Florever Main Business Overview
 - 13.3.5 Florever Latest Developments



- 13.4 Roseamor
 - 13.4.1 Roseamor Company Information
 - 13.4.2 Roseamor Miniature Preserved Flower Product Portfolios and Specifications
- 13.4.3 Roseamor Miniature Preserved Flower Sales, Revenue, Price and Gross Margin (2018-2023)
 - 13.4.4 Roseamor Main Business Overview
 - 13.4.5 Roseamor Latest Developments
- 13.5 Phocealys
 - 13.5.1 Phocealys Company Information
 - 13.5.2 Phocealys Miniature Preserved Flower Product Portfolios and Specifications
- 13.5.3 Phocealys Miniature Preserved Flower Sales, Revenue, Price and Gross Margin (2018-2023)
 - 13.5.4 Phocealys Main Business Overview
 - 13.5.5 Phocealys Latest Developments
- 13.6 Barn Florist
 - 13.6.1 Barn Florist Company Information
 - 13.6.2 Barn Florist Miniature Preserved Flower Product Portfolios and Specifications
- 13.6.3 Barn Florist Miniature Preserved Flower Sales, Revenue, Price and Gross Margin (2018-2023)
 - 13.6.4 Barn Florist Main Business Overview
 - 13.6.5 Barn Florist Latest Developments
- 13.7 Flower Parzelle
 - 13.7.1 Flower Parzelle Company Information
- 13.7.2 Flower Parzelle Miniature Preserved Flower Product Portfolios and Specifications
- 13.7.3 Flower Parzelle Miniature Preserved Flower Sales, Revenue, Price and Gross Margin (2018-2023)
 - 13.7.4 Flower Parzelle Main Business Overview
 - 13.7.5 Flower Parzelle Latest Developments
- 13.8 Yunnan Xiangnan Technology
 - 13.8.1 Yunnan Xiangnan Technology Company Information
- 13.8.2 Yunnan Xiangnan Technology Miniature Preserved Flower Product Portfolios and Specifications
- 13.8.3 Yunnan Xiangnan Technology Miniature Preserved Flower Sales, Revenue, Price and Gross Margin (2018-2023)
 - 13.8.4 Yunnan Xiangnan Technology Main Business Overview
 - 13.8.5 Yunnan Xiangnan Technology Latest Developments
- 13.9 Iluba
 - 13.9.1 Iluba Company Information



- 13.9.2 Iluba Miniature Preserved Flower Product Portfolios and Specifications
- 13.9.3 Iluba Miniature Preserved Flower Sales, Revenue, Price and Gross Margin (2018-2023)
 - 13.9.4 Iluba Main Business Overview
 - 13.9.5 Iluba Latest Developments
- 13.10 Verdissimo
 - 13.10.1 Verdissimo Company Information
 - 13.10.2 Verdissimo Miniature Preserved Flower Product Portfolios and Specifications
- 13.10.3 Verdissimo Miniature Preserved Flower Sales, Revenue, Price and Gross Margin (2018-2023)
 - 13.10.4 Verdissimo Main Business Overview
 - 13.10.5 Verdissimo Latest Developments
- 13.11 Preserves Beauty
 - 13.11.1 Preserves Beauty Company Information
- 13.11.2 Preserves Beauty Miniature Preserved Flower Product Portfolios and Specifications
- 13.11.3 Preserves Beauty Miniature Preserved Flower Sales, Revenue, Price and Gross Margin (2018-2023)
 - 13.11.4 Preserves Beauty Main Business Overview
 - 13.11.5 Preserves Beauty Latest Developments
- 13.12 Soft Dream
 - 13.12.1 Soft Dream Company Information
- 13.12.2 Soft Dream Miniature Preserved Flower Product Portfolios and Specifications
- 13.12.3 Soft Dream Miniature Preserved Flower Sales, Revenue, Price and Gross Margin (2018-2023)
 - 13.12.4 Soft Dream Main Business Overview
 - 13.12.5 Soft Dream Latest Developments
- 13.13 SecondFlor
 - 13.13.1 SecondFlor Company Information
 - 13.13.2 SecondFlor Miniature Preserved Flower Product Portfolios and Specifications
- 13.13.3 SecondFlor Miniature Preserved Flower Sales, Revenue, Price and Gross Margin (2018-2023)
 - 13.13.4 SecondFlor Main Business Overview
 - 13.13.5 SecondFlor Latest Developments

14 RESEARCH FINDINGS AND CONCLUSION



List Of Tables

LIST OF TABLES

- Table 1. Miniature Preserved Flower Annual Sales CAGR by Geographic Region (2018, 2022 & 2029) & (\$ millions)
- Table 2. Miniature Preserved Flower Annual Sales CAGR by Country/Region (2018, 2022 & 2029) & (\$ millions)
- Table 3. Major Players of Flower
- Table 4. Major Players of Bionic Flowers
- Table 5. Major Players of Other
- Table 6. Global Miniature Preserved Flower Sales by Type (2018-2023) & (K Units)
- Table 7. Global Miniature Preserved Flower Sales Market Share by Type (2018-2023)
- Table 8. Global Miniature Preserved Flower Revenue by Type (2018-2023) & (\$ million)
- Table 9. Global Miniature Preserved Flower Revenue Market Share by Type (2018-2023)
- Table 10. Global Miniature Preserved Flower Sale Price by Type (2018-2023) & (US\$/Unit)
- Table 11. Global Miniature Preserved Flower Sales by Application (2018-2023) & (K Units)
- Table 12. Global Miniature Preserved Flower Sales Market Share by Application (2018-2023)
- Table 13. Global Miniature Preserved Flower Revenue by Application (2018-2023)
- Table 14. Global Miniature Preserved Flower Revenue Market Share by Application (2018-2023)
- Table 15. Global Miniature Preserved Flower Sale Price by Application (2018-2023) & (US\$/Unit)
- Table 16. Global Miniature Preserved Flower Sales by Company (2018-2023) & (K Units)
- Table 17. Global Miniature Preserved Flower Sales Market Share by Company (2018-2023)
- Table 18. Global Miniature Preserved Flower Revenue by Company (2018-2023) (\$ Millions)
- Table 19. Global Miniature Preserved Flower Revenue Market Share by Company (2018-2023)
- Table 20. Global Miniature Preserved Flower Sale Price by Company (2018-2023) & (US\$/Unit)
- Table 21. Key Manufacturers Miniature Preserved Flower Producing Area Distribution and Sales Area



- Table 22. Players Miniature Preserved Flower Products Offered
- Table 23. Miniature Preserved Flower Concentration Ratio (CR3, CR5 and CR10) & (2018-2023)
- Table 24. New Products and Potential Entrants
- Table 25. Mergers & Acquisitions, Expansion
- Table 26. Global Miniature Preserved Flower Sales by Geographic Region (2018-2023) & (K Units)
- Table 27. Global Miniature Preserved Flower Sales Market Share Geographic Region (2018-2023)
- Table 28. Global Miniature Preserved Flower Revenue by Geographic Region (2018-2023) & (\$ millions)
- Table 29. Global Miniature Preserved Flower Revenue Market Share by Geographic Region (2018-2023)
- Table 30. Global Miniature Preserved Flower Sales by Country/Region (2018-2023) & (K Units)
- Table 31. Global Miniature Preserved Flower Sales Market Share by Country/Region (2018-2023)
- Table 32. Global Miniature Preserved Flower Revenue by Country/Region (2018-2023) & (\$ millions)
- Table 33. Global Miniature Preserved Flower Revenue Market Share by Country/Region (2018-2023)
- Table 34. Americas Miniature Preserved Flower Sales by Country (2018-2023) & (K Units)
- Table 35. Americas Miniature Preserved Flower Sales Market Share by Country (2018-2023)
- Table 36. Americas Miniature Preserved Flower Revenue by Country (2018-2023) & (\$ Millions)
- Table 37. Americas Miniature Preserved Flower Revenue Market Share by Country (2018-2023)
- Table 38. Americas Miniature Preserved Flower Sales by Type (2018-2023) & (K Units)
- Table 39. Americas Miniature Preserved Flower Sales by Application (2018-2023) & (K Units)
- Table 40. APAC Miniature Preserved Flower Sales by Region (2018-2023) & (K Units)
- Table 41. APAC Miniature Preserved Flower Sales Market Share by Region (2018-2023)
- Table 42. APAC Miniature Preserved Flower Revenue by Region (2018-2023) & (\$ Millions)
- Table 43. APAC Miniature Preserved Flower Revenue Market Share by Region (2018-2023)



- Table 44. APAC Miniature Preserved Flower Sales by Type (2018-2023) & (K Units)
- Table 45. APAC Miniature Preserved Flower Sales by Application (2018-2023) & (K Units)
- Table 46. Europe Miniature Preserved Flower Sales by Country (2018-2023) & (K Units)
- Table 47. Europe Miniature Preserved Flower Sales Market Share by Country (2018-2023)
- Table 48. Europe Miniature Preserved Flower Revenue by Country (2018-2023) & (\$ Millions)
- Table 49. Europe Miniature Preserved Flower Revenue Market Share by Country (2018-2023)
- Table 50. Europe Miniature Preserved Flower Sales by Type (2018-2023) & (K Units)
- Table 51. Europe Miniature Preserved Flower Sales by Application (2018-2023) & (K Units)
- Table 52. Middle East & Africa Miniature Preserved Flower Sales by Country (2018-2023) & (K Units)
- Table 53. Middle East & Africa Miniature Preserved Flower Sales Market Share by Country (2018-2023)
- Table 54. Middle East & Africa Miniature Preserved Flower Revenue by Country (2018-2023) & (\$ Millions)
- Table 55. Middle East & Africa Miniature Preserved Flower Revenue Market Share by Country (2018-2023)
- Table 56. Middle East & Africa Miniature Preserved Flower Sales by Type (2018-2023) & (K Units)
- Table 57. Middle East & Africa Miniature Preserved Flower Sales by Application (2018-2023) & (K Units)
- Table 58. Key Market Drivers & Growth Opportunities of Miniature Preserved Flower
- Table 59. Key Market Challenges & Risks of Miniature Preserved Flower
- Table 60. Key Industry Trends of Miniature Preserved Flower
- Table 61. Miniature Preserved Flower Raw Material
- Table 62. Key Suppliers of Raw Materials
- Table 63. Miniature Preserved Flower Distributors List
- Table 64. Miniature Preserved Flower Customer List
- Table 65. Global Miniature Preserved Flower Sales Forecast by Region (2024-2029) & (K Units)
- Table 66. Global Miniature Preserved Flower Revenue Forecast by Region (2024-2029) & (\$ millions)
- Table 67. Americas Miniature Preserved Flower Sales Forecast by Country (2024-2029) & (K Units)
- Table 68. Americas Miniature Preserved Flower Revenue Forecast by Country



(2024-2029) & (\$ millions)

Table 69. APAC Miniature Preserved Flower Sales Forecast by Region (2024-2029) & (K Units)

Table 70. APAC Miniature Preserved Flower Revenue Forecast by Region (2024-2029) & (\$ millions)

Table 71. Europe Miniature Preserved Flower Sales Forecast by Country (2024-2029) & (K Units)

Table 72. Europe Miniature Preserved Flower Revenue Forecast by Country (2024-2029) & (\$ millions)

Table 73. Middle East & Africa Miniature Preserved Flower Sales Forecast by Country (2024-2029) & (K Units)

Table 74. Middle East & Africa Miniature Preserved Flower Revenue Forecast by Country (2024-2029) & (\$ millions)

Table 75. Global Miniature Preserved Flower Sales Forecast by Type (2024-2029) & (K Units)

Table 76. Global Miniature Preserved Flower Revenue Forecast by Type (2024-2029) & (\$ Millions)

Table 77. Global Miniature Preserved Flower Sales Forecast by Application (2024-2029) & (K Units)

Table 78. Global Miniature Preserved Flower Revenue Forecast by Application (2024-2029) & (\$ Millions)

Table 79. Roxanne's Dried Flowers Basic Information, Miniature Preserved Flower Manufacturing Base, Sales Area and Its Competitors

Table 80. Roxanne's Dried Flowers Miniature Preserved Flower Product Portfolios and Specifications

Table 81. Roxanne's Dried Flowers Miniature Preserved Flower Sales (K Units),

Revenue (\$ Million), Price (US\$/Unit) and Gross Margin (2018-2023)

Table 82. Roxanne's Dried Flowers Main Business

Table 83. Roxanne's Dried Flowers Latest Developments

Table 84. Windflower Florist Basic Information, Miniature Preserved Flower

Manufacturing Base, Sales Area and Its Competitors

Table 85. Windflower Florist Miniature Preserved Flower Product Portfolios and Specifications

Table 86. Windflower Florist Miniature Preserved Flower Sales (K Units), Revenue (\$ Million), Price (US\$/Unit) and Gross Margin (2018-2023)

Table 87. Windflower Florist Main Business

Table 88. Windflower Florist Latest Developments

Table 89. Florever Basic Information, Miniature Preserved Flower Manufacturing Base, Sales Area and Its Competitors



Table 90. Florever Miniature Preserved Flower Product Portfolios and Specifications

Table 91. Florever Miniature Preserved Flower Sales (K Units), Revenue (\$ Million),

Price (US\$/Unit) and Gross Margin (2018-2023)

Table 92. Florever Main Business

Table 93. Florever Latest Developments

Table 94. Roseamor Basic Information, Miniature Preserved Flower Manufacturing

Base, Sales Area and Its Competitors

Table 95. Roseamor Miniature Preserved Flower Product Portfolios and Specifications

Table 96. Roseamor Miniature Preserved Flower Sales (K Units), Revenue (\$ Million),

Price (US\$/Unit) and Gross Margin (2018-2023)

Table 97. Roseamor Main Business

Table 98. Roseamor Latest Developments

Table 99. Phocealys Basic Information, Miniature Preserved Flower Manufacturing

Base, Sales Area and Its Competitors

Table 100. Phocealys Miniature Preserved Flower Product Portfolios and Specifications

Table 101. Phocealys Miniature Preserved Flower Sales (K Units), Revenue (\$ Million),

Price (US\$/Unit) and Gross Margin (2018-2023)

Table 102. Phocealys Main Business

Table 103. Phocealys Latest Developments

Table 104. Barn Florist Basic Information, Miniature Preserved Flower Manufacturing

Base, Sales Area and Its Competitors

Table 105. Barn Florist Miniature Preserved Flower Product Portfolios and

Specifications

Table 106. Barn Florist Miniature Preserved Flower Sales (K Units), Revenue (\$

Million), Price (US\$/Unit) and Gross Margin (2018-2023)

Table 107. Barn Florist Main Business

Table 108. Barn Florist Latest Developments

Table 109. Flower Parzelle Basic Information, Miniature Preserved Flower

Manufacturing Base, Sales Area and Its Competitors

Table 110. Flower Parzelle Miniature Preserved Flower Product Portfolios and

Specifications

Table 111. Flower Parzelle Miniature Preserved Flower Sales (K Units), Revenue (\$

Million), Price (US\$/Unit) and Gross Margin (2018-2023)

Table 112. Flower Parzelle Main Business

Table 113. Flower Parzelle Latest Developments

Table 114. Yunnan Xiangnan Technology Basic Information, Miniature Preserved

Flower Manufacturing Base, Sales Area and Its Competitors

Table 115. Yunnan Xiangnan Technology Miniature Preserved Flower Product

Portfolios and Specifications



Table 116. Yunnan Xiangnan Technology Miniature Preserved Flower Sales (K Units),

Revenue (\$ Million), Price (US\$/Unit) and Gross Margin (2018-2023)

Table 117. Yunnan Xiangnan Technology Main Business

Table 118. Yunnan Xiangnan Technology Latest Developments

Table 119. Iluba Basic Information, Miniature Preserved Flower Manufacturing Base,

Sales Area and Its Competitors

Table 120. Iluba Miniature Preserved Flower Product Portfolios and Specifications

Table 121. Iluba Miniature Preserved Flower Sales (K Units), Revenue (\$ Million), Price

(US\$/Unit) and Gross Margin (2018-2023)

Table 122. Iluba Main Business

Table 123. Iluba Latest Developments

Table 124. Verdissimo Basic Information, Miniature Preserved Flower Manufacturing

Base, Sales Area and Its Competitors

Table 125. Verdissimo Miniature Preserved Flower Product Portfolios and

Specifications

Table 126. Verdissimo Miniature Preserved Flower Sales (K Units), Revenue (\$ Million),

Price (US\$/Unit) and Gross Margin (2018-2023)

Table 127. Verdissimo Main Business

Table 128. Verdissimo Latest Developments

Table 129. Preserves Beauty Basic Information, Miniature Preserved Flower

Manufacturing Base, Sales Area and Its Competitors

Table 130. Preserves Beauty Miniature Preserved Flower Product Portfolios and

Specifications

Table 131. Preserves Beauty Miniature Preserved Flower Sales (K Units), Revenue (\$

Million), Price (US\$/Unit) and Gross Margin (2018-2023)

Table 132. Preserves Beauty Main Business

Table 133. Preserves Beauty Latest Developments

Table 134. Soft Dream Basic Information, Miniature Preserved Flower Manufacturing

Base, Sales Area and Its Competitors

Table 135. Soft Dream Miniature Preserved Flower Product Portfolios and

Specifications

Table 136. Soft Dream Miniature Preserved Flower Sales (K Units), Revenue (\$ Million),

Price (US\$/Unit) and Gross Margin (2018-2023)

Table 137. Soft Dream Main Business

Table 138. Soft Dream Latest Developments

Table 139. SecondFlor Basic Information, Miniature Preserved Flower Manufacturing

Base, Sales Area and Its Competitors

Table 140. SecondFlor Miniature Preserved Flower Product Portfolios and

Specifications



Table 141. SecondFlor Miniature Preserved Flower Sales (K Units), Revenue (\$

Million), Price (US\$/Unit) and Gross Margin (2018-2023)

Table 142. SecondFlor Main Business

Table 143. SecondFlor Latest Developments



List Of Figures

LIST OF FIGURES

- Figure 1. Picture of Miniature Preserved Flower
- Figure 2. Miniature Preserved Flower Report Years Considered
- Figure 3. Research Objectives
- Figure 4. Research Methodology
- Figure 5. Research Process and Data Source
- Figure 6. Global Miniature Preserved Flower Sales Growth Rate 2018-2029 (K Units)
- Figure 7. Global Miniature Preserved Flower Revenue Growth Rate 2018-2029 (\$ Millions)
- Figure 8. Miniature Preserved Flower Sales by Region (2018, 2022 & 2029) & (\$ Millions)
- Figure 9. Product Picture of Flower
- Figure 10. Product Picture of Bionic Flowers
- Figure 11. Product Picture of Other
- Figure 12. Global Miniature Preserved Flower Sales Market Share by Type in 2022
- Figure 13. Global Miniature Preserved Flower Revenue Market Share by Type (2018-2023)
- Figure 14. Miniature Preserved Flower Consumed in Gift
- Figure 15. Global Miniature Preserved Flower Market: Gift (2018-2023) & (K Units)
- Figure 16. Miniature Preserved Flower Consumed in Wedding
- Figure 17. Global Miniature Preserved Flower Market: Wedding (2018-2023) & (K Units)
- Figure 18. Miniature Preserved Flower Consumed in Other
- Figure 19. Global Miniature Preserved Flower Market: Other (2018-2023) & (K Units)
- Figure 20. Global Miniature Preserved Flower Sales Market Share by Application (2022)
- Figure 21. Global Miniature Preserved Flower Revenue Market Share by Application in 2022
- Figure 22. Miniature Preserved Flower Sales Market by Company in 2022 (K Units)
- Figure 23. Global Miniature Preserved Flower Sales Market Share by Company in 2022
- Figure 24. Miniature Preserved Flower Revenue Market by Company in 2022 (\$ Million)
- Figure 25. Global Miniature Preserved Flower Revenue Market Share by Company in 2022
- Figure 26. Global Miniature Preserved Flower Sales Market Share by Geographic Region (2018-2023)
- Figure 27. Global Miniature Preserved Flower Revenue Market Share by Geographic Region in 2022
- Figure 28. Americas Miniature Preserved Flower Sales 2018-2023 (K Units)



- Figure 29. Americas Miniature Preserved Flower Revenue 2018-2023 (\$ Millions)
- Figure 30. APAC Miniature Preserved Flower Sales 2018-2023 (K Units)
- Figure 31. APAC Miniature Preserved Flower Revenue 2018-2023 (\$ Millions)
- Figure 32. Europe Miniature Preserved Flower Sales 2018-2023 (K Units)
- Figure 33. Europe Miniature Preserved Flower Revenue 2018-2023 (\$ Millions)
- Figure 34. Middle East & Africa Miniature Preserved Flower Sales 2018-2023 (K Units)
- Figure 35. Middle East & Africa Miniature Preserved Flower Revenue 2018-2023 (\$ Millions)
- Figure 36. Americas Miniature Preserved Flower Sales Market Share by Country in 2022
- Figure 37. Americas Miniature Preserved Flower Revenue Market Share by Country in 2022
- Figure 38. Americas Miniature Preserved Flower Sales Market Share by Type (2018-2023)
- Figure 39. Americas Miniature Preserved Flower Sales Market Share by Application (2018-2023)
- Figure 40. United States Miniature Preserved Flower Revenue Growth 2018-2023 (\$ Millions)
- Figure 41. Canada Miniature Preserved Flower Revenue Growth 2018-2023 (\$ Millions)
- Figure 42. Mexico Miniature Preserved Flower Revenue Growth 2018-2023 (\$ Millions)
- Figure 43. Brazil Miniature Preserved Flower Revenue Growth 2018-2023 (\$ Millions)
- Figure 44. APAC Miniature Preserved Flower Sales Market Share by Region in 2022
- Figure 45. APAC Miniature Preserved Flower Revenue Market Share by Regions in 2022
- Figure 46. APAC Miniature Preserved Flower Sales Market Share by Type (2018-2023)
- Figure 47. APAC Miniature Preserved Flower Sales Market Share by Application (2018-2023)
- Figure 48. China Miniature Preserved Flower Revenue Growth 2018-2023 (\$ Millions)
- Figure 49. Japan Miniature Preserved Flower Revenue Growth 2018-2023 (\$ Millions)
- Figure 50. South Korea Miniature Preserved Flower Revenue Growth 2018-2023 (\$ Millions)
- Figure 51. Southeast Asia Miniature Preserved Flower Revenue Growth 2018-2023 (\$ Millions)
- Figure 52. India Miniature Preserved Flower Revenue Growth 2018-2023 (\$ Millions)
- Figure 53. Australia Miniature Preserved Flower Revenue Growth 2018-2023 (\$ Millions)
- Figure 54. China Taiwan Miniature Preserved Flower Revenue Growth 2018-2023 (\$ Millions)
- Figure 55. Europe Miniature Preserved Flower Sales Market Share by Country in 2022



- Figure 56. Europe Miniature Preserved Flower Revenue Market Share by Country in 2022
- Figure 57. Europe Miniature Preserved Flower Sales Market Share by Type (2018-2023)
- Figure 58. Europe Miniature Preserved Flower Sales Market Share by Application (2018-2023)
- Figure 59. Germany Miniature Preserved Flower Revenue Growth 2018-2023 (\$ Millions)
- Figure 60. France Miniature Preserved Flower Revenue Growth 2018-2023 (\$ Millions)
- Figure 61. UK Miniature Preserved Flower Revenue Growth 2018-2023 (\$ Millions)
- Figure 62. Italy Miniature Preserved Flower Revenue Growth 2018-2023 (\$ Millions)
- Figure 63. Russia Miniature Preserved Flower Revenue Growth 2018-2023 (\$ Millions)
- Figure 64. Middle East & Africa Miniature Preserved Flower Sales Market Share by Country in 2022
- Figure 65. Middle East & Africa Miniature Preserved Flower Revenue Market Share by Country in 2022
- Figure 66. Middle East & Africa Miniature Preserved Flower Sales Market Share by Type (2018-2023)
- Figure 67. Middle East & Africa Miniature Preserved Flower Sales Market Share by Application (2018-2023)
- Figure 68. Egypt Miniature Preserved Flower Revenue Growth 2018-2023 (\$ Millions)
- Figure 69. South Africa Miniature Preserved Flower Revenue Growth 2018-2023 (\$ Millions)
- Figure 70. Israel Miniature Preserved Flower Revenue Growth 2018-2023 (\$ Millions)
- Figure 71. Turkey Miniature Preserved Flower Revenue Growth 2018-2023 (\$ Millions)
- Figure 72. GCC Country Miniature Preserved Flower Revenue Growth 2018-2023 (\$ Millions)
- Figure 73. Manufacturing Cost Structure Analysis of Miniature Preserved Flower in 2022
- Figure 74. Manufacturing Process Analysis of Miniature Preserved Flower
- Figure 75. Industry Chain Structure of Miniature Preserved Flower
- Figure 76. Channels of Distribution
- Figure 77. Global Miniature Preserved Flower Sales Market Forecast by Region (2024-2029)
- Figure 78. Global Miniature Preserved Flower Revenue Market Share Forecast by Region (2024-2029)
- Figure 79. Global Miniature Preserved Flower Sales Market Share Forecast by Type (2024-2029)
- Figure 80. Global Miniature Preserved Flower Revenue Market Share Forecast by Type (2024-2029)



Figure 81. Global Miniature Preserved Flower Sales Market Share Forecast by Application (2024-2029)

Figure 82. Global Miniature Preserved Flower Revenue Market Share Forecast by Application (2024-2029)



I would like to order

Product name: Global Miniature Preserved Flower Market Growth 2023-2029

Product link: https://marketpublishers.com/r/G0A04BC9749CEN.html

Price: US\$ 3,660.00 (Single User License / Electronic Delivery)

If you want to order Corporate License or Hard Copy, please, contact our Customer

Service:

info@marketpublishers.com

Payment

To pay by Credit Card (Visa, MasterCard, American Express, PayPal), please, click button on product page https://marketpublishers.com/r/G0A04BC9749CEN.html

To pay by Wire Transfer, please, fill in your contact details in the form below:

First name:	
Last name:	
Email:	
Company:	
Address:	
City:	
Zip code:	
Country:	
Tel:	
Fax:	
Your message:	
	**All fields are required
	Custumer signature

Please, note that by ordering from marketpublishers.com you are agreeing to our Terms & Conditions at https://marketpublishers.com/docs/terms.html

To place an order via fax simply print this form, fill in the information below and fax the completed form to +44 20 7900 3970