

Global Milking Machine Lining Market Growth 2024-2030

https://marketpublishers.com/r/G094242A826EEN.html

Date: June 2024

Pages: 119

Price: US\$ 3,660.00 (Single User License)

ID: G094242A826EEN

Abstracts

The report requires updating with new data and is sent in 48 hours after order is placed.

According to our LPI (LP Information) latest study, the global Milking Machine Lining market size was valued at US\$ million in 2023. With growing demand in downstream market, the Milking Machine Lining is forecast to a readjusted size of US\$ million by 2030 with a CAGR of % during review period.

The research report highlights the growth potential of the global Milking Machine Lining market. Milking Machine Lining are expected to show stable growth in the future market. However, product differentiation, reducing costs, and supply chain optimization remain crucial for the widespread adoption of Milking Machine Lining. Market players need to invest in research and development, forge strategic partnerships, and align their offerings with evolving consumer preferences to capitalize on the immense opportunities presented by the Milking Machine Lining market.

Key Features:

The report on Milking Machine Lining market reflects various aspects and provide valuable insights into the industry.

Market Size and Growth: The research report provide an overview of the current size and growth of the Milking Machine Lining market. It may include historical data, market segmentation by Type (e.g., Rubber Lining, Latex Lining), and regional breakdowns.

Market Drivers and Challenges: The report can identify and analyse the factors driving the growth of the Milking Machine Lining market, such as government regulations,



environmental concerns, technological advancements, and changing consumer preferences. It can also highlight the challenges faced by the industry, including infrastructure limitations, range anxiety, and high upfront costs.

Competitive Landscape: The research report provides analysis of the competitive landscape within the Milking Machine Lining market. It includes profiles of key players, their market share, strategies, and product offerings. The report can also highlight emerging players and their potential impact on the market.

Technological Developments: The research report can delve into the latest technological developments in the Milking Machine Lining industry. This include advancements in Milking Machine Lining technology, Milking Machine Lining new entrants, Milking Machine Lining new investment, and other innovations that are shaping the future of Milking Machine Lining.

Downstream Procumbent Preference: The report can shed light on customer procumbent behaviour and adoption trends in the Milking Machine Lining market. It includes factors influencing customer 'purchasing decisions, preferences for Milking Machine Lining product.

Government Policies and Incentives: The research report analyse the impact of government policies and incentives on the Milking Machine Lining market. This may include an assessment of regulatory frameworks, subsidies, tax incentives, and other measures aimed at promoting Milking Machine Lining market. The report also evaluates the effectiveness of these policies in driving market growth.

Environmental Impact and Sustainability: The research report assess the environmental impact and sustainability aspects of the Milking Machine Lining market.

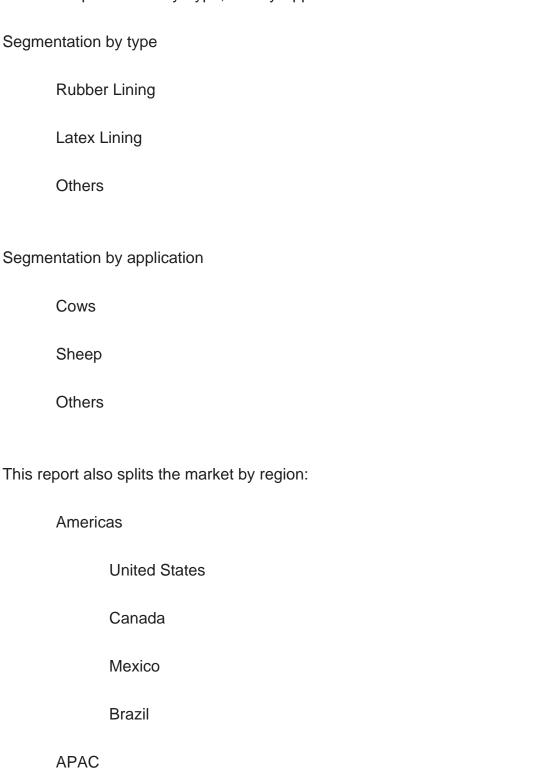
Market Forecasts and Future Outlook: Based on the analysis conducted, the research report provide market forecasts and outlook for the Milking Machine Lining industry. This includes projections of market size, growth rates, regional trends, and predictions on technological advancements and policy developments.

Recommendations and Opportunities: The report conclude with recommendations for industry stakeholders, policymakers, and investors. It highlights potential opportunities for market players to capitalize on emerging trends, overcome challenges, and contribute to the growth and development of the Milking Machine Lining market.



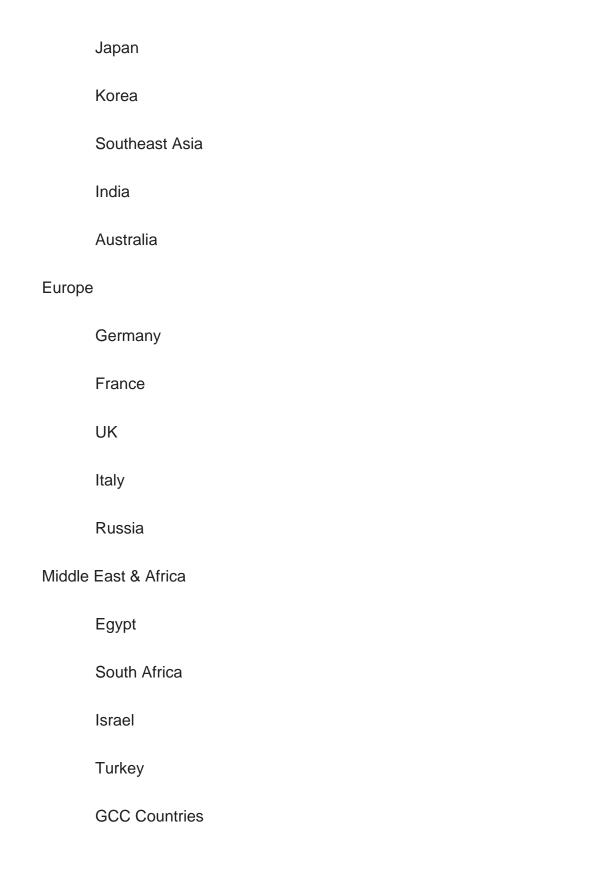
Market Segmentation:

Milking Machine Lining market is split by Type and by Application. For the period 2019-2030, the growth among segments provides accurate calculations and forecasts for consumption value by Type, and by Application in terms of volume and value.



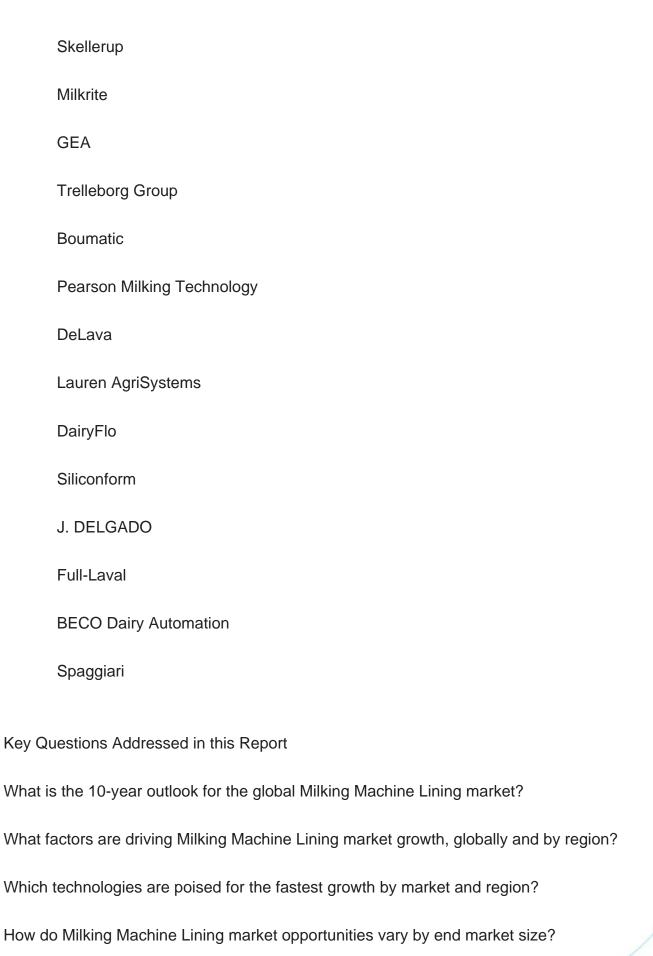
China





The below companies that are profiled have been selected based on inputs gathered from primary experts and analyzing the company's coverage, product portfolio, its market penetration.







How does Milking Machine Lining break out type, application?



Contents

1 SCOPE OF THE REPORT

- 1.1 Market Introduction
- 1.2 Years Considered
- 1.3 Research Objectives
- 1.4 Market Research Methodology
- 1.5 Research Process and Data Source
- 1.6 Economic Indicators
- 1.7 Currency Considered
- 1.8 Market Estimation Caveats

2 EXECUTIVE SUMMARY

- 2.1 World Market Overview
 - 2.1.1 Global Milking Machine Lining Annual Sales 2019-2030
- 2.1.2 World Current & Future Analysis for Milking Machine Lining by Geographic Region, 2019, 2023 & 2030
- 2.1.3 World Current & Future Analysis for Milking Machine Lining by Country/Region, 2019, 2023 & 2030
- 2.2 Milking Machine Lining Segment by Type
 - 2.2.1 Rubber Lining
 - 2.2.2 Latex Lining
 - 2.2.3 Others
- 2.3 Milking Machine Lining Sales by Type
 - 2.3.1 Global Milking Machine Lining Sales Market Share by Type (2019-2024)
 - 2.3.2 Global Milking Machine Lining Revenue and Market Share by Type (2019-2024)
 - 2.3.3 Global Milking Machine Lining Sale Price by Type (2019-2024)
- 2.4 Milking Machine Lining Segment by Application
 - 2.4.1 Cows
 - 2.4.2 Sheep
 - 2.4.3 Others
- 2.5 Milking Machine Lining Sales by Application
 - 2.5.1 Global Milking Machine Lining Sale Market Share by Application (2019-2024)
- 2.5.2 Global Milking Machine Lining Revenue and Market Share by Application (2019-2024)
 - 2.5.3 Global Milking Machine Lining Sale Price by Application (2019-2024)



3 GLOBAL MILKING MACHINE LINING BY COMPANY

- 3.1 Global Milking Machine Lining Breakdown Data by Company
- 3.1.1 Global Milking Machine Lining Annual Sales by Company (2019-2024)
- 3.1.2 Global Milking Machine Lining Sales Market Share by Company (2019-2024)
- 3.2 Global Milking Machine Lining Annual Revenue by Company (2019-2024)
 - 3.2.1 Global Milking Machine Lining Revenue by Company (2019-2024)
- 3.2.2 Global Milking Machine Lining Revenue Market Share by Company (2019-2024)
- 3.3 Global Milking Machine Lining Sale Price by Company
- 3.4 Key Manufacturers Milking Machine Lining Producing Area Distribution, Sales Area, Product Type
 - 3.4.1 Key Manufacturers Milking Machine Lining Product Location Distribution
 - 3.4.2 Players Milking Machine Lining Products Offered
- 3.5 Market Concentration Rate Analysis
 - 3.5.1 Competition Landscape Analysis
 - 3.5.2 Concentration Ratio (CR3, CR5 and CR10) & (2019-2024)
- 3.6 New Products and Potential Entrants
- 3.7 Mergers & Acquisitions, Expansion

4 WORLD HISTORIC REVIEW FOR MILKING MACHINE LINING BY GEOGRAPHIC REGION

- 4.1 World Historic Milking Machine Lining Market Size by Geographic Region (2019-2024)
 - 4.1.1 Global Milking Machine Lining Annual Sales by Geographic Region (2019-2024)
- 4.1.2 Global Milking Machine Lining Annual Revenue by Geographic Region (2019-2024)
- 4.2 World Historic Milking Machine Lining Market Size by Country/Region (2019-2024)
- 4.2.1 Global Milking Machine Lining Annual Sales by Country/Region (2019-2024)
- 4.2.2 Global Milking Machine Lining Annual Revenue by Country/Region (2019-2024)
- 4.3 Americas Milking Machine Lining Sales Growth
- 4.4 APAC Milking Machine Lining Sales Growth
- 4.5 Europe Milking Machine Lining Sales Growth
- 4.6 Middle East & Africa Milking Machine Lining Sales Growth

5 AMERICAS

- 5.1 Americas Milking Machine Lining Sales by Country
 - 5.1.1 Americas Milking Machine Lining Sales by Country (2019-2024)



- 5.1.2 Americas Milking Machine Lining Revenue by Country (2019-2024)
- 5.2 Americas Milking Machine Lining Sales by Type
- 5.3 Americas Milking Machine Lining Sales by Application
- 5.4 United States
- 5.5 Canada
- 5.6 Mexico
- 5.7 Brazil

6 APAC

- 6.1 APAC Milking Machine Lining Sales by Region
 - 6.1.1 APAC Milking Machine Lining Sales by Region (2019-2024)
 - 6.1.2 APAC Milking Machine Lining Revenue by Region (2019-2024)
- 6.2 APAC Milking Machine Lining Sales by Type
- 6.3 APAC Milking Machine Lining Sales by Application
- 6.4 China
- 6.5 Japan
- 6.6 South Korea
- 6.7 Southeast Asia
- 6.8 India
- 6.9 Australia
- 6.10 China Taiwan

7 EUROPE

- 7.1 Europe Milking Machine Lining by Country
 - 7.1.1 Europe Milking Machine Lining Sales by Country (2019-2024)
 - 7.1.2 Europe Milking Machine Lining Revenue by Country (2019-2024)
- 7.2 Europe Milking Machine Lining Sales by Type
- 7.3 Europe Milking Machine Lining Sales by Application
- 7.4 Germany
- 7.5 France
- 7.6 UK
- 7.7 Italy
- 7.8 Russia

8 MIDDLE EAST & AFRICA

8.1 Middle East & Africa Milking Machine Lining by Country



- 8.1.1 Middle East & Africa Milking Machine Lining Sales by Country (2019-2024)
- 8.1.2 Middle East & Africa Milking Machine Lining Revenue by Country (2019-2024)
- 8.2 Middle East & Africa Milking Machine Lining Sales by Type
- 8.3 Middle East & Africa Milking Machine Lining Sales by Application
- 8.4 Egypt
- 8.5 South Africa
- 8.6 Israel
- 8.7 Turkey
- 8.8 GCC Countries

9 MARKET DRIVERS, CHALLENGES AND TRENDS

- 9.1 Market Drivers & Growth Opportunities
- 9.2 Market Challenges & Risks
- 9.3 Industry Trends

10 MANUFACTURING COST STRUCTURE ANALYSIS

- 10.1 Raw Material and Suppliers
- 10.2 Manufacturing Cost Structure Analysis of Milking Machine Lining
- 10.3 Manufacturing Process Analysis of Milking Machine Lining
- 10.4 Industry Chain Structure of Milking Machine Lining

11 MARKETING, DISTRIBUTORS AND CUSTOMER

- 11.1 Sales Channel
 - 11.1.1 Direct Channels
 - 11.1.2 Indirect Channels
- 11.2 Milking Machine Lining Distributors
- 11.3 Milking Machine Lining Customer

12 WORLD FORECAST REVIEW FOR MILKING MACHINE LINING BY GEOGRAPHIC REGION

- 12.1 Global Milking Machine Lining Market Size Forecast by Region
 - 12.1.1 Global Milking Machine Lining Forecast by Region (2025-2030)
- 12.1.2 Global Milking Machine Lining Annual Revenue Forecast by Region (2025-2030)
- 12.2 Americas Forecast by Country



- 12.3 APAC Forecast by Region
- 12.4 Europe Forecast by Country
- 12.5 Middle East & Africa Forecast by Country
- 12.6 Global Milking Machine Lining Forecast by Type
- 12.7 Global Milking Machine Lining Forecast by Application

13 KEY PLAYERS ANALYSIS

- 13.1 Skellerup
 - 13.1.1 Skellerup Company Information
 - 13.1.2 Skellerup Milking Machine Lining Product Portfolios and Specifications
- 13.1.3 Skellerup Milking Machine Lining Sales, Revenue, Price and Gross Margin (2019-2024)
 - 13.1.4 Skellerup Main Business Overview
 - 13.1.5 Skellerup Latest Developments
- 13.2 Milkrite
 - 13.2.1 Milkrite Company Information
 - 13.2.2 Milkrite Milking Machine Lining Product Portfolios and Specifications
- 13.2.3 Milkrite Milking Machine Lining Sales, Revenue, Price and Gross Margin (2019-2024)
 - 13.2.4 Milkrite Main Business Overview
 - 13.2.5 Milkrite Latest Developments
- 13.3 GEA
 - 13.3.1 GEA Company Information
 - 13.3.2 GEA Milking Machine Lining Product Portfolios and Specifications
- 13.3.3 GEA Milking Machine Lining Sales, Revenue, Price and Gross Margin (2019-2024)
 - 13.3.4 GEA Main Business Overview
 - 13.3.5 GEA Latest Developments
- 13.4 Trelleborg Group
 - 13.4.1 Trelleborg Group Company Information
 - 13.4.2 Trelleborg Group Milking Machine Lining Product Portfolios and Specifications
- 13.4.3 Trelleborg Group Milking Machine Lining Sales, Revenue, Price and Gross Margin (2019-2024)
 - 13.4.4 Trelleborg Group Main Business Overview
 - 13.4.5 Trelleborg Group Latest Developments
- 13.5 Boumatic
 - 13.5.1 Boumatic Company Information
 - 13.5.2 Boumatic Milking Machine Lining Product Portfolios and Specifications



- 13.5.3 Boumatic Milking Machine Lining Sales, Revenue, Price and Gross Margin (2019-2024)
 - 13.5.4 Boumatic Main Business Overview
 - 13.5.5 Boumatic Latest Developments
- 13.6 Pearson Milking Technology
 - 13.6.1 Pearson Milking Technology Company Information
- 13.6.2 Pearson Milking Technology Milking Machine Lining Product Portfolios and Specifications
- 13.6.3 Pearson Milking Technology Milking Machine Lining Sales, Revenue, Price and Gross Margin (2019-2024)
 - 13.6.4 Pearson Milking Technology Main Business Overview
 - 13.6.5 Pearson Milking Technology Latest Developments
- 13.7 DeLava
 - 13.7.1 DeLava Company Information
 - 13.7.2 DeLava Milking Machine Lining Product Portfolios and Specifications
- 13.7.3 DeLava Milking Machine Lining Sales, Revenue, Price and Gross Margin (2019-2024)
- 13.7.4 DeLava Main Business Overview
- 13.7.5 DeLava Latest Developments
- 13.8 Lauren AgriSystems
 - 13.8.1 Lauren AgriSystems Company Information
- 13.8.2 Lauren AgriSystems Milking Machine Lining Product Portfolios and Specifications
- 13.8.3 Lauren AgriSystems Milking Machine Lining Sales, Revenue, Price and Gross Margin (2019-2024)
 - 13.8.4 Lauren AgriSystems Main Business Overview
 - 13.8.5 Lauren AgriSystems Latest Developments
- 13.9 DairyFlo
 - 13.9.1 DairyFlo Company Information
 - 13.9.2 DairyFlo Milking Machine Lining Product Portfolios and Specifications
- 13.9.3 DairyFlo Milking Machine Lining Sales, Revenue, Price and Gross Margin (2019-2024)
 - 13.9.4 DairyFlo Main Business Overview
 - 13.9.5 DairyFlo Latest Developments
- 13.10 Siliconform
- 13.10.1 Siliconform Company Information
- 13.10.2 Siliconform Milking Machine Lining Product Portfolios and Specifications
- 13.10.3 Siliconform Milking Machine Lining Sales, Revenue, Price and Gross Margin (2019-2024)



- 13.10.4 Siliconform Main Business Overview
- 13.10.5 Siliconform Latest Developments
- 13.11 J. DELGADO
- 13.11.1 J. DELGADO Company Information
- 13.11.2 J. DELGADO Milking Machine Lining Product Portfolios and Specifications
- 13.11.3 J. DELGADO Milking Machine Lining Sales, Revenue, Price and Gross Margin (2019-2024)
 - 13.11.4 J. DELGADO Main Business Overview
- 13.11.5 J. DELGADO Latest Developments
- 13.12 Full-Laval
 - 13.12.1 Full-Laval Company Information
 - 13.12.2 Full-Laval Milking Machine Lining Product Portfolios and Specifications
- 13.12.3 Full-Laval Milking Machine Lining Sales, Revenue, Price and Gross Margin (2019-2024)
 - 13.12.4 Full-Laval Main Business Overview
 - 13.12.5 Full-Laval Latest Developments
- 13.13 BECO Dairy Automation
 - 13.13.1 BECO Dairy Automation Company Information
- 13.13.2 BECO Dairy Automation Milking Machine Lining Product Portfolios and Specifications
- 13.13.3 BECO Dairy Automation Milking Machine Lining Sales, Revenue, Price and Gross Margin (2019-2024)
 - 13.13.4 BECO Dairy Automation Main Business Overview
 - 13.13.5 BECO Dairy Automation Latest Developments
- 13.14 Spaggiari
 - 13.14.1 Spaggiari Company Information
 - 13.14.2 Spaggiari Milking Machine Lining Product Portfolios and Specifications
- 13.14.3 Spaggiari Milking Machine Lining Sales, Revenue, Price and Gross Margin (2019-2024)
 - 13.14.4 Spaggiari Main Business Overview
 - 13.14.5 Spaggiari Latest Developments

14 RESEARCH FINDINGS AND CONCLUSION



List Of Tables

LIST OF TABLES

- Table 1. Milking Machine Lining Annual Sales CAGR by Geographic Region (2019,
- 2023 & 2030) & (\$ millions)
- Table 2. Milking Machine Lining Annual Sales CAGR by Country/Region (2019, 2023 &
- 2030) & (\$ millions)
- Table 3. Major Players of Rubber Lining
- Table 4. Major Players of Latex Lining
- Table 5. Major Players of Others
- Table 6. Global Milking Machine Lining Sales by Type (2019-2024) & (K Units)
- Table 7. Global Milking Machine Lining Sales Market Share by Type (2019-2024)
- Table 8. Global Milking Machine Lining Revenue by Type (2019-2024) & (\$ million)
- Table 9. Global Milking Machine Lining Revenue Market Share by Type (2019-2024)
- Table 10. Global Milking Machine Lining Sale Price by Type (2019-2024) & (USD/Unit)
- Table 11. Global Milking Machine Lining Sales by Application (2019-2024) & (K Units)
- Table 12. Global Milking Machine Lining Sales Market Share by Application (2019-2024)
- Table 13. Global Milking Machine Lining Revenue by Application (2019-2024)
- Table 14. Global Milking Machine Lining Revenue Market Share by Application (2019-2024)
- Table 15. Global Milking Machine Lining Sale Price by Application (2019-2024) & (USD/Unit)
- Table 16. Global Milking Machine Lining Sales by Company (2019-2024) & (K Units)
- Table 17. Global Milking Machine Lining Sales Market Share by Company (2019-2024)
- Table 18. Global Milking Machine Lining Revenue by Company (2019-2024) (\$ Millions)
- Table 19. Global Milking Machine Lining Revenue Market Share by Company (2019-2024)
- Table 20. Global Milking Machine Lining Sale Price by Company (2019-2024) & (USD/Unit)
- Table 21. Key Manufacturers Milking Machine Lining Producing Area Distribution and Sales Area
- Table 22. Players Milking Machine Lining Products Offered
- Table 23. Milking Machine Lining Concentration Ratio (CR3, CR5 and CR10) & (2019-2024)
- Table 24. New Products and Potential Entrants
- Table 25. Mergers & Acquisitions, Expansion
- Table 26. Global Milking Machine Lining Sales by Geographic Region (2019-2024) & (K



Units)

- Table 27. Global Milking Machine Lining Sales Market Share Geographic Region (2019-2024)
- Table 28. Global Milking Machine Lining Revenue by Geographic Region (2019-2024) & (\$ millions)
- Table 29. Global Milking Machine Lining Revenue Market Share by Geographic Region (2019-2024)
- Table 30. Global Milking Machine Lining Sales by Country/Region (2019-2024) & (K Units)
- Table 31. Global Milking Machine Lining Sales Market Share by Country/Region (2019-2024)
- Table 32. Global Milking Machine Lining Revenue by Country/Region (2019-2024) & (\$ millions)
- Table 33. Global Milking Machine Lining Revenue Market Share by Country/Region (2019-2024)
- Table 34. Americas Milking Machine Lining Sales by Country (2019-2024) & (K Units)
- Table 35. Americas Milking Machine Lining Sales Market Share by Country (2019-2024)
- Table 36. Americas Milking Machine Lining Revenue by Country (2019-2024) & (\$ Millions)
- Table 37. Americas Milking Machine Lining Revenue Market Share by Country (2019-2024)
- Table 38. Americas Milking Machine Lining Sales by Type (2019-2024) & (K Units)
- Table 39. Americas Milking Machine Lining Sales by Application (2019-2024) & (K Units)
- Table 40. APAC Milking Machine Lining Sales by Region (2019-2024) & (K Units)
- Table 41. APAC Milking Machine Lining Sales Market Share by Region (2019-2024)
- Table 42. APAC Milking Machine Lining Revenue by Region (2019-2024) & (\$ Millions)
- Table 43. APAC Milking Machine Lining Revenue Market Share by Region (2019-2024)
- Table 44. APAC Milking Machine Lining Sales by Type (2019-2024) & (K Units)
- Table 45. APAC Milking Machine Lining Sales by Application (2019-2024) & (K Units)
- Table 46. Europe Milking Machine Lining Sales by Country (2019-2024) & (K Units)
- Table 47. Europe Milking Machine Lining Sales Market Share by Country (2019-2024)
- Table 48. Europe Milking Machine Lining Revenue by Country (2019-2024) & (\$ Millions)
- Table 49. Europe Milking Machine Lining Revenue Market Share by Country (2019-2024)
- Table 50. Europe Milking Machine Lining Sales by Type (2019-2024) & (K Units)
- Table 51. Europe Milking Machine Lining Sales by Application (2019-2024) & (K Units)
- Table 52. Middle East & Africa Milking Machine Lining Sales by Country (2019-2024) &



(K Units)

Table 53. Middle East & Africa Milking Machine Lining Sales Market Share by Country (2019-2024)

Table 54. Middle East & Africa Milking Machine Lining Revenue by Country (2019-2024) & (\$ Millions)

Table 55. Middle East & Africa Milking Machine Lining Revenue Market Share by Country (2019-2024)

Table 56. Middle East & Africa Milking Machine Lining Sales by Type (2019-2024) & (K Units)

Table 57. Middle East & Africa Milking Machine Lining Sales by Application (2019-2024) & (K Units)

Table 58. Key Market Drivers & Growth Opportunities of Milking Machine Lining

Table 59. Key Market Challenges & Risks of Milking Machine Lining

Table 60. Key Industry Trends of Milking Machine Lining

Table 61. Milking Machine Lining Raw Material

Table 62. Key Suppliers of Raw Materials

Table 63. Milking Machine Lining Distributors List

Table 64. Milking Machine Lining Customer List

Table 65. Global Milking Machine Lining Sales Forecast by Region (2025-2030) & (K Units)

Table 66. Global Milking Machine Lining Revenue Forecast by Region (2025-2030) & (\$ millions)

Table 67. Americas Milking Machine Lining Sales Forecast by Country (2025-2030) & (K Units)

Table 68. Americas Milking Machine Lining Revenue Forecast by Country (2025-2030) & (\$ millions)

Table 69. APAC Milking Machine Lining Sales Forecast by Region (2025-2030) & (K Units)

Table 70. APAC Milking Machine Lining Revenue Forecast by Region (2025-2030) & (\$ millions)

Table 71. Europe Milking Machine Lining Sales Forecast by Country (2025-2030) & (K Units)

Table 72. Europe Milking Machine Lining Revenue Forecast by Country (2025-2030) & (\$ millions)

Table 73. Middle East & Africa Milking Machine Lining Sales Forecast by Country (2025-2030) & (K Units)

Table 74. Middle East & Africa Milking Machine Lining Revenue Forecast by Country (2025-2030) & (\$ millions)

Table 75. Global Milking Machine Lining Sales Forecast by Type (2025-2030) & (K



Units)

Table 76. Global Milking Machine Lining Revenue Forecast by Type (2025-2030) & (\$ Millions)

Table 77. Global Milking Machine Lining Sales Forecast by Application (2025-2030) & (K Units)

Table 78. Global Milking Machine Lining Revenue Forecast by Application (2025-2030) & (\$ Millions)

Table 79. Skellerup Basic Information, Milking Machine Lining Manufacturing Base, Sales Area and Its Competitors

Table 80. Skellerup Milking Machine Lining Product Portfolios and Specifications

Table 81. Skellerup Milking Machine Lining Sales (K Units), Revenue (\$ Million), Price (USD/Unit) and Gross Margin (2019-2024)

Table 82. Skellerup Main Business

Table 83. Skellerup Latest Developments

Table 84. Milkrite Basic Information, Milking Machine Lining Manufacturing Base, Sales Area and Its Competitors

Table 85. Milkrite Milking Machine Lining Product Portfolios and Specifications

Table 86. Milkrite Milking Machine Lining Sales (K Units), Revenue (\$ Million), Price (USD/Unit) and Gross Margin (2019-2024)

Table 87. Milkrite Main Business

Table 88. Milkrite Latest Developments

Table 89. GEA Basic Information, Milking Machine Lining Manufacturing Base, Sales Area and Its Competitors

Table 90. GEA Milking Machine Lining Product Portfolios and Specifications

Table 91. GEA Milking Machine Lining Sales (K Units), Revenue (\$ Million), Price (USD/Unit) and Gross Margin (2019-2024)

Table 92. GEA Main Business

Table 93. GEA Latest Developments

Table 94. Trelleborg Group Basic Information, Milking Machine Lining Manufacturing Base, Sales Area and Its Competitors

Table 95. Trelleborg Group Milking Machine Lining Product Portfolios and Specifications

Table 96. Trelleborg Group Milking Machine Lining Sales (K Units), Revenue (\$ Million),

Price (USD/Unit) and Gross Margin (2019-2024)

Table 97. Trelleborg Group Main Business

Table 98. Trelleborg Group Latest Developments

Table 99. Boumatic Basic Information, Milking Machine Lining Manufacturing Base,

Sales Area and Its Competitors

Table 100. Boumatic Milking Machine Lining Product Portfolios and Specifications

Table 101. Boumatic Milking Machine Lining Sales (K Units), Revenue (\$ Million), Price



(USD/Unit) and Gross Margin (2019-2024)

Table 102. Boumatic Main Business

Table 103. Boumatic Latest Developments

Table 104. Pearson Milking Technology Basic Information, Milking Machine Lining

Manufacturing Base, Sales Area and Its Competitors

Table 105. Pearson Milking Technology Milking Machine Lining Product Portfolios and Specifications

Table 106. Pearson Milking Technology Milking Machine Lining Sales (K Units),

Revenue (\$ Million), Price (USD/Unit) and Gross Margin (2019-2024)

Table 107. Pearson Milking Technology Main Business

Table 108. Pearson Milking Technology Latest Developments

Table 109. DeLava Basic Information, Milking Machine Lining Manufacturing Base,

Sales Area and Its Competitors

Table 110. DeLava Milking Machine Lining Product Portfolios and Specifications

Table 111. DeLava Milking Machine Lining Sales (K Units), Revenue (\$ Million), Price (USD/Unit) and Gross Margin (2019-2024)

Table 112. DeLava Main Business

Table 113. DeLava Latest Developments

Table 114. Lauren AgriSystems Basic Information, Milking Machine Lining

Manufacturing Base, Sales Area and Its Competitors

Table 115. Lauren AgriSystems Milking Machine Lining Product Portfolios and Specifications

Table 116. Lauren AgriSystems Milking Machine Lining Sales (K Units), Revenue (\$

Million), Price (USD/Unit) and Gross Margin (2019-2024)

Table 117. Lauren AgriSystems Main Business

Table 118. Lauren AgriSystems Latest Developments

Table 119. DairyFlo Basic Information, Milking Machine Lining Manufacturing Base,

Sales Area and Its Competitors

Table 120. DairyFlo Milking Machine Lining Product Portfolios and Specifications

Table 121. DairyFlo Milking Machine Lining Sales (K Units), Revenue (\$ Million), Price

(USD/Unit) and Gross Margin (2019-2024)

Table 122. DairyFlo Main Business

Table 123. DairyFlo Latest Developments

Table 124. Siliconform Basic Information, Milking Machine Lining Manufacturing Base,

Sales Area and Its Competitors

Table 125. Siliconform Milking Machine Lining Product Portfolios and Specifications

Table 126. Siliconform Milking Machine Lining Sales (K Units), Revenue (\$ Million),

Price (USD/Unit) and Gross Margin (2019-2024)

Table 127. Siliconform Main Business



Table 128. Siliconform Latest Developments

Table 129. J. DELGADO Basic Information, Milking Machine Lining Manufacturing

Base, Sales Area and Its Competitors

Table 130. J. DELGADO Milking Machine Lining Product Portfolios and Specifications

Table 131. J. DELGADO Milking Machine Lining Sales (K Units), Revenue (\$ Million),

Price (USD/Unit) and Gross Margin (2019-2024)

Table 132. J. DELGADO Main Business

Table 133. J. DELGADO Latest Developments

Table 134. Full-Laval Basic Information, Milking Machine Lining Manufacturing Base,

Sales Area and Its Competitors

Table 135. Full-Laval Milking Machine Lining Product Portfolios and Specifications

Table 136. Full-Laval Milking Machine Lining Sales (K Units), Revenue (\$ Million), Price

(USD/Unit) and Gross Margin (2019-2024)

Table 137. Full-Laval Main Business

Table 138. Full-Laval Latest Developments

Table 139. BECO Dairy Automation Basic Information, Milking Machine Lining

Manufacturing Base, Sales Area and Its Competitors

Table 140. BECO Dairy Automation Milking Machine Lining Product Portfolios and

Specifications

Table 141. BECO Dairy Automation Milking Machine Lining Sales (K Units), Revenue (\$

Million), Price (USD/Unit) and Gross Margin (2019-2024)

Table 142. BECO Dairy Automation Main Business

Table 143. BECO Dairy Automation Latest Developments

Table 144. Spaggiari Basic Information, Milking Machine Lining Manufacturing Base,

Sales Area and Its Competitors

Table 145. Spaggiari Milking Machine Lining Product Portfolios and Specifications

Table 146. Spaggiari Milking Machine Lining Sales (K Units), Revenue (\$ Million), Price

(USD/Unit) and Gross Margin (2019-2024)

Table 147. Spaggiari Main Business

Table 148. Spaggiari Latest Developments



List Of Figures

LIST OF FIGURES

- Figure 1. Picture of Milking Machine Lining
- Figure 2. Milking Machine Lining Report Years Considered
- Figure 3. Research Objectives
- Figure 4. Research Methodology
- Figure 5. Research Process and Data Source
- Figure 6. Global Milking Machine Lining Sales Growth Rate 2019-2030 (K Units)
- Figure 7. Global Milking Machine Lining Revenue Growth Rate 2019-2030 (\$ Millions)
- Figure 8. Milking Machine Lining Sales by Region (2019, 2023 & 2030) & (\$ Millions)
- Figure 9. Product Picture of Rubber Lining
- Figure 10. Product Picture of Latex Lining
- Figure 11. Product Picture of Others
- Figure 12. Global Milking Machine Lining Sales Market Share by Type in 2023
- Figure 13. Global Milking Machine Lining Revenue Market Share by Type (2019-2024)
- Figure 14. Milking Machine Lining Consumed in Cows
- Figure 15. Global Milking Machine Lining Market: Cows (2019-2024) & (K Units)
- Figure 16. Milking Machine Lining Consumed in Sheep
- Figure 17. Global Milking Machine Lining Market: Sheep (2019-2024) & (K Units)
- Figure 18. Milking Machine Lining Consumed in Others
- Figure 19. Global Milking Machine Lining Market: Others (2019-2024) & (K Units)
- Figure 20. Global Milking Machine Lining Sales Market Share by Application (2023)
- Figure 21. Global Milking Machine Lining Revenue Market Share by Application in 2023
- Figure 22. Milking Machine Lining Sales Market by Company in 2023 (K Units)
- Figure 23. Global Milking Machine Lining Sales Market Share by Company in 2023
- Figure 24. Milking Machine Lining Revenue Market by Company in 2023 (\$ Million)
- Figure 25. Global Milking Machine Lining Revenue Market Share by Company in 2023
- Figure 26. Global Milking Machine Lining Sales Market Share by Geographic Region (2019-2024)
- Figure 27. Global Milking Machine Lining Revenue Market Share by Geographic Region in 2023
- Figure 28. Americas Milking Machine Lining Sales 2019-2024 (K Units)
- Figure 29. Americas Milking Machine Lining Revenue 2019-2024 (\$ Millions)
- Figure 30. APAC Milking Machine Lining Sales 2019-2024 (K Units)
- Figure 31. APAC Milking Machine Lining Revenue 2019-2024 (\$ Millions)
- Figure 32. Europe Milking Machine Lining Sales 2019-2024 (K Units)
- Figure 33. Europe Milking Machine Lining Revenue 2019-2024 (\$ Millions)



- Figure 34. Middle East & Africa Milking Machine Lining Sales 2019-2024 (K Units)
- Figure 35. Middle East & Africa Milking Machine Lining Revenue 2019-2024 (\$ Millions)
- Figure 36. Americas Milking Machine Lining Sales Market Share by Country in 2023
- Figure 37. Americas Milking Machine Lining Revenue Market Share by Country in 2023
- Figure 38. Americas Milking Machine Lining Sales Market Share by Type (2019-2024)
- Figure 39. Americas Milking Machine Lining Sales Market Share by Application (2019-2024)
- Figure 40. United States Milking Machine Lining Revenue Growth 2019-2024 (\$ Millions)
- Figure 41. Canada Milking Machine Lining Revenue Growth 2019-2024 (\$ Millions)
- Figure 42. Mexico Milking Machine Lining Revenue Growth 2019-2024 (\$ Millions)
- Figure 43. Brazil Milking Machine Lining Revenue Growth 2019-2024 (\$ Millions)
- Figure 44. APAC Milking Machine Lining Sales Market Share by Region in 2023
- Figure 45. APAC Milking Machine Lining Revenue Market Share by Regions in 2023
- Figure 46. APAC Milking Machine Lining Sales Market Share by Type (2019-2024)
- Figure 47. APAC Milking Machine Lining Sales Market Share by Application (2019-2024)
- Figure 48. China Milking Machine Lining Revenue Growth 2019-2024 (\$ Millions)
- Figure 49. Japan Milking Machine Lining Revenue Growth 2019-2024 (\$ Millions)
- Figure 50. South Korea Milking Machine Lining Revenue Growth 2019-2024 (\$ Millions)
- Figure 51. Southeast Asia Milking Machine Lining Revenue Growth 2019-2024 (\$ Millions)
- Figure 52. India Milking Machine Lining Revenue Growth 2019-2024 (\$ Millions)
- Figure 53. Australia Milking Machine Lining Revenue Growth 2019-2024 (\$ Millions)
- Figure 54. China Taiwan Milking Machine Lining Revenue Growth 2019-2024 (\$ Millions)
- Figure 55. Europe Milking Machine Lining Sales Market Share by Country in 2023
- Figure 56. Europe Milking Machine Lining Revenue Market Share by Country in 2023
- Figure 57. Europe Milking Machine Lining Sales Market Share by Type (2019-2024)
- Figure 58. Europe Milking Machine Lining Sales Market Share by Application (2019-2024)
- Figure 59. Germany Milking Machine Lining Revenue Growth 2019-2024 (\$ Millions)
- Figure 60. France Milking Machine Lining Revenue Growth 2019-2024 (\$ Millions)
- Figure 61. UK Milking Machine Lining Revenue Growth 2019-2024 (\$ Millions)
- Figure 62. Italy Milking Machine Lining Revenue Growth 2019-2024 (\$ Millions)
- Figure 63. Russia Milking Machine Lining Revenue Growth 2019-2024 (\$ Millions)
- Figure 64. Middle East & Africa Milking Machine Lining Sales Market Share by Country in 2023
- Figure 65. Middle East & Africa Milking Machine Lining Revenue Market Share by



Country in 2023

Figure 66. Middle East & Africa Milking Machine Lining Sales Market Share by Type (2019-2024)

Figure 67. Middle East & Africa Milking Machine Lining Sales Market Share by Application (2019-2024)

Figure 68. Egypt Milking Machine Lining Revenue Growth 2019-2024 (\$ Millions)

Figure 69. South Africa Milking Machine Lining Revenue Growth 2019-2024 (\$ Millions)

Figure 70. Israel Milking Machine Lining Revenue Growth 2019-2024 (\$ Millions)

Figure 71. Turkey Milking Machine Lining Revenue Growth 2019-2024 (\$ Millions)

Figure 72. GCC Country Milking Machine Lining Revenue Growth 2019-2024 (\$ Millions)

Figure 73. Manufacturing Cost Structure Analysis of Milking Machine Lining in 2023

Figure 74. Manufacturing Process Analysis of Milking Machine Lining

Figure 75. Industry Chain Structure of Milking Machine Lining

Figure 76. Channels of Distribution

Figure 77. Global Milking Machine Lining Sales Market Forecast by Region (2025-2030)

Figure 78. Global Milking Machine Lining Revenue Market Share Forecast by Region (2025-2030)

Figure 79. Global Milking Machine Lining Sales Market Share Forecast by Type (2025-2030)

Figure 80. Global Milking Machine Lining Revenue Market Share Forecast by Type (2025-2030)

Figure 81. Global Milking Machine Lining Sales Market Share Forecast by Application (2025-2030)

Figure 82. Global Milking Machine Lining Revenue Market Share Forecast by Application (2025-2030)



I would like to order

Product name: Global Milking Machine Lining Market Growth 2024-2030 Product link: https://marketpublishers.com/r/G094242A826EEN.html

Price: US\$ 3,660.00 (Single User License / Electronic Delivery)

If you want to order Corporate License or Hard Copy, please, contact our Customer

Service:

info@marketpublishers.com

Payment

To pay by Credit Card (Visa, MasterCard, American Express, PayPal), please, click button on product page https://marketpublishers.com/r/G094242A826EEN.html

To pay by Wire Transfer, please, fill in your contact details in the form below:

riist name.	
Last name:	
Email:	
Company:	
Address:	
City:	
Zip code:	
Country:	
Tel:	
Fax:	
Your message:	
	**All fields are required
	Custumer signature

Please, note that by ordering from marketpublishers.com you are agreeing to our Terms & Conditions at https://marketpublishers.com/docs/terms.html

To place an order via fax simply print this form, fill in the information below and fax the completed form to +44 20 7900 3970