

# Global Milk Thistle Health Tonic Market Growth 2024-2030

https://marketpublishers.com/r/G11EFBD860CBEN.html

Date: March 2024

Pages: 111

Price: US\$ 3,660.00 (Single User License)

ID: G11EFBD860CBEN

#### **Abstracts**

The report requires updating with new data and is sent in 48 hours after order is placed.

According to our LPI (LP Information) latest study, the global Milk Thistle Health Tonic market size was valued at US\$ million in 2023. With growing demand in downstream market, the Milk Thistle Health Tonic is forecast to a readjusted size of US\$ million by 2030 with a CAGR of % during review period.

The research report highlights the growth potential of the global Milk Thistle Health Tonic market. Milk Thistle Health Tonic are expected to show stable growth in the future market. However, product differentiation, reducing costs, and supply chain optimization remain crucial for the widespread adoption of Milk Thistle Health Tonic. Market players need to invest in research and development, forge strategic partnerships, and align their offerings with evolving consumer preferences to capitalize on the immense opportunities presented by the Milk Thistle Health Tonic market.

#### Key Features:

The report on Milk Thistle Health Tonic market reflects various aspects and provide valuable insights into the industry.

Market Size and Growth: The research report provide an overview of the current size and growth of the Milk Thistle Health Tonic market. It may include historical data, market segmentation by Type (e.g., Tablets, Capsules), and regional breakdowns.

Market Drivers and Challenges: The report can identify and analyse the factors driving the growth of the Milk Thistle Health Tonic market, such as government regulations,



environmental concerns, technological advancements, and changing consumer preferences. It can also highlight the challenges faced by the industry, including infrastructure limitations, range anxiety, and high upfront costs.

Competitive Landscape: The research report provides analysis of the competitive landscape within the Milk Thistle Health Tonic market. It includes profiles of key players, their market share, strategies, and product offerings. The report can also highlight emerging players and their potential impact on the market.

Technological Developments: The research report can delve into the latest technological developments in the Milk Thistle Health Tonic industry. This include advancements in Milk Thistle Health Tonic technology, Milk Thistle Health Tonic new entrants, Milk Thistle Health Tonic new investment, and other innovations that are shaping the future of Milk Thistle Health Tonic.

Downstream Procumbent Preference: The report can shed light on customer procumbent behaviour and adoption trends in the Milk Thistle Health Tonic market. It includes factors influencing customer 'purchasing decisions, preferences for Milk Thistle Health Tonic product.

Government Policies and Incentives: The research report analyse the impact of government policies and incentives on the Milk Thistle Health Tonic market. This may include an assessment of regulatory frameworks, subsidies, tax incentives, and other measures aimed at promoting Milk Thistle Health Tonic market. The report also evaluates the effectiveness of these policies in driving market growth.

Environmental Impact and Sustainability: The research report assess the environmental impact and sustainability aspects of the Milk Thistle Health Tonic market.

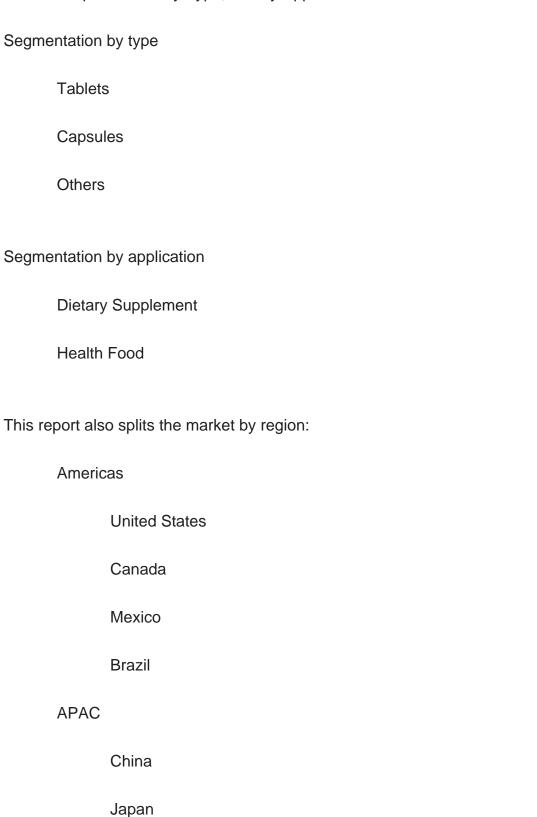
Market Forecasts and Future Outlook: Based on the analysis conducted, the research report provide market forecasts and outlook for the Milk Thistle Health Tonic industry. This includes projections of market size, growth rates, regional trends, and predictions on technological advancements and policy developments.

Recommendations and Opportunities: The report conclude with recommendations for industry stakeholders, policymakers, and investors. It highlights potential opportunities for market players to capitalize on emerging trends, overcome challenges, and contribute to the growth and development of the Milk Thistle Health Tonic market.

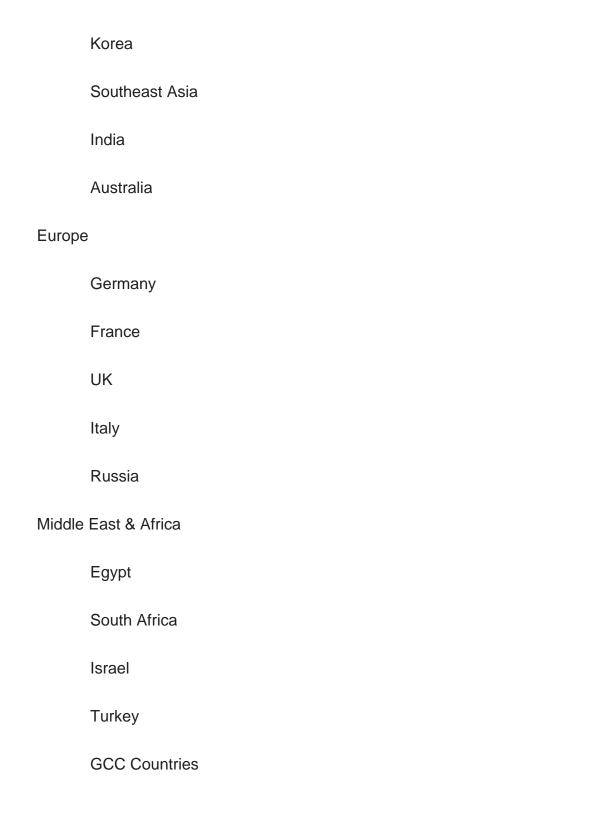


#### Market Segmentation:

Milk Thistle Health Tonic market is split by Type and by Application. For the period 2019-2030, the growth among segments provides accurate calculations and forecasts for consumption value by Type, and by Application in terms of volume and value.



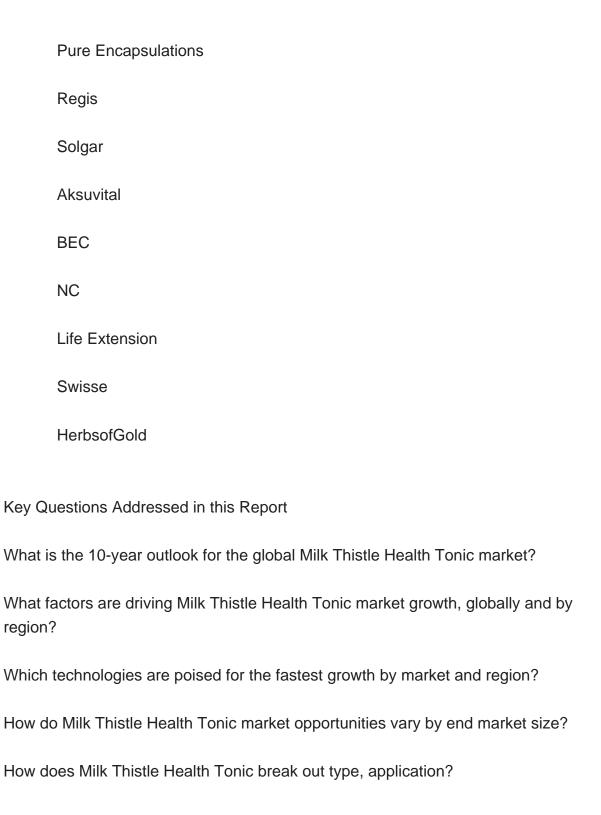




The below companies that are profiled have been selected based on inputs gathered from primary experts and analyzing the company's coverage, product portfolio, its market penetration.

**Health Genesis** 







#### **Contents**

#### 1 SCOPE OF THE REPORT

- 1.1 Market Introduction
- 1.2 Years Considered
- 1.3 Research Objectives
- 1.4 Market Research Methodology
- 1.5 Research Process and Data Source
- 1.6 Economic Indicators
- 1.7 Currency Considered
- 1.8 Market Estimation Caveats

#### **2 EXECUTIVE SUMMARY**

- 2.1 World Market Overview
  - 2.1.1 Global Milk Thistle Health Tonic Annual Sales 2019-2030
- 2.1.2 World Current & Future Analysis for Milk Thistle Health Tonic by Geographic Region, 2019, 2023 & 2030
- 2.1.3 World Current & Future Analysis for Milk Thistle Health Tonic by Country/Region, 2019, 2023 & 2030
- 2.2 Milk Thistle Health Tonic Segment by Type
  - 2.2.1 Tablets
  - 2.2.2 Capsules
  - 2.2.3 Others
- 2.3 Milk Thistle Health Tonic Sales by Type
  - 2.3.1 Global Milk Thistle Health Tonic Sales Market Share by Type (2019-2024)
- 2.3.2 Global Milk Thistle Health Tonic Revenue and Market Share by Type (2019-2024)
  - 2.3.3 Global Milk Thistle Health Tonic Sale Price by Type (2019-2024)
- 2.4 Milk Thistle Health Tonic Segment by Application
  - 2.4.1 Dietary Supplement
  - 2.4.2 Health Food
- 2.5 Milk Thistle Health Tonic Sales by Application
  - 2.5.1 Global Milk Thistle Health Tonic Sale Market Share by Application (2019-2024)
- 2.5.2 Global Milk Thistle Health Tonic Revenue and Market Share by Application (2019-2024)
  - 2.5.3 Global Milk Thistle Health Tonic Sale Price by Application (2019-2024)



#### 3 GLOBAL MILK THISTLE HEALTH TONIC BY COMPANY

- 3.1 Global Milk Thistle Health Tonic Breakdown Data by Company
  - 3.1.1 Global Milk Thistle Health Tonic Annual Sales by Company (2019-2024)
  - 3.1.2 Global Milk Thistle Health Tonic Sales Market Share by Company (2019-2024)
- 3.2 Global Milk Thistle Health Tonic Annual Revenue by Company (2019-2024)
  - 3.2.1 Global Milk Thistle Health Tonic Revenue by Company (2019-2024)
- 3.2.2 Global Milk Thistle Health Tonic Revenue Market Share by Company (2019-2024)
- 3.3 Global Milk Thistle Health Tonic Sale Price by Company
- 3.4 Key Manufacturers Milk Thistle Health Tonic Producing Area Distribution, Sales Area, Product Type
  - 3.4.1 Key Manufacturers Milk Thistle Health Tonic Product Location Distribution
  - 3.4.2 Players Milk Thistle Health Tonic Products Offered
- 3.5 Market Concentration Rate Analysis
  - 3.5.1 Competition Landscape Analysis
  - 3.5.2 Concentration Ratio (CR3, CR5 and CR10) & (2019-2024)
- 3.6 New Products and Potential Entrants
- 3.7 Mergers & Acquisitions, Expansion

## 4 WORLD HISTORIC REVIEW FOR MILK THISTLE HEALTH TONIC BY GEOGRAPHIC REGION

- 4.1 World Historic Milk Thistle Health Tonic Market Size by Geographic Region (2019-2024)
- 4.1.1 Global Milk Thistle Health Tonic Annual Sales by Geographic Region (2019-2024)
- 4.1.2 Global Milk Thistle Health Tonic Annual Revenue by Geographic Region (2019-2024)
- 4.2 World Historic Milk Thistle Health Tonic Market Size by Country/Region (2019-2024)
- 4.2.1 Global Milk Thistle Health Tonic Annual Sales by Country/Region (2019-2024)
- 4.2.2 Global Milk Thistle Health Tonic Annual Revenue by Country/Region (2019-2024)
- 4.3 Americas Milk Thistle Health Tonic Sales Growth
- 4.4 APAC Milk Thistle Health Tonic Sales Growth
- 4.5 Europe Milk Thistle Health Tonic Sales Growth
- 4.6 Middle East & Africa Milk Thistle Health Tonic Sales Growth

#### **5 AMERICAS**



- 5.1 Americas Milk Thistle Health Tonic Sales by Country
  - 5.1.1 Americas Milk Thistle Health Tonic Sales by Country (2019-2024)
  - 5.1.2 Americas Milk Thistle Health Tonic Revenue by Country (2019-2024)
- 5.2 Americas Milk Thistle Health Tonic Sales by Type
- 5.3 Americas Milk Thistle Health Tonic Sales by Application
- 5.4 United States
- 5.5 Canada
- 5.6 Mexico
- 5.7 Brazil

#### 6 APAC

- 6.1 APAC Milk Thistle Health Tonic Sales by Region
  - 6.1.1 APAC Milk Thistle Health Tonic Sales by Region (2019-2024)
- 6.1.2 APAC Milk Thistle Health Tonic Revenue by Region (2019-2024)
- 6.2 APAC Milk Thistle Health Tonic Sales by Type
- 6.3 APAC Milk Thistle Health Tonic Sales by Application
- 6.4 China
- 6.5 Japan
- 6.6 South Korea
- 6.7 Southeast Asia
- 6.8 India
- 6.9 Australia
- 6.10 China Taiwan

#### **7 EUROPE**

- 7.1 Europe Milk Thistle Health Tonic by Country
  - 7.1.1 Europe Milk Thistle Health Tonic Sales by Country (2019-2024)
  - 7.1.2 Europe Milk Thistle Health Tonic Revenue by Country (2019-2024)
- 7.2 Europe Milk Thistle Health Tonic Sales by Type
- 7.3 Europe Milk Thistle Health Tonic Sales by Application
- 7.4 Germany
- 7.5 France
- 7.6 UK
- 7.7 Italy
- 7.8 Russia



#### **8 MIDDLE EAST & AFRICA**

- 8.1 Middle East & Africa Milk Thistle Health Tonic by Country
  - 8.1.1 Middle East & Africa Milk Thistle Health Tonic Sales by Country (2019-2024)
- 8.1.2 Middle East & Africa Milk Thistle Health Tonic Revenue by Country (2019-2024)
- 8.2 Middle East & Africa Milk Thistle Health Tonic Sales by Type
- 8.3 Middle East & Africa Milk Thistle Health Tonic Sales by Application
- 8.4 Egypt
- 8.5 South Africa
- 8.6 Israel
- 8.7 Turkey
- 8.8 GCC Countries

#### 9 MARKET DRIVERS, CHALLENGES AND TRENDS

- 9.1 Market Drivers & Growth Opportunities
- 9.2 Market Challenges & Risks
- 9.3 Industry Trends

#### 10 MANUFACTURING COST STRUCTURE ANALYSIS

- 10.1 Raw Material and Suppliers
- 10.2 Manufacturing Cost Structure Analysis of Milk Thistle Health Tonic
- 10.3 Manufacturing Process Analysis of Milk Thistle Health Tonic
- 10.4 Industry Chain Structure of Milk Thistle Health Tonic

#### 11 MARKETING, DISTRIBUTORS AND CUSTOMER

- 11.1 Sales Channel
  - 11.1.1 Direct Channels
  - 11.1.2 Indirect Channels
- 11.2 Milk Thistle Health Tonic Distributors
- 11.3 Milk Thistle Health Tonic Customer

# 12 WORLD FORECAST REVIEW FOR MILK THISTLE HEALTH TONIC BY GEOGRAPHIC REGION

- 12.1 Global Milk Thistle Health Tonic Market Size Forecast by Region
  - 12.1.1 Global Milk Thistle Health Tonic Forecast by Region (2025-2030)



- 12.1.2 Global Milk Thistle Health Tonic Annual Revenue Forecast by Region (2025-2030)
- 12.2 Americas Forecast by Country
- 12.3 APAC Forecast by Region
- 12.4 Europe Forecast by Country
- 12.5 Middle East & Africa Forecast by Country
- 12.6 Global Milk Thistle Health Tonic Forecast by Type
- 12.7 Global Milk Thistle Health Tonic Forecast by Application

#### 13 KEY PLAYERS ANALYSIS

- 13.1 Health Genesis
  - 13.1.1 Health Genesis Company Information
  - 13.1.2 Health Genesis Milk Thistle Health Tonic Product Portfolios and Specifications
- 13.1.3 Health Genesis Milk Thistle Health Tonic Sales, Revenue, Price and Gross Margin (2019-2024)
  - 13.1.4 Health Genesis Main Business Overview
  - 13.1.5 Health Genesis Latest Developments
- 13.2 Pure Encapsulations
  - 13.2.1 Pure Encapsulations Company Information
- 13.2.2 Pure Encapsulations Milk Thistle Health Tonic Product Portfolios and Specifications
- 13.2.3 Pure Encapsulations Milk Thistle Health Tonic Sales, Revenue, Price and Gross Margin (2019-2024)
  - 13.2.4 Pure Encapsulations Main Business Overview
  - 13.2.5 Pure Encapsulations Latest Developments
- 13.3 Regis
  - 13.3.1 Regis Company Information
  - 13.3.2 Regis Milk Thistle Health Tonic Product Portfolios and Specifications
- 13.3.3 Regis Milk Thistle Health Tonic Sales, Revenue, Price and Gross Margin (2019-2024)
  - 13.3.4 Regis Main Business Overview
  - 13.3.5 Regis Latest Developments
- 13.4 Solgar
  - 13.4.1 Solgar Company Information
  - 13.4.2 Solgar Milk Thistle Health Tonic Product Portfolios and Specifications
- 13.4.3 Solgar Milk Thistle Health Tonic Sales, Revenue, Price and Gross Margin (2019-2024)
  - 13.4.4 Solgar Main Business Overview



- 13.4.5 Solgar Latest Developments
- 13.5 Aksuvital
  - 13.5.1 Aksuvital Company Information
  - 13.5.2 Aksuvital Milk Thistle Health Tonic Product Portfolios and Specifications
- 13.5.3 Aksuvital Milk Thistle Health Tonic Sales, Revenue, Price and Gross Margin (2019-2024)
  - 13.5.4 Aksuvital Main Business Overview
  - 13.5.5 Aksuvital Latest Developments
- 13.6 BEC
  - 13.6.1 BEC Company Information
  - 13.6.2 BEC Milk Thistle Health Tonic Product Portfolios and Specifications
- 13.6.3 BEC Milk Thistle Health Tonic Sales, Revenue, Price and Gross Margin (2019-2024)
  - 13.6.4 BEC Main Business Overview
  - 13.6.5 BEC Latest Developments
- 13.7 NC
  - 13.7.1 NC Company Information
  - 13.7.2 NC Milk Thistle Health Tonic Product Portfolios and Specifications
- 13.7.3 NC Milk Thistle Health Tonic Sales, Revenue, Price and Gross Margin (2019-2024)
  - 13.7.4 NC Main Business Overview
  - 13.7.5 NC Latest Developments
- 13.8 Life Extension
  - 13.8.1 Life Extension Company Information
  - 13.8.2 Life Extension Milk Thistle Health Tonic Product Portfolios and Specifications
- 13.8.3 Life Extension Milk Thistle Health Tonic Sales, Revenue, Price and Gross Margin (2019-2024)
  - 13.8.4 Life Extension Main Business Overview
  - 13.8.5 Life Extension Latest Developments
- 13.9 Swisse
  - 13.9.1 Swisse Company Information
  - 13.9.2 Swisse Milk Thistle Health Tonic Product Portfolios and Specifications
- 13.9.3 Swisse Milk Thistle Health Tonic Sales, Revenue, Price and Gross Margin (2019-2024)
  - 13.9.4 Swisse Main Business Overview
  - 13.9.5 Swisse Latest Developments
- 13.10 HerbsofGold
  - 13.10.1 HerbsofGold Company Information
  - 13.10.2 HerbsofGold Milk Thistle Health Tonic Product Portfolios and Specifications



13.10.3 HerbsofGold Milk Thistle Health Tonic Sales, Revenue, Price and Gross Margin (2019-2024)

13.10.4 HerbsofGold Main Business Overview

13.10.5 HerbsofGold Latest Developments

#### 14 RESEARCH FINDINGS AND CONCLUSION



#### **List Of Tables**

#### LIST OF TABLES

- Table 1. Milk Thistle Health Tonic Annual Sales CAGR by Geographic Region (2019, 2023 & 2030) & (\$ millions)
- Table 2. Milk Thistle Health Tonic Annual Sales CAGR by Country/Region (2019, 2023 & 2030) & (\$ millions)
- Table 3. Major Players of Tablets
- Table 4. Major Players of Capsules
- Table 5. Major Players of Others
- Table 6. Global Milk Thistle Health Tonic Sales by Type (2019-2024) & (K Units)
- Table 7. Global Milk Thistle Health Tonic Sales Market Share by Type (2019-2024)
- Table 8. Global Milk Thistle Health Tonic Revenue by Type (2019-2024) & (\$ million)
- Table 9. Global Milk Thistle Health Tonic Revenue Market Share by Type (2019-2024)
- Table 10. Global Milk Thistle Health Tonic Sale Price by Type (2019-2024) & (US\$/Unit)
- Table 11. Global Milk Thistle Health Tonic Sales by Application (2019-2024) & (K Units)
- Table 12. Global Milk Thistle Health Tonic Sales Market Share by Application (2019-2024)
- Table 13. Global Milk Thistle Health Tonic Revenue by Application (2019-2024)
- Table 14. Global Milk Thistle Health Tonic Revenue Market Share by Application (2019-2024)
- Table 15. Global Milk Thistle Health Tonic Sale Price by Application (2019-2024) & (US\$/Unit)
- Table 16. Global Milk Thistle Health Tonic Sales by Company (2019-2024) & (K Units)
- Table 17. Global Milk Thistle Health Tonic Sales Market Share by Company (2019-2024)
- Table 18. Global Milk Thistle Health Tonic Revenue by Company (2019-2024) (\$ Millions)
- Table 19. Global Milk Thistle Health Tonic Revenue Market Share by Company (2019-2024)
- Table 20. Global Milk Thistle Health Tonic Sale Price by Company (2019-2024) & (US\$/Unit)
- Table 21. Key Manufacturers Milk Thistle Health Tonic Producing Area Distribution and Sales Area
- Table 22. Players Milk Thistle Health Tonic Products Offered
- Table 23. Milk Thistle Health Tonic Concentration Ratio (CR3, CR5 and CR10) & (2019-2024)
- Table 24. New Products and Potential Entrants



- Table 25. Mergers & Acquisitions, Expansion
- Table 26. Global Milk Thistle Health Tonic Sales by Geographic Region (2019-2024) & (K Units)
- Table 27. Global Milk Thistle Health Tonic Sales Market Share Geographic Region (2019-2024)
- Table 28. Global Milk Thistle Health Tonic Revenue by Geographic Region (2019-2024) & (\$ millions)
- Table 29. Global Milk Thistle Health Tonic Revenue Market Share by Geographic Region (2019-2024)
- Table 30. Global Milk Thistle Health Tonic Sales by Country/Region (2019-2024) & (K Units)
- Table 31. Global Milk Thistle Health Tonic Sales Market Share by Country/Region (2019-2024)
- Table 32. Global Milk Thistle Health Tonic Revenue by Country/Region (2019-2024) & (\$ millions)
- Table 33. Global Milk Thistle Health Tonic Revenue Market Share by Country/Region (2019-2024)
- Table 34. Americas Milk Thistle Health Tonic Sales by Country (2019-2024) & (K Units)
- Table 35. Americas Milk Thistle Health Tonic Sales Market Share by Country (2019-2024)
- Table 36. Americas Milk Thistle Health Tonic Revenue by Country (2019-2024) & (\$ Millions)
- Table 37. Americas Milk Thistle Health Tonic Revenue Market Share by Country (2019-2024)
- Table 38. Americas Milk Thistle Health Tonic Sales by Type (2019-2024) & (K Units)
- Table 39. Americas Milk Thistle Health Tonic Sales by Application (2019-2024) & (K Units)
- Table 40. APAC Milk Thistle Health Tonic Sales by Region (2019-2024) & (K Units)
- Table 41. APAC Milk Thistle Health Tonic Sales Market Share by Region (2019-2024)
- Table 42. APAC Milk Thistle Health Tonic Revenue by Region (2019-2024) & (\$ Millions)
- Table 43. APAC Milk Thistle Health Tonic Revenue Market Share by Region (2019-2024)
- Table 44. APAC Milk Thistle Health Tonic Sales by Type (2019-2024) & (K Units)
- Table 45. APAC Milk Thistle Health Tonic Sales by Application (2019-2024) & (K Units)
- Table 46. Europe Milk Thistle Health Tonic Sales by Country (2019-2024) & (K Units)
- Table 47. Europe Milk Thistle Health Tonic Sales Market Share by Country (2019-2024)
- Table 48. Europe Milk Thistle Health Tonic Revenue by Country (2019-2024) & (\$ Millions)



- Table 49. Europe Milk Thistle Health Tonic Revenue Market Share by Country (2019-2024)
- Table 50. Europe Milk Thistle Health Tonic Sales by Type (2019-2024) & (K Units)
- Table 51. Europe Milk Thistle Health Tonic Sales by Application (2019-2024) & (K Units)
- Table 52. Middle East & Africa Milk Thistle Health Tonic Sales by Country (2019-2024) & (K Units)
- Table 53. Middle East & Africa Milk Thistle Health Tonic Sales Market Share by Country (2019-2024)
- Table 54. Middle East & Africa Milk Thistle Health Tonic Revenue by Country (2019-2024) & (\$ Millions)
- Table 55. Middle East & Africa Milk Thistle Health Tonic Revenue Market Share by Country (2019-2024)
- Table 56. Middle East & Africa Milk Thistle Health Tonic Sales by Type (2019-2024) & (K Units)
- Table 57. Middle East & Africa Milk Thistle Health Tonic Sales by Application (2019-2024) & (K Units)
- Table 58. Key Market Drivers & Growth Opportunities of Milk Thistle Health Tonic
- Table 59. Key Market Challenges & Risks of Milk Thistle Health Tonic
- Table 60. Key Industry Trends of Milk Thistle Health Tonic
- Table 61. Milk Thistle Health Tonic Raw Material
- Table 62. Key Suppliers of Raw Materials
- Table 63. Milk Thistle Health Tonic Distributors List
- Table 64. Milk Thistle Health Tonic Customer List
- Table 65. Global Milk Thistle Health Tonic Sales Forecast by Region (2025-2030) & (K Units)
- Table 66. Global Milk Thistle Health Tonic Revenue Forecast by Region (2025-2030) & (\$ millions)
- Table 67. Americas Milk Thistle Health Tonic Sales Forecast by Country (2025-2030) & (K Units)
- Table 68. Americas Milk Thistle Health Tonic Revenue Forecast by Country (2025-2030) & (\$ millions)
- Table 69. APAC Milk Thistle Health Tonic Sales Forecast by Region (2025-2030) & (K Units)
- Table 70. APAC Milk Thistle Health Tonic Revenue Forecast by Region (2025-2030) & (\$ millions)
- Table 71. Europe Milk Thistle Health Tonic Sales Forecast by Country (2025-2030) & (K Units)
- Table 72. Europe Milk Thistle Health Tonic Revenue Forecast by Country (2025-2030) & (\$ millions)



Table 73. Middle East & Africa Milk Thistle Health Tonic Sales Forecast by Country (2025-2030) & (K Units)

Table 74. Middle East & Africa Milk Thistle Health Tonic Revenue Forecast by Country (2025-2030) & (\$ millions)

Table 75. Global Milk Thistle Health Tonic Sales Forecast by Type (2025-2030) & (K Units)

Table 76. Global Milk Thistle Health Tonic Revenue Forecast by Type (2025-2030) & (\$ Millions)

Table 77. Global Milk Thistle Health Tonic Sales Forecast by Application (2025-2030) & (K Units)

Table 78. Global Milk Thistle Health Tonic Revenue Forecast by Application (2025-2030) & (\$ Millions)

Table 79. Health Genesis Basic Information, Milk Thistle Health Tonic Manufacturing Base, Sales Area and Its Competitors

Table 80. Health Genesis Milk Thistle Health Tonic Product Portfolios and Specifications

Table 81. Health Genesis Milk Thistle Health Tonic Sales (K Units), Revenue (\$ Million), Price (US\$/Unit) and Gross Margin (2019-2024)

Table 82. Health Genesis Main Business

Table 83. Health Genesis Latest Developments

Table 84. Pure Encapsulations Basic Information, Milk Thistle Health Tonic

Manufacturing Base, Sales Area and Its Competitors

Table 85. Pure Encapsulations Milk Thistle Health Tonic Product Portfolios and Specifications

Table 86. Pure Encapsulations Milk Thistle Health Tonic Sales (K Units), Revenue (\$ Million), Price (US\$/Unit) and Gross Margin (2019-2024)

Table 87. Pure Encapsulations Main Business

Table 88. Pure Encapsulations Latest Developments

Table 89. Regis Basic Information, Milk Thistle Health Tonic Manufacturing Base, Sales Area and Its Competitors

Table 90. Regis Milk Thistle Health Tonic Product Portfolios and Specifications

Table 91. Regis Milk Thistle Health Tonic Sales (K Units), Revenue (\$ Million), Price (US\$/Unit) and Gross Margin (2019-2024)

Table 92. Regis Main Business

Table 93. Regis Latest Developments

Table 94. Solgar Basic Information, Milk Thistle Health Tonic Manufacturing Base,

Sales Area and Its Competitors

Table 95. Solgar Milk Thistle Health Tonic Product Portfolios and Specifications

Table 96. Solgar Milk Thistle Health Tonic Sales (K Units), Revenue (\$ Million), Price



(US\$/Unit) and Gross Margin (2019-2024)

Table 97. Solgar Main Business

Table 98. Solgar Latest Developments

Table 99. Aksuvital Basic Information, Milk Thistle Health Tonic Manufacturing Base,

Sales Area and Its Competitors

Table 100. Aksuvital Milk Thistle Health Tonic Product Portfolios and Specifications

Table 101. Aksuvital Milk Thistle Health Tonic Sales (K Units), Revenue (\$ Million),

Price (US\$/Unit) and Gross Margin (2019-2024)

Table 102. Aksuvital Main Business

Table 103. Aksuvital Latest Developments

Table 104. BEC Basic Information, Milk Thistle Health Tonic Manufacturing Base, Sales

Area and Its Competitors

Table 105. BEC Milk Thistle Health Tonic Product Portfolios and Specifications

Table 106. BEC Milk Thistle Health Tonic Sales (K Units), Revenue (\$ Million), Price

(US\$/Unit) and Gross Margin (2019-2024)

Table 107. BEC Main Business

Table 108. BEC Latest Developments

Table 109. NC Basic Information, Milk Thistle Health Tonic Manufacturing Base, Sales

Area and Its Competitors

Table 110. NC Milk Thistle Health Tonic Product Portfolios and Specifications

Table 111. NC Milk Thistle Health Tonic Sales (K Units), Revenue (\$ Million), Price

(US\$/Unit) and Gross Margin (2019-2024)

Table 112. NC Main Business

Table 113. NC Latest Developments

Table 114. Life Extension Basic Information, Milk Thistle Health Tonic Manufacturing

Base, Sales Area and Its Competitors

Table 115. Life Extension Milk Thistle Health Tonic Product Portfolios and

**Specifications** 

Table 116. Life Extension Milk Thistle Health Tonic Sales (K Units), Revenue (\$ Million),

Price (US\$/Unit) and Gross Margin (2019-2024)

Table 117. Life Extension Main Business

Table 118. Life Extension Latest Developments

Table 119. Swisse Basic Information, Milk Thistle Health Tonic Manufacturing Base,

Sales Area and Its Competitors

Table 120. Swisse Milk Thistle Health Tonic Product Portfolios and Specifications

Table 121. Swisse Milk Thistle Health Tonic Sales (K Units), Revenue (\$ Million), Price

(US\$/Unit) and Gross Margin (2019-2024)

Table 122. Swisse Main Business

Table 123. Swisse Latest Developments



Table 124. HerbsofGold Basic Information, Milk Thistle Health Tonic Manufacturing

Base, Sales Area and Its Competitors

Table 125. HerbsofGold Milk Thistle Health Tonic Product Portfolios and Specifications

Table 126. HerbsofGold Milk Thistle Health Tonic Sales (K Units), Revenue (\$ Million),

Price (US\$/Unit) and Gross Margin (2019-2024)

Table 127. HerbsofGold Main Business

Table 128. HerbsofGold Latest Developments



### **List Of Figures**

#### LIST OF FIGURES

- Figure 1. Picture of Milk Thistle Health Tonic
- Figure 2. Milk Thistle Health Tonic Report Years Considered
- Figure 3. Research Objectives
- Figure 4. Research Methodology
- Figure 5. Research Process and Data Source
- Figure 6. Global Milk Thistle Health Tonic Sales Growth Rate 2019-2030 (K Units)
- Figure 7. Global Milk Thistle Health Tonic Revenue Growth Rate 2019-2030 (\$ Millions)
- Figure 8. Milk Thistle Health Tonic Sales by Region (2019, 2023 & 2030) & (\$ Millions)
- Figure 9. Product Picture of Tablets
- Figure 10. Product Picture of Capsules
- Figure 11. Product Picture of Others
- Figure 12. Global Milk Thistle Health Tonic Sales Market Share by Type in 2023
- Figure 13. Global Milk Thistle Health Tonic Revenue Market Share by Type (2019-2024)
- Figure 14. Milk Thistle Health Tonic Consumed in Dietary Supplement
- Figure 15. Global Milk Thistle Health Tonic Market: Dietary Supplement (2019-2024) & (K Units)
- Figure 16. Milk Thistle Health Tonic Consumed in Health Food
- Figure 17. Global Milk Thistle Health Tonic Market: Health Food (2019-2024) & (K Units)
- Figure 18. Global Milk Thistle Health Tonic Sales Market Share by Application (2023)
- Figure 19. Global Milk Thistle Health Tonic Revenue Market Share by Application in 2023
- Figure 20. Milk Thistle Health Tonic Sales Market by Company in 2023 (K Units)
- Figure 21. Global Milk Thistle Health Tonic Sales Market Share by Company in 2023
- Figure 22. Milk Thistle Health Tonic Revenue Market by Company in 2023 (\$ Million)
- Figure 23. Global Milk Thistle Health Tonic Revenue Market Share by Company in 2023
- Figure 24. Global Milk Thistle Health Tonic Sales Market Share by Geographic Region (2019-2024)
- Figure 25. Global Milk Thistle Health Tonic Revenue Market Share by Geographic Region in 2023
- Figure 26. Americas Milk Thistle Health Tonic Sales 2019-2024 (K Units)
- Figure 27. Americas Milk Thistle Health Tonic Revenue 2019-2024 (\$ Millions)
- Figure 28. APAC Milk Thistle Health Tonic Sales 2019-2024 (K Units)
- Figure 29. APAC Milk Thistle Health Tonic Revenue 2019-2024 (\$ Millions)
- Figure 30. Europe Milk Thistle Health Tonic Sales 2019-2024 (K Units)



- Figure 31. Europe Milk Thistle Health Tonic Revenue 2019-2024 (\$ Millions)
- Figure 32. Middle East & Africa Milk Thistle Health Tonic Sales 2019-2024 (K Units)
- Figure 33. Middle East & Africa Milk Thistle Health Tonic Revenue 2019-2024 (\$ Millions)
- Figure 34. Americas Milk Thistle Health Tonic Sales Market Share by Country in 2023
- Figure 35. Americas Milk Thistle Health Tonic Revenue Market Share by Country in 2023
- Figure 36. Americas Milk Thistle Health Tonic Sales Market Share by Type (2019-2024)
- Figure 37. Americas Milk Thistle Health Tonic Sales Market Share by Application (2019-2024)
- Figure 38. United States Milk Thistle Health Tonic Revenue Growth 2019-2024 (\$ Millions)
- Figure 39. Canada Milk Thistle Health Tonic Revenue Growth 2019-2024 (\$ Millions)
- Figure 40. Mexico Milk Thistle Health Tonic Revenue Growth 2019-2024 (\$ Millions)
- Figure 41. Brazil Milk Thistle Health Tonic Revenue Growth 2019-2024 (\$ Millions)
- Figure 42. APAC Milk Thistle Health Tonic Sales Market Share by Region in 2023
- Figure 43. APAC Milk Thistle Health Tonic Revenue Market Share by Regions in 2023
- Figure 44. APAC Milk Thistle Health Tonic Sales Market Share by Type (2019-2024)
- Figure 45. APAC Milk Thistle Health Tonic Sales Market Share by Application (2019-2024)
- Figure 46. China Milk Thistle Health Tonic Revenue Growth 2019-2024 (\$ Millions)
- Figure 47. Japan Milk Thistle Health Tonic Revenue Growth 2019-2024 (\$ Millions)
- Figure 48. South Korea Milk Thistle Health Tonic Revenue Growth 2019-2024 (\$ Millions)
- Figure 49. Southeast Asia Milk Thistle Health Tonic Revenue Growth 2019-2024 (\$ Millions)
- Figure 50. India Milk Thistle Health Tonic Revenue Growth 2019-2024 (\$ Millions)
- Figure 51. Australia Milk Thistle Health Tonic Revenue Growth 2019-2024 (\$ Millions)
- Figure 52. China Taiwan Milk Thistle Health Tonic Revenue Growth 2019-2024 (\$ Millions)
- Figure 53. Europe Milk Thistle Health Tonic Sales Market Share by Country in 2023
- Figure 54. Europe Milk Thistle Health Tonic Revenue Market Share by Country in 2023
- Figure 55. Europe Milk Thistle Health Tonic Sales Market Share by Type (2019-2024)
- Figure 56. Europe Milk Thistle Health Tonic Sales Market Share by Application (2019-2024)
- Figure 57. Germany Milk Thistle Health Tonic Revenue Growth 2019-2024 (\$ Millions)
- Figure 58. France Milk Thistle Health Tonic Revenue Growth 2019-2024 (\$ Millions)
- Figure 59. UK Milk Thistle Health Tonic Revenue Growth 2019-2024 (\$ Millions)
- Figure 60. Italy Milk Thistle Health Tonic Revenue Growth 2019-2024 (\$ Millions)



- Figure 61. Russia Milk Thistle Health Tonic Revenue Growth 2019-2024 (\$ Millions)
- Figure 62. Middle East & Africa Milk Thistle Health Tonic Sales Market Share by Country in 2023
- Figure 63. Middle East & Africa Milk Thistle Health Tonic Revenue Market Share by Country in 2023
- Figure 64. Middle East & Africa Milk Thistle Health Tonic Sales Market Share by Type (2019-2024)
- Figure 65. Middle East & Africa Milk Thistle Health Tonic Sales Market Share by Application (2019-2024)
- Figure 66. Egypt Milk Thistle Health Tonic Revenue Growth 2019-2024 (\$ Millions)
- Figure 67. South Africa Milk Thistle Health Tonic Revenue Growth 2019-2024 (\$ Millions)
- Figure 68. Israel Milk Thistle Health Tonic Revenue Growth 2019-2024 (\$ Millions)
- Figure 69. Turkey Milk Thistle Health Tonic Revenue Growth 2019-2024 (\$ Millions)
- Figure 70. GCC Country Milk Thistle Health Tonic Revenue Growth 2019-2024 (\$ Millions)
- Figure 71. Manufacturing Cost Structure Analysis of Milk Thistle Health Tonic in 2023
- Figure 72. Manufacturing Process Analysis of Milk Thistle Health Tonic
- Figure 73. Industry Chain Structure of Milk Thistle Health Tonic
- Figure 74. Channels of Distribution
- Figure 75. Global Milk Thistle Health Tonic Sales Market Forecast by Region (2025-2030)
- Figure 76. Global Milk Thistle Health Tonic Revenue Market Share Forecast by Region (2025-2030)
- Figure 77. Global Milk Thistle Health Tonic Sales Market Share Forecast by Type (2025-2030)
- Figure 78. Global Milk Thistle Health Tonic Revenue Market Share Forecast by Type (2025-2030)
- Figure 79. Global Milk Thistle Health Tonic Sales Market Share Forecast by Application (2025-2030)
- Figure 80. Global Milk Thistle Health Tonic Revenue Market Share Forecast by Application (2025-2030)



#### I would like to order

Product name: Global Milk Thistle Health Tonic Market Growth 2024-2030
Product link: <a href="https://marketpublishers.com/r/G11EFBD860CBEN.html">https://marketpublishers.com/r/G11EFBD860CBEN.html</a>

Price: US\$ 3,660.00 (Single User License / Electronic Delivery)

If you want to order Corporate License or Hard Copy, please, contact our Customer

Service:

info@marketpublishers.com

### **Payment**

First name: Last name: Email:

To pay by Credit Card (Visa, MasterCard, American Express, PayPal), please, click button on product page <a href="https://marketpublishers.com/r/G11EFBD860CBEN.html">https://marketpublishers.com/r/G11EFBD860CBEN.html</a>

To pay by Wire Transfer, please, fill in your contact details in the form below:

Company:	
Address:	
City:	
Zip code:	
Country:	
Tel:	
Fax:	
Your message:	
	**All fields are required
	Custumer signature

To place an order via fax simply print this form, fill in the information below and fax the completed form to +44 20 7900 3970

& Conditions at https://marketpublishers.com/docs/terms.html

Please, note that by ordering from marketpublishers.com you are agreeing to our Terms