

Global Milk Protein Analyzer Market Growth 2024-2030

https://marketpublishers.com/r/G4611274AAEEN.html

Date: March 2024

Pages: 140

Price: US\$ 3,660.00 (Single User License)

ID: G4611274AAEEN

Abstracts

The report requires updating with new data and is sent in 48 hours after order is placed.

According to our LPI (LP Information) latest study, the global Milk Protein Analyzer market size was valued at US\$ million in 2023. With growing demand in downstream market, the Milk Protein Analyzer is forecast to a readjusted size of US\$ million by 2030 with a CAGR of % during review period.

The research report highlights the growth potential of the global Milk Protein Analyzer market. Milk Protein Analyzer are expected to show stable growth in the future market. However, product differentiation, reducing costs, and supply chain optimization remain crucial for the widespread adoption of Milk Protein Analyzer. Market players need to invest in research and development, forge strategic partnerships, and align their offerings with evolving consumer preferences to capitalize on the immense opportunities presented by the Milk Protein Analyzer market.

Milk Analyzers is an accurate milk testing devices with adulterant screening.

Key Features:

The report on Milk Protein Analyzer market reflects various aspects and provide valuable insights into the industry.

Market Size and Growth: The research report provide an overview of the current size and growth of the Milk Protein Analyzer market. It may include historical data, market segmentation by Type (e.g., Ultrasonic Milk Analyzer, Infrared Milk Analyzer), and regional breakdowns.

Market Drivers and Challenges: The report can identify and analyse the factors driving



the growth of the Milk Protein Analyzer market, such as government regulations, environmental concerns, technological advancements, and changing consumer preferences. It can also highlight the challenges faced by the industry, including infrastructure limitations, range anxiety, and high upfront costs.

Competitive Landscape: The research report provides analysis of the competitive landscape within the Milk Protein Analyzer market. It includes profiles of key players, their market share, strategies, and product offerings. The report can also highlight emerging players and their potential impact on the market.

Technological Developments: The research report can delve into the latest technological developments in the Milk Protein Analyzer industry. This include advancements in Milk Protein Analyzer technology, Milk Protein Analyzer new entrants, Milk Protein Analyzer new investment, and other innovations that are shaping the future of Milk Protein Analyzer.

Downstream Procumbent Preference: The report can shed light on customer procumbent behaviour and adoption trends in the Milk Protein Analyzer market. It includes factors influencing customer 'purchasing decisions, preferences for Milk Protein Analyzer product.

Government Policies and Incentives: The research report analyse the impact of government policies and incentives on the Milk Protein Analyzer market. This may include an assessment of regulatory frameworks, subsidies, tax incentives, and other measures aimed at promoting Milk Protein Analyzer market. The report also evaluates the effectiveness of these policies in driving market growth.

Environmental Impact and Sustainability: The research report assess the environmental impact and sustainability aspects of the Milk Protein Analyzer market.

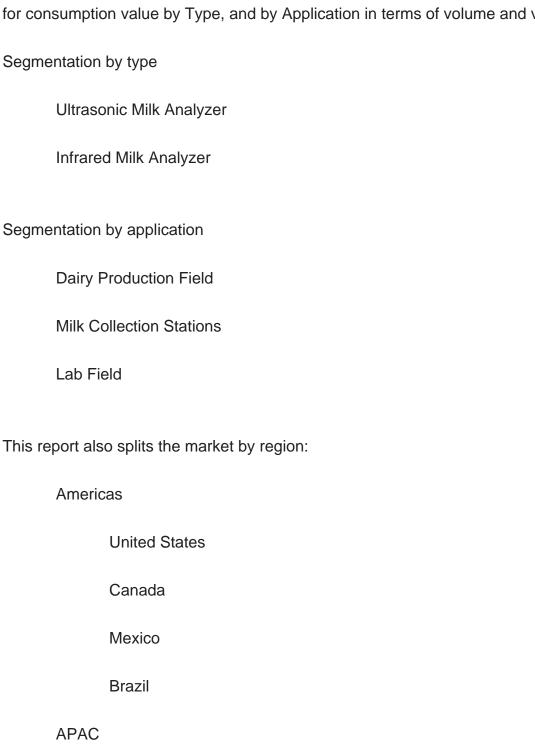
Market Forecasts and Future Outlook: Based on the analysis conducted, the research report provide market forecasts and outlook for the Milk Protein Analyzer industry. This includes projections of market size, growth rates, regional trends, and predictions on technological advancements and policy developments.

Recommendations and Opportunities: The report conclude with recommendations for industry stakeholders, policymakers, and investors. It highlights potential opportunities for market players to capitalize on emerging trends, overcome challenges, and contribute to the growth and development of the Milk Protein Analyzer market.



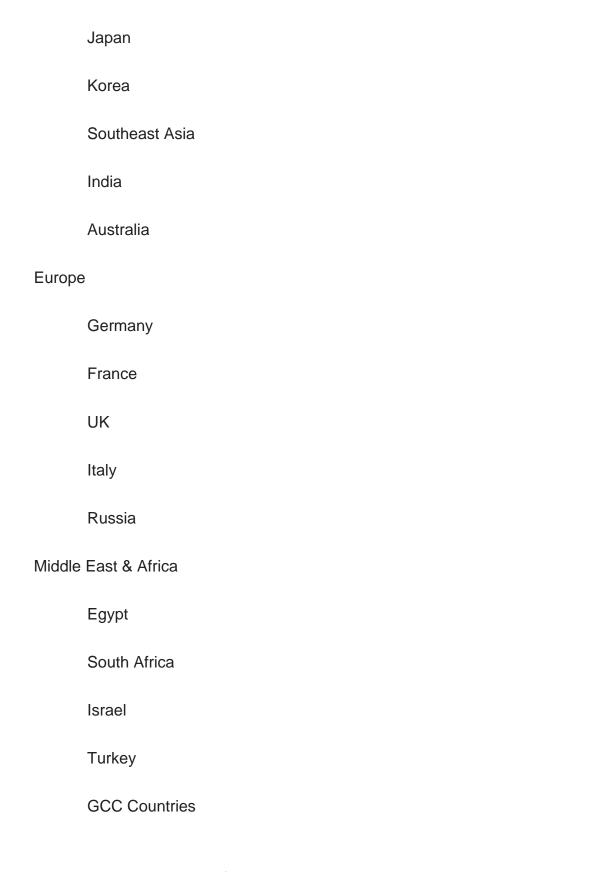
Market Segmentation:

Milk Protein Analyzer market is split by Type and by Application. For the period 2019-2030, the growth among segments provides accurate calculations and forecasts for consumption value by Type, and by Application in terms of volume and value.



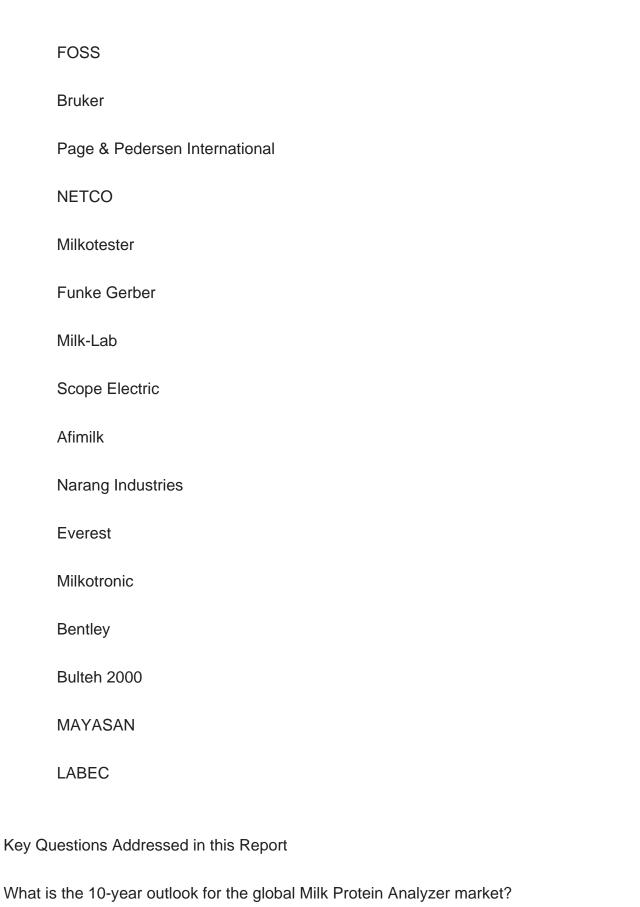
China





The below companies that are profiled have been selected based on inputs gathered from primary experts and analyzing the company's coverage, product portfolio, its market penetration.





What factors are driving Milk Protein Analyzer market growth, globally and by region?



Which technologies are poised for the fastest growth by market and region?

How do Milk Protein Analyzer market opportunities vary by end market size?

How does Milk Protein Analyzer break out type, application?



Contents

1 SCOPE OF THE REPORT

- 1.1 Market Introduction
- 1.2 Years Considered
- 1.3 Research Objectives
- 1.4 Market Research Methodology
- 1.5 Research Process and Data Source
- 1.6 Economic Indicators
- 1.7 Currency Considered
- 1.8 Market Estimation Caveats

2 EXECUTIVE SUMMARY

- 2.1 World Market Overview
 - 2.1.1 Global Milk Protein Analyzer Annual Sales 2019-2030
- 2.1.2 World Current & Future Analysis for Milk Protein Analyzer by Geographic Region, 2019, 2023 & 2030
- 2.1.3 World Current & Future Analysis for Milk Protein Analyzer by Country/Region, 2019, 2023 & 2030
- 2.2 Milk Protein Analyzer Segment by Type
 - 2.2.1 Ultrasonic Milk Analyzer
 - 2.2.2 Infrared Milk Analyzer
- 2.3 Milk Protein Analyzer Sales by Type
 - 2.3.1 Global Milk Protein Analyzer Sales Market Share by Type (2019-2024)
 - 2.3.2 Global Milk Protein Analyzer Revenue and Market Share by Type (2019-2024)
 - 2.3.3 Global Milk Protein Analyzer Sale Price by Type (2019-2024)
- 2.4 Milk Protein Analyzer Segment by Application
 - 2.4.1 Dairy Production Field
 - 2.4.2 Milk Collection Stations
 - 2.4.3 Lab Field
- 2.5 Milk Protein Analyzer Sales by Application
 - 2.5.1 Global Milk Protein Analyzer Sale Market Share by Application (2019-2024)
- 2.5.2 Global Milk Protein Analyzer Revenue and Market Share by Application (2019-2024)
 - 2.5.3 Global Milk Protein Analyzer Sale Price by Application (2019-2024)

3 GLOBAL MILK PROTEIN ANALYZER BY COMPANY



- 3.1 Global Milk Protein Analyzer Breakdown Data by Company
 - 3.1.1 Global Milk Protein Analyzer Annual Sales by Company (2019-2024)
- 3.1.2 Global Milk Protein Analyzer Sales Market Share by Company (2019-2024)
- 3.2 Global Milk Protein Analyzer Annual Revenue by Company (2019-2024)
 - 3.2.1 Global Milk Protein Analyzer Revenue by Company (2019-2024)
 - 3.2.2 Global Milk Protein Analyzer Revenue Market Share by Company (2019-2024)
- 3.3 Global Milk Protein Analyzer Sale Price by Company
- 3.4 Key Manufacturers Milk Protein Analyzer Producing Area Distribution, Sales Area, Product Type
 - 3.4.1 Key Manufacturers Milk Protein Analyzer Product Location Distribution
 - 3.4.2 Players Milk Protein Analyzer Products Offered
- 3.5 Market Concentration Rate Analysis
 - 3.5.1 Competition Landscape Analysis
 - 3.5.2 Concentration Ratio (CR3, CR5 and CR10) & (2019-2024)
- 3.6 New Products and Potential Entrants
- 3.7 Mergers & Acquisitions, Expansion

4 WORLD HISTORIC REVIEW FOR MILK PROTEIN ANALYZER BY GEOGRAPHIC REGION

- 4.1 World Historic Milk Protein Analyzer Market Size by Geographic Region (2019-2024)
 - 4.1.1 Global Milk Protein Analyzer Annual Sales by Geographic Region (2019-2024)
- 4.1.2 Global Milk Protein Analyzer Annual Revenue by Geographic Region (2019-2024)
- 4.2 World Historic Milk Protein Analyzer Market Size by Country/Region (2019-2024)
- 4.2.1 Global Milk Protein Analyzer Annual Sales by Country/Region (2019-2024)
- 4.2.2 Global Milk Protein Analyzer Annual Revenue by Country/Region (2019-2024)
- 4.3 Americas Milk Protein Analyzer Sales Growth
- 4.4 APAC Milk Protein Analyzer Sales Growth
- 4.5 Europe Milk Protein Analyzer Sales Growth
- 4.6 Middle East & Africa Milk Protein Analyzer Sales Growth

5 AMERICAS

- 5.1 Americas Milk Protein Analyzer Sales by Country
- 5.1.1 Americas Milk Protein Analyzer Sales by Country (2019-2024)
- 5.1.2 Americas Milk Protein Analyzer Revenue by Country (2019-2024)



- 5.2 Americas Milk Protein Analyzer Sales by Type
- 5.3 Americas Milk Protein Analyzer Sales by Application
- 5.4 United States
- 5.5 Canada
- 5.6 Mexico
- 5.7 Brazil

6 APAC

- 6.1 APAC Milk Protein Analyzer Sales by Region
 - 6.1.1 APAC Milk Protein Analyzer Sales by Region (2019-2024)
 - 6.1.2 APAC Milk Protein Analyzer Revenue by Region (2019-2024)
- 6.2 APAC Milk Protein Analyzer Sales by Type
- 6.3 APAC Milk Protein Analyzer Sales by Application
- 6.4 China
- 6.5 Japan
- 6.6 South Korea
- 6.7 Southeast Asia
- 6.8 India
- 6.9 Australia
- 6.10 China Taiwan

7 EUROPE

- 7.1 Europe Milk Protein Analyzer by Country
 - 7.1.1 Europe Milk Protein Analyzer Sales by Country (2019-2024)
 - 7.1.2 Europe Milk Protein Analyzer Revenue by Country (2019-2024)
- 7.2 Europe Milk Protein Analyzer Sales by Type
- 7.3 Europe Milk Protein Analyzer Sales by Application
- 7.4 Germany
- 7.5 France
- 7.6 UK
- 7.7 Italy
- 7.8 Russia

8 MIDDLE EAST & AFRICA

- 8.1 Middle East & Africa Milk Protein Analyzer by Country
 - 8.1.1 Middle East & Africa Milk Protein Analyzer Sales by Country (2019-2024)



- 8.1.2 Middle East & Africa Milk Protein Analyzer Revenue by Country (2019-2024)
- 8.2 Middle East & Africa Milk Protein Analyzer Sales by Type
- 8.3 Middle East & Africa Milk Protein Analyzer Sales by Application
- 8.4 Egypt
- 8.5 South Africa
- 8.6 Israel
- 8.7 Turkey
- 8.8 GCC Countries

9 MARKET DRIVERS, CHALLENGES AND TRENDS

- 9.1 Market Drivers & Growth Opportunities
- 9.2 Market Challenges & Risks
- 9.3 Industry Trends

10 MANUFACTURING COST STRUCTURE ANALYSIS

- 10.1 Raw Material and Suppliers
- 10.2 Manufacturing Cost Structure Analysis of Milk Protein Analyzer
- 10.3 Manufacturing Process Analysis of Milk Protein Analyzer
- 10.4 Industry Chain Structure of Milk Protein Analyzer

11 MARKETING, DISTRIBUTORS AND CUSTOMER

- 11.1 Sales Channel
 - 11.1.1 Direct Channels
 - 11.1.2 Indirect Channels
- 11.2 Milk Protein Analyzer Distributors
- 11.3 Milk Protein Analyzer Customer

12 WORLD FORECAST REVIEW FOR MILK PROTEIN ANALYZER BY GEOGRAPHIC REGION

- 12.1 Global Milk Protein Analyzer Market Size Forecast by Region
 - 12.1.1 Global Milk Protein Analyzer Forecast by Region (2025-2030)
 - 12.1.2 Global Milk Protein Analyzer Annual Revenue Forecast by Region (2025-2030)
- 12.2 Americas Forecast by Country
- 12.3 APAC Forecast by Region
- 12.4 Europe Forecast by Country



- 12.5 Middle East & Africa Forecast by Country
- 12.6 Global Milk Protein Analyzer Forecast by Type
- 12.7 Global Milk Protein Analyzer Forecast by Application

13 KEY PLAYERS ANALYSIS

13.1 FOSS

- 13.1.1 FOSS Company Information
- 13.1.2 FOSS Milk Protein Analyzer Product Portfolios and Specifications
- 13.1.3 FOSS Milk Protein Analyzer Sales, Revenue, Price and Gross Margin (2019-2024)
 - 13.1.4 FOSS Main Business Overview
 - 13.1.5 FOSS Latest Developments
- 13.2 Bruker
 - 13.2.1 Bruker Company Information
- 13.2.2 Bruker Milk Protein Analyzer Product Portfolios and Specifications
- 13.2.3 Bruker Milk Protein Analyzer Sales, Revenue, Price and Gross Margin (2019-2024)
- 13.2.4 Bruker Main Business Overview
- 13.2.5 Bruker Latest Developments
- 13.3 Page & Pedersen International
 - 13.3.1 Page & Pedersen International Company Information
- 13.3.2 Page & Pedersen International Milk Protein Analyzer Product Portfolios and Specifications
- 13.3.3 Page & Pedersen International Milk Protein Analyzer Sales, Revenue, Price and Gross Margin (2019-2024)
 - 13.3.4 Page & Pedersen International Main Business Overview
 - 13.3.5 Page & Pedersen International Latest Developments

13.4 NETCO

- 13.4.1 NETCO Company Information
- 13.4.2 NETCO Milk Protein Analyzer Product Portfolios and Specifications
- 13.4.3 NETCO Milk Protein Analyzer Sales, Revenue, Price and Gross Margin (2019-2024)
 - 13.4.4 NETCO Main Business Overview
 - 13.4.5 NETCO Latest Developments
- 13.5 Milkotester
 - 13.5.1 Milkotester Company Information
- 13.5.2 Milkotester Milk Protein Analyzer Product Portfolios and Specifications
- 13.5.3 Milkotester Milk Protein Analyzer Sales, Revenue, Price and Gross Margin



(2019-2024)

- 13.5.4 Milkotester Main Business Overview
- 13.5.5 Milkotester Latest Developments
- 13.6 Funke Gerber
 - 13.6.1 Funke Gerber Company Information
 - 13.6.2 Funke Gerber Milk Protein Analyzer Product Portfolios and Specifications
- 13.6.3 Funke Gerber Milk Protein Analyzer Sales, Revenue, Price and Gross Margin (2019-2024)
 - 13.6.4 Funke Gerber Main Business Overview
 - 13.6.5 Funke Gerber Latest Developments
- 13.7 Milk-Lab
- 13.7.1 Milk-Lab Company Information
- 13.7.2 Milk-Lab Milk Protein Analyzer Product Portfolios and Specifications
- 13.7.3 Milk-Lab Milk Protein Analyzer Sales, Revenue, Price and Gross Margin (2019-2024)
 - 13.7.4 Milk-Lab Main Business Overview
 - 13.7.5 Milk-Lab Latest Developments
- 13.8 Scope Electric
 - 13.8.1 Scope Electric Company Information
 - 13.8.2 Scope Electric Milk Protein Analyzer Product Portfolios and Specifications
- 13.8.3 Scope Electric Milk Protein Analyzer Sales, Revenue, Price and Gross Margin (2019-2024)
 - 13.8.4 Scope Electric Main Business Overview
 - 13.8.5 Scope Electric Latest Developments
- 13.9 Afimilk
 - 13.9.1 Afimilk Company Information
 - 13.9.2 Afimilk Milk Protein Analyzer Product Portfolios and Specifications
- 13.9.3 Afimilk Milk Protein Analyzer Sales, Revenue, Price and Gross Margin (2019-2024)
 - 13.9.4 Afimilk Main Business Overview
 - 13.9.5 Afimilk Latest Developments
- 13.10 Narang Industries
 - 13.10.1 Narang Industries Company Information
 - 13.10.2 Narang Industries Milk Protein Analyzer Product Portfolios and Specifications
- 13.10.3 Narang Industries Milk Protein Analyzer Sales, Revenue, Price and Gross Margin (2019-2024)
 - 13.10.4 Narang Industries Main Business Overview
 - 13.10.5 Narang Industries Latest Developments
- 13.11 Everest



- 13.11.1 Everest Company Information
- 13.11.2 Everest Milk Protein Analyzer Product Portfolios and Specifications
- 13.11.3 Everest Milk Protein Analyzer Sales, Revenue, Price and Gross Margin (2019-2024)
 - 13.11.4 Everest Main Business Overview
 - 13.11.5 Everest Latest Developments
- 13.12 Milkotronic
 - 13.12.1 Milkotronic Company Information
 - 13.12.2 Milkotronic Milk Protein Analyzer Product Portfolios and Specifications
- 13.12.3 Milkotronic Milk Protein Analyzer Sales, Revenue, Price and Gross Margin (2019-2024)
 - 13.12.4 Milkotronic Main Business Overview
 - 13.12.5 Milkotronic Latest Developments
- 13.13 Bentley
 - 13.13.1 Bentley Company Information
 - 13.13.2 Bentley Milk Protein Analyzer Product Portfolios and Specifications
- 13.13.3 Bentley Milk Protein Analyzer Sales, Revenue, Price and Gross Margin (2019-2024)
 - 13.13.4 Bentley Main Business Overview
 - 13.13.5 Bentley Latest Developments
- 13.14 Bulteh 2000
 - 13.14.1 Bulteh 2000 Company Information
 - 13.14.2 Bulteh 2000 Milk Protein Analyzer Product Portfolios and Specifications
- 13.14.3 Bulteh 2000 Milk Protein Analyzer Sales, Revenue, Price and Gross Margin (2019-2024)
 - 13.14.4 Bulteh 2000 Main Business Overview
 - 13.14.5 Bulteh 2000 Latest Developments
- 13.15 MAYASAN
 - 13.15.1 MAYASAN Company Information
 - 13.15.2 MAYASAN Milk Protein Analyzer Product Portfolios and Specifications
- 13.15.3 MAYASAN Milk Protein Analyzer Sales, Revenue, Price and Gross Margin (2019-2024)
 - 13.15.4 MAYASAN Main Business Overview
 - 13.15.5 MAYASAN Latest Developments
- 13.16 LABEC
 - 13.16.1 LABEC Company Information
 - 13.16.2 LABEC Milk Protein Analyzer Product Portfolios and Specifications
- 13.16.3 LABEC Milk Protein Analyzer Sales, Revenue, Price and Gross Margin (2019-2024)



13.16.4 LABEC Main Business Overview13.16.5 LABEC Latest Developments

14 RESEARCH FINDINGS AND CONCLUSION



List Of Tables

LIST OF TABLES

- Table 1. Milk Protein Analyzer Annual Sales CAGR by Geographic Region (2019, 2023 & 2030) & (\$ millions)
- Table 2. Milk Protein Analyzer Annual Sales CAGR by Country/Region (2019, 2023 & 2030) & (\$ millions)
- Table 3. Major Players of Ultrasonic Milk Analyzer
- Table 4. Major Players of Infrared Milk Analyzer
- Table 5. Global Milk Protein Analyzer Sales by Type (2019-2024) & (K Units)
- Table 6. Global Milk Protein Analyzer Sales Market Share by Type (2019-2024)
- Table 7. Global Milk Protein Analyzer Revenue by Type (2019-2024) & (\$ million)
- Table 8. Global Milk Protein Analyzer Revenue Market Share by Type (2019-2024)
- Table 9. Global Milk Protein Analyzer Sale Price by Type (2019-2024) & (USD/Unit)
- Table 10. Global Milk Protein Analyzer Sales by Application (2019-2024) & (K Units)
- Table 11. Global Milk Protein Analyzer Sales Market Share by Application (2019-2024)
- Table 12. Global Milk Protein Analyzer Revenue by Application (2019-2024)
- Table 13. Global Milk Protein Analyzer Revenue Market Share by Application (2019-2024)
- Table 14. Global Milk Protein Analyzer Sale Price by Application (2019-2024) & (USD/Unit)
- Table 15. Global Milk Protein Analyzer Sales by Company (2019-2024) & (K Units)
- Table 16. Global Milk Protein Analyzer Sales Market Share by Company (2019-2024)
- Table 17. Global Milk Protein Analyzer Revenue by Company (2019-2024) (\$ Millions)
- Table 18. Global Milk Protein Analyzer Revenue Market Share by Company (2019-2024)
- Table 19. Global Milk Protein Analyzer Sale Price by Company (2019-2024) & (USD/Unit)
- Table 20. Key Manufacturers Milk Protein Analyzer Producing Area Distribution and Sales Area
- Table 21. Players Milk Protein Analyzer Products Offered
- Table 22. Milk Protein Analyzer Concentration Ratio (CR3, CR5 and CR10) & (2019-2024)
- Table 23. New Products and Potential Entrants
- Table 24. Mergers & Acquisitions, Expansion
- Table 25. Global Milk Protein Analyzer Sales by Geographic Region (2019-2024) & (K Units)
- Table 26. Global Milk Protein Analyzer Sales Market Share Geographic Region



(2019-2024)

Table 27. Global Milk Protein Analyzer Revenue by Geographic Region (2019-2024) & (\$ millions)

Table 28. Global Milk Protein Analyzer Revenue Market Share by Geographic Region (2019-2024)

Table 29. Global Milk Protein Analyzer Sales by Country/Region (2019-2024) & (K Units)

Table 30. Global Milk Protein Analyzer Sales Market Share by Country/Region (2019-2024)

Table 31. Global Milk Protein Analyzer Revenue by Country/Region (2019-2024) & (\$ millions)

Table 32. Global Milk Protein Analyzer Revenue Market Share by Country/Region (2019-2024)

Table 33. Americas Milk Protein Analyzer Sales by Country (2019-2024) & (K Units)

Table 34. Americas Milk Protein Analyzer Sales Market Share by Country (2019-2024)

Table 35. Americas Milk Protein Analyzer Revenue by Country (2019-2024) & (\$ Millions)

Table 36. Americas Milk Protein Analyzer Revenue Market Share by Country (2019-2024)

Table 37. Americas Milk Protein Analyzer Sales by Type (2019-2024) & (K Units)

Table 38. Americas Milk Protein Analyzer Sales by Application (2019-2024) & (K Units)

Table 39. APAC Milk Protein Analyzer Sales by Region (2019-2024) & (K Units)

Table 40. APAC Milk Protein Analyzer Sales Market Share by Region (2019-2024)

Table 41. APAC Milk Protein Analyzer Revenue by Region (2019-2024) & (\$ Millions)

Table 42. APAC Milk Protein Analyzer Revenue Market Share by Region (2019-2024)

Table 43. APAC Milk Protein Analyzer Sales by Type (2019-2024) & (K Units)

Table 44. APAC Milk Protein Analyzer Sales by Application (2019-2024) & (K Units)

Table 45. Europe Milk Protein Analyzer Sales by Country (2019-2024) & (K Units)

Table 46. Europe Milk Protein Analyzer Sales Market Share by Country (2019-2024)

Table 47. Europe Milk Protein Analyzer Revenue by Country (2019-2024) & (\$ Millions)

Table 48. Europe Milk Protein Analyzer Revenue Market Share by Country (2019-2024)

Table 49. Europe Milk Protein Analyzer Sales by Type (2019-2024) & (K Units)

Table 50. Europe Milk Protein Analyzer Sales by Application (2019-2024) & (K Units)

Table 51. Middle East & Africa Milk Protein Analyzer Sales by Country (2019-2024) & (K Units)

Table 52. Middle East & Africa Milk Protein Analyzer Sales Market Share by Country (2019-2024)

Table 53. Middle East & Africa Milk Protein Analyzer Revenue by Country (2019-2024) & (\$ Millions)



- Table 54. Middle East & Africa Milk Protein Analyzer Revenue Market Share by Country (2019-2024)
- Table 55. Middle East & Africa Milk Protein Analyzer Sales by Type (2019-2024) & (K Units)
- Table 56. Middle East & Africa Milk Protein Analyzer Sales by Application (2019-2024) & (K Units)
- Table 57. Key Market Drivers & Growth Opportunities of Milk Protein Analyzer
- Table 58. Key Market Challenges & Risks of Milk Protein Analyzer
- Table 59. Key Industry Trends of Milk Protein Analyzer
- Table 60. Milk Protein Analyzer Raw Material
- Table 61. Key Suppliers of Raw Materials
- Table 62. Milk Protein Analyzer Distributors List
- Table 63. Milk Protein Analyzer Customer List
- Table 64. Global Milk Protein Analyzer Sales Forecast by Region (2025-2030) & (K Units)
- Table 65. Global Milk Protein Analyzer Revenue Forecast by Region (2025-2030) & (\$ millions)
- Table 66. Americas Milk Protein Analyzer Sales Forecast by Country (2025-2030) & (K Units)
- Table 67. Americas Milk Protein Analyzer Revenue Forecast by Country (2025-2030) & (\$ millions)
- Table 68. APAC Milk Protein Analyzer Sales Forecast by Region (2025-2030) & (K Units)
- Table 69. APAC Milk Protein Analyzer Revenue Forecast by Region (2025-2030) & (\$ millions)
- Table 70. Europe Milk Protein Analyzer Sales Forecast by Country (2025-2030) & (K Units)
- Table 71. Europe Milk Protein Analyzer Revenue Forecast by Country (2025-2030) & (\$ millions)
- Table 72. Middle East & Africa Milk Protein Analyzer Sales Forecast by Country (2025-2030) & (K Units)
- Table 73. Middle East & Africa Milk Protein Analyzer Revenue Forecast by Country (2025-2030) & (\$ millions)
- Table 74. Global Milk Protein Analyzer Sales Forecast by Type (2025-2030) & (K Units)
- Table 75. Global Milk Protein Analyzer Revenue Forecast by Type (2025-2030) & (\$ Millions)
- Table 76. Global Milk Protein Analyzer Sales Forecast by Application (2025-2030) & (K Units)
- Table 77. Global Milk Protein Analyzer Revenue Forecast by Application (2025-2030) &



(\$ Millions)

Table 78. FOSS Basic Information, Milk Protein Analyzer Manufacturing Base, Sales Area and Its Competitors

Table 79. FOSS Milk Protein Analyzer Product Portfolios and Specifications

Table 80. FOSS Milk Protein Analyzer Sales (K Units), Revenue (\$ Million), Price (USD/Unit) and Gross Margin (2019-2024)

Table 81. FOSS Main Business

Table 82. FOSS Latest Developments

Table 83. Bruker Basic Information, Milk Protein Analyzer Manufacturing Base, Sales Area and Its Competitors

Table 84. Bruker Milk Protein Analyzer Product Portfolios and Specifications

Table 85. Bruker Milk Protein Analyzer Sales (K Units), Revenue (\$ Million), Price (USD/Unit) and Gross Margin (2019-2024)

Table 86. Bruker Main Business

Table 87. Bruker Latest Developments

Table 88. Page & Pedersen International Basic Information, Milk Protein Analyzer Manufacturing Base, Sales Area and Its Competitors

Table 89. Page & Pedersen International Milk Protein Analyzer Product Portfolios and Specifications

Table 90. Page & Pedersen International Milk Protein Analyzer Sales (K Units),

Revenue (\$ Million), Price (USD/Unit) and Gross Margin (2019-2024)

Table 91. Page & Pedersen International Main Business

Table 92. Page & Pedersen International Latest Developments

Table 93. NETCO Basic Information, Milk Protein Analyzer Manufacturing Base, Sales Area and Its Competitors

Table 94. NETCO Milk Protein Analyzer Product Portfolios and Specifications

Table 95. NETCO Milk Protein Analyzer Sales (K Units), Revenue (\$ Million), Price (USD/Unit) and Gross Margin (2019-2024)

Table 96. NETCO Main Business

Table 97. NETCO Latest Developments

Table 98. Milkotester Basic Information, Milk Protein Analyzer Manufacturing Base,

Sales Area and Its Competitors

Table 99. Milkotester Milk Protein Analyzer Product Portfolios and Specifications

Table 100. Milkotester Milk Protein Analyzer Sales (K Units), Revenue (\$ Million), Price (USD/Unit) and Gross Margin (2019-2024)

Table 101. Milkotester Main Business

Table 102. Milkotester Latest Developments

Table 103. Funke Gerber Basic Information, Milk Protein Analyzer Manufacturing Base, Sales Area and Its Competitors



Table 104. Funke Gerber Milk Protein Analyzer Product Portfolios and Specifications

Table 105. Funke Gerber Milk Protein Analyzer Sales (K Units), Revenue (\$ Million),

Price (USD/Unit) and Gross Margin (2019-2024)

Table 106. Funke Gerber Main Business

Table 107. Funke Gerber Latest Developments

Table 108. Milk-Lab Basic Information, Milk Protein Analyzer Manufacturing Base, Sales Area and Its Competitors

Table 109. Milk-Lab Milk Protein Analyzer Product Portfolios and Specifications

Table 110. Milk-Lab Milk Protein Analyzer Sales (K Units), Revenue (\$ Million), Price (USD/Unit) and Gross Margin (2019-2024)

Table 111. Milk-Lab Main Business

Table 112. Milk-Lab Latest Developments

Table 113. Scope Electric Basic Information, Milk Protein Analyzer Manufacturing Base,

Sales Area and Its Competitors

Table 114. Scope Electric Milk Protein Analyzer Product Portfolios and Specifications

Table 115. Scope Electric Milk Protein Analyzer Sales (K Units), Revenue (\$ Million),

Price (USD/Unit) and Gross Margin (2019-2024)

Table 116. Scope Electric Main Business

Table 117. Scope Electric Latest Developments

Table 118. Afimilk Basic Information, Milk Protein Analyzer Manufacturing Base, Sales Area and Its Competitors

Table 119. Afimilk Milk Protein Analyzer Product Portfolios and Specifications

Table 120. Afimilk Milk Protein Analyzer Sales (K Units), Revenue (\$ Million), Price (USD/Unit) and Gross Margin (2019-2024)

Table 121. Afimilk Main Business

Table 122. Afimilk Latest Developments

Table 123. Narang Industries Basic Information, Milk Protein Analyzer Manufacturing

Base, Sales Area and Its Competitors

Table 124. Narang Industries Milk Protein Analyzer Product Portfolios and Specifications

Table 125. Narang Industries Milk Protein Analyzer Sales (K Units), Revenue (\$ Million),

Price (USD/Unit) and Gross Margin (2019-2024)

Table 126. Narang Industries Main Business

Table 127. Narang Industries Latest Developments

Table 128. Everest Basic Information, Milk Protein Analyzer Manufacturing Base, Sales Area and Its Competitors

Table 129. Everest Milk Protein Analyzer Product Portfolios and Specifications

Table 130. Everest Milk Protein Analyzer Sales (K Units), Revenue (\$ Million), Price

(USD/Unit) and Gross Margin (2019-2024)



- Table 131. Everest Main Business
- Table 132. Everest Latest Developments
- Table 133. Milkotronic Basic Information, Milk Protein Analyzer Manufacturing Base,
- Sales Area and Its Competitors
- Table 134. Milkotronic Milk Protein Analyzer Product Portfolios and Specifications
- Table 135. Milkotronic Milk Protein Analyzer Sales (K Units), Revenue (\$ Million), Price
- (USD/Unit) and Gross Margin (2019-2024)
- Table 136. Milkotronic Main Business
- Table 137. Milkotronic Latest Developments
- Table 138. Bentley Basic Information, Milk Protein Analyzer Manufacturing Base, Sales Area and Its Competitors
- Table 139. Bentley Milk Protein Analyzer Product Portfolios and Specifications
- Table 140. Bentley Milk Protein Analyzer Sales (K Units), Revenue (\$ Million), Price
- (USD/Unit) and Gross Margin (2019-2024)
- Table 141. Bentley Main Business
- Table 142. Bentley Latest Developments
- Table 143. Bulteh 2000 Basic Information, Milk Protein Analyzer Manufacturing Base,
- Sales Area and Its Competitors
- Table 144. Bulteh 2000 Milk Protein Analyzer Product Portfolios and Specifications
- Table 145. Bulteh 2000 Milk Protein Analyzer Sales (K Units), Revenue (\$ Million), Price
- (USD/Unit) and Gross Margin (2019-2024)
- Table 146. Bulteh 2000 Main Business
- Table 147. Bulteh 2000 Latest Developments
- Table 148. MAYASAN Basic Information, Milk Protein Analyzer Manufacturing Base,
- Sales Area and Its Competitors
- Table 149. MAYASAN Milk Protein Analyzer Product Portfolios and Specifications
- Table 150. MAYASAN Milk Protein Analyzer Sales (K Units), Revenue (\$ Million), Price
- (USD/Unit) and Gross Margin (2019-2024)
- Table 151. MAYASAN Main Business
- Table 152. MAYASAN Latest Developments
- Table 153. LABEC Basic Information, Milk Protein Analyzer Manufacturing Base, Sales Area and Its Competitors
- Table 154. LABEC Milk Protein Analyzer Product Portfolios and Specifications
- Table 155. LABEC Milk Protein Analyzer Sales (K Units), Revenue (\$ Million), Price
- (USD/Unit) and Gross Margin (2019-2024)
- Table 156. LABEC Main Business
- Table 157. LABEC Latest Developments



List Of Figures

LIST OF FIGURES

- Figure 1. Picture of Milk Protein Analyzer
- Figure 2. Milk Protein Analyzer Report Years Considered
- Figure 3. Research Objectives
- Figure 4. Research Methodology
- Figure 5. Research Process and Data Source
- Figure 6. Global Milk Protein Analyzer Sales Growth Rate 2019-2030 (K Units)
- Figure 7. Global Milk Protein Analyzer Revenue Growth Rate 2019-2030 (\$ Millions)
- Figure 8. Milk Protein Analyzer Sales by Region (2019, 2023 & 2030) & (\$ Millions)
- Figure 9. Product Picture of Ultrasonic Milk Analyzer
- Figure 10. Product Picture of Infrared Milk Analyzer
- Figure 11. Global Milk Protein Analyzer Sales Market Share by Type in 2023
- Figure 12. Global Milk Protein Analyzer Revenue Market Share by Type (2019-2024)
- Figure 13. Milk Protein Analyzer Consumed in Dairy Production Field
- Figure 14. Global Milk Protein Analyzer Market: Dairy Production Field (2019-2024) & (K Units)
- Figure 15. Milk Protein Analyzer Consumed in Milk Collection Stations
- Figure 16. Global Milk Protein Analyzer Market: Milk Collection Stations (2019-2024) & (K Units)
- Figure 17. Milk Protein Analyzer Consumed in Lab Field
- Figure 18. Global Milk Protein Analyzer Market: Lab Field (2019-2024) & (K Units)
- Figure 19. Global Milk Protein Analyzer Sales Market Share by Application (2023)
- Figure 20. Global Milk Protein Analyzer Revenue Market Share by Application in 2023
- Figure 21. Milk Protein Analyzer Sales Market by Company in 2023 (K Units)
- Figure 22. Global Milk Protein Analyzer Sales Market Share by Company in 2023
- Figure 23. Milk Protein Analyzer Revenue Market by Company in 2023 (\$ Million)
- Figure 24. Global Milk Protein Analyzer Revenue Market Share by Company in 2023
- Figure 25. Global Milk Protein Analyzer Sales Market Share by Geographic Region (2019-2024)
- Figure 26. Global Milk Protein Analyzer Revenue Market Share by Geographic Region in 2023
- Figure 27. Americas Milk Protein Analyzer Sales 2019-2024 (K Units)
- Figure 28. Americas Milk Protein Analyzer Revenue 2019-2024 (\$ Millions)
- Figure 29. APAC Milk Protein Analyzer Sales 2019-2024 (K Units)
- Figure 30. APAC Milk Protein Analyzer Revenue 2019-2024 (\$ Millions)
- Figure 31. Europe Milk Protein Analyzer Sales 2019-2024 (K Units)



- Figure 32. Europe Milk Protein Analyzer Revenue 2019-2024 (\$ Millions)
- Figure 33. Middle East & Africa Milk Protein Analyzer Sales 2019-2024 (K Units)
- Figure 34. Middle East & Africa Milk Protein Analyzer Revenue 2019-2024 (\$ Millions)
- Figure 35. Americas Milk Protein Analyzer Sales Market Share by Country in 2023
- Figure 36. Americas Milk Protein Analyzer Revenue Market Share by Country in 2023
- Figure 37. Americas Milk Protein Analyzer Sales Market Share by Type (2019-2024)
- Figure 38. Americas Milk Protein Analyzer Sales Market Share by Application (2019-2024)
- Figure 39. United States Milk Protein Analyzer Revenue Growth 2019-2024 (\$ Millions)
- Figure 40. Canada Milk Protein Analyzer Revenue Growth 2019-2024 (\$ Millions)
- Figure 41. Mexico Milk Protein Analyzer Revenue Growth 2019-2024 (\$ Millions)
- Figure 42. Brazil Milk Protein Analyzer Revenue Growth 2019-2024 (\$ Millions)
- Figure 43. APAC Milk Protein Analyzer Sales Market Share by Region in 2023
- Figure 44. APAC Milk Protein Analyzer Revenue Market Share by Regions in 2023
- Figure 45. APAC Milk Protein Analyzer Sales Market Share by Type (2019-2024)
- Figure 46. APAC Milk Protein Analyzer Sales Market Share by Application (2019-2024)
- Figure 47. China Milk Protein Analyzer Revenue Growth 2019-2024 (\$ Millions)
- Figure 48. Japan Milk Protein Analyzer Revenue Growth 2019-2024 (\$ Millions)
- Figure 49. South Korea Milk Protein Analyzer Revenue Growth 2019-2024 (\$ Millions)
- Figure 50. Southeast Asia Milk Protein Analyzer Revenue Growth 2019-2024 (\$ Millions)
- Figure 51. India Milk Protein Analyzer Revenue Growth 2019-2024 (\$ Millions)
- Figure 52. Australia Milk Protein Analyzer Revenue Growth 2019-2024 (\$ Millions)
- Figure 53. China Taiwan Milk Protein Analyzer Revenue Growth 2019-2024 (\$ Millions)
- Figure 54. Europe Milk Protein Analyzer Sales Market Share by Country in 2023
- Figure 55. Europe Milk Protein Analyzer Revenue Market Share by Country in 2023
- Figure 56. Europe Milk Protein Analyzer Sales Market Share by Type (2019-2024)
- Figure 57. Europe Milk Protein Analyzer Sales Market Share by Application (2019-2024)
- Figure 58. Germany Milk Protein Analyzer Revenue Growth 2019-2024 (\$ Millions)
- Figure 59. France Milk Protein Analyzer Revenue Growth 2019-2024 (\$ Millions)
- Figure 60. UK Milk Protein Analyzer Revenue Growth 2019-2024 (\$ Millions)
- Figure 61. Italy Milk Protein Analyzer Revenue Growth 2019-2024 (\$ Millions)
- Figure 62. Russia Milk Protein Analyzer Revenue Growth 2019-2024 (\$ Millions)
- Figure 63. Middle East & Africa Milk Protein Analyzer Sales Market Share by Country in 2023
- Figure 64. Middle East & Africa Milk Protein Analyzer Revenue Market Share by Country in 2023
- Figure 65. Middle East & Africa Milk Protein Analyzer Sales Market Share by Type (2019-2024)



Figure 66. Middle East & Africa Milk Protein Analyzer Sales Market Share by Application (2019-2024)

Figure 67. Egypt Milk Protein Analyzer Revenue Growth 2019-2024 (\$ Millions)

Figure 68. South Africa Milk Protein Analyzer Revenue Growth 2019-2024 (\$ Millions)

Figure 69. Israel Milk Protein Analyzer Revenue Growth 2019-2024 (\$ Millions)

Figure 70. Turkey Milk Protein Analyzer Revenue Growth 2019-2024 (\$ Millions)

Figure 71. GCC Country Milk Protein Analyzer Revenue Growth 2019-2024 (\$ Millions)

Figure 72. Manufacturing Cost Structure Analysis of Milk Protein Analyzer in 2023

Figure 73. Manufacturing Process Analysis of Milk Protein Analyzer

Figure 74. Industry Chain Structure of Milk Protein Analyzer

Figure 75. Channels of Distribution

Figure 76. Global Milk Protein Analyzer Sales Market Forecast by Region (2025-2030)

Figure 77. Global Milk Protein Analyzer Revenue Market Share Forecast by Region (2025-2030)

Figure 78. Global Milk Protein Analyzer Sales Market Share Forecast by Type (2025-2030)

Figure 79. Global Milk Protein Analyzer Revenue Market Share Forecast by Type (2025-2030)

Figure 80. Global Milk Protein Analyzer Sales Market Share Forecast by Application (2025-2030)

Figure 81. Global Milk Protein Analyzer Revenue Market Share Forecast by Application (2025-2030)



I would like to order

Product name: Global Milk Protein Analyzer Market Growth 2024-2030
Product link: https://marketpublishers.com/r/G4611274AAEEN.html

Price: US\$ 3,660.00 (Single User License / Electronic Delivery)

If you want to order Corporate License or Hard Copy, please, contact our Customer

Service:

info@marketpublishers.com

Payment

First name: Last name:

To pay by Credit Card (Visa, MasterCard, American Express, PayPal), please, click button on product page https://marketpublishers.com/r/G4611274AAEEN.html

To pay by Wire Transfer, please, fill in your contact details in the form below:

Email:	
Company:	
Address:	
City:	
Zip code:	
Country:	
Tel:	
Fax:	
Your message:	
	**All fields are required
	Custumer signature

Please, note that by ordering from marketpublishers.com you are agreeing to our Terms & Conditions at https://marketpublishers.com/docs/terms.html

To place an order via fax simply print this form, fill in the information below and fax the completed form to +44 20 7900 3970