

# Global Milk Antibiotic Test Kit Market Growth 2023-2029

https://marketpublishers.com/r/G2395AF51275EN.html

Date: August 2023

Pages: 110

Price: US\$ 3,660.00 (Single User License)

ID: G2395AF51275EN

### **Abstracts**

The report requires updating with new data and is sent in 48 hours after order is placed.

According to our (LP Info Research) latest study, the global Milk Antibiotic Test Kit market size was valued at US\$ million in 2022. With growing demand in downstream market and recovery from influence of COVID-19 and the Russia-Ukraine War, the Milk Antibiotic Test Kit is forecast to a readjusted size of US\$ million by 2029 with a CAGR of % during review period.

The research report highlights the growth potential of the global Milk Antibiotic Test Kit market. With recovery from influence of COVID-19 and the Russia-Ukraine War, Milk Antibiotic Test Kit are expected to show stable growth in the future market. However, product differentiation, reducing costs, and supply chain optimization remain crucial for the widespread adoption of Milk Antibiotic Test Kit. Market players need to invest in research and development, forge strategic partnerships, and align their offerings with evolving consumer preferences to capitalize on the immense opportunities presented by the Milk Antibiotic Test Kit market.

#### Key Features:

The report on Milk Antibiotic Test Kit market reflects various aspects and provide valuable insights into the industry.

Market Size and Growth: The research report provide an overview of the current size and growth of the Milk Antibiotic Test Kit market. It may include historical data, market segmentation by Type (e.g., Single Test, All-In-One Test), and regional breakdowns.



Market Drivers and Challenges: The report can identify and analyse the factors driving the growth of the Milk Antibiotic Test Kit market, such as government regulations, environmental concerns, technological advancements, and changing consumer preferences. It can also highlight the challenges faced by the industry, including infrastructure limitations, range anxiety, and high upfront costs.

Competitive Landscape: The research report provides analysis of the competitive landscape within the Milk Antibiotic Test Kit market. It includes profiles of key players, their market share, strategies, and product offerings. The report can also highlight emerging players and their potential impact on the market.

Technological Developments: The research report can delve into the latest technological developments in the Milk Antibiotic Test Kit industry. This include advancements in Milk Antibiotic Test Kit technology, Milk Antibiotic Test Kit new entrants, Milk Antibiotic Test Kit new investment, and other innovations that are shaping the future of Milk Antibiotic Test Kit.

Downstream Procumbent Preference: The report can shed light on customer procumbent behaviour and adoption trends in the Milk Antibiotic Test Kit market. It includes factors influencing customer 'purchasing decisions, preferences for Milk Antibiotic Test Kit product.

Government Policies and Incentives: The research report analyse the impact of government policies and incentives on the Milk Antibiotic Test Kit market. This may include an assessment of regulatory frameworks, subsidies, tax incentives, and other measures aimed at promoting Milk Antibiotic Test Kit market. The report also evaluates the effectiveness of these policies in driving market growth.

Environmental Impact and Sustainability: The research report assess the environmental impact and sustainability aspects of the Milk Antibiotic Test Kit market.

Market Forecasts and Future Outlook: Based on the analysis conducted, the research report provide market forecasts and outlook for the Milk Antibiotic Test Kit industry. This includes projections of market size, growth rates, regional trends, and predictions on technological advancements and policy developments.

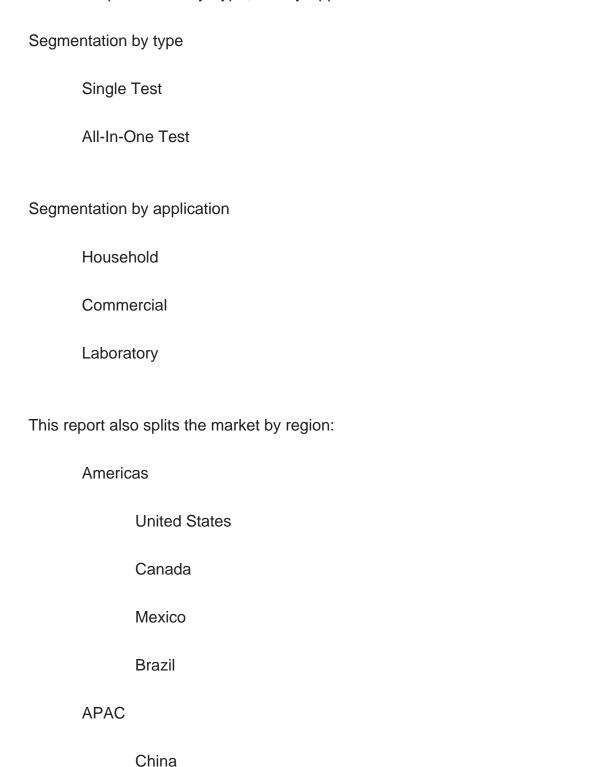
Recommendations and Opportunities: The report conclude with recommendations for industry stakeholders, policymakers, and investors. It highlights potential opportunities for market players to capitalize on emerging trends, overcome challenges, and



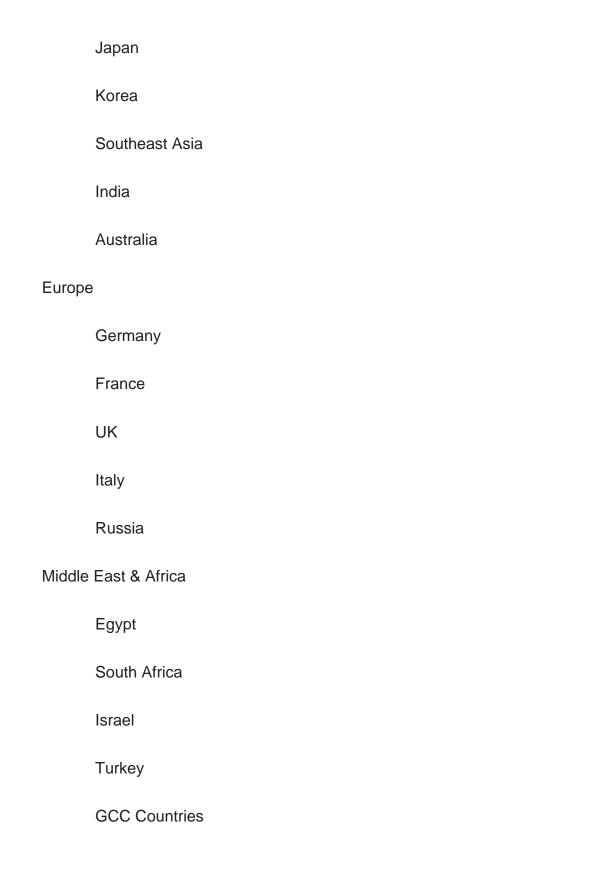
contribute to the growth and development of the Milk Antibiotic Test Kit market.

Market Segmentation:

Milk Antibiotic Test Kit market is split by Type and by Application. For the period 2018-2029, the growth among segments provides accurate calculations and forecasts for consumption value by Type, and by Application in terms of volume and value.

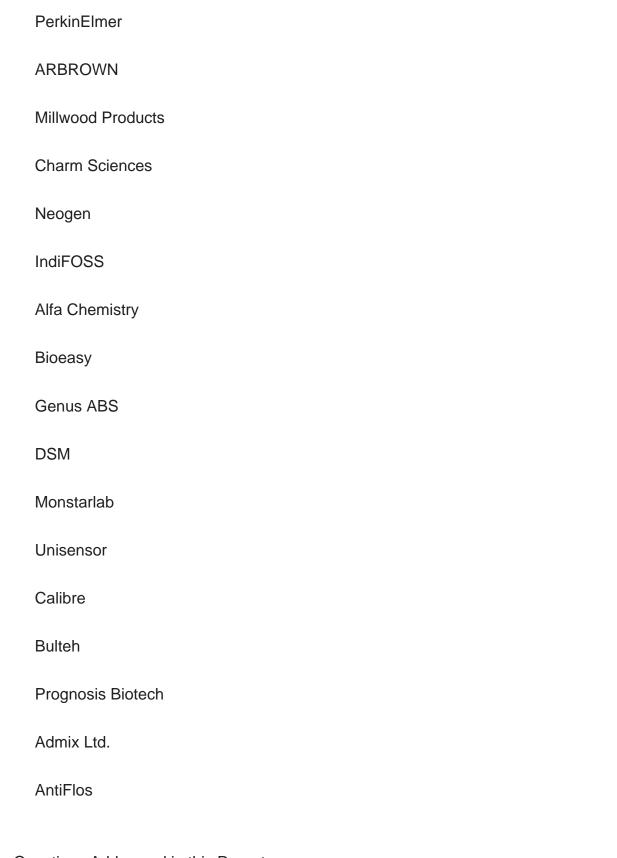






The below companies that are profiled have been selected based on inputs gathered from primary experts and analyzing the company's coverage, product portfolio, its market penetration.





Key Questions Addressed in this Report

What is the 10-year outlook for the global Milk Antibiotic Test Kit market?



What factors are driving Milk Antibiotic Test Kit market growth, globally and by region?

Which technologies are poised for the fastest growth by market and region?

How do Milk Antibiotic Test Kit market opportunities vary by end market size?

How does Milk Antibiotic Test Kit break out type, application?

What are the influences of COVID-19 and Russia-Ukraine war?



### **Contents**

#### 1 SCOPE OF THE REPORT

- 1.1 Market Introduction
- 1.2 Years Considered
- 1.3 Research Objectives
- 1.4 Market Research Methodology
- 1.5 Research Process and Data Source
- 1.6 Economic Indicators
- 1.7 Currency Considered
- 1.8 Market Estimation Caveats

#### **2 EXECUTIVE SUMMARY**

- 2.1 World Market Overview
  - 2.1.1 Global Milk Antibiotic Test Kit Annual Sales 2018-2029
- 2.1.2 World Current & Future Analysis for Milk Antibiotic Test Kit by Geographic Region, 2018, 2022 & 2029
- 2.1.3 World Current & Future Analysis for Milk Antibiotic Test Kit by Country/Region, 2018, 2022 & 2029
- 2.2 Milk Antibiotic Test Kit Segment by Type
  - 2.2.1 Single Test
  - 2.2.2 All-In-One Test
- 2.3 Milk Antibiotic Test Kit Sales by Type
  - 2.3.1 Global Milk Antibiotic Test Kit Sales Market Share by Type (2018-2023)
  - 2.3.2 Global Milk Antibiotic Test Kit Revenue and Market Share by Type (2018-2023)
  - 2.3.3 Global Milk Antibiotic Test Kit Sale Price by Type (2018-2023)
- 2.4 Milk Antibiotic Test Kit Segment by Application
  - 2.4.1 Household
  - 2.4.2 Commercial
  - 2.4.3 Laboratory
- 2.5 Milk Antibiotic Test Kit Sales by Application
  - 2.5.1 Global Milk Antibiotic Test Kit Sale Market Share by Application (2018-2023)
- 2.5.2 Global Milk Antibiotic Test Kit Revenue and Market Share by Application (2018-2023)
  - 2.5.3 Global Milk Antibiotic Test Kit Sale Price by Application (2018-2023)

#### 3 GLOBAL MILK ANTIBIOTIC TEST KIT BY COMPANY



- 3.1 Global Milk Antibiotic Test Kit Breakdown Data by Company
  - 3.1.1 Global Milk Antibiotic Test Kit Annual Sales by Company (2018-2023)
  - 3.1.2 Global Milk Antibiotic Test Kit Sales Market Share by Company (2018-2023)
- 3.2 Global Milk Antibiotic Test Kit Annual Revenue by Company (2018-2023)
  - 3.2.1 Global Milk Antibiotic Test Kit Revenue by Company (2018-2023)
- 3.2.2 Global Milk Antibiotic Test Kit Revenue Market Share by Company (2018-2023)
- 3.3 Global Milk Antibiotic Test Kit Sale Price by Company
- 3.4 Key Manufacturers Milk Antibiotic Test Kit Producing Area Distribution, Sales Area, Product Type
  - 3.4.1 Key Manufacturers Milk Antibiotic Test Kit Product Location Distribution
  - 3.4.2 Players Milk Antibiotic Test Kit Products Offered
- 3.5 Market Concentration Rate Analysis
  - 3.5.1 Competition Landscape Analysis
  - 3.5.2 Concentration Ratio (CR3, CR5 and CR10) & (2018-2023)
- 3.6 New Products and Potential Entrants
- 3.7 Mergers & Acquisitions, Expansion

# 4 WORLD HISTORIC REVIEW FOR MILK ANTIBIOTIC TEST KIT BY GEOGRAPHIC REGION

- 4.1 World Historic Milk Antibiotic Test Kit Market Size by Geographic Region (2018-2023)
  - 4.1.1 Global Milk Antibiotic Test Kit Annual Sales by Geographic Region (2018-2023)
- 4.1.2 Global Milk Antibiotic Test Kit Annual Revenue by Geographic Region (2018-2023)
- 4.2 World Historic Milk Antibiotic Test Kit Market Size by Country/Region (2018-2023)
- 4.2.1 Global Milk Antibiotic Test Kit Annual Sales by Country/Region (2018-2023)
- 4.2.2 Global Milk Antibiotic Test Kit Annual Revenue by Country/Region (2018-2023)
- 4.3 Americas Milk Antibiotic Test Kit Sales Growth
- 4.4 APAC Milk Antibiotic Test Kit Sales Growth
- 4.5 Europe Milk Antibiotic Test Kit Sales Growth
- 4.6 Middle East & Africa Milk Antibiotic Test Kit Sales Growth

#### **5 AMERICAS**

- 5.1 Americas Milk Antibiotic Test Kit Sales by Country
  - 5.1.1 Americas Milk Antibiotic Test Kit Sales by Country (2018-2023)
  - 5.1.2 Americas Milk Antibiotic Test Kit Revenue by Country (2018-2023)



- 5.2 Americas Milk Antibiotic Test Kit Sales by Type
- 5.3 Americas Milk Antibiotic Test Kit Sales by Application
- 5.4 United States
- 5.5 Canada
- 5.6 Mexico
- 5.7 Brazil

#### 6 APAC

- 6.1 APAC Milk Antibiotic Test Kit Sales by Region
  - 6.1.1 APAC Milk Antibiotic Test Kit Sales by Region (2018-2023)
  - 6.1.2 APAC Milk Antibiotic Test Kit Revenue by Region (2018-2023)
- 6.2 APAC Milk Antibiotic Test Kit Sales by Type
- 6.3 APAC Milk Antibiotic Test Kit Sales by Application
- 6.4 China
- 6.5 Japan
- 6.6 South Korea
- 6.7 Southeast Asia
- 6.8 India
- 6.9 Australia
- 6.10 China Taiwan

#### **7 EUROPE**

- 7.1 Europe Milk Antibiotic Test Kit by Country
  - 7.1.1 Europe Milk Antibiotic Test Kit Sales by Country (2018-2023)
  - 7.1.2 Europe Milk Antibiotic Test Kit Revenue by Country (2018-2023)
- 7.2 Europe Milk Antibiotic Test Kit Sales by Type
- 7.3 Europe Milk Antibiotic Test Kit Sales by Application
- 7.4 Germany
- 7.5 France
- 7.6 UK
- 7.7 Italy
- 7.8 Russia

#### **8 MIDDLE EAST & AFRICA**

- 8.1 Middle East & Africa Milk Antibiotic Test Kit by Country
  - 8.1.1 Middle East & Africa Milk Antibiotic Test Kit Sales by Country (2018-2023)



- 8.1.2 Middle East & Africa Milk Antibiotic Test Kit Revenue by Country (2018-2023)
- 8.2 Middle East & Africa Milk Antibiotic Test Kit Sales by Type
- 8.3 Middle East & Africa Milk Antibiotic Test Kit Sales by Application
- 8.4 Egypt
- 8.5 South Africa
- 8.6 Israel
- 8.7 Turkey
- 8.8 GCC Countries

#### 9 MARKET DRIVERS, CHALLENGES AND TRENDS

- 9.1 Market Drivers & Growth Opportunities
- 9.2 Market Challenges & Risks
- 9.3 Industry Trends

#### 10 MANUFACTURING COST STRUCTURE ANALYSIS

- 10.1 Raw Material and Suppliers
- 10.2 Manufacturing Cost Structure Analysis of Milk Antibiotic Test Kit
- 10.3 Manufacturing Process Analysis of Milk Antibiotic Test Kit
- 10.4 Industry Chain Structure of Milk Antibiotic Test Kit

# 11 MARKETING, DISTRIBUTORS AND CUSTOMER

- 11.1 Sales Channel
  - 11.1.1 Direct Channels
  - 11.1.2 Indirect Channels
- 11.2 Milk Antibiotic Test Kit Distributors
- 11.3 Milk Antibiotic Test Kit Customer

# 12 WORLD FORECAST REVIEW FOR MILK ANTIBIOTIC TEST KIT BY GEOGRAPHIC REGION

- 12.1 Global Milk Antibiotic Test Kit Market Size Forecast by Region
  - 12.1.1 Global Milk Antibiotic Test Kit Forecast by Region (2024-2029)
  - 12.1.2 Global Milk Antibiotic Test Kit Annual Revenue Forecast by Region (2024-2029)
- 12.2 Americas Forecast by Country
- 12.3 APAC Forecast by Region
- 12.4 Europe Forecast by Country



- 12.5 Middle East & Africa Forecast by Country
- 12.6 Global Milk Antibiotic Test Kit Forecast by Type
- 12.7 Global Milk Antibiotic Test Kit Forecast by Application

#### 13 KEY PLAYERS ANALYSIS

- 13.1 PerkinElmer
  - 13.1.1 PerkinElmer Company Information
  - 13.1.2 PerkinElmer Milk Antibiotic Test Kit Product Portfolios and Specifications
- 13.1.3 PerkinElmer Milk Antibiotic Test Kit Sales, Revenue, Price and Gross Margin (2018-2023)
- 13.1.4 PerkinElmer Main Business Overview
- 13.1.5 PerkinElmer Latest Developments
- 13.2 ARBROWN
  - 13.2.1 ARBROWN Company Information
  - 13.2.2 ARBROWN Milk Antibiotic Test Kit Product Portfolios and Specifications
- 13.2.3 ARBROWN Milk Antibiotic Test Kit Sales, Revenue, Price and Gross Margin (2018-2023)
  - 13.2.4 ARBROWN Main Business Overview
  - 13.2.5 ARBROWN Latest Developments
- 13.3 Millwood Products
  - 13.3.1 Millwood Products Company Information
  - 13.3.2 Millwood Products Milk Antibiotic Test Kit Product Portfolios and Specifications
- 13.3.3 Millwood Products Milk Antibiotic Test Kit Sales, Revenue, Price and Gross Margin (2018-2023)
  - 13.3.4 Millwood Products Main Business Overview
  - 13.3.5 Millwood Products Latest Developments
- 13.4 Charm Sciences
- 13.4.1 Charm Sciences Company Information
- 13.4.2 Charm Sciences Milk Antibiotic Test Kit Product Portfolios and Specifications
- 13.4.3 Charm Sciences Milk Antibiotic Test Kit Sales, Revenue, Price and Gross Margin (2018-2023)
  - 13.4.4 Charm Sciences Main Business Overview
  - 13.4.5 Charm Sciences Latest Developments
- 13.5 Neogen
  - 13.5.1 Neogen Company Information
  - 13.5.2 Neogen Milk Antibiotic Test Kit Product Portfolios and Specifications
- 13.5.3 Neogen Milk Antibiotic Test Kit Sales, Revenue, Price and Gross Margin (2018-2023)



- 13.5.4 Neogen Main Business Overview
- 13.5.5 Neogen Latest Developments
- 13.6 IndiFOSS
- 13.6.1 IndiFOSS Company Information
- 13.6.2 IndiFOSS Milk Antibiotic Test Kit Product Portfolios and Specifications
- 13.6.3 IndiFOSS Milk Antibiotic Test Kit Sales, Revenue, Price and Gross Margin (2018-2023)
  - 13.6.4 IndiFOSS Main Business Overview
  - 13.6.5 IndiFOSS Latest Developments
- 13.7 Alfa Chemistry
- 13.7.1 Alfa Chemistry Company Information
- 13.7.2 Alfa Chemistry Milk Antibiotic Test Kit Product Portfolios and Specifications
- 13.7.3 Alfa Chemistry Milk Antibiotic Test Kit Sales, Revenue, Price and Gross Margin (2018-2023)
  - 13.7.4 Alfa Chemistry Main Business Overview
  - 13.7.5 Alfa Chemistry Latest Developments
- 13.8 Bioeasy
  - 13.8.1 Bioeasy Company Information
  - 13.8.2 Bioeasy Milk Antibiotic Test Kit Product Portfolios and Specifications
- 13.8.3 Bioeasy Milk Antibiotic Test Kit Sales, Revenue, Price and Gross Margin (2018-2023)
  - 13.8.4 Bioeasy Main Business Overview
  - 13.8.5 Bioeasy Latest Developments
- 13.9 Genus ABS
  - 13.9.1 Genus ABS Company Information
  - 13.9.2 Genus ABS Milk Antibiotic Test Kit Product Portfolios and Specifications
- 13.9.3 Genus ABS Milk Antibiotic Test Kit Sales, Revenue, Price and Gross Margin (2018-2023)
  - 13.9.4 Genus ABS Main Business Overview
  - 13.9.5 Genus ABS Latest Developments
- 13.10 DSM
  - 13.10.1 DSM Company Information
  - 13.10.2 DSM Milk Antibiotic Test Kit Product Portfolios and Specifications
- 13.10.3 DSM Milk Antibiotic Test Kit Sales, Revenue, Price and Gross Margin (2018-2023)
  - 13.10.4 DSM Main Business Overview
  - 13.10.5 DSM Latest Developments
- 13.11 Monstarlab
- 13.11.1 Monstarlab Company Information



- 13.11.2 Monstarlab Milk Antibiotic Test Kit Product Portfolios and Specifications
- 13.11.3 Monstarlab Milk Antibiotic Test Kit Sales, Revenue, Price and Gross Margin (2018-2023)
  - 13.11.4 Monstarlab Main Business Overview
  - 13.11.5 Monstarlab Latest Developments
- 13.12 Unisensor
  - 13.12.1 Unisensor Company Information
- 13.12.2 Unisensor Milk Antibiotic Test Kit Product Portfolios and Specifications
- 13.12.3 Unisensor Milk Antibiotic Test Kit Sales, Revenue, Price and Gross Margin (2018-2023)
  - 13.12.4 Unisensor Main Business Overview
  - 13.12.5 Unisensor Latest Developments
- 13.13 Calibre
- 13.13.1 Calibre Company Information
- 13.13.2 Calibre Milk Antibiotic Test Kit Product Portfolios and Specifications
- 13.13.3 Calibre Milk Antibiotic Test Kit Sales, Revenue, Price and Gross Margin (2018-2023)
  - 13.13.4 Calibre Main Business Overview
  - 13.13.5 Calibre Latest Developments
- 13.14 Bulteh
  - 13.14.1 Bulteh Company Information
  - 13.14.2 Bulteh Milk Antibiotic Test Kit Product Portfolios and Specifications
- 13.14.3 Bulteh Milk Antibiotic Test Kit Sales, Revenue, Price and Gross Margin (2018-2023)
  - 13.14.4 Bulteh Main Business Overview
  - 13.14.5 Bulteh Latest Developments
- 13.15 Prognosis Biotech
  - 13.15.1 Prognosis Biotech Company Information
  - 13.15.2 Prognosis Biotech Milk Antibiotic Test Kit Product Portfolios and Specifications
- 13.15.3 Prognosis Biotech Milk Antibiotic Test Kit Sales, Revenue, Price and Gross Margin (2018-2023)
  - 13.15.4 Prognosis Biotech Main Business Overview
  - 13.15.5 Prognosis Biotech Latest Developments
- 13.16 Admix Ltd.
- 13.16.1 Admix Ltd. Company Information
- 13.16.2 Admix Ltd. Milk Antibiotic Test Kit Product Portfolios and Specifications
- 13.16.3 Admix Ltd. Milk Antibiotic Test Kit Sales, Revenue, Price and Gross Margin (2018-2023)
  - 13.16.4 Admix Ltd. Main Business Overview



- 13.16.5 Admix Ltd. Latest Developments
- 13.17 AntiFlos
  - 13.17.1 AntiFlos Company Information
  - 13.17.2 AntiFlos Milk Antibiotic Test Kit Product Portfolios and Specifications
- 13.17.3 AntiFlos Milk Antibiotic Test Kit Sales, Revenue, Price and Gross Margin (2018-2023)
  - 13.17.4 AntiFlos Main Business Overview
  - 13.17.5 AntiFlos Latest Developments

#### 14 RESEARCH FINDINGS AND CONCLUSION



## **List Of Tables**

#### LIST OF TABLES

- Table 1. Milk Antibiotic Test Kit Annual Sales CAGR by Geographic Region (2018, 2022 & 2029) & (\$ millions)
- Table 2. Milk Antibiotic Test Kit Annual Sales CAGR by Country/Region (2018, 2022 & 2029) & (\$ millions)
- Table 3. Major Players of Single Test
- Table 4. Major Players of All-In-One Test
- Table 5. Global Milk Antibiotic Test Kit Sales by Type (2018-2023) & (K Units)
- Table 6. Global Milk Antibiotic Test Kit Sales Market Share by Type (2018-2023)
- Table 7. Global Milk Antibiotic Test Kit Revenue by Type (2018-2023) & (\$ million)
- Table 8. Global Milk Antibiotic Test Kit Revenue Market Share by Type (2018-2023)
- Table 9. Global Milk Antibiotic Test Kit Sale Price by Type (2018-2023) & (US\$/Unit)
- Table 10. Global Milk Antibiotic Test Kit Sales by Application (2018-2023) & (K Units)
- Table 11. Global Milk Antibiotic Test Kit Sales Market Share by Application (2018-2023)
- Table 12. Global Milk Antibiotic Test Kit Revenue by Application (2018-2023)
- Table 13. Global Milk Antibiotic Test Kit Revenue Market Share by Application (2018-2023)
- Table 14. Global Milk Antibiotic Test Kit Sale Price by Application (2018-2023) & (US\$/Unit)
- Table 15. Global Milk Antibiotic Test Kit Sales by Company (2018-2023) & (K Units)
- Table 16. Global Milk Antibiotic Test Kit Sales Market Share by Company (2018-2023)
- Table 17. Global Milk Antibiotic Test Kit Revenue by Company (2018-2023) (\$ Millions)
- Table 18. Global Milk Antibiotic Test Kit Revenue Market Share by Company (2018-2023)
- Table 19. Global Milk Antibiotic Test Kit Sale Price by Company (2018-2023) & (US\$/Unit)
- Table 20. Key Manufacturers Milk Antibiotic Test Kit Producing Area Distribution and Sales Area
- Table 21. Players Milk Antibiotic Test Kit Products Offered
- Table 22. Milk Antibiotic Test Kit Concentration Ratio (CR3, CR5 and CR10) & (2018-2023)
- Table 23. New Products and Potential Entrants
- Table 24. Mergers & Acquisitions, Expansion
- Table 25. Global Milk Antibiotic Test Kit Sales by Geographic Region (2018-2023) & (K Units)
- Table 26. Global Milk Antibiotic Test Kit Sales Market Share Geographic Region



(2018-2023)

- Table 27. Global Milk Antibiotic Test Kit Revenue by Geographic Region (2018-2023) & (\$ millions)
- Table 28. Global Milk Antibiotic Test Kit Revenue Market Share by Geographic Region (2018-2023)
- Table 29. Global Milk Antibiotic Test Kit Sales by Country/Region (2018-2023) & (K Units)
- Table 30. Global Milk Antibiotic Test Kit Sales Market Share by Country/Region (2018-2023)
- Table 31. Global Milk Antibiotic Test Kit Revenue by Country/Region (2018-2023) & (\$ millions)
- Table 32. Global Milk Antibiotic Test Kit Revenue Market Share by Country/Region (2018-2023)
- Table 33. Americas Milk Antibiotic Test Kit Sales by Country (2018-2023) & (K Units)
- Table 34. Americas Milk Antibiotic Test Kit Sales Market Share by Country (2018-2023)
- Table 35. Americas Milk Antibiotic Test Kit Revenue by Country (2018-2023) & (\$ Millions)
- Table 36. Americas Milk Antibiotic Test Kit Revenue Market Share by Country (2018-2023)
- Table 37. Americas Milk Antibiotic Test Kit Sales by Type (2018-2023) & (K Units)
- Table 38. Americas Milk Antibiotic Test Kit Sales by Application (2018-2023) & (K Units)
- Table 39. APAC Milk Antibiotic Test Kit Sales by Region (2018-2023) & (K Units)
- Table 40. APAC Milk Antibiotic Test Kit Sales Market Share by Region (2018-2023)
- Table 41. APAC Milk Antibiotic Test Kit Revenue by Region (2018-2023) & (\$ Millions)
- Table 42. APAC Milk Antibiotic Test Kit Revenue Market Share by Region (2018-2023)
- Table 43. APAC Milk Antibiotic Test Kit Sales by Type (2018-2023) & (K Units)
- Table 44. APAC Milk Antibiotic Test Kit Sales by Application (2018-2023) & (K Units)
- Table 45. Europe Milk Antibiotic Test Kit Sales by Country (2018-2023) & (K Units)
- Table 46. Europe Milk Antibiotic Test Kit Sales Market Share by Country (2018-2023)
- Table 47. Europe Milk Antibiotic Test Kit Revenue by Country (2018-2023) & (\$ Millions)
- Table 48. Europe Milk Antibiotic Test Kit Revenue Market Share by Country (2018-2023)
- Table 49. Europe Milk Antibiotic Test Kit Sales by Type (2018-2023) & (K Units)
- Table 50. Europe Milk Antibiotic Test Kit Sales by Application (2018-2023) & (K Units)
- Table 51. Middle East & Africa Milk Antibiotic Test Kit Sales by Country (2018-2023) & (K Units)
- Table 52. Middle East & Africa Milk Antibiotic Test Kit Sales Market Share by Country (2018-2023)
- Table 53. Middle East & Africa Milk Antibiotic Test Kit Revenue by Country (2018-2023)



& (\$ Millions)

Table 54. Middle East & Africa Milk Antibiotic Test Kit Revenue Market Share by Country (2018-2023)

Table 55. Middle East & Africa Milk Antibiotic Test Kit Sales by Type (2018-2023) & (K Units)

Table 56. Middle East & Africa Milk Antibiotic Test Kit Sales by Application (2018-2023) & (K Units)

Table 57. Key Market Drivers & Growth Opportunities of Milk Antibiotic Test Kit

Table 58. Key Market Challenges & Risks of Milk Antibiotic Test Kit

Table 59. Key Industry Trends of Milk Antibiotic Test Kit

Table 60. Milk Antibiotic Test Kit Raw Material

Table 61. Key Suppliers of Raw Materials

Table 62. Milk Antibiotic Test Kit Distributors List

Table 63. Milk Antibiotic Test Kit Customer List

Table 64. Global Milk Antibiotic Test Kit Sales Forecast by Region (2024-2029) & (K Units)

Table 65. Global Milk Antibiotic Test Kit Revenue Forecast by Region (2024-2029) & (\$ millions)

Table 66. Americas Milk Antibiotic Test Kit Sales Forecast by Country (2024-2029) & (K Units)

Table 67. Americas Milk Antibiotic Test Kit Revenue Forecast by Country (2024-2029) & (\$ millions)

Table 68. APAC Milk Antibiotic Test Kit Sales Forecast by Region (2024-2029) & (K Units)

Table 69. APAC Milk Antibiotic Test Kit Revenue Forecast by Region (2024-2029) & (\$ millions)

Table 70. Europe Milk Antibiotic Test Kit Sales Forecast by Country (2024-2029) & (K Units)

Table 71. Europe Milk Antibiotic Test Kit Revenue Forecast by Country (2024-2029) & (\$ millions)

Table 72. Middle East & Africa Milk Antibiotic Test Kit Sales Forecast by Country (2024-2029) & (K Units)

Table 73. Middle East & Africa Milk Antibiotic Test Kit Revenue Forecast by Country (2024-2029) & (\$ millions)

Table 74. Global Milk Antibiotic Test Kit Sales Forecast by Type (2024-2029) & (K Units)

Table 75. Global Milk Antibiotic Test Kit Revenue Forecast by Type (2024-2029) & (\$ Millions)

Table 76. Global Milk Antibiotic Test Kit Sales Forecast by Application (2024-2029) & (K



Units)

Table 77. Global Milk Antibiotic Test Kit Revenue Forecast by Application (2024-2029) & (\$ Millions)

Table 78. PerkinElmer Basic Information, Milk Antibiotic Test Kit Manufacturing Base, Sales Area and Its Competitors

Table 79. PerkinElmer Milk Antibiotic Test Kit Product Portfolios and Specifications

Table 80. PerkinElmer Milk Antibiotic Test Kit Sales (K Units), Revenue (\$ Million), Price (US\$/Unit) and Gross Margin (2018-2023)

Table 81. PerkinElmer Main Business

Table 82. PerkinElmer Latest Developments

Table 83. ARBROWN Basic Information, Milk Antibiotic Test Kit Manufacturing Base,

Sales Area and Its Competitors

Table 84. ARBROWN Milk Antibiotic Test Kit Product Portfolios and Specifications

Table 85. ARBROWN Milk Antibiotic Test Kit Sales (K Units), Revenue (\$ Million), Price (US\$/Unit) and Gross Margin (2018-2023)

Table 86. ARBROWN Main Business

Table 87. ARBROWN Latest Developments

Table 88. Millwood Products Basic Information, Milk Antibiotic Test Kit Manufacturing

Base, Sales Area and Its Competitors

Table 89. Millwood Products Milk Antibiotic Test Kit Product Portfolios and Specifications

Table 90. Millwood Products Milk Antibiotic Test Kit Sales (K Units), Revenue (\$

Million), Price (US\$/Unit) and Gross Margin (2018-2023)

Table 91. Millwood Products Main Business

Table 92. Millwood Products Latest Developments

Table 93. Charm Sciences Basic Information, Milk Antibiotic Test Kit Manufacturing

Base, Sales Area and Its Competitors

Table 94. Charm Sciences Milk Antibiotic Test Kit Product Portfolios and Specifications

Table 95. Charm Sciences Milk Antibiotic Test Kit Sales (K Units), Revenue (\$ Million),

Price (US\$/Unit) and Gross Margin (2018-2023)

Table 96. Charm Sciences Main Business

Table 97. Charm Sciences Latest Developments

Table 98. Neogen Basic Information, Milk Antibiotic Test Kit Manufacturing Base, Sales Area and Its Competitors

Table 99. Neogen Milk Antibiotic Test Kit Product Portfolios and Specifications

Table 100. Neogen Milk Antibiotic Test Kit Sales (K Units), Revenue (\$ Million), Price (US\$/Unit) and Gross Margin (2018-2023)

Table 101. Neogen Main Business

Table 102. Neogen Latest Developments



Table 103. IndiFOSS Basic Information, Milk Antibiotic Test Kit Manufacturing Base,

Sales Area and Its Competitors

Table 104. IndiFOSS Milk Antibiotic Test Kit Product Portfolios and Specifications

Table 105. IndiFOSS Milk Antibiotic Test Kit Sales (K Units), Revenue (\$ Million), Price

(US\$/Unit) and Gross Margin (2018-2023)

Table 106. IndiFOSS Main Business

Table 107. IndiFOSS Latest Developments

Table 108. Alfa Chemistry Basic Information, Milk Antibiotic Test Kit Manufacturing

Base, Sales Area and Its Competitors

Table 109. Alfa Chemistry Milk Antibiotic Test Kit Product Portfolios and Specifications

Table 110. Alfa Chemistry Milk Antibiotic Test Kit Sales (K Units), Revenue (\$ Million),

Price (US\$/Unit) and Gross Margin (2018-2023)

Table 111. Alfa Chemistry Main Business

Table 112. Alfa Chemistry Latest Developments

Table 113. Bioeasy Basic Information, Milk Antibiotic Test Kit Manufacturing Base,

Sales Area and Its Competitors

Table 114. Bioeasy Milk Antibiotic Test Kit Product Portfolios and Specifications

Table 115. Bioeasy Milk Antibiotic Test Kit Sales (K Units), Revenue (\$ Million), Price

(US\$/Unit) and Gross Margin (2018-2023)

Table 116. Bioeasy Main Business

Table 117. Bioeasy Latest Developments

Table 118. Genus ABS Basic Information, Milk Antibiotic Test Kit Manufacturing Base,

Sales Area and Its Competitors

Table 119. Genus ABS Milk Antibiotic Test Kit Product Portfolios and Specifications

Table 120. Genus ABS Milk Antibiotic Test Kit Sales (K Units), Revenue (\$ Million),

Price (US\$/Unit) and Gross Margin (2018-2023)

Table 121. Genus ABS Main Business

Table 122. Genus ABS Latest Developments

Table 123. DSM Basic Information, Milk Antibiotic Test Kit Manufacturing Base, Sales

Area and Its Competitors

Table 124. DSM Milk Antibiotic Test Kit Product Portfolios and Specifications

Table 125. DSM Milk Antibiotic Test Kit Sales (K Units), Revenue (\$ Million), Price

(US\$/Unit) and Gross Margin (2018-2023)

Table 126. DSM Main Business

Table 127. DSM Latest Developments

Table 128. Monstarlab Basic Information, Milk Antibiotic Test Kit Manufacturing Base,

Sales Area and Its Competitors

Table 129. Monstarlab Milk Antibiotic Test Kit Product Portfolios and Specifications

Table 130. Monstarlab Milk Antibiotic Test Kit Sales (K Units), Revenue (\$ Million), Price



(US\$/Unit) and Gross Margin (2018-2023)

Table 131. Monstarlab Main Business

Table 132. Monstarlab Latest Developments

Table 133. Unisensor Basic Information, Milk Antibiotic Test Kit Manufacturing Base,

Sales Area and Its Competitors

Table 134. Unisensor Milk Antibiotic Test Kit Product Portfolios and Specifications

Table 135. Unisensor Milk Antibiotic Test Kit Sales (K Units), Revenue (\$ Million), Price

(US\$/Unit) and Gross Margin (2018-2023)

Table 136. Unisensor Main Business

Table 137. Unisensor Latest Developments

Table 138. Calibre Basic Information, Milk Antibiotic Test Kit Manufacturing Base, Sales

Area and Its Competitors

Table 139. Calibre Milk Antibiotic Test Kit Product Portfolios and Specifications

Table 140. Calibre Milk Antibiotic Test Kit Sales (K Units), Revenue (\$ Million), Price

(US\$/Unit) and Gross Margin (2018-2023)

Table 141. Calibre Main Business

Table 142. Calibre Latest Developments

Table 143. Bulteh Basic Information, Milk Antibiotic Test Kit Manufacturing Base, Sales

Area and Its Competitors

Table 144. Bulteh Milk Antibiotic Test Kit Product Portfolios and Specifications

Table 145. Bulteh Milk Antibiotic Test Kit Sales (K Units), Revenue (\$ Million), Price

(US\$/Unit) and Gross Margin (2018-2023)

Table 146. Bulteh Main Business

Table 147. Bulteh Latest Developments

Table 148. Prognosis Biotech Basic Information, Milk Antibiotic Test Kit Manufacturing

Base, Sales Area and Its Competitors

Table 149. Prognosis Biotech Milk Antibiotic Test Kit Product Portfolios and

**Specifications** 

Table 150. Prognosis Biotech Milk Antibiotic Test Kit Sales (K Units), Revenue (\$

Million), Price (US\$/Unit) and Gross Margin (2018-2023)

Table 151. Prognosis Biotech Main Business

Table 152. Prognosis Biotech Latest Developments

Table 153. Admix Ltd. Basic Information, Milk Antibiotic Test Kit Manufacturing Base,

Sales Area and Its Competitors

Table 154. Admix Ltd. Milk Antibiotic Test Kit Product Portfolios and Specifications

Table 155. Admix Ltd. Milk Antibiotic Test Kit Sales (K Units), Revenue (\$ Million), Price

(US\$/Unit) and Gross Margin (2018-2023)

Table 156. Admix Ltd. Main Business

Table 157. Admix Ltd. Latest Developments



Table 158. AntiFlos Basic Information, Milk Antibiotic Test Kit Manufacturing Base, Sales Area and Its Competitors

Table 159. AntiFlos Milk Antibiotic Test Kit Product Portfolios and Specifications

Table 160. AntiFlos Milk Antibiotic Test Kit Sales (K Units), Revenue (\$ Million), Price (US\$/Unit) and Gross Margin (2018-2023)

Table 161. AntiFlos Main Business

Table 162. AntiFlos Latest Developments



# **List Of Figures**

#### **LIST OF FIGURES**

- Figure 1. Picture of Milk Antibiotic Test Kit
- Figure 2. Milk Antibiotic Test Kit Report Years Considered
- Figure 3. Research Objectives
- Figure 4. Research Methodology
- Figure 5. Research Process and Data Source
- Figure 6. Global Milk Antibiotic Test Kit Sales Growth Rate 2018-2029 (K Units)
- Figure 7. Global Milk Antibiotic Test Kit Revenue Growth Rate 2018-2029 (\$ Millions)
- Figure 8. Milk Antibiotic Test Kit Sales by Region (2018, 2022 & 2029) & (\$ Millions)
- Figure 9. Product Picture of Single Test
- Figure 10. Product Picture of All-In-One Test
- Figure 11. Global Milk Antibiotic Test Kit Sales Market Share by Type in 2022
- Figure 12. Global Milk Antibiotic Test Kit Revenue Market Share by Type (2018-2023)
- Figure 13. Milk Antibiotic Test Kit Consumed in Household
- Figure 14. Global Milk Antibiotic Test Kit Market: Household (2018-2023) & (K Units)
- Figure 15. Milk Antibiotic Test Kit Consumed in Commercial
- Figure 16. Global Milk Antibiotic Test Kit Market: Commercial (2018-2023) & (K Units)
- Figure 17. Milk Antibiotic Test Kit Consumed in Laboratory
- Figure 18. Global Milk Antibiotic Test Kit Market: Laboratory (2018-2023) & (K Units)
- Figure 19. Global Milk Antibiotic Test Kit Sales Market Share by Application (2022)
- Figure 20. Global Milk Antibiotic Test Kit Revenue Market Share by Application in 2022
- Figure 21. Milk Antibiotic Test Kit Sales Market by Company in 2022 (K Units)
- Figure 22. Global Milk Antibiotic Test Kit Sales Market Share by Company in 2022
- Figure 23. Milk Antibiotic Test Kit Revenue Market by Company in 2022 (\$ Million)
- Figure 24. Global Milk Antibiotic Test Kit Revenue Market Share by Company in 2022
- Figure 25. Global Milk Antibiotic Test Kit Sales Market Share by Geographic Region (2018-2023)
- Figure 26. Global Milk Antibiotic Test Kit Revenue Market Share by Geographic Region in 2022
- Figure 27. Americas Milk Antibiotic Test Kit Sales 2018-2023 (K Units)
- Figure 28. Americas Milk Antibiotic Test Kit Revenue 2018-2023 (\$ Millions)
- Figure 29. APAC Milk Antibiotic Test Kit Sales 2018-2023 (K Units)
- Figure 30. APAC Milk Antibiotic Test Kit Revenue 2018-2023 (\$ Millions)
- Figure 31. Europe Milk Antibiotic Test Kit Sales 2018-2023 (K Units)
- Figure 32. Europe Milk Antibiotic Test Kit Revenue 2018-2023 (\$ Millions)
- Figure 33. Middle East & Africa Milk Antibiotic Test Kit Sales 2018-2023 (K Units)



- Figure 34. Middle East & Africa Milk Antibiotic Test Kit Revenue 2018-2023 (\$ Millions)
- Figure 35. Americas Milk Antibiotic Test Kit Sales Market Share by Country in 2022
- Figure 36. Americas Milk Antibiotic Test Kit Revenue Market Share by Country in 2022
- Figure 37. Americas Milk Antibiotic Test Kit Sales Market Share by Type (2018-2023)
- Figure 38. Americas Milk Antibiotic Test Kit Sales Market Share by Application (2018-2023)
- Figure 39. United States Milk Antibiotic Test Kit Revenue Growth 2018-2023 (\$ Millions)
- Figure 40. Canada Milk Antibiotic Test Kit Revenue Growth 2018-2023 (\$ Millions)
- Figure 41. Mexico Milk Antibiotic Test Kit Revenue Growth 2018-2023 (\$ Millions)
- Figure 42. Brazil Milk Antibiotic Test Kit Revenue Growth 2018-2023 (\$ Millions)
- Figure 43. APAC Milk Antibiotic Test Kit Sales Market Share by Region in 2022
- Figure 44. APAC Milk Antibiotic Test Kit Revenue Market Share by Regions in 2022
- Figure 45. APAC Milk Antibiotic Test Kit Sales Market Share by Type (2018-2023)
- Figure 46. APAC Milk Antibiotic Test Kit Sales Market Share by Application (2018-2023)
- Figure 47. China Milk Antibiotic Test Kit Revenue Growth 2018-2023 (\$ Millions)
- Figure 48. Japan Milk Antibiotic Test Kit Revenue Growth 2018-2023 (\$ Millions)
- Figure 49. South Korea Milk Antibiotic Test Kit Revenue Growth 2018-2023 (\$ Millions)
- Figure 50. Southeast Asia Milk Antibiotic Test Kit Revenue Growth 2018-2023 (\$ Millions)
- Figure 51. India Milk Antibiotic Test Kit Revenue Growth 2018-2023 (\$ Millions)
- Figure 52. Australia Milk Antibiotic Test Kit Revenue Growth 2018-2023 (\$ Millions)
- Figure 53. China Taiwan Milk Antibiotic Test Kit Revenue Growth 2018-2023 (\$ Millions)
- Figure 54. Europe Milk Antibiotic Test Kit Sales Market Share by Country in 2022
- Figure 55. Europe Milk Antibiotic Test Kit Revenue Market Share by Country in 2022
- Figure 56. Europe Milk Antibiotic Test Kit Sales Market Share by Type (2018-2023)
- Figure 57. Europe Milk Antibiotic Test Kit Sales Market Share by Application (2018-2023)
- Figure 58. Germany Milk Antibiotic Test Kit Revenue Growth 2018-2023 (\$ Millions)
- Figure 59. France Milk Antibiotic Test Kit Revenue Growth 2018-2023 (\$ Millions)
- Figure 60. UK Milk Antibiotic Test Kit Revenue Growth 2018-2023 (\$ Millions)
- Figure 61. Italy Milk Antibiotic Test Kit Revenue Growth 2018-2023 (\$ Millions)
- Figure 62. Russia Milk Antibiotic Test Kit Revenue Growth 2018-2023 (\$ Millions)
- Figure 63. Middle East & Africa Milk Antibiotic Test Kit Sales Market Share by Country in 2022
- Figure 64. Middle East & Africa Milk Antibiotic Test Kit Revenue Market Share by Country in 2022
- Figure 65. Middle East & Africa Milk Antibiotic Test Kit Sales Market Share by Type (2018-2023)
- Figure 66. Middle East & Africa Milk Antibiotic Test Kit Sales Market Share by



Application (2018-2023)

Figure 67. Egypt Milk Antibiotic Test Kit Revenue Growth 2018-2023 (\$ Millions)

Figure 68. South Africa Milk Antibiotic Test Kit Revenue Growth 2018-2023 (\$ Millions)

Figure 69. Israel Milk Antibiotic Test Kit Revenue Growth 2018-2023 (\$ Millions)

Figure 70. Turkey Milk Antibiotic Test Kit Revenue Growth 2018-2023 (\$ Millions)

Figure 71. GCC Country Milk Antibiotic Test Kit Revenue Growth 2018-2023 (\$ Millions)

Figure 72. Manufacturing Cost Structure Analysis of Milk Antibiotic Test Kit in 2022

Figure 73. Manufacturing Process Analysis of Milk Antibiotic Test Kit

Figure 74. Industry Chain Structure of Milk Antibiotic Test Kit

Figure 75. Channels of Distribution

Figure 76. Global Milk Antibiotic Test Kit Sales Market Forecast by Region (2024-2029)

Figure 77. Global Milk Antibiotic Test Kit Revenue Market Share Forecast by Region (2024-2029)

Figure 78. Global Milk Antibiotic Test Kit Sales Market Share Forecast by Type (2024-2029)

Figure 79. Global Milk Antibiotic Test Kit Revenue Market Share Forecast by Type (2024-2029)

Figure 80. Global Milk Antibiotic Test Kit Sales Market Share Forecast by Application (2024-2029)

Figure 81. Global Milk Antibiotic Test Kit Revenue Market Share Forecast by Application (2024-2029)



#### I would like to order

Product name: Global Milk Antibiotic Test Kit Market Growth 2023-2029
Product link: <a href="https://marketpublishers.com/r/G2395AF51275EN.html">https://marketpublishers.com/r/G2395AF51275EN.html</a>

Price: US\$ 3,660.00 (Single User License / Electronic Delivery)

If you want to order Corporate License or Hard Copy, please, contact our Customer

Service:

info@marketpublishers.com

# **Payment**

To pay by Credit Card (Visa, MasterCard, American Express, PayPal), please, click button on product page <a href="https://marketpublishers.com/r/G2395AF51275EN.html">https://marketpublishers.com/r/G2395AF51275EN.html</a>

To pay by Wire Transfer, please, fill in your contact details in the form below:

First name:	
Last name:	
Email:	
Company:	
Address:	
City:	
Zip code:	
Country:	
Tel:	
Fax:	
Your message:	
	**All fields are required
	Custumer signature

Please, note that by ordering from marketpublishers.com you are agreeing to our Terms & Conditions at <a href="https://marketpublishers.com/docs/terms.html">https://marketpublishers.com/docs/terms.html</a>

To place an order via fax simply print this form, fill in the information below and fax the completed form to +44 20 7900 3970