

## Global Migalasta Reagent Market Growth 2024-2030

https://marketpublishers.com/r/G2D031E454A4EN.html

Date: June 2024

Pages: 99

Price: US\$ 3,660.00 (Single User License)

ID: G2D031E454A4EN

#### **Abstracts**

The report requires updating with new data and is sent in 48 hours after order is placed.

According to our LPI (LP Information) latest study, the global Migalasta Reagent market size was valued at US\$ million in 2023. With growing demand in downstream market, the Migalasta Reagent is forecast to a readjusted size of US\$ million by 2030 with a CAGR of % during review period.

The research report highlights the growth potential of the global Migalasta Reagent market. Migalasta Reagent are expected to show stable growth in the future market. However, product differentiation, reducing costs, and supply chain optimization remain crucial for the widespread adoption of Migalasta Reagent. Market players need to invest in research and development, forge strategic partnerships, and align their offerings with evolving consumer preferences to capitalize on the immense opportunities presented by the Migalasta Reagent market.

Migalastat is a competititve inhibitor of ?-galactosidase.

Key Features:

The report on Migalasta Reagent market reflects various aspects and provide valuable insights into the industry.

Market Size and Growth: The research report provide an overview of the current size and growth of the Migalasta Reagent market. It may include historical data, market segmentation by Type (e.g., Min Purity Less Than 98%, Min Purity 98%-99%), and regional breakdowns.

Market Drivers and Challenges: The report can identify and analyse the factors driving



the growth of the Migalasta Reagent market, such as government regulations, environmental concerns, technological advancements, and changing consumer preferences. It can also highlight the challenges faced by the industry, including infrastructure limitations, range anxiety, and high upfront costs.

Competitive Landscape: The research report provides analysis of the competitive landscape within the Migalasta Reagent market. It includes profiles of key players, their market share, strategies, and product offerings. The report can also highlight emerging players and their potential impact on the market.

Technological Developments: The research report can delve into the latest technological developments in the Migalasta Reagent industry. This include advancements in Migalasta Reagent technology, Migalasta Reagent new entrants, Migalasta Reagent new investment, and other innovations that are shaping the future of Migalasta Reagent.

Downstream Procumbent Preference: The report can shed light on customer procumbent behaviour and adoption trends in the Migalasta Reagent market. It includes factors influencing customer 'purchasing decisions, preferences for Migalasta Reagent product.

Government Policies and Incentives: The research report analyse the impact of government policies and incentives on the Migalasta Reagent market. This may include an assessment of regulatory frameworks, subsidies, tax incentives, and other measures aimed at promoting Migalasta Reagent market. The report also evaluates the effectiveness of these policies in driving market growth.

Environmental Impact and Sustainability: The research report assess the environmental impact and sustainability aspects of the Migalasta Reagent market.

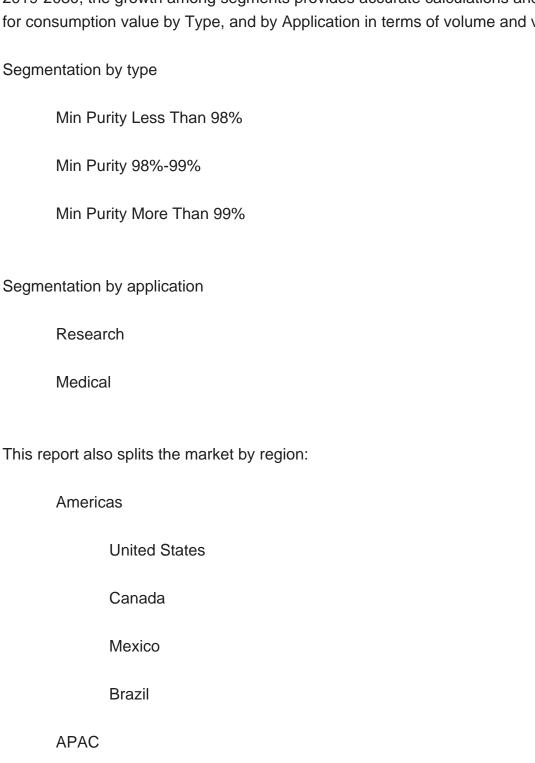
Market Forecasts and Future Outlook: Based on the analysis conducted, the research report provide market forecasts and outlook for the Migalasta Reagent industry. This includes projections of market size, growth rates, regional trends, and predictions on technological advancements and policy developments.

Recommendations and Opportunities: The report conclude with recommendations for industry stakeholders, policymakers, and investors. It highlights potential opportunities for market players to capitalize on emerging trends, overcome challenges, and contribute to the growth and development of the Migalasta Reagent market.



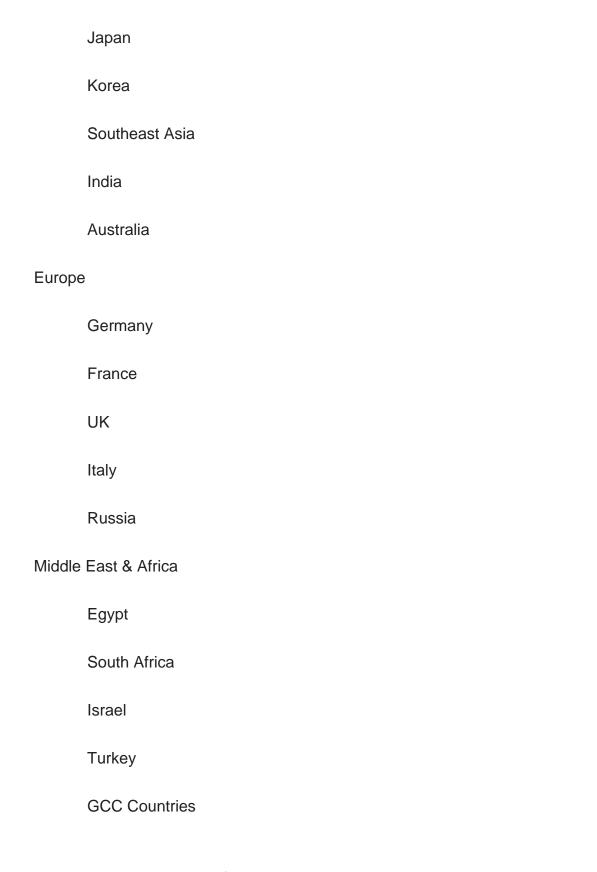
#### Market Segmentation:

Migalasta Reagent market is split by Type and by Application. For the period 2019-2030, the growth among segments provides accurate calculations and forecasts for consumption value by Type, and by Application in terms of volume and value.



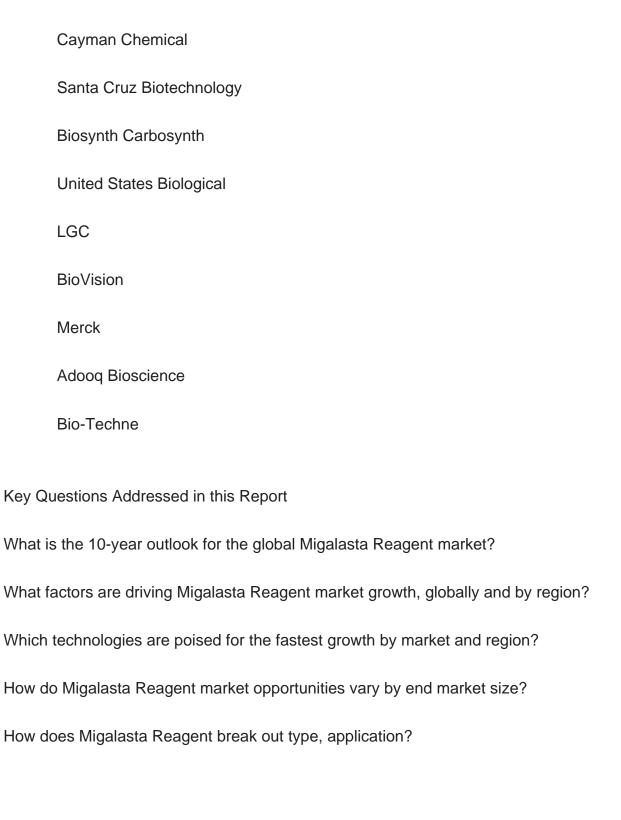
China





The below companies that are profiled have been selected based on inputs gathered from primary experts and analyzing the company's coverage, product portfolio, its market penetration.







#### **Contents**

#### 1 SCOPE OF THE REPORT

- 1.1 Market Introduction
- 1.2 Years Considered
- 1.3 Research Objectives
- 1.4 Market Research Methodology
- 1.5 Research Process and Data Source
- 1.6 Economic Indicators
- 1.7 Currency Considered
- 1.8 Market Estimation Caveats

#### **2 EXECUTIVE SUMMARY**

- 2.1 World Market Overview
  - 2.1.1 Global Migalasta Reagent Annual Sales 2019-2030
- 2.1.2 World Current & Future Analysis for Migalasta Reagent by Geographic Region, 2019, 2023 & 2030
- 2.1.3 World Current & Future Analysis for Migalasta Reagent by Country/Region, 2019, 2023 & 2030
- 2.2 Migalasta Reagent Segment by Type
  - 2.2.1 Min Purity Less Than 98%
  - 2.2.2 Min Purity 98%-99%
  - 2.2.3 Min Purity More Than 99%
- 2.3 Migalasta Reagent Sales by Type
  - 2.3.1 Global Migalasta Reagent Sales Market Share by Type (2019-2024)
  - 2.3.2 Global Migalasta Reagent Revenue and Market Share by Type (2019-2024)
  - 2.3.3 Global Migalasta Reagent Sale Price by Type (2019-2024)
- 2.4 Migalasta Reagent Segment by Application
  - 2.4.1 Research
  - 2.4.2 Medical
- 2.5 Migalasta Reagent Sales by Application
  - 2.5.1 Global Migalasta Reagent Sale Market Share by Application (2019-2024)
- 2.5.2 Global Migalasta Reagent Revenue and Market Share by Application (2019-2024)
  - 2.5.3 Global Migalasta Reagent Sale Price by Application (2019-2024)

#### **3 GLOBAL MIGALASTA REAGENT BY COMPANY**



- 3.1 Global Migalasta Reagent Breakdown Data by Company
  - 3.1.1 Global Migalasta Reagent Annual Sales by Company (2019-2024)
  - 3.1.2 Global Migalasta Reagent Sales Market Share by Company (2019-2024)
- 3.2 Global Migalasta Reagent Annual Revenue by Company (2019-2024)
  - 3.2.1 Global Migalasta Reagent Revenue by Company (2019-2024)
  - 3.2.2 Global Migalasta Reagent Revenue Market Share by Company (2019-2024)
- 3.3 Global Migalasta Reagent Sale Price by Company
- 3.4 Key Manufacturers Migalasta Reagent Producing Area Distribution, Sales Area, Product Type
- 3.4.1 Key Manufacturers Migalasta Reagent Product Location Distribution
- 3.4.2 Players Migalasta Reagent Products Offered
- 3.5 Market Concentration Rate Analysis
  - 3.5.1 Competition Landscape Analysis
  - 3.5.2 Concentration Ratio (CR3, CR5 and CR10) & (2019-2024)
- 3.6 New Products and Potential Entrants
- 3.7 Mergers & Acquisitions, Expansion

# 4 WORLD HISTORIC REVIEW FOR MIGALASTA REAGENT BY GEOGRAPHIC REGION

- 4.1 World Historic Migalasta Reagent Market Size by Geographic Region (2019-2024)
  - 4.1.1 Global Migalasta Reagent Annual Sales by Geographic Region (2019-2024)
- 4.1.2 Global Migalasta Reagent Annual Revenue by Geographic Region (2019-2024)
- 4.2 World Historic Migalasta Reagent Market Size by Country/Region (2019-2024)
- 4.2.1 Global Migalasta Reagent Annual Sales by Country/Region (2019-2024)
- 4.2.2 Global Migalasta Reagent Annual Revenue by Country/Region (2019-2024)
- 4.3 Americas Migalasta Reagent Sales Growth
- 4.4 APAC Migalasta Reagent Sales Growth
- 4.5 Europe Migalasta Reagent Sales Growth
- 4.6 Middle East & Africa Migalasta Reagent Sales Growth

#### **5 AMERICAS**

- 5.1 Americas Migalasta Reagent Sales by Country
  - 5.1.1 Americas Migalasta Reagent Sales by Country (2019-2024)
  - 5.1.2 Americas Migalasta Reagent Revenue by Country (2019-2024)
- 5.2 Americas Migalasta Reagent Sales by Type
- 5.3 Americas Migalasta Reagent Sales by Application



- 5.4 United States
- 5.5 Canada
- 5.6 Mexico
- 5.7 Brazil

#### 6 APAC

- 6.1 APAC Migalasta Reagent Sales by Region
  - 6.1.1 APAC Migalasta Reagent Sales by Region (2019-2024)
  - 6.1.2 APAC Migalasta Reagent Revenue by Region (2019-2024)
- 6.2 APAC Migalasta Reagent Sales by Type
- 6.3 APAC Migalasta Reagent Sales by Application
- 6.4 China
- 6.5 Japan
- 6.6 South Korea
- 6.7 Southeast Asia
- 6.8 India
- 6.9 Australia
- 6.10 China Taiwan

#### **7 EUROPE**

- 7.1 Europe Migalasta Reagent by Country
  - 7.1.1 Europe Migalasta Reagent Sales by Country (2019-2024)
- 7.1.2 Europe Migalasta Reagent Revenue by Country (2019-2024)
- 7.2 Europe Migalasta Reagent Sales by Type
- 7.3 Europe Migalasta Reagent Sales by Application
- 7.4 Germany
- 7.5 France
- 7.6 UK
- 7.7 Italy
- 7.8 Russia

#### **8 MIDDLE EAST & AFRICA**

- 8.1 Middle East & Africa Migalasta Reagent by Country
- 8.1.1 Middle East & Africa Migalasta Reagent Sales by Country (2019-2024)
- 8.1.2 Middle East & Africa Migalasta Reagent Revenue by Country (2019-2024)
- 8.2 Middle East & Africa Migalasta Reagent Sales by Type



- 8.3 Middle East & Africa Migalasta Reagent Sales by Application
- 8.4 Egypt
- 8.5 South Africa
- 8.6 Israel
- 8.7 Turkey
- 8.8 GCC Countries

#### 9 MARKET DRIVERS, CHALLENGES AND TRENDS

- 9.1 Market Drivers & Growth Opportunities
- 9.2 Market Challenges & Risks
- 9.3 Industry Trends

#### 10 MANUFACTURING COST STRUCTURE ANALYSIS

- 10.1 Raw Material and Suppliers
- 10.2 Manufacturing Cost Structure Analysis of Migalasta Reagent
- 10.3 Manufacturing Process Analysis of Migalasta Reagent
- 10.4 Industry Chain Structure of Migalasta Reagent

#### 11 MARKETING, DISTRIBUTORS AND CUSTOMER

- 11.1 Sales Channel
  - 11.1.1 Direct Channels
  - 11.1.2 Indirect Channels
- 11.2 Migalasta Reagent Distributors
- 11.3 Migalasta Reagent Customer

# 12 WORLD FORECAST REVIEW FOR MIGALASTA REAGENT BY GEOGRAPHIC REGION

- 12.1 Global Migalasta Reagent Market Size Forecast by Region
  - 12.1.1 Global Migalasta Reagent Forecast by Region (2025-2030)
  - 12.1.2 Global Migalasta Reagent Annual Revenue Forecast by Region (2025-2030)
- 12.2 Americas Forecast by Country
- 12.3 APAC Forecast by Region
- 12.4 Europe Forecast by Country
- 12.5 Middle East & Africa Forecast by Country
- 12.6 Global Migalasta Reagent Forecast by Type



#### 12.7 Global Migalasta Reagent Forecast by Application

#### 13 KEY PLAYERS ANALYSIS

- 13.1 Cayman Chemical
- 13.1.1 Cayman Chemical Company Information
- 13.1.2 Cayman Chemical Migalasta Reagent Product Portfolios and Specifications
- 13.1.3 Cayman Chemical Migalasta Reagent Sales, Revenue, Price and Gross Margin (2019-2024)
  - 13.1.4 Cayman Chemical Main Business Overview
  - 13.1.5 Cayman Chemical Latest Developments
- 13.2 Santa Cruz Biotechnology
  - 13.2.1 Santa Cruz Biotechnology Company Information
- 13.2.2 Santa Cruz Biotechnology Migalasta Reagent Product Portfolios and Specifications
- 13.2.3 Santa Cruz Biotechnology Migalasta Reagent Sales, Revenue, Price and Gross Margin (2019-2024)
  - 13.2.4 Santa Cruz Biotechnology Main Business Overview
  - 13.2.5 Santa Cruz Biotechnology Latest Developments
- 13.3 Biosynth Carbosynth
  - 13.3.1 Biosynth Carbosynth Company Information
  - 13.3.2 Biosynth Carbosynth Migalasta Reagent Product Portfolios and Specifications
- 13.3.3 Biosynth Carbosynth Migalasta Reagent Sales, Revenue, Price and Gross Margin (2019-2024)
  - 13.3.4 Biosynth Carbosynth Main Business Overview
  - 13.3.5 Biosynth Carbosynth Latest Developments
- 13.4 United States Biological
  - 13.4.1 United States Biological Company Information
- 13.4.2 United States Biological Migalasta Reagent Product Portfolios and Specifications
- 13.4.3 United States Biological Migalasta Reagent Sales, Revenue, Price and Gross Margin (2019-2024)
  - 13.4.4 United States Biological Main Business Overview
  - 13.4.5 United States Biological Latest Developments
- 13.5 LGC
  - 13.5.1 LGC Company Information
  - 13.5.2 LGC Migalasta Reagent Product Portfolios and Specifications
  - 13.5.3 LGC Migalasta Reagent Sales, Revenue, Price and Gross Margin (2019-2024)
  - 13.5.4 LGC Main Business Overview



#### 13.5.5 LGC Latest Developments

#### 13.6 BioVision

- 13.6.1 BioVision Company Information
- 13.6.2 BioVision Migalasta Reagent Product Portfolios and Specifications
- 13.6.3 BioVision Migalasta Reagent Sales, Revenue, Price and Gross Margin (2019-2024)
  - 13.6.4 BioVision Main Business Overview
  - 13.6.5 BioVision Latest Developments
- 13.7 Merck
  - 13.7.1 Merck Company Information
  - 13.7.2 Merck Migalasta Reagent Product Portfolios and Specifications
- 13.7.3 Merck Migalasta Reagent Sales, Revenue, Price and Gross Margin (2019-2024)
  - 13.7.4 Merck Main Business Overview
  - 13.7.5 Merck Latest Developments
- 13.8 Adooq Bioscience
  - 13.8.1 Adooq Bioscience Company Information
  - 13.8.2 Adoog Bioscience Migalasta Reagent Product Portfolios and Specifications
- 13.8.3 Adooq Bioscience Migalasta Reagent Sales, Revenue, Price and Gross Margin (2019-2024)
- 13.8.4 Adoog Bioscience Main Business Overview
- 13.8.5 Adooq Bioscience Latest Developments
- 13.9 Bio-Techne
  - 13.9.1 Bio-Techne Company Information
  - 13.9.2 Bio-Techne Migalasta Reagent Product Portfolios and Specifications
- 13.9.3 Bio-Techne Migalasta Reagent Sales, Revenue, Price and Gross Margin (2019-2024)
  - 13.9.4 Bio-Techne Main Business Overview
  - 13.9.5 Bio-Techne Latest Developments

#### 14 RESEARCH FINDINGS AND CONCLUSION



#### **List Of Tables**

#### LIST OF TABLES

- Table 1. Migalasta Reagent Annual Sales CAGR by Geographic Region (2019, 2023 &
- 2030) & (\$ millions)
- Table 2. Migalasta Reagent Annual Sales CAGR by Country/Region (2019, 2023 &
- 2030) & (\$ millions)
- Table 3. Major Players of Min Purity Less Than 98%
- Table 4. Major Players of Min Purity 98%-99%
- Table 5. Major Players of Min Purity More Than 99%
- Table 6. Global Migalasta Reagent Sales by Type (2019-2024) & (Kg)
- Table 7. Global Migalasta Reagent Sales Market Share by Type (2019-2024)
- Table 8. Global Migalasta Reagent Revenue by Type (2019-2024) & (\$ million)
- Table 9. Global Migalasta Reagent Revenue Market Share by Type (2019-2024)
- Table 10. Global Migalasta Reagent Sale Price by Type (2019-2024) & (K USD/Kg)
- Table 11. Global Migalasta Reagent Sales by Application (2019-2024) & (Kg)
- Table 12. Global Migalasta Reagent Sales Market Share by Application (2019-2024)
- Table 13. Global Migalasta Reagent Revenue by Application (2019-2024)
- Table 14. Global Migalasta Reagent Revenue Market Share by Application (2019-2024)
- Table 15. Global Migalasta Reagent Sale Price by Application (2019-2024) & (K USD/Kg)
- Table 16. Global Migalasta Reagent Sales by Company (2019-2024) & (Kg)
- Table 17. Global Migalasta Reagent Sales Market Share by Company (2019-2024)
- Table 18. Global Migalasta Reagent Revenue by Company (2019-2024) (\$ Millions)
- Table 19. Global Migalasta Reagent Revenue Market Share by Company (2019-2024)
- Table 20. Global Migalasta Reagent Sale Price by Company (2019-2024) & (K USD/Kg)
- Table 21. Key Manufacturers Migalasta Reagent Producing Area Distribution and Sales Area
- Table 22. Players Migalasta Reagent Products Offered
- Table 23. Migalasta Reagent Concentration Ratio (CR3, CR5 and CR10) & (2019-2024)
- Table 24. New Products and Potential Entrants
- Table 25. Mergers & Acquisitions, Expansion
- Table 26. Global Migalasta Reagent Sales by Geographic Region (2019-2024) & (Kg)
- Table 27. Global Migalasta Reagent Sales Market Share Geographic Region (2019-2024)
- Table 28. Global Migalasta Reagent Revenue by Geographic Region (2019-2024) & (\$ millions)
- Table 29. Global Migalasta Reagent Revenue Market Share by Geographic Region



(2019-2024)

Table 30. Global Migalasta Reagent Sales by Country/Region (2019-2024) & (Kg)

Table 31. Global Migalasta Reagent Sales Market Share by Country/Region (2019-2024)

Table 32. Global Migalasta Reagent Revenue by Country/Region (2019-2024) & (\$ millions)

Table 33. Global Migalasta Reagent Revenue Market Share by Country/Region (2019-2024)

Table 34. Americas Migalasta Reagent Sales by Country (2019-2024) & (Kg)

Table 35. Americas Migalasta Reagent Sales Market Share by Country (2019-2024)

Table 36. Americas Migalasta Reagent Revenue by Country (2019-2024) & (\$ Millions)

Table 37. Americas Migalasta Reagent Revenue Market Share by Country (2019-2024)

Table 38. Americas Migalasta Reagent Sales by Type (2019-2024) & (Kg)

Table 39. Americas Migalasta Reagent Sales by Application (2019-2024) & (Kg)

Table 40. APAC Migalasta Reagent Sales by Region (2019-2024) & (Kg)

Table 41. APAC Migalasta Reagent Sales Market Share by Region (2019-2024)

Table 42. APAC Migalasta Reagent Revenue by Region (2019-2024) & (\$ Millions)

Table 43. APAC Migalasta Reagent Revenue Market Share by Region (2019-2024)

Table 44. APAC Migalasta Reagent Sales by Type (2019-2024) & (Kg)

Table 45. APAC Migalasta Reagent Sales by Application (2019-2024) & (Kg)

Table 46. Europe Migalasta Reagent Sales by Country (2019-2024) & (Kg)

Table 47. Europe Migalasta Reagent Sales Market Share by Country (2019-2024)

Table 48. Europe Migalasta Reagent Revenue by Country (2019-2024) & (\$ Millions)

Table 49. Europe Migalasta Reagent Revenue Market Share by Country (2019-2024)

Table 50. Europe Migalasta Reagent Sales by Type (2019-2024) & (Kg)

Table 51. Europe Migalasta Reagent Sales by Application (2019-2024) & (Kg)

Table 52. Middle East & Africa Migalasta Reagent Sales by Country (2019-2024) & (Kg)

Table 53. Middle East & Africa Migalasta Reagent Sales Market Share by Country (2019-2024)

Table 54. Middle East & Africa Migalasta Reagent Revenue by Country (2019-2024) & (\$ Millions)

Table 55. Middle East & Africa Migalasta Reagent Revenue Market Share by Country (2019-2024)

Table 56. Middle East & Africa Migalasta Reagent Sales by Type (2019-2024) & (Kg)

Table 57. Middle East & Africa Migalasta Reagent Sales by Application (2019-2024) & (Kg)

Table 58. Key Market Drivers & Growth Opportunities of Migalasta Reagent

Table 59. Key Market Challenges & Risks of Migalasta Reagent

Table 60. Key Industry Trends of Migalasta Reagent



- Table 61. Migalasta Reagent Raw Material
- Table 62. Key Suppliers of Raw Materials
- Table 63. Migalasta Reagent Distributors List
- Table 64. Migalasta Reagent Customer List
- Table 65. Global Migalasta Reagent Sales Forecast by Region (2025-2030) & (Kg)
- Table 66. Global Migalasta Reagent Revenue Forecast by Region (2025-2030) & (\$ millions)
- Table 67. Americas Migalasta Reagent Sales Forecast by Country (2025-2030) & (Kg)
- Table 68. Americas Migalasta Reagent Revenue Forecast by Country (2025-2030) & (\$ millions)
- Table 69. APAC Migalasta Reagent Sales Forecast by Region (2025-2030) & (Kg)
- Table 70. APAC Migalasta Reagent Revenue Forecast by Region (2025-2030) & (\$ millions)
- Table 71. Europe Migalasta Reagent Sales Forecast by Country (2025-2030) & (Kg)
- Table 72. Europe Migalasta Reagent Revenue Forecast by Country (2025-2030) & (\$ millions)
- Table 73. Middle East & Africa Migalasta Reagent Sales Forecast by Country (2025-2030) & (Kg)
- Table 74. Middle East & Africa Migalasta Reagent Revenue Forecast by Country (2025-2030) & (\$ millions)
- Table 75. Global Migalasta Reagent Sales Forecast by Type (2025-2030) & (Kg)
- Table 76. Global Migalasta Reagent Revenue Forecast by Type (2025-2030) & (\$ Millions)
- Table 77. Global Migalasta Reagent Sales Forecast by Application (2025-2030) & (Kg)
- Table 78. Global Migalasta Reagent Revenue Forecast by Application (2025-2030) & (\$ Millions)
- Table 79. Cayman Chemical Basic Information, Migalasta Reagent Manufacturing Base, Sales Area and Its Competitors
- Table 80. Cayman Chemical Migalasta Reagent Product Portfolios and Specifications
- Table 81. Cayman Chemical Migalasta Reagent Sales (Kg), Revenue (\$ Million), Price (K USD/Kg) and Gross Margin (2019-2024)
- Table 82. Cayman Chemical Main Business
- Table 83. Cayman Chemical Latest Developments
- Table 84. Santa Cruz Biotechnology Basic Information, Migalasta Reagent
- Manufacturing Base, Sales Area and Its Competitors
- Table 85. Santa Cruz Biotechnology Migalasta Reagent Product Portfolios and Specifications
- Table 86. Santa Cruz Biotechnology Migalasta Reagent Sales (Kg), Revenue (\$ Million), Price (K USD/Kg) and Gross Margin (2019-2024)



Table 87. Santa Cruz Biotechnology Main Business

Table 88. Santa Cruz Biotechnology Latest Developments

Table 89. Biosynth Carbosynth Basic Information, Migalasta Reagent Manufacturing

Base, Sales Area and Its Competitors

Table 90. Biosynth Carbosynth Migalasta Reagent Product Portfolios and Specifications

Table 91. Biosynth Carbosynth Migalasta Reagent Sales (Kg), Revenue (\$ Million),

Price (K USD/Kg) and Gross Margin (2019-2024)

Table 92. Biosynth Carbosynth Main Business

Table 93. Biosynth Carbosynth Latest Developments

Table 94. United States Biological Basic Information, Migalasta Reagent Manufacturing

Base, Sales Area and Its Competitors

Table 95. United States Biological Migalasta Reagent Product Portfolios and

Specifications

Table 96. United States Biological Migalasta Reagent Sales (Kg), Revenue (\$ Million),

Price (K USD/Kg) and Gross Margin (2019-2024)

Table 97. United States Biological Main Business

Table 98. United States Biological Latest Developments

Table 99. LGC Basic Information, Migalasta Reagent Manufacturing Base, Sales Area

and Its Competitors

Table 100. LGC Migalasta Reagent Product Portfolios and Specifications

Table 101. LGC Migalasta Reagent Sales (Kg), Revenue (\$ Million), Price (K USD/Kg)

and Gross Margin (2019-2024)

Table 102. LGC Main Business

Table 103. LGC Latest Developments

Table 104. BioVision Basic Information, Migalasta Reagent Manufacturing Base, Sales

Area and Its Competitors

Table 105. BioVision Migalasta Reagent Product Portfolios and Specifications

Table 106. BioVision Migalasta Reagent Sales (Kg), Revenue (\$ Million), Price (K

USD/Kg) and Gross Margin (2019-2024)

Table 107. BioVision Main Business

Table 108. BioVision Latest Developments

Table 109. Merck Basic Information, Migalasta Reagent Manufacturing Base, Sales

Area and Its Competitors

Table 110. Merck Migalasta Reagent Product Portfolios and Specifications

Table 111. Merck Migalasta Reagent Sales (Kg), Revenue (\$ Million), Price (K USD/Kg)

and Gross Margin (2019-2024)

Table 112. Merck Main Business

Table 113. Merck Latest Developments

Table 114. Adoog Bioscience Basic Information, Migalasta Reagent Manufacturing



Base, Sales Area and Its Competitors

Table 115. Adooq Bioscience Migalasta Reagent Product Portfolios and Specifications

Table 116. Adooq Bioscience Migalasta Reagent Sales (Kg), Revenue (\$ Million), Price

(K USD/Kg) and Gross Margin (2019-2024)

Table 117. Adooq Bioscience Main Business

Table 118. Adooq Bioscience Latest Developments

Table 119. Bio-Techne Basic Information, Migalasta Reagent Manufacturing Base,

Sales Area and Its Competitors

Table 120. Bio-Techne Migalasta Reagent Product Portfolios and Specifications

Table 121. Bio-Techne Migalasta Reagent Sales (Kg), Revenue (\$ Million), Price (K

USD/Kg) and Gross Margin (2019-2024)

Table 122. Bio-Techne Main Business

Table 123. Bio-Techne Latest Developments



### **List Of Figures**

#### **LIST OF FIGURES**

- Figure 1. Picture of Migalasta Reagent
- Figure 2. Migalasta Reagent Report Years Considered
- Figure 3. Research Objectives
- Figure 4. Research Methodology
- Figure 5. Research Process and Data Source
- Figure 6. Global Migalasta Reagent Sales Growth Rate 2019-2030 (Kg)
- Figure 7. Global Migalasta Reagent Revenue Growth Rate 2019-2030 (\$ Millions)
- Figure 8. Migalasta Reagent Sales by Region (2019, 2023 & 2030) & (\$ Millions)
- Figure 9. Product Picture of Min Purity Less Than 98%
- Figure 10. Product Picture of Min Purity 98%-99%
- Figure 11. Product Picture of Min Purity More Than 99%
- Figure 12. Global Migalasta Reagent Sales Market Share by Type in 2023
- Figure 13. Global Migalasta Reagent Revenue Market Share by Type (2019-2024)
- Figure 14. Migalasta Reagent Consumed in Research
- Figure 15. Global Migalasta Reagent Market: Research (2019-2024) & (Kg)
- Figure 16. Migalasta Reagent Consumed in Medical
- Figure 17. Global Migalasta Reagent Market: Medical (2019-2024) & (Kg)
- Figure 18. Global Migalasta Reagent Sales Market Share by Application (2023)
- Figure 19. Global Migalasta Reagent Revenue Market Share by Application in 2023
- Figure 20. Migalasta Reagent Sales Market by Company in 2023 (Kg)
- Figure 21. Global Migalasta Reagent Sales Market Share by Company in 2023
- Figure 22. Migalasta Reagent Revenue Market by Company in 2023 (\$ Million)
- Figure 23. Global Migalasta Reagent Revenue Market Share by Company in 2023
- Figure 24. Global Migalasta Reagent Sales Market Share by Geographic Region (2019-2024)
- Figure 25. Global Migalasta Reagent Revenue Market Share by Geographic Region in 2023
- Figure 26. Americas Migalasta Reagent Sales 2019-2024 (Kg)
- Figure 27. Americas Migalasta Reagent Revenue 2019-2024 (\$ Millions)
- Figure 28. APAC Migalasta Reagent Sales 2019-2024 (Kg)
- Figure 29. APAC Migalasta Reagent Revenue 2019-2024 (\$ Millions)
- Figure 30. Europe Migalasta Reagent Sales 2019-2024 (Kg)
- Figure 31. Europe Migalasta Reagent Revenue 2019-2024 (\$ Millions)
- Figure 32. Middle East & Africa Migalasta Reagent Sales 2019-2024 (Kg)
- Figure 33. Middle East & Africa Migalasta Reagent Revenue 2019-2024 (\$ Millions)



- Figure 34. Americas Migalasta Reagent Sales Market Share by Country in 2023
- Figure 35. Americas Migalasta Reagent Revenue Market Share by Country in 2023
- Figure 36. Americas Migalasta Reagent Sales Market Share by Type (2019-2024)
- Figure 37. Americas Migalasta Reagent Sales Market Share by Application (2019-2024)
- Figure 38. United States Migalasta Reagent Revenue Growth 2019-2024 (\$ Millions)
- Figure 39. Canada Migalasta Reagent Revenue Growth 2019-2024 (\$ Millions)
- Figure 40. Mexico Migalasta Reagent Revenue Growth 2019-2024 (\$ Millions)
- Figure 41. Brazil Migalasta Reagent Revenue Growth 2019-2024 (\$ Millions)
- Figure 42. APAC Migalasta Reagent Sales Market Share by Region in 2023
- Figure 43. APAC Migalasta Reagent Revenue Market Share by Regions in 2023
- Figure 44. APAC Migalasta Reagent Sales Market Share by Type (2019-2024)
- Figure 45. APAC Migalasta Reagent Sales Market Share by Application (2019-2024)
- Figure 46. China Migalasta Reagent Revenue Growth 2019-2024 (\$ Millions)
- Figure 47. Japan Migalasta Reagent Revenue Growth 2019-2024 (\$ Millions)
- Figure 48. South Korea Migalasta Reagent Revenue Growth 2019-2024 (\$ Millions)
- Figure 49. Southeast Asia Migalasta Reagent Revenue Growth 2019-2024 (\$ Millions)
- Figure 50. India Migalasta Reagent Revenue Growth 2019-2024 (\$ Millions)
- Figure 51. Australia Migalasta Reagent Revenue Growth 2019-2024 (\$ Millions)
- Figure 52. China Taiwan Migalasta Reagent Revenue Growth 2019-2024 (\$ Millions)
- Figure 53. Europe Migalasta Reagent Sales Market Share by Country in 2023
- Figure 54. Europe Migalasta Reagent Revenue Market Share by Country in 2023
- Figure 55. Europe Migalasta Reagent Sales Market Share by Type (2019-2024)
- Figure 56. Europe Migalasta Reagent Sales Market Share by Application (2019-2024)
- Figure 57. Germany Migalasta Reagent Revenue Growth 2019-2024 (\$ Millions)
- Figure 58. France Migalasta Reagent Revenue Growth 2019-2024 (\$ Millions)
- Figure 59. UK Migalasta Reagent Revenue Growth 2019-2024 (\$ Millions)
- Figure 60. Italy Migalasta Reagent Revenue Growth 2019-2024 (\$ Millions)
- Figure 61. Russia Migalasta Reagent Revenue Growth 2019-2024 (\$ Millions)
- Figure 62. Middle East & Africa Migalasta Reagent Sales Market Share by Country in 2023
- Figure 63. Middle East & Africa Migalasta Reagent Revenue Market Share by Country in 2023
- Figure 64. Middle East & Africa Migalasta Reagent Sales Market Share by Type (2019-2024)
- Figure 65. Middle East & Africa Migalasta Reagent Sales Market Share by Application (2019-2024)
- Figure 66. Egypt Migalasta Reagent Revenue Growth 2019-2024 (\$ Millions)
- Figure 67. South Africa Migalasta Reagent Revenue Growth 2019-2024 (\$ Millions)
- Figure 68. Israel Migalasta Reagent Revenue Growth 2019-2024 (\$ Millions)



- Figure 69. Turkey Migalasta Reagent Revenue Growth 2019-2024 (\$ Millions)
- Figure 70. GCC Country Migalasta Reagent Revenue Growth 2019-2024 (\$ Millions)
- Figure 71. Manufacturing Cost Structure Analysis of Migalasta Reagent in 2023
- Figure 72. Manufacturing Process Analysis of Migalasta Reagent
- Figure 73. Industry Chain Structure of Migalasta Reagent
- Figure 74. Channels of Distribution
- Figure 75. Global Migalasta Reagent Sales Market Forecast by Region (2025-2030)
- Figure 76. Global Migalasta Reagent Revenue Market Share Forecast by Region (2025-2030)
- Figure 77. Global Migalasta Reagent Sales Market Share Forecast by Type (2025-2030)
- Figure 78. Global Migalasta Reagent Revenue Market Share Forecast by Type (2025-2030)
- Figure 79. Global Migalasta Reagent Sales Market Share Forecast by Application (2025-2030)
- Figure 80. Global Migalasta Reagent Revenue Market Share Forecast by Application (2025-2030)



#### I would like to order

Product name: Global Migalasta Reagent Market Growth 2024-2030

Product link: <a href="https://marketpublishers.com/r/G2D031E454A4EN.html">https://marketpublishers.com/r/G2D031E454A4EN.html</a>

Price: US\$ 3,660.00 (Single User License / Electronic Delivery)

If you want to order Corporate License or Hard Copy, please, contact our Customer

Service:

info@marketpublishers.com

### **Payment**

To pay by Credit Card (Visa, MasterCard, American Express, PayPal), please, click button on product page <a href="https://marketpublishers.com/r/G2D031E454A4EN.html">https://marketpublishers.com/r/G2D031E454A4EN.html</a>

To pay by Wire Transfer, please, fill in your contact details in the form below:

First name:	
Last name:	
Email:	
Company:	
Address:	
City:	
Zip code:	
Country:	
Tel:	
Fax:	
Your message:	
	**All fields are required
	Custumer signature

Please, note that by ordering from marketpublishers.com you are agreeing to our Terms & Conditions at <a href="https://marketpublishers.com/docs/terms.html">https://marketpublishers.com/docs/terms.html</a>

To place an order via fax simply print this form, fill in the information below and fax the completed form to +44 20 7900 3970