

Global Microscope LED Light Source Market Growth 2024-2030

https://marketpublishers.com/r/G307E1EAD357EN.html

Date: May 2024

Pages: 138

Price: US\$ 3,660.00 (Single User License)

ID: G307E1EAD357EN

Abstracts

The report requires updating with new data and is sent in 48 hours after order is placed.

A microscope LED light source is a device that provides bright, cool, and uniform illumination for microscopes. It is crucial for clear and accurate observation of specimens under magnification. Traditional halogen light sources were previously used in microscopes, but LED technology has largely replaced them due to several advantages

The global Microscope LED Light Source market size is projected to grow from US\$ million in 2023 to US\$ million in 2030; it is expected to grow at a CAGR of % from 2024 to 2030.

LP Information, Inc. (LPI) 'newest research report, the "Microscope LED Light Source Industry Forecast" looks at past sales and reviews total world Microscope LED Light Source sales in 2023, providing a comprehensive analysis by region and market sector of projected Microscope LED Light Source sales for 2024 through 2030. With Microscope LED Light Source sales broken down by region, market sector and subsector, this report provides a detailed analysis in US\$ millions of the world Microscope LED Light Source industry.

This Insight Report provides a comprehensive analysis of the global Microscope LED Light Source landscape and highlights key trends related to product segmentation, company formation, revenue, and market share, latest development, and M&A activity. This report also analyzes the strategies of leading global companies with a focus on Microscope LED Light Source portfolios and capabilities, market entry strategies, market positions, and geographic footprints, to better understand these firms' unique



position in an accelerating global Microscope LED Light Source market.

This Insight Report evaluates the key market trends, drivers, and affecting factors shaping the global outlook for Microscope LED Light Source and breaks down the forecast by Type, by Application, geography, and market size to highlight emerging pockets of opportunity. With a transparent methodology based on hundreds of bottom-up qualitative and quantitative market inputs, this study forecast offers a highly nuanced view of the current state and future trajectory in the global Microscope LED Light Source.

The global microscope LED light source market is forecast to experience significant growth in the coming years, driven by a confluence of factors:

Market Drivers:

Rising demand for microscopes: Increasing research activities in life sciences, materials science, and other fields are fueling the demand for microscopes, consequently boosting the demand for LED light sources.

Advantages of LED technology: LED light sources offer significant advantages like longer lifespan, cooler operation, energy efficiency, and superior color rendering compared to traditional halogen sources, making them the preferred choice for modern microscopes.

Technological advancements: Continuous innovation in LED technology is leading to the development of brighter, more energy-efficient, and more versatile LED light sources, further enhancing their appeal.

Growing awareness of benefits: Increased awareness about the benefits of LED light sources, such as improved image quality and reduced environmental impact, is driving market adoption.

Market Trends:

Integration with AI and image analysis software: Integration of LED light sources with AI and image analysis software is enhancing image quality and automating routine tasks, improving workflow efficiency.

Miniaturization and portability: Development of compact and portable LED light sources



is increasing their accessibility and facilitating their use in field studies and remote locations.

Sustainability focus: LED technology's energy efficiency and reduced environmental impact are driving the adoption of LED light sources, aligning with the growing focus on sustainability.

Challenges and Opportunities:

High initial cost: Compared to halogen sources, the initial cost of LED light sources can be higher, potentially hindering their adoption in budget-constrained settings.

Limited knowledge and awareness: In certain regions, awareness about the benefits of LED light sources might still be limited, requiring targeted marketing and educational initiatives.

Competition from traditional light sources: Despite the advantages, halogen light sources remain a cheaper alternative, posing competition in some markets.

The future of the microscope LED light source market is bright, driven by ongoing technological advancements, increased awareness, and growing demand for microscopes across various fields. As LED technology becomes more affordable and integrated with advanced features, its adoption is expected to accelerate further, leading to significant market growth.

The microscope LED light source market is experiencing substantial growth due to increasing demand for microscopes and the advantages of LED technology.

Technological advancements, rising awareness, and growing application areas are key drivers for further market expansion.

Integration with AI, miniaturization, and sustainability focus are key trends shaping the future of the market.

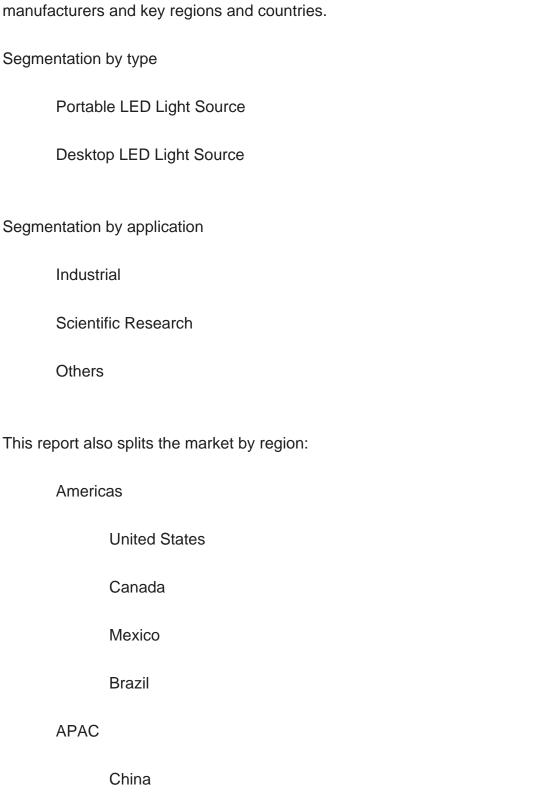
Overcoming challenges related to initial cost and awareness will be crucial for maximizing market potential.

By addressing these challenges and capitalizing on emerging trends, the microscope LED light source market is poised to shine even brighter in the coming years, playing a



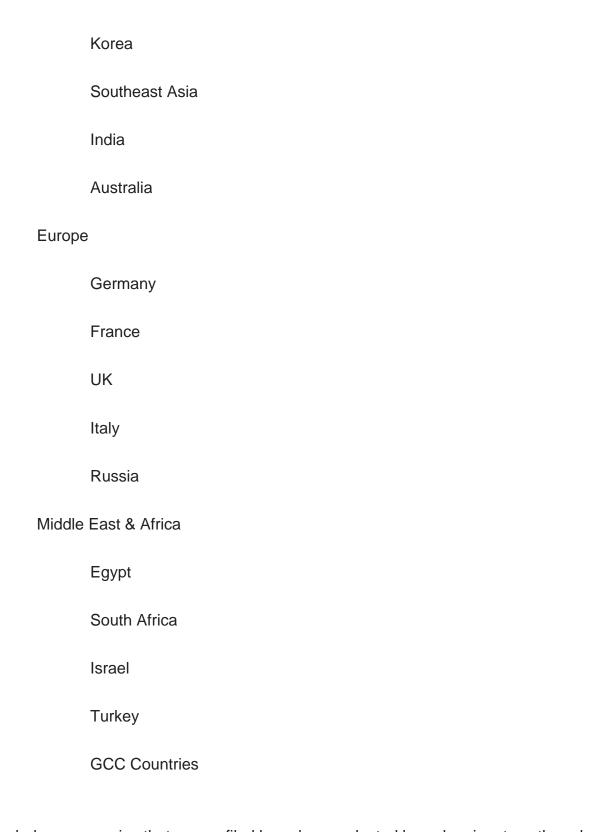
vital role in advancing research and discovery across various disciplines.

This report presents a comprehensive overview, market shares, and growth opportunities of Microscope LED Light Source market by product type, application, key manufacturers and key regions and countries.



Japan






The below companies that are profiled have been selected based on inputs gathered from primary experts and analyzing the company's coverage, product portfolio, its market penetration.

Schott





Key Questions Addressed in this Report

What is the 10-year outlook for the global Microscope LED Light Source market?



What factors are driving Microscope LED Light Source market growth, globally and by region?

Which technologies are poised for the fastest growth by market and region?

How do Microscope LED Light Source market opportunities vary by end market size?

How does Microscope LED Light Source break out type, application?



Contents

1 SCOPE OF THE REPORT

- 1.1 Market Introduction
- 1.2 Years Considered
- 1.3 Research Objectives
- 1.4 Market Research Methodology
- 1.5 Research Process and Data Source
- 1.6 Economic Indicators
- 1.7 Currency Considered
- 1.8 Market Estimation Caveats

2 EXECUTIVE SUMMARY

- 2.1 World Market Overview
 - 2.1.1 Global Microscope LED Light Source Annual Sales 2019-2030
- 2.1.2 World Current & Future Analysis for Microscope LED Light Source by Geographic Region, 2019, 2023 & 2030
- 2.1.3 World Current & Future Analysis for Microscope LED Light Source by Country/Region, 2019, 2023 & 2030
- 2.2 Microscope LED Light Source Segment by Type
 - 2.2.1 Portable LED Light Source
 - 2.2.2 Desktop LED Light Source
- 2.3 Microscope LED Light Source Sales by Type
 - 2.3.1 Global Microscope LED Light Source Sales Market Share by Type (2019-2024)
- 2.3.2 Global Microscope LED Light Source Revenue and Market Share by Type (2019-2024)
- 2.3.3 Global Microscope LED Light Source Sale Price by Type (2019-2024)
- 2.4 Microscope LED Light Source Segment by Application
 - 2.4.1 Industrial
 - 2.4.2 Scientific Research
 - 2.4.3 Others
- 2.5 Microscope LED Light Source Sales by Application
- 2.5.1 Global Microscope LED Light Source Sale Market Share by Application (2019-2024)
- 2.5.2 Global Microscope LED Light Source Revenue and Market Share by Application (2019-2024)
- 2.5.3 Global Microscope LED Light Source Sale Price by Application (2019-2024)



3 GLOBAL MICROSCOPE LED LIGHT SOURCE BY COMPANY

- 3.1 Global Microscope LED Light Source Breakdown Data by Company
 - 3.1.1 Global Microscope LED Light Source Annual Sales by Company (2019-2024)
- 3.1.2 Global Microscope LED Light Source Sales Market Share by Company (2019-2024)
- 3.2 Global Microscope LED Light Source Annual Revenue by Company (2019-2024)
 - 3.2.1 Global Microscope LED Light Source Revenue by Company (2019-2024)
- 3.2.2 Global Microscope LED Light Source Revenue Market Share by Company (2019-2024)
- 3.3 Global Microscope LED Light Source Sale Price by Company
- 3.4 Key Manufacturers Microscope LED Light Source Producing Area Distribution, Sales Area, Product Type
- 3.4.1 Key Manufacturers Microscope LED Light Source Product Location Distribution
- 3.4.2 Players Microscope LED Light Source Products Offered
- 3.5 Market Concentration Rate Analysis
 - 3.5.1 Competition Landscape Analysis
 - 3.5.2 Concentration Ratio (CR3, CR5 and CR10) & (2019-2024)
- 3.6 New Products and Potential Entrants
- 3.7 Mergers & Acquisitions, Expansion

4 WORLD HISTORIC REVIEW FOR MICROSCOPE LED LIGHT SOURCE BY GEOGRAPHIC REGION

- 4.1 World Historic Microscope LED Light Source Market Size by Geographic Region (2019-2024)
- 4.1.1 Global Microscope LED Light Source Annual Sales by Geographic Region (2019-2024)
- 4.1.2 Global Microscope LED Light Source Annual Revenue by Geographic Region (2019-2024)
- 4.2 World Historic Microscope LED Light Source Market Size by Country/Region (2019-2024)
- 4.2.1 Global Microscope LED Light Source Annual Sales by Country/Region (2019-2024)
- 4.2.2 Global Microscope LED Light Source Annual Revenue by Country/Region (2019-2024)
- 4.3 Americas Microscope LED Light Source Sales Growth
- 4.4 APAC Microscope LED Light Source Sales Growth



- 4.5 Europe Microscope LED Light Source Sales Growth
- 4.6 Middle East & Africa Microscope LED Light Source Sales Growth

5 AMERICAS

- 5.1 Americas Microscope LED Light Source Sales by Country
- 5.1.1 Americas Microscope LED Light Source Sales by Country (2019-2024)
- 5.1.2 Americas Microscope LED Light Source Revenue by Country (2019-2024)
- 5.2 Americas Microscope LED Light Source Sales by Type
- 5.3 Americas Microscope LED Light Source Sales by Application
- 5.4 United States
- 5.5 Canada
- 5.6 Mexico
- 5.7 Brazil

6 APAC

- 6.1 APAC Microscope LED Light Source Sales by Region
 - 6.1.1 APAC Microscope LED Light Source Sales by Region (2019-2024)
 - 6.1.2 APAC Microscope LED Light Source Revenue by Region (2019-2024)
- 6.2 APAC Microscope LED Light Source Sales by Type
- 6.3 APAC Microscope LED Light Source Sales by Application
- 6.4 China
- 6.5 Japan
- 6.6 South Korea
- 6.7 Southeast Asia
- 6.8 India
- 6.9 Australia
- 6.10 China Taiwan

7 EUROPE

- 7.1 Europe Microscope LED Light Source by Country
 - 7.1.1 Europe Microscope LED Light Source Sales by Country (2019-2024)
 - 7.1.2 Europe Microscope LED Light Source Revenue by Country (2019-2024)
- 7.2 Europe Microscope LED Light Source Sales by Type
- 7.3 Europe Microscope LED Light Source Sales by Application
- 7.4 Germany
- 7.5 France



- 7.6 UK
- 7.7 Italy
- 7.8 Russia

8 MIDDLE EAST & AFRICA

- 8.1 Middle East & Africa Microscope LED Light Source by Country
- 8.1.1 Middle East & Africa Microscope LED Light Source Sales by Country (2019-2024)
- 8.1.2 Middle East & Africa Microscope LED Light Source Revenue by Country (2019-2024)
- 8.2 Middle East & Africa Microscope LED Light Source Sales by Type
- 8.3 Middle East & Africa Microscope LED Light Source Sales by Application
- 8.4 Egypt
- 8.5 South Africa
- 8.6 Israel
- 8.7 Turkey
- 8.8 GCC Countries

9 MARKET DRIVERS, CHALLENGES AND TRENDS

- 9.1 Market Drivers & Growth Opportunities
- 9.2 Market Challenges & Risks
- 9.3 Industry Trends

10 MANUFACTURING COST STRUCTURE ANALYSIS

- 10.1 Raw Material and Suppliers
- 10.2 Manufacturing Cost Structure Analysis of Microscope LED Light Source
- 10.3 Manufacturing Process Analysis of Microscope LED Light Source
- 10.4 Industry Chain Structure of Microscope LED Light Source

11 MARKETING, DISTRIBUTORS AND CUSTOMER

- 11.1 Sales Channel
 - 11.1.1 Direct Channels
 - 11.1.2 Indirect Channels
- 11.2 Microscope LED Light Source Distributors
- 11.3 Microscope LED Light Source Customer



12 WORLD FORECAST REVIEW FOR MICROSCOPE LED LIGHT SOURCE BY GEOGRAPHIC REGION

- 12.1 Global Microscope LED Light Source Market Size Forecast by Region
 - 12.1.1 Global Microscope LED Light Source Forecast by Region (2025-2030)
- 12.1.2 Global Microscope LED Light Source Annual Revenue Forecast by Region (2025-2030)
- 12.2 Americas Forecast by Country
- 12.3 APAC Forecast by Region
- 12.4 Europe Forecast by Country
- 12.5 Middle East & Africa Forecast by Country
- 12.6 Global Microscope LED Light Source Forecast by Type
- 12.7 Global Microscope LED Light Source Forecast by Application

13 KEY PLAYERS ANALYSIS

- 13.1 Schott
 - 13.1.1 Schott Company Information
 - 13.1.2 Schott Microscope LED Light Source Product Portfolios and Specifications
- 13.1.3 Schott Microscope LED Light Source Sales, Revenue, Price and Gross Margin (2019-2024)
 - 13.1.4 Schott Main Business Overview
 - 13.1.5 Schott Latest Developments
- 13.2 Tagarno
 - 13.2.1 Tagarno Company Information
 - 13.2.2 Tagarno Microscope LED Light Source Product Portfolios and Specifications
- 13.2.3 Tagarno Microscope LED Light Source Sales, Revenue, Price and Gross Margin (2019-2024)
 - 13.2.4 Tagarno Main Business Overview
 - 13.2.5 Tagarno Latest Developments
- 13.3 Excelitas Technologies
 - 13.3.1 Excelitas Technologies Company Information
- 13.3.2 Excelitas Technologies Microscope LED Light Source Product Portfolios and Specifications
- 13.3.3 Excelitas Technologies Microscope LED Light Source Sales, Revenue, Price and Gross Margin (2019-2024)
 - 13.3.4 Excelitas Technologies Main Business Overview
 - 13.3.5 Excelitas Technologies Latest Developments



- 13.4 Euromex
 - 13.4.1 Euromex Company Information
 - 13.4.2 Euromex Microscope LED Light Source Product Portfolios and Specifications
- 13.4.3 Euromex Microscope LED Light Source Sales, Revenue, Price and Gross Margin (2019-2024)
 - 13.4.4 Euromex Main Business Overview
 - 13.4.5 Euromex Latest Developments
- 13.5 Nikon
 - 13.5.1 Nikon Company Information
 - 13.5.2 Nikon Microscope LED Light Source Product Portfolios and Specifications
- 13.5.3 Nikon Microscope LED Light Source Sales, Revenue, Price and Gross Margin (2019-2024)
 - 13.5.4 Nikon Main Business Overview
 - 13.5.5 Nikon Latest Developments
- 13.6 Zeiss
- 13.6.1 Zeiss Company Information
- 13.6.2 Zeiss Microscope LED Light Source Product Portfolios and Specifications
- 13.6.3 Zeiss Microscope LED Light Source Sales, Revenue, Price and Gross Margin (2019-2024)
 - 13.6.4 Zeiss Main Business Overview
 - 13.6.5 Zeiss Latest Developments
- 13.7 Sutter Instrument
 - 13.7.1 Sutter Instrument Company Information
- 13.7.2 Sutter Instrument Microscope LED Light Source Product Portfolios and Specifications
- 13.7.3 Sutter Instrument Microscope LED Light Source Sales, Revenue, Price and Gross Margin (2019-2024)
 - 13.7.4 Sutter Instrument Main Business Overview
 - 13.7.5 Sutter Instrument Latest Developments
- 13.8 Kr?ss Optronic
 - 13.8.1 Kr?ss Optronic Company Information
- 13.8.2 Kr?ss Optronic Microscope LED Light Source Product Portfolios and Specifications
- 13.8.3 Kr?ss Optronic Microscope LED Light Source Sales, Revenue, Price and Gross Margin (2019-2024)
 - 13.8.4 Kr?ss Optronic Main Business Overview
 - 13.8.5 Kr?ss Optronic Latest Developments
- 13.9 Osram Sylvania
- 13.9.1 Osram Sylvania Company Information



- 13.9.2 Osram Sylvania Microscope LED Light Source Product Portfolios and Specifications
- 13.9.3 Osram Sylvania Microscope LED Light Source Sales, Revenue, Price and Gross Margin (2019-2024)
 - 13.9.4 Osram Sylvania Main Business Overview
 - 13.9.5 Osram Sylvania Latest Developments
- 13.10 Danaher
 - 13.10.1 Danaher Company Information
 - 13.10.2 Danaher Microscope LED Light Source Product Portfolios and Specifications
- 13.10.3 Danaher Microscope LED Light Source Sales, Revenue, Price and Gross Margin (2019-2024)
- 13.10.4 Danaher Main Business Overview
- 13.10.5 Danaher Latest Developments
- 13.11 CoolLED
 - 13.11.1 CoolLED Company Information
- 13.11.2 CoolLED Microscope LED Light Source Product Portfolios and Specifications
- 13.11.3 CoolLED Microscope LED Light Source Sales, Revenue, Price and Gross Margin (2019-2024)
 - 13.11.4 CoolLED Main Business Overview
 - 13.11.5 CoolLED Latest Developments
- 13.12 Oxford Instruments
- 13.12.1 Oxford Instruments Company Information
- 13.12.2 Oxford Instruments Microscope LED Light Source Product Portfolios and Specifications
- 13.12.3 Oxford Instruments Microscope LED Light Source Sales, Revenue, Price and Gross Margin (2019-2024)
 - 13.12.4 Oxford Instruments Main Business Overview
 - 13.12.5 Oxford Instruments Latest Developments
- 13.13 Mightex Systems
 - 13.13.1 Mightex Systems Company Information
- 13.13.2 Mightex Systems Microscope LED Light Source Product Portfolios and Specifications
- 13.13.3 Mightex Systems Microscope LED Light Source Sales, Revenue, Price and Gross Margin (2019-2024)
 - 13.13.4 Mightex Systems Main Business Overview
 - 13.13.5 Mightex Systems Latest Developments
- 13.14 Thorlabs
- 13.14.1 Thorlabs Company Information
- 13.14.2 Thorlabs Microscope LED Light Source Product Portfolios and Specifications



- 13.14.3 Thorlabs Microscope LED Light Source Sales, Revenue, Price and Gross Margin (2019-2024)
 - 13.14.4 Thorlabs Main Business Overview
 - 13.14.5 Thorlabs Latest Developments
- 13.15 Scope Instrument
 - 13.15.1 Scope Instrument Company Information
- 13.15.2 Scope Instrument Microscope LED Light Source Product Portfolios and Specifications
- 13.15.3 Scope Instrument Microscope LED Light Source Sales, Revenue, Price and Gross Margin (2019-2024)
 - 13.15.4 Scope Instrument Main Business Overview
 - 13.15.5 Scope Instrument Latest Developments
- 13.16 Cairn Research
 - 13.16.1 Cairn Research Company Information
- 13.16.2 Cairn Research Microscope LED Light Source Product Portfolios and Specifications
- 13.16.3 Cairn Research Microscope LED Light Source Sales, Revenue, Price and Gross Margin (2019-2024)
 - 13.16.4 Cairn Research Main Business Overview
 - 13.16.5 Cairn Research Latest Developments
- 13.17 Elliot Scientific
 - 13.17.1 Elliot Scientific Company Information
- 13.17.2 Elliot Scientific Microscope LED Light Source Product Portfolios and Specifications
- 13.17.3 Elliot Scientific Microscope LED Light Source Sales, Revenue, Price and Gross Margin (2019-2024)
 - 13.17.4 Elliot Scientific Main Business Overview
 - 13.17.5 Elliot Scientific Latest Developments
- 13.18 Prizmatix
 - 13.18.1 Prizmatix Company Information
 - 13.18.2 Prizmatix Microscope LED Light Source Product Portfolios and Specifications
- 13.18.3 Prizmatix Microscope LED Light Source Sales, Revenue, Price and Gross Margin (2019-2024)
 - 13.18.4 Prizmatix Main Business Overview
 - 13.18.5 Prizmatix Latest Developments

14 RESEARCH FINDINGS AND CONCLUSION



List Of Tables

LIST OF TABLES

- Table 1. Microscope LED Light Source Annual Sales CAGR by Geographic Region (2019, 2023 & 2030) & (\$ millions)
- Table 2. Microscope LED Light Source Annual Sales CAGR by Country/Region (2019, 2023 & 2030) & (\$ millions)
- Table 3. Major Players of Portable LED Light Source
- Table 4. Major Players of Desktop LED Light Source
- Table 5. Global Microscope LED Light Source Sales by Type (2019-2024) & (K Units)
- Table 6. Global Microscope LED Light Source Sales Market Share by Type (2019-2024)
- Table 7. Global Microscope LED Light Source Revenue by Type (2019-2024) & (\$ million)
- Table 8. Global Microscope LED Light Source Revenue Market Share by Type (2019-2024)
- Table 9. Global Microscope LED Light Source Sale Price by Type (2019-2024) & (US\$/Unit)
- Table 10. Global Microscope LED Light Source Sales by Application (2019-2024) & (K Units)
- Table 11. Global Microscope LED Light Source Sales Market Share by Application (2019-2024)
- Table 12. Global Microscope LED Light Source Revenue by Application (2019-2024)
- Table 13. Global Microscope LED Light Source Revenue Market Share by Application (2019-2024)
- Table 14. Global Microscope LED Light Source Sale Price by Application (2019-2024) & (US\$/Unit)
- Table 15. Global Microscope LED Light Source Sales by Company (2019-2024) & (K Units)
- Table 16. Global Microscope LED Light Source Sales Market Share by Company (2019-2024)
- Table 17. Global Microscope LED Light Source Revenue by Company (2019-2024) (\$ Millions)
- Table 18. Global Microscope LED Light Source Revenue Market Share by Company (2019-2024)
- Table 19. Global Microscope LED Light Source Sale Price by Company (2019-2024) & (US\$/Unit)
- Table 20. Key Manufacturers Microscope LED Light Source Producing Area Distribution and Sales Area



- Table 21. Players Microscope LED Light Source Products Offered
- Table 22. Microscope LED Light Source Concentration Ratio (CR3, CR5 and CR10) & (2019-2024)
- Table 23. New Products and Potential Entrants
- Table 24. Mergers & Acquisitions, Expansion
- Table 25. Global Microscope LED Light Source Sales by Geographic Region (2019-2024) & (K Units)
- Table 26. Global Microscope LED Light Source Sales Market Share Geographic Region (2019-2024)
- Table 27. Global Microscope LED Light Source Revenue by Geographic Region (2019-2024) & (\$ millions)
- Table 28. Global Microscope LED Light Source Revenue Market Share by Geographic Region (2019-2024)
- Table 29. Global Microscope LED Light Source Sales by Country/Region (2019-2024) & (K Units)
- Table 30. Global Microscope LED Light Source Sales Market Share by Country/Region (2019-2024)
- Table 31. Global Microscope LED Light Source Revenue by Country/Region (2019-2024) & (\$ millions)
- Table 32. Global Microscope LED Light Source Revenue Market Share by Country/Region (2019-2024)
- Table 33. Americas Microscope LED Light Source Sales by Country (2019-2024) & (K Units)
- Table 34. Americas Microscope LED Light Source Sales Market Share by Country (2019-2024)
- Table 35. Americas Microscope LED Light Source Revenue by Country (2019-2024) & (\$ Millions)
- Table 36. Americas Microscope LED Light Source Revenue Market Share by Country (2019-2024)
- Table 37. Americas Microscope LED Light Source Sales by Type (2019-2024) & (K Units)
- Table 38. Americas Microscope LED Light Source Sales by Application (2019-2024) & (K Units)
- Table 39. APAC Microscope LED Light Source Sales by Region (2019-2024) & (K Units)
- Table 40. APAC Microscope LED Light Source Sales Market Share by Region (2019-2024)
- Table 41. APAC Microscope LED Light Source Revenue by Region (2019-2024) & (\$ Millions)



- Table 42. APAC Microscope LED Light Source Revenue Market Share by Region (2019-2024)
- Table 43. APAC Microscope LED Light Source Sales by Type (2019-2024) & (K Units)
- Table 44. APAC Microscope LED Light Source Sales by Application (2019-2024) & (K Units)
- Table 45. Europe Microscope LED Light Source Sales by Country (2019-2024) & (K Units)
- Table 46. Europe Microscope LED Light Source Sales Market Share by Country (2019-2024)
- Table 47. Europe Microscope LED Light Source Revenue by Country (2019-2024) & (\$ Millions)
- Table 48. Europe Microscope LED Light Source Revenue Market Share by Country (2019-2024)
- Table 49. Europe Microscope LED Light Source Sales by Type (2019-2024) & (K Units)
- Table 50. Europe Microscope LED Light Source Sales by Application (2019-2024) & (K Units)
- Table 51. Middle East & Africa Microscope LED Light Source Sales by Country (2019-2024) & (K Units)
- Table 52. Middle East & Africa Microscope LED Light Source Sales Market Share by Country (2019-2024)
- Table 53. Middle East & Africa Microscope LED Light Source Revenue by Country (2019-2024) & (\$ Millions)
- Table 54. Middle East & Africa Microscope LED Light Source Revenue Market Share by Country (2019-2024)
- Table 55. Middle East & Africa Microscope LED Light Source Sales by Type (2019-2024) & (K Units)
- Table 56. Middle East & Africa Microscope LED Light Source Sales by Application (2019-2024) & (K Units)
- Table 57. Key Market Drivers & Growth Opportunities of Microscope LED Light Source
- Table 58. Key Market Challenges & Risks of Microscope LED Light Source
- Table 59. Key Industry Trends of Microscope LED Light Source
- Table 60. Microscope LED Light Source Raw Material
- Table 61. Key Suppliers of Raw Materials
- Table 62. Microscope LED Light Source Distributors List
- Table 63. Microscope LED Light Source Customer List
- Table 64. Global Microscope LED Light Source Sales Forecast by Region (2025-2030) & (K Units)
- Table 65. Global Microscope LED Light Source Revenue Forecast by Region (2025-2030) & (\$ millions)



Table 66. Americas Microscope LED Light Source Sales Forecast by Country (2025-2030) & (K Units)

Table 67. Americas Microscope LED Light Source Revenue Forecast by Country (2025-2030) & (\$ millions)

Table 68. APAC Microscope LED Light Source Sales Forecast by Region (2025-2030) & (K Units)

Table 69. APAC Microscope LED Light Source Revenue Forecast by Region (2025-2030) & (\$ millions)

Table 70. Europe Microscope LED Light Source Sales Forecast by Country (2025-2030) & (K Units)

Table 71. Europe Microscope LED Light Source Revenue Forecast by Country (2025-2030) & (\$ millions)

Table 72. Middle East & Africa Microscope LED Light Source Sales Forecast by Country (2025-2030) & (K Units)

Table 73. Middle East & Africa Microscope LED Light Source Revenue Forecast by Country (2025-2030) & (\$ millions)

Table 74. Global Microscope LED Light Source Sales Forecast by Type (2025-2030) & (K Units)

Table 75. Global Microscope LED Light Source Revenue Forecast by Type (2025-2030) & (\$ Millions)

Table 76. Global Microscope LED Light Source Sales Forecast by Application (2025-2030) & (K Units)

Table 77. Global Microscope LED Light Source Revenue Forecast by Application (2025-2030) & (\$ Millions)

Table 78. Schott Basic Information, Microscope LED Light Source Manufacturing Base, Sales Area and Its Competitors

Table 79. Schott Microscope LED Light Source Product Portfolios and Specifications

Table 80. Schott Microscope LED Light Source Sales (K Units), Revenue (\$ Million),

Price (US\$/Unit) and Gross Margin (2019-2024)

Table 81. Schott Main Business

Table 82. Schott Latest Developments

Table 83. Tagarno Basic Information, Microscope LED Light Source Manufacturing Base, Sales Area and Its Competitors

Table 84. Tagarno Microscope LED Light Source Product Portfolios and Specifications

Table 85. Tagarno Microscope LED Light Source Sales (K Units), Revenue (\$ Million),

Price (US\$/Unit) and Gross Margin (2019-2024)

Table 86. Tagarno Main Business

Table 87. Tagarno Latest Developments

Table 88. Excelitas Technologies Basic Information, Microscope LED Light Source



Manufacturing Base, Sales Area and Its Competitors

Table 89. Excelitas Technologies Microscope LED Light Source Product Portfolios and Specifications

Table 90. Excelitas Technologies Microscope LED Light Source Sales (K Units),

Revenue (\$ Million), Price (US\$/Unit) and Gross Margin (2019-2024)

Table 91. Excelitas Technologies Main Business

Table 92. Excelitas Technologies Latest Developments

Table 93. Euromex Basic Information, Microscope LED Light Source Manufacturing

Base, Sales Area and Its Competitors

Table 94. Euromex Microscope LED Light Source Product Portfolios and Specifications

Table 95. Euromex Microscope LED Light Source Sales (K Units), Revenue (\$ Million),

Price (US\$/Unit) and Gross Margin (2019-2024)

Table 96. Euromex Main Business

Table 97. Euromex Latest Developments

Table 98. Nikon Basic Information, Microscope LED Light Source Manufacturing Base,

Sales Area and Its Competitors

Table 99. Nikon Microscope LED Light Source Product Portfolios and Specifications

Table 100. Nikon Microscope LED Light Source Sales (K Units), Revenue (\$ Million),

Price (US\$/Unit) and Gross Margin (2019-2024)

Table 101. Nikon Main Business

Table 102. Nikon Latest Developments

Table 103. Zeiss Basic Information, Microscope LED Light Source Manufacturing Base,

Sales Area and Its Competitors

Table 104. Zeiss Microscope LED Light Source Product Portfolios and Specifications

Table 105. Zeiss Microscope LED Light Source Sales (K Units), Revenue (\$ Million),

Price (US\$/Unit) and Gross Margin (2019-2024)

Table 106. Zeiss Main Business

Table 107. Zeiss Latest Developments

Table 108. Sutter Instrument Basic Information, Microscope LED Light Source

Manufacturing Base, Sales Area and Its Competitors

Table 109. Sutter Instrument Microscope LED Light Source Product Portfolios and Specifications

Table 110. Sutter Instrument Microscope LED Light Source Sales (K Units), Revenue (\$

Million), Price (US\$/Unit) and Gross Margin (2019-2024)

Table 111. Sutter Instrument Main Business

Table 112. Sutter Instrument Latest Developments

Table 113. Kr?ss Optronic Basic Information, Microscope LED Light Source

Manufacturing Base, Sales Area and Its Competitors

Table 114. Kr?ss Optronic Microscope LED Light Source Product Portfolios and



Specifications

Table 115. Kr?ss Optronic Microscope LED Light Source Sales (K Units), Revenue (\$ Million), Price (US\$/Unit) and Gross Margin (2019-2024)

Table 116. Kr?ss Optronic Main Business

Table 117. Kr?ss Optronic Latest Developments

Table 118. Osram Sylvania Basic Information, Microscope LED Light Source

Manufacturing Base, Sales Area and Its Competitors

Table 119. Osram Sylvania Microscope LED Light Source Product Portfolios and Specifications

Table 120. Osram Sylvania Microscope LED Light Source Sales (K Units), Revenue (\$ Million), Price (US\$/Unit) and Gross Margin (2019-2024)

Table 121. Osram Sylvania Main Business

Table 122. Osram Sylvania Latest Developments

Table 123. Danaher Basic Information, Microscope LED Light Source Manufacturing

Base, Sales Area and Its Competitors

Table 124. Danaher Microscope LED Light Source Product Portfolios and Specifications

Table 125. Danaher Microscope LED Light Source Sales (K Units), Revenue (\$ Million),

Price (US\$/Unit) and Gross Margin (2019-2024)

Table 126. Danaher Main Business

Table 127. Danaher Latest Developments

Table 128. CoolLED Basic Information, Microscope LED Light Source Manufacturing

Base, Sales Area and Its Competitors

Table 129. CoolLED Microscope LED Light Source Product Portfolios and

Specifications

Table 130. CoolLED Microscope LED Light Source Sales (K Units), Revenue (\$ Million),

Price (US\$/Unit) and Gross Margin (2019-2024)

Table 131. CoolLED Main Business

Table 132. CoolLED Latest Developments

Table 133. Oxford Instruments Basic Information, Microscope LED Light Source

Manufacturing Base, Sales Area and Its Competitors

Table 134. Oxford Instruments Microscope LED Light Source Product Portfolios and Specifications

Table 135. Oxford Instruments Microscope LED Light Source Sales (K Units), Revenue (\$ Million), Price (US\$/Unit) and Gross Margin (2019-2024)

Table 136. Oxford Instruments Main Business

Table 137. Oxford Instruments Latest Developments

Table 138. Mightex Systems Basic Information, Microscope LED Light Source

Manufacturing Base, Sales Area and Its Competitors

Table 139. Mightex Systems Microscope LED Light Source Product Portfolios and



Specifications

Table 140. Mightex Systems Microscope LED Light Source Sales (K Units), Revenue (\$ Million), Price (US\$/Unit) and Gross Margin (2019-2024)

Table 141. Mightex Systems Main Business

Table 142. Mightex Systems Latest Developments

Table 143. Thorlabs Basic Information, Microscope LED Light Source Manufacturing

Base, Sales Area and Its Competitors

Table 144. Thorlabs Microscope LED Light Source Product Portfolios and Specifications

Table 145. Thorlabs Microscope LED Light Source Sales (K Units), Revenue (\$ Million),

Price (US\$/Unit) and Gross Margin (2019-2024)

Table 146. Thorlabs Main Business

Table 147. Thorlabs Latest Developments

Table 148. Scope Instrument Basic Information, Microscope LED Light Source

Manufacturing Base, Sales Area and Its Competitors

Table 149. Scope Instrument Microscope LED Light Source Product Portfolios and Specifications

Table 150. Scope Instrument Microscope LED Light Source Sales (K Units), Revenue (\$ Million), Price (US\$/Unit) and Gross Margin (2019-2024)

Table 151. Scope Instrument Main Business

Table 152. Scope Instrument Latest Developments

Table 153. Cairn Research Basic Information, Microscope LED Light Source

Manufacturing Base, Sales Area and Its Competitors

Table 154. Cairn Research Microscope LED Light Source Product Portfolios and Specifications

Table 155. Cairn Research Microscope LED Light Source Sales (K Units), Revenue (\$ Million), Price (US\$/Unit) and Gross Margin (2019-2024)

Table 156. Cairn Research Main Business

Table 157. Cairn Research Latest Developments

Table 158. Elliot Scientific Basic Information, Microscope LED Light Source

Manufacturing Base, Sales Area and Its Competitors

Table 159. Elliot Scientific Microscope LED Light Source Product Portfolios and Specifications

Table 160. Elliot Scientific Microscope LED Light Source Sales (K Units), Revenue (\$ Million), Price (US\$/Unit) and Gross Margin (2019-2024)

Table 161. Elliot Scientific Main Business

Table 162. Elliot Scientific Latest Developments

Table 163. Prizmatix Basic Information, Microscope LED Light Source Manufacturing

Base, Sales Area and Its Competitors

Table 164. Prizmatix Microscope LED Light Source Product Portfolios and



Specifications

Table 165. Prizmatix Microscope LED Light Source Sales (K Units), Revenue (\$

Million), Price (US\$/Unit) and Gross Margin (2019-2024)

Table 166. Prizmatix Main Business

Table 167. Prizmatix Latest Developments



List Of Figures

LIST OF FIGURES

- Figure 1. Picture of Microscope LED Light Source
- Figure 2. Microscope LED Light Source Report Years Considered
- Figure 3. Research Objectives
- Figure 4. Research Methodology
- Figure 5. Research Process and Data Source
- Figure 6. Global Microscope LED Light Source Sales Growth Rate 2019-2030 (K Units)
- Figure 7. Global Microscope LED Light Source Revenue Growth Rate 2019-2030 (\$ Millions)
- Figure 8. Microscope LED Light Source Sales by Region (2019, 2023 & 2030) & (\$ Millions)
- Figure 9. Product Picture of Portable LED Light Source
- Figure 10. Product Picture of Desktop LED Light Source
- Figure 11. Global Microscope LED Light Source Sales Market Share by Type in 2023
- Figure 12. Global Microscope LED Light Source Revenue Market Share by Type (2019-2024)
- Figure 13. Microscope LED Light Source Consumed in Industrial
- Figure 14. Global Microscope LED Light Source Market: Industrial (2019-2024) & (K Units)
- Figure 15. Microscope LED Light Source Consumed in Scientific Research
- Figure 16. Global Microscope LED Light Source Market: Scientific Research (2019-2024) & (K Units)
- Figure 17. Microscope LED Light Source Consumed in Others
- Figure 18. Global Microscope LED Light Source Market: Others (2019-2024) & (K Units)
- Figure 19. Global Microscope LED Light Source Sales Market Share by Application (2023)
- Figure 20. Global Microscope LED Light Source Revenue Market Share by Application in 2023
- Figure 21. Microscope LED Light Source Sales Market by Company in 2023 (K Units)
- Figure 22. Global Microscope LED Light Source Sales Market Share by Company in 2023
- Figure 23. Microscope LED Light Source Revenue Market by Company in 2023 (\$ Million)
- Figure 24. Global Microscope LED Light Source Revenue Market Share by Company in 2023
- Figure 25. Global Microscope LED Light Source Sales Market Share by Geographic



Region (2019-2024)

Figure 26. Global Microscope LED Light Source Revenue Market Share by Geographic Region in 2023

Figure 27. Americas Microscope LED Light Source Sales 2019-2024 (K Units)

Figure 28. Americas Microscope LED Light Source Revenue 2019-2024 (\$ Millions)

Figure 29. APAC Microscope LED Light Source Sales 2019-2024 (K Units)

Figure 30. APAC Microscope LED Light Source Revenue 2019-2024 (\$ Millions)

Figure 31. Europe Microscope LED Light Source Sales 2019-2024 (K Units)

Figure 32. Europe Microscope LED Light Source Revenue 2019-2024 (\$ Millions)

Figure 33. Middle East & Africa Microscope LED Light Source Sales 2019-2024 (K Units)

Figure 34. Middle East & Africa Microscope LED Light Source Revenue 2019-2024 (\$ Millions)

Figure 35. Americas Microscope LED Light Source Sales Market Share by Country in 2023

Figure 36. Americas Microscope LED Light Source Revenue Market Share by Country in 2023

Figure 37. Americas Microscope LED Light Source Sales Market Share by Type (2019-2024)

Figure 38. Americas Microscope LED Light Source Sales Market Share by Application (2019-2024)

Figure 39. United States Microscope LED Light Source Revenue Growth 2019-2024 (\$ Millions)

Figure 40. Canada Microscope LED Light Source Revenue Growth 2019-2024 (\$ Millions)

Figure 41. Mexico Microscope LED Light Source Revenue Growth 2019-2024 (\$ Millions)

Figure 42. Brazil Microscope LED Light Source Revenue Growth 2019-2024 (\$ Millions)

Figure 43. APAC Microscope LED Light Source Sales Market Share by Region in 2023

Figure 44. APAC Microscope LED Light Source Revenue Market Share by Regions in 2023

Figure 45. APAC Microscope LED Light Source Sales Market Share by Type (2019-2024)

Figure 46. APAC Microscope LED Light Source Sales Market Share by Application (2019-2024)

Figure 47. China Microscope LED Light Source Revenue Growth 2019-2024 (\$ Millions)

Figure 48. Japan Microscope LED Light Source Revenue Growth 2019-2024 (\$ Millions)

Figure 49. South Korea Microscope LED Light Source Revenue Growth 2019-2024 (\$ Millions)



- Figure 50. Southeast Asia Microscope LED Light Source Revenue Growth 2019-2024 (\$ Millions)
- Figure 51. India Microscope LED Light Source Revenue Growth 2019-2024 (\$ Millions)
- Figure 52. Australia Microscope LED Light Source Revenue Growth 2019-2024 (\$ Millions)
- Figure 53. China Taiwan Microscope LED Light Source Revenue Growth 2019-2024 (\$ Millions)
- Figure 54. Europe Microscope LED Light Source Sales Market Share by Country in 2023
- Figure 55. Europe Microscope LED Light Source Revenue Market Share by Country in 2023
- Figure 56. Europe Microscope LED Light Source Sales Market Share by Type (2019-2024)
- Figure 57. Europe Microscope LED Light Source Sales Market Share by Application (2019-2024)
- Figure 58. Germany Microscope LED Light Source Revenue Growth 2019-2024 (\$ Millions)
- Figure 59. France Microscope LED Light Source Revenue Growth 2019-2024 (\$ Millions)
- Figure 60. UK Microscope LED Light Source Revenue Growth 2019-2024 (\$ Millions)
- Figure 61. Italy Microscope LED Light Source Revenue Growth 2019-2024 (\$ Millions)
- Figure 62. Russia Microscope LED Light Source Revenue Growth 2019-2024 (\$ Millions)
- Figure 63. Middle East & Africa Microscope LED Light Source Sales Market Share by Country in 2023
- Figure 64. Middle East & Africa Microscope LED Light Source Revenue Market Share by Country in 2023
- Figure 65. Middle East & Africa Microscope LED Light Source Sales Market Share by Type (2019-2024)
- Figure 66. Middle East & Africa Microscope LED Light Source Sales Market Share by Application (2019-2024)
- Figure 67. Egypt Microscope LED Light Source Revenue Growth 2019-2024 (\$ Millions)
- Figure 68. South Africa Microscope LED Light Source Revenue Growth 2019-2024 (\$ Millions)
- Figure 69. Israel Microscope LED Light Source Revenue Growth 2019-2024 (\$ Millions)
- Figure 70. Turkey Microscope LED Light Source Revenue Growth 2019-2024 (\$ Millions)
- Figure 71. GCC Country Microscope LED Light Source Revenue Growth 2019-2024 (\$ Millions)



- Figure 72. Manufacturing Cost Structure Analysis of Microscope LED Light Source in 2023
- Figure 73. Manufacturing Process Analysis of Microscope LED Light Source
- Figure 74. Industry Chain Structure of Microscope LED Light Source
- Figure 75. Channels of Distribution
- Figure 76. Global Microscope LED Light Source Sales Market Forecast by Region (2025-2030)
- Figure 77. Global Microscope LED Light Source Revenue Market Share Forecast by Region (2025-2030)
- Figure 78. Global Microscope LED Light Source Sales Market Share Forecast by Type (2025-2030)
- Figure 79. Global Microscope LED Light Source Revenue Market Share Forecast by Type (2025-2030)
- Figure 80. Global Microscope LED Light Source Sales Market Share Forecast by Application (2025-2030)
- Figure 81. Global Microscope LED Light Source Revenue Market Share Forecast by Application (2025-2030)



I would like to order

Product name: Global Microscope LED Light Source Market Growth 2024-2030

Product link: https://marketpublishers.com/r/G307E1EAD357EN.html

Price: US\$ 3,660.00 (Single User License / Electronic Delivery)

If you want to order Corporate License or Hard Copy, please, contact our Customer

Service:

info@marketpublishers.com

Payment

First name: Last name:

To pay by Credit Card (Visa, MasterCard, American Express, PayPal), please, click button on product page https://marketpublishers.com/r/G307E1EAD357EN.html

To pay by Wire Transfer, please, fill in your contact details in the form below:

Email:	
Company:	
Address:	
City:	
Zip code:	
Country:	
Tel:	
Fax:	
Your message:	
	**All fields are required
	Custumer signature

To place an order via fax simply print this form, fill in the information below and fax the completed form to +44 20 7900 3970

& Conditions at https://marketpublishers.com/docs/terms.html

Please, note that by ordering from marketpublishers.com you are agreeing to our Terms