

# Global Microfiber Faux Leather Market Growth 2024-2030

https://marketpublishers.com/r/GE43102F8D5AEN.html

Date: June 2024

Pages: 119

Price: US\$ 3,660.00 (Single User License)

ID: GE43102F8D5AEN

## **Abstracts**

The report requires updating with new data and is sent in 48 hours after order is placed.

According to our LPI (LP Information) latest study, the global Microfiber Faux Leather market size was valued at US\$ million in 2023. With growing demand in downstream market, the Microfiber Faux Leather is forecast to a readjusted size of US\$ million by 2030 with a CAGR of % during review period.

The research report highlights the growth potential of the global Microfiber Faux Leather market. Microfiber Faux Leather are expected to show stable growth in the future market. However, product differentiation, reducing costs, and supply chain optimization remain crucial for the widespread adoption of Microfiber Faux Leather. Market players need to invest in research and development, forge strategic partnerships, and align their offerings with evolving consumer preferences to capitalize on the immense opportunities presented by the Microfiber Faux Leather market.

Microfiber Faux Leather

Key Features:

The report on Microfiber Faux Leather market reflects various aspects and provide valuable insights into the industry.

Market Size and Growth: The research report provide an overview of the current size and growth of the Microfiber Faux Leather market. It may include historical data, market segmentation by Type (e.g., Below 0.5mm, Over 0.5mm), and regional breakdowns.



Market Drivers and Challenges: The report can identify and analyse the factors driving the growth of the Microfiber Faux Leather market, such as government regulations, environmental concerns, technological advancements, and changing consumer preferences. It can also highlight the challenges faced by the industry, including infrastructure limitations, range anxiety, and high upfront costs.

Competitive Landscape: The research report provides analysis of the competitive landscape within the Microfiber Faux Leather market. It includes profiles of key players, their market share, strategies, and product offerings. The report can also highlight emerging players and their potential impact on the market.

Technological Developments: The research report can delve into the latest technological developments in the Microfiber Faux Leather industry. This include advancements in Microfiber Faux Leather technology, Microfiber Faux Leather new entrants, Microfiber Faux Leather new investment, and other innovations that are shaping the future of Microfiber Faux Leather.

Downstream Procumbent Preference: The report can shed light on customer procumbent behaviour and adoption trends in the Microfiber Faux Leather market. It includes factors influencing customer 'purchasing decisions, preferences for Microfiber Faux Leather product.

Government Policies and Incentives: The research report analyse the impact of government policies and incentives on the Microfiber Faux Leather market. This may include an assessment of regulatory frameworks, subsidies, tax incentives, and other measures aimed at promoting Microfiber Faux Leather market. The report also evaluates the effectiveness of these policies in driving market growth.

Environmental Impact and Sustainability: The research report assess the environmental impact and sustainability aspects of the Microfiber Faux Leather market.

Market Forecasts and Future Outlook: Based on the analysis conducted, the research report provide market forecasts and outlook for the Microfiber Faux Leather industry. This includes projections of market size, growth rates, regional trends, and predictions on technological advancements and policy developments.

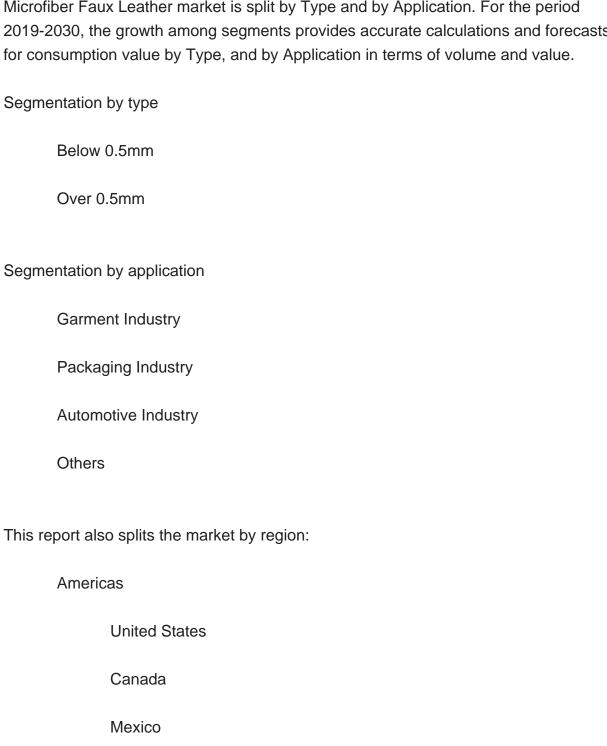
Recommendations and Opportunities: The report conclude with recommendations for industry stakeholders, policymakers, and investors. It highlights potential opportunities for market players to capitalize on emerging trends, overcome challenges, and



contribute to the growth and development of the Microfiber Faux Leather market.

Market Segmentation:

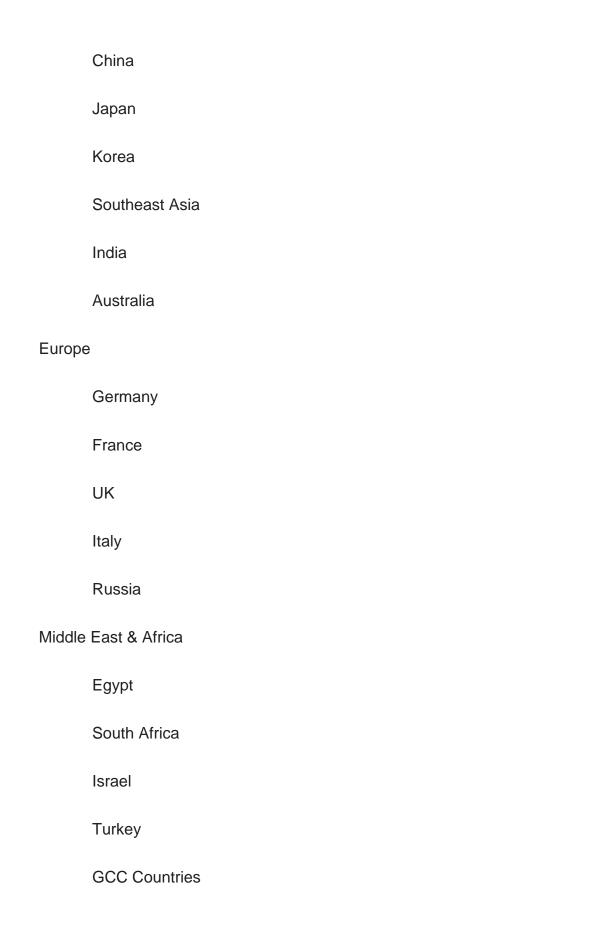
Microfiber Faux Leather market is split by Type and by Application. For the period 2019-2030, the growth among segments provides accurate calculations and forecasts



**APAC** 

Brazil

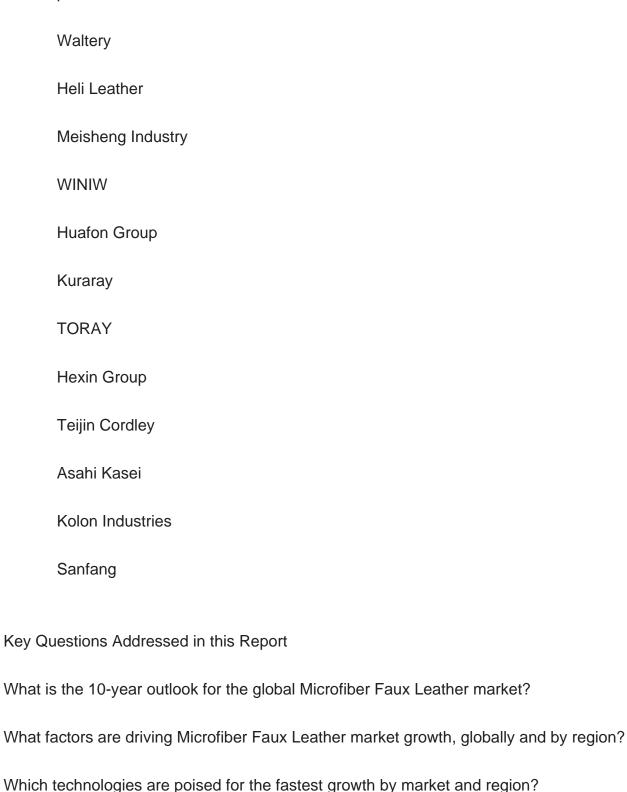




The below companies that are profiled have been selected based on inputs gathered



from primary experts and analyzing the company's coverage, product portfolio, its market penetration.



How does Microfiber Faux Leather break out type, application?

How do Microfiber Faux Leather market opportunities vary by end market size?

Global Microfiber Faux Leather Market Growth 2024-2030



### **Contents**

#### 1 SCOPE OF THE REPORT

- 1.1 Market Introduction
- 1.2 Years Considered
- 1.3 Research Objectives
- 1.4 Market Research Methodology
- 1.5 Research Process and Data Source
- 1.6 Economic Indicators
- 1.7 Currency Considered
- 1.8 Market Estimation Caveats

#### **2 EXECUTIVE SUMMARY**

- 2.1 World Market Overview
  - 2.1.1 Global Microfiber Faux Leather Annual Sales 2019-2030
- 2.1.2 World Current & Future Analysis for Microfiber Faux Leather by Geographic Region, 2019, 2023 & 2030
- 2.1.3 World Current & Future Analysis for Microfiber Faux Leather by Country/Region, 2019, 2023 & 2030
- 2.2 Microfiber Faux Leather Segment by Type
  - 2.2.1 Below 0.5mm
  - 2.2.2 Over 0.5mm
- 2.3 Microfiber Faux Leather Sales by Type
  - 2.3.1 Global Microfiber Faux Leather Sales Market Share by Type (2019-2024)
  - 2.3.2 Global Microfiber Faux Leather Revenue and Market Share by Type (2019-2024)
  - 2.3.3 Global Microfiber Faux Leather Sale Price by Type (2019-2024)
- 2.4 Microfiber Faux Leather Segment by Application
  - 2.4.1 Garment Industry
  - 2.4.2 Packaging Industry
  - 2.4.3 Automotive Industry
  - 2.4.4 Others
- 2.5 Microfiber Faux Leather Sales by Application
  - 2.5.1 Global Microfiber Faux Leather Sale Market Share by Application (2019-2024)
- 2.5.2 Global Microfiber Faux Leather Revenue and Market Share by Application (2019-2024)
  - 2.5.3 Global Microfiber Faux Leather Sale Price by Application (2019-2024)



#### 3 GLOBAL MICROFIBER FAUX LEATHER BY COMPANY

- 3.1 Global Microfiber Faux Leather Breakdown Data by Company
  - 3.1.1 Global Microfiber Faux Leather Annual Sales by Company (2019-2024)
  - 3.1.2 Global Microfiber Faux Leather Sales Market Share by Company (2019-2024)
- 3.2 Global Microfiber Faux Leather Annual Revenue by Company (2019-2024)
- 3.2.1 Global Microfiber Faux Leather Revenue by Company (2019-2024)
- 3.2.2 Global Microfiber Faux Leather Revenue Market Share by Company (2019-2024)
- 3.3 Global Microfiber Faux Leather Sale Price by Company
- 3.4 Key Manufacturers Microfiber Faux Leather Producing Area Distribution, Sales Area, Product Type
  - 3.4.1 Key Manufacturers Microfiber Faux Leather Product Location Distribution
  - 3.4.2 Players Microfiber Faux Leather Products Offered
- 3.5 Market Concentration Rate Analysis
  - 3.5.1 Competition Landscape Analysis
  - 3.5.2 Concentration Ratio (CR3, CR5 and CR10) & (2019-2024)
- 3.6 New Products and Potential Entrants
- 3.7 Mergers & Acquisitions, Expansion

# 4 WORLD HISTORIC REVIEW FOR MICROFIBER FAUX LEATHER BY GEOGRAPHIC REGION

- 4.1 World Historic Microfiber Faux Leather Market Size by Geographic Region (2019-2024)
  - 4.1.1 Global Microfiber Faux Leather Annual Sales by Geographic Region (2019-2024)
- 4.1.2 Global Microfiber Faux Leather Annual Revenue by Geographic Region (2019-2024)
- 4.2 World Historic Microfiber Faux Leather Market Size by Country/Region (2019-2024)
  - 4.2.1 Global Microfiber Faux Leather Annual Sales by Country/Region (2019-2024)
- 4.2.2 Global Microfiber Faux Leather Annual Revenue by Country/Region (2019-2024)
- 4.3 Americas Microfiber Faux Leather Sales Growth
- 4.4 APAC Microfiber Faux Leather Sales Growth
- 4.5 Europe Microfiber Faux Leather Sales Growth
- 4.6 Middle East & Africa Microfiber Faux Leather Sales Growth

#### **5 AMERICAS**

- 5.1 Americas Microfiber Faux Leather Sales by Country
  - 5.1.1 Americas Microfiber Faux Leather Sales by Country (2019-2024)



- 5.1.2 Americas Microfiber Faux Leather Revenue by Country (2019-2024)
- 5.2 Americas Microfiber Faux Leather Sales by Type
- 5.3 Americas Microfiber Faux Leather Sales by Application
- 5.4 United States
- 5.5 Canada
- 5.6 Mexico
- 5.7 Brazil

#### 6 APAC

- 6.1 APAC Microfiber Faux Leather Sales by Region
- 6.1.1 APAC Microfiber Faux Leather Sales by Region (2019-2024)
- 6.1.2 APAC Microfiber Faux Leather Revenue by Region (2019-2024)
- 6.2 APAC Microfiber Faux Leather Sales by Type
- 6.3 APAC Microfiber Faux Leather Sales by Application
- 6.4 China
- 6.5 Japan
- 6.6 South Korea
- 6.7 Southeast Asia
- 6.8 India
- 6.9 Australia
- 6.10 China Taiwan

#### **7 EUROPE**

- 7.1 Europe Microfiber Faux Leather by Country
  - 7.1.1 Europe Microfiber Faux Leather Sales by Country (2019-2024)
  - 7.1.2 Europe Microfiber Faux Leather Revenue by Country (2019-2024)
- 7.2 Europe Microfiber Faux Leather Sales by Type
- 7.3 Europe Microfiber Faux Leather Sales by Application
- 7.4 Germany
- 7.5 France
- 7.6 UK
- 7.7 Italy
- 7.8 Russia

#### **8 MIDDLE EAST & AFRICA**

8.1 Middle East & Africa Microfiber Faux Leather by Country



- 8.1.1 Middle East & Africa Microfiber Faux Leather Sales by Country (2019-2024)
- 8.1.2 Middle East & Africa Microfiber Faux Leather Revenue by Country (2019-2024)
- 8.2 Middle East & Africa Microfiber Faux Leather Sales by Type
- 8.3 Middle East & Africa Microfiber Faux Leather Sales by Application
- 8.4 Egypt
- 8.5 South Africa
- 8.6 Israel
- 8.7 Turkey
- 8.8 GCC Countries

#### 9 MARKET DRIVERS, CHALLENGES AND TRENDS

- 9.1 Market Drivers & Growth Opportunities
- 9.2 Market Challenges & Risks
- 9.3 Industry Trends

#### 10 MANUFACTURING COST STRUCTURE ANALYSIS

- 10.1 Raw Material and Suppliers
- 10.2 Manufacturing Cost Structure Analysis of Microfiber Faux Leather
- 10.3 Manufacturing Process Analysis of Microfiber Faux Leather
- 10.4 Industry Chain Structure of Microfiber Faux Leather

#### 11 MARKETING, DISTRIBUTORS AND CUSTOMER

- 11.1 Sales Channel
  - 11.1.1 Direct Channels
  - 11.1.2 Indirect Channels
- 11.2 Microfiber Faux Leather Distributors
- 11.3 Microfiber Faux Leather Customer

# 12 WORLD FORECAST REVIEW FOR MICROFIBER FAUX LEATHER BY GEOGRAPHIC REGION

- 12.1 Global Microfiber Faux Leather Market Size Forecast by Region
  - 12.1.1 Global Microfiber Faux Leather Forecast by Region (2025-2030)
- 12.1.2 Global Microfiber Faux Leather Annual Revenue Forecast by Region (2025-2030)
- 12.2 Americas Forecast by Country



- 12.3 APAC Forecast by Region
- 12.4 Europe Forecast by Country
- 12.5 Middle East & Africa Forecast by Country
- 12.6 Global Microfiber Faux Leather Forecast by Type
- 12.7 Global Microfiber Faux Leather Forecast by Application

#### 13 KEY PLAYERS ANALYSIS

- 13.1 Waltery
  - 13.1.1 Waltery Company Information
  - 13.1.2 Waltery Microfiber Faux Leather Product Portfolios and Specifications
- 13.1.3 Waltery Microfiber Faux Leather Sales, Revenue, Price and Gross Margin (2019-2024)
  - 13.1.4 Waltery Main Business Overview
  - 13.1.5 Waltery Latest Developments
- 13.2 Heli Leather
  - 13.2.1 Heli Leather Company Information
  - 13.2.2 Heli Leather Microfiber Faux Leather Product Portfolios and Specifications
- 13.2.3 Heli Leather Microfiber Faux Leather Sales, Revenue, Price and Gross Margin (2019-2024)
  - 13.2.4 Heli Leather Main Business Overview
  - 13.2.5 Heli Leather Latest Developments
- 13.3 Meisheng Industry
  - 13.3.1 Meisheng Industry Company Information
- 13.3.2 Meisheng Industry Microfiber Faux Leather Product Portfolios and Specifications
- 13.3.3 Meisheng Industry Microfiber Faux Leather Sales, Revenue, Price and Gross Margin (2019-2024)
  - 13.3.4 Meisheng Industry Main Business Overview
  - 13.3.5 Meisheng Industry Latest Developments
- **13.4 WINIW** 
  - 13.4.1 WINIW Company Information
  - 13.4.2 WINIW Microfiber Faux Leather Product Portfolios and Specifications
- 13.4.3 WINIW Microfiber Faux Leather Sales, Revenue, Price and Gross Margin (2019-2024)
  - 13.4.4 WINIW Main Business Overview
  - 13.4.5 WINIW Latest Developments
- 13.5 Huafon Group
- 13.5.1 Huafon Group Company Information



- 13.5.2 Huafon Group Microfiber Faux Leather Product Portfolios and Specifications
- 13.5.3 Huafon Group Microfiber Faux Leather Sales, Revenue, Price and Gross Margin (2019-2024)
  - 13.5.4 Huafon Group Main Business Overview
  - 13.5.5 Huafon Group Latest Developments
- 13.6 Kuraray
  - 13.6.1 Kuraray Company Information
  - 13.6.2 Kuraray Microfiber Faux Leather Product Portfolios and Specifications
- 13.6.3 Kuraray Microfiber Faux Leather Sales, Revenue, Price and Gross Margin (2019-2024)
  - 13.6.4 Kuraray Main Business Overview
  - 13.6.5 Kuraray Latest Developments
- **13.7 TORAY** 
  - 13.7.1 TORAY Company Information
  - 13.7.2 TORAY Microfiber Faux Leather Product Portfolios and Specifications
- 13.7.3 TORAY Microfiber Faux Leather Sales, Revenue, Price and Gross Margin (2019-2024)
  - 13.7.4 TORAY Main Business Overview
  - 13.7.5 TORAY Latest Developments
- 13.8 Hexin Group
  - 13.8.1 Hexin Group Company Information
  - 13.8.2 Hexin Group Microfiber Faux Leather Product Portfolios and Specifications
- 13.8.3 Hexin Group Microfiber Faux Leather Sales, Revenue, Price and Gross Margin (2019-2024)
  - 13.8.4 Hexin Group Main Business Overview
  - 13.8.5 Hexin Group Latest Developments
- 13.9 Teijin Cordley
  - 13.9.1 Teijin Cordley Company Information
  - 13.9.2 Teijin Cordley Microfiber Faux Leather Product Portfolios and Specifications
- 13.9.3 Teijin Cordley Microfiber Faux Leather Sales, Revenue, Price and Gross Margin (2019-2024)
  - 13.9.4 Teijin Cordley Main Business Overview
  - 13.9.5 Teijin Cordley Latest Developments
- 13.10 Asahi Kasei
- 13.10.1 Asahi Kasei Company Information
- 13.10.2 Asahi Kasei Microfiber Faux Leather Product Portfolios and Specifications
- 13.10.3 Asahi Kasei Microfiber Faux Leather Sales, Revenue, Price and Gross Margin (2019-2024)
  - 13.10.4 Asahi Kasei Main Business Overview



- 13.10.5 Asahi Kasei Latest Developments
- 13.11 Kolon Industries
  - 13.11.1 Kolon Industries Company Information
  - 13.11.2 Kolon Industries Microfiber Faux Leather Product Portfolios and Specifications
- 13.11.3 Kolon Industries Microfiber Faux Leather Sales, Revenue, Price and Gross Margin (2019-2024)
  - 13.11.4 Kolon Industries Main Business Overview
  - 13.11.5 Kolon Industries Latest Developments
- 13.12 Sanfang
  - 13.12.1 Sanfang Company Information
  - 13.12.2 Sanfang Microfiber Faux Leather Product Portfolios and Specifications
- 13.12.3 Sanfang Microfiber Faux Leather Sales, Revenue, Price and Gross Margin (2019-2024)
  - 13.12.4 Sanfang Main Business Overview
  - 13.12.5 Sanfang Latest Developments

#### 14 RESEARCH FINDINGS AND CONCLUSION



### **List Of Tables**

#### LIST OF TABLES

- Table 1. Microfiber Faux Leather Annual Sales CAGR by Geographic Region (2019, 2023 & 2030) & (\$ millions)
- Table 2. Microfiber Faux Leather Annual Sales CAGR by Country/Region (2019, 2023 & 2030) & (\$ millions)
- Table 3. Major Players of Below 0.5mm
- Table 4. Major Players of Over 0.5mm
- Table 5. Global Microfiber Faux Leather Sales by Type (2019-2024) & (K MT)
- Table 6. Global Microfiber Faux Leather Sales Market Share by Type (2019-2024)
- Table 7. Global Microfiber Faux Leather Revenue by Type (2019-2024) & (\$ million)
- Table 8. Global Microfiber Faux Leather Revenue Market Share by Type (2019-2024)
- Table 9. Global Microfiber Faux Leather Sale Price by Type (2019-2024) & (USD/MT)
- Table 10. Global Microfiber Faux Leather Sales by Application (2019-2024) & (K MT)
- Table 11. Global Microfiber Faux Leather Sales Market Share by Application (2019-2024)
- Table 12. Global Microfiber Faux Leather Revenue by Application (2019-2024)
- Table 13. Global Microfiber Faux Leather Revenue Market Share by Application (2019-2024)
- Table 14. Global Microfiber Faux Leather Sale Price by Application (2019-2024) & (USD/MT)
- Table 15. Global Microfiber Faux Leather Sales by Company (2019-2024) & (K MT)
- Table 16. Global Microfiber Faux Leather Sales Market Share by Company (2019-2024)
- Table 17. Global Microfiber Faux Leather Revenue by Company (2019-2024) (\$ Millions)
- Table 18. Global Microfiber Faux Leather Revenue Market Share by Company (2019-2024)
- Table 19. Global Microfiber Faux Leather Sale Price by Company (2019-2024) & (USD/MT)
- Table 20. Key Manufacturers Microfiber Faux Leather Producing Area Distribution and Sales Area
- Table 21. Players Microfiber Faux Leather Products Offered
- Table 22. Microfiber Faux Leather Concentration Ratio (CR3, CR5 and CR10) & (2019-2024)
- Table 23. New Products and Potential Entrants
- Table 24. Mergers & Acquisitions, Expansion
- Table 25. Global Microfiber Faux Leather Sales by Geographic Region (2019-2024) &



(K MT)

- Table 26. Global Microfiber Faux Leather Sales Market Share Geographic Region (2019-2024)
- Table 27. Global Microfiber Faux Leather Revenue by Geographic Region (2019-2024) & (\$ millions)
- Table 28. Global Microfiber Faux Leather Revenue Market Share by Geographic Region (2019-2024)
- Table 29. Global Microfiber Faux Leather Sales by Country/Region (2019-2024) & (K MT)
- Table 30. Global Microfiber Faux Leather Sales Market Share by Country/Region (2019-2024)
- Table 31. Global Microfiber Faux Leather Revenue by Country/Region (2019-2024) & (\$ millions)
- Table 32. Global Microfiber Faux Leather Revenue Market Share by Country/Region (2019-2024)
- Table 33. Americas Microfiber Faux Leather Sales by Country (2019-2024) & (K MT)
- Table 34. Americas Microfiber Faux Leather Sales Market Share by Country (2019-2024)
- Table 35. Americas Microfiber Faux Leather Revenue by Country (2019-2024) & (\$ Millions)
- Table 36. Americas Microfiber Faux Leather Revenue Market Share by Country (2019-2024)
- Table 37. Americas Microfiber Faux Leather Sales by Type (2019-2024) & (K MT)
- Table 38. Americas Microfiber Faux Leather Sales by Application (2019-2024) & (K MT)
- Table 39. APAC Microfiber Faux Leather Sales by Region (2019-2024) & (K MT)
- Table 40. APAC Microfiber Faux Leather Sales Market Share by Region (2019-2024)
- Table 41. APAC Microfiber Faux Leather Revenue by Region (2019-2024) & (\$ Millions)
- Table 42. APAC Microfiber Faux Leather Revenue Market Share by Region (2019-2024)
- Table 43. APAC Microfiber Faux Leather Sales by Type (2019-2024) & (K MT)
- Table 44. APAC Microfiber Faux Leather Sales by Application (2019-2024) & (K MT)
- Table 45. Europe Microfiber Faux Leather Sales by Country (2019-2024) & (K MT)
- Table 46. Europe Microfiber Faux Leather Sales Market Share by Country (2019-2024)
- Table 47. Europe Microfiber Faux Leather Revenue by Country (2019-2024) & (\$ Millions)
- Table 48. Europe Microfiber Faux Leather Revenue Market Share by Country (2019-2024)
- Table 49. Europe Microfiber Faux Leather Sales by Type (2019-2024) & (K MT)
- Table 50. Europe Microfiber Faux Leather Sales by Application (2019-2024) & (K MT)



Table 51. Middle East & Africa Microfiber Faux Leather Sales by Country (2019-2024) & (K MT)

Table 52. Middle East & Africa Microfiber Faux Leather Sales Market Share by Country (2019-2024)

Table 53. Middle East & Africa Microfiber Faux Leather Revenue by Country (2019-2024) & (\$ Millions)

Table 54. Middle East & Africa Microfiber Faux Leather Revenue Market Share by Country (2019-2024)

Table 55. Middle East & Africa Microfiber Faux Leather Sales by Type (2019-2024) & (K MT)

Table 56. Middle East & Africa Microfiber Faux Leather Sales by Application (2019-2024) & (K MT)

Table 57. Key Market Drivers & Growth Opportunities of Microfiber Faux Leather

Table 58. Key Market Challenges & Risks of Microfiber Faux Leather

Table 59. Key Industry Trends of Microfiber Faux Leather

Table 60. Microfiber Faux Leather Raw Material

Table 61. Key Suppliers of Raw Materials

Table 62. Microfiber Faux Leather Distributors List

Table 63. Microfiber Faux Leather Customer List

Table 64. Global Microfiber Faux Leather Sales Forecast by Region (2025-2030) & (K MT)

Table 65. Global Microfiber Faux Leather Revenue Forecast by Region (2025-2030) & (\$ millions)

Table 66. Americas Microfiber Faux Leather Sales Forecast by Country (2025-2030) & (K MT)

Table 67. Americas Microfiber Faux Leather Revenue Forecast by Country (2025-2030) & (\$ millions)

Table 68. APAC Microfiber Faux Leather Sales Forecast by Region (2025-2030) & (K MT)

Table 69. APAC Microfiber Faux Leather Revenue Forecast by Region (2025-2030) & (\$ millions)

Table 70. Europe Microfiber Faux Leather Sales Forecast by Country (2025-2030) & (K MT)

Table 71. Europe Microfiber Faux Leather Revenue Forecast by Country (2025-2030) & (\$ millions)

Table 72. Middle East & Africa Microfiber Faux Leather Sales Forecast by Country (2025-2030) & (K MT)

Table 73. Middle East & Africa Microfiber Faux Leather Revenue Forecast by Country (2025-2030) & (\$ millions)



Table 74. Global Microfiber Faux Leather Sales Forecast by Type (2025-2030) & (K MT)

Table 75. Global Microfiber Faux Leather Revenue Forecast by Type (2025-2030) & (\$ Millions)

Table 76. Global Microfiber Faux Leather Sales Forecast by Application (2025-2030) & (K MT)

Table 77. Global Microfiber Faux Leather Revenue Forecast by Application (2025-2030) & (\$ Millions)

Table 78. Waltery Basic Information, Microfiber Faux Leather Manufacturing Base, Sales Area and Its Competitors

Table 79. Waltery Microfiber Faux Leather Product Portfolios and Specifications

Table 80. Waltery Microfiber Faux Leather Sales (K MT), Revenue (\$ Million), Price (USD/MT) and Gross Margin (2019-2024)

Table 81. Waltery Main Business

Table 82. Waltery Latest Developments

Table 83. Heli Leather Basic Information, Microfiber Faux Leather Manufacturing Base,

Sales Area and Its Competitors

Table 84. Heli Leather Microfiber Faux Leather Product Portfolios and Specifications

Table 85. Heli Leather Microfiber Faux Leather Sales (K MT), Revenue (\$ Million), Price (USD/MT) and Gross Margin (2019-2024)

Table 86. Heli Leather Main Business

Table 87. Heli Leather Latest Developments

Table 88. Meisheng Industry Basic Information, Microfiber Faux Leather Manufacturing Base, Sales Area and Its Competitors

Table 89. Meisheng Industry Microfiber Faux Leather Product Portfolios and Specifications

Table 90. Meisheng Industry Microfiber Faux Leather Sales (K MT), Revenue (\$

Million), Price (USD/MT) and Gross Margin (2019-2024)

Table 91. Meisheng Industry Main Business

Table 92. Meisheng Industry Latest Developments

Table 93. WINIW Basic Information, Microfiber Faux Leather Manufacturing Base, Sales Area and Its Competitors

Table 94. WINIW Microfiber Faux Leather Product Portfolios and Specifications

Table 95. WINIW Microfiber Faux Leather Sales (K MT), Revenue (\$ Million), Price (USD/MT) and Gross Margin (2019-2024)

Table 96. WINIW Main Business

Table 97. WINIW Latest Developments

Table 98. Huafon Group Basic Information, Microfiber Faux Leather Manufacturing

Base, Sales Area and Its Competitors

Table 99. Huafon Group Microfiber Faux Leather Product Portfolios and Specifications



Table 100. Huafon Group Microfiber Faux Leather Sales (K MT), Revenue (\$ Million),

Price (USD/MT) and Gross Margin (2019-2024)

Table 101. Huafon Group Main Business

Table 102. Huafon Group Latest Developments

Table 103. Kuraray Basic Information, Microfiber Faux Leather Manufacturing Base,

Sales Area and Its Competitors

Table 104. Kuraray Microfiber Faux Leather Product Portfolios and Specifications

Table 105. Kuraray Microfiber Faux Leather Sales (K MT), Revenue (\$ Million), Price

(USD/MT) and Gross Margin (2019-2024)

Table 106. Kuraray Main Business

Table 107. Kuraray Latest Developments

Table 108. TORAY Basic Information, Microfiber Faux Leather Manufacturing Base,

Sales Area and Its Competitors

Table 109. TORAY Microfiber Faux Leather Product Portfolios and Specifications

Table 110. TORAY Microfiber Faux Leather Sales (K MT), Revenue (\$ Million), Price

(USD/MT) and Gross Margin (2019-2024)

Table 111. TORAY Main Business

Table 112. TORAY Latest Developments

Table 113. Hexin Group Basic Information, Microfiber Faux Leather Manufacturing

Base, Sales Area and Its Competitors

Table 114. Hexin Group Microfiber Faux Leather Product Portfolios and Specifications

Table 115. Hexin Group Microfiber Faux Leather Sales (K MT), Revenue (\$ Million),

Price (USD/MT) and Gross Margin (2019-2024)

Table 116. Hexin Group Main Business

Table 117. Hexin Group Latest Developments

Table 118. Teijin Cordley Basic Information, Microfiber Faux Leather Manufacturing

Base, Sales Area and Its Competitors

Table 119. Teijin Cordley Microfiber Faux Leather Product Portfolios and Specifications

Table 120. Teijin Cordley Microfiber Faux Leather Sales (K MT), Revenue (\$ Million),

Price (USD/MT) and Gross Margin (2019-2024)

Table 121. Teijin Cordley Main Business

Table 122. Teijin Cordley Latest Developments

Table 123. Asahi Kasei Basic Information, Microfiber Faux Leather Manufacturing Base,

Sales Area and Its Competitors

Table 124. Asahi Kasei Microfiber Faux Leather Product Portfolios and Specifications

Table 125. Asahi Kasei Microfiber Faux Leather Sales (K MT), Revenue (\$ Million),

Price (USD/MT) and Gross Margin (2019-2024)

Table 126. Asahi Kasei Main Business

Table 127. Asahi Kasei Latest Developments



Table 128. Kolon Industries Basic Information, Microfiber Faux Leather Manufacturing Base, Sales Area and Its Competitors

Table 129. Kolon Industries Microfiber Faux Leather Product Portfolios and Specifications

Table 130. Kolon Industries Microfiber Faux Leather Sales (K MT), Revenue (\$ Million), Price (USD/MT) and Gross Margin (2019-2024)

Table 131. Kolon Industries Main Business

Table 132. Kolon Industries Latest Developments

Table 133. Sanfang Basic Information, Microfiber Faux Leather Manufacturing Base, Sales Area and Its Competitors

Table 134. Sanfang Microfiber Faux Leather Product Portfolios and Specifications

Table 135. Sanfang Microfiber Faux Leather Sales (K MT), Revenue (\$ Million), Price (USD/MT) and Gross Margin (2019-2024)

Table 136. Sanfang Main Business

Table 137. Sanfang Latest Developments



# **List Of Figures**

#### LIST OF FIGURES

- Figure 1. Picture of Microfiber Faux Leather
- Figure 2. Microfiber Faux Leather Report Years Considered
- Figure 3. Research Objectives
- Figure 4. Research Methodology
- Figure 5. Research Process and Data Source
- Figure 6. Global Microfiber Faux Leather Sales Growth Rate 2019-2030 (K MT)
- Figure 7. Global Microfiber Faux Leather Revenue Growth Rate 2019-2030 (\$ Millions)
- Figure 8. Microfiber Faux Leather Sales by Region (2019, 2023 & 2030) & (\$ Millions)
- Figure 9. Product Picture of Below 0.5mm
- Figure 10. Product Picture of Over 0.5mm
- Figure 11. Global Microfiber Faux Leather Sales Market Share by Type in 2023
- Figure 12. Global Microfiber Faux Leather Revenue Market Share by Type (2019-2024)
- Figure 13. Microfiber Faux Leather Consumed in Garment Industry
- Figure 14. Global Microfiber Faux Leather Market: Garment Industry (2019-2024) & (K MT)
- Figure 15. Microfiber Faux Leather Consumed in Packaging Industry
- Figure 16. Global Microfiber Faux Leather Market: Packaging Industry (2019-2024) & (K MT)
- Figure 17. Microfiber Faux Leather Consumed in Automotive Industry
- Figure 18. Global Microfiber Faux Leather Market: Automotive Industry (2019-2024) & (K MT)
- Figure 19. Microfiber Faux Leather Consumed in Others
- Figure 20. Global Microfiber Faux Leather Market: Others (2019-2024) & (K MT)
- Figure 21. Global Microfiber Faux Leather Sales Market Share by Application (2023)
- Figure 22. Global Microfiber Faux Leather Revenue Market Share by Application in 2023
- Figure 23. Microfiber Faux Leather Sales Market by Company in 2023 (K MT)
- Figure 24. Global Microfiber Faux Leather Sales Market Share by Company in 2023
- Figure 25. Microfiber Faux Leather Revenue Market by Company in 2023 (\$ Million)
- Figure 26. Global Microfiber Faux Leather Revenue Market Share by Company in 2023
- Figure 27. Global Microfiber Faux Leather Sales Market Share by Geographic Region (2019-2024)
- Figure 28. Global Microfiber Faux Leather Revenue Market Share by Geographic Region in 2023
- Figure 29. Americas Microfiber Faux Leather Sales 2019-2024 (K MT)



- Figure 30. Americas Microfiber Faux Leather Revenue 2019-2024 (\$ Millions)
- Figure 31. APAC Microfiber Faux Leather Sales 2019-2024 (K MT)
- Figure 32. APAC Microfiber Faux Leather Revenue 2019-2024 (\$ Millions)
- Figure 33. Europe Microfiber Faux Leather Sales 2019-2024 (K MT)
- Figure 34. Europe Microfiber Faux Leather Revenue 2019-2024 (\$ Millions)
- Figure 35. Middle East & Africa Microfiber Faux Leather Sales 2019-2024 (K MT)
- Figure 36. Middle East & Africa Microfiber Faux Leather Revenue 2019-2024 (\$ Millions)
- Figure 37. Americas Microfiber Faux Leather Sales Market Share by Country in 2023
- Figure 38. Americas Microfiber Faux Leather Revenue Market Share by Country in 2023
- Figure 39. Americas Microfiber Faux Leather Sales Market Share by Type (2019-2024)
- Figure 40. Americas Microfiber Faux Leather Sales Market Share by Application (2019-2024)
- Figure 41. United States Microfiber Faux Leather Revenue Growth 2019-2024 (\$ Millions)
- Figure 42. Canada Microfiber Faux Leather Revenue Growth 2019-2024 (\$ Millions)
- Figure 43. Mexico Microfiber Faux Leather Revenue Growth 2019-2024 (\$ Millions)
- Figure 44. Brazil Microfiber Faux Leather Revenue Growth 2019-2024 (\$ Millions)
- Figure 45. APAC Microfiber Faux Leather Sales Market Share by Region in 2023
- Figure 46. APAC Microfiber Faux Leather Revenue Market Share by Regions in 2023
- Figure 47. APAC Microfiber Faux Leather Sales Market Share by Type (2019-2024)
- Figure 48. APAC Microfiber Faux Leather Sales Market Share by Application (2019-2024)
- Figure 49. China Microfiber Faux Leather Revenue Growth 2019-2024 (\$ Millions)
- Figure 50. Japan Microfiber Faux Leather Revenue Growth 2019-2024 (\$ Millions)
- Figure 51. South Korea Microfiber Faux Leather Revenue Growth 2019-2024 (\$ Millions)
- Figure 52. Southeast Asia Microfiber Faux Leather Revenue Growth 2019-2024 (\$ Millions)
- Figure 53. India Microfiber Faux Leather Revenue Growth 2019-2024 (\$ Millions)
- Figure 54. Australia Microfiber Faux Leather Revenue Growth 2019-2024 (\$ Millions)
- Figure 55. China Taiwan Microfiber Faux Leather Revenue Growth 2019-2024 (\$ Millions)
- Figure 56. Europe Microfiber Faux Leather Sales Market Share by Country in 2023
- Figure 57. Europe Microfiber Faux Leather Revenue Market Share by Country in 2023
- Figure 58. Europe Microfiber Faux Leather Sales Market Share by Type (2019-2024)
- Figure 59. Europe Microfiber Faux Leather Sales Market Share by Application (2019-2024)



- Figure 60. Germany Microfiber Faux Leather Revenue Growth 2019-2024 (\$ Millions)
- Figure 61. France Microfiber Faux Leather Revenue Growth 2019-2024 (\$ Millions)
- Figure 62. UK Microfiber Faux Leather Revenue Growth 2019-2024 (\$ Millions)
- Figure 63. Italy Microfiber Faux Leather Revenue Growth 2019-2024 (\$ Millions)
- Figure 64. Russia Microfiber Faux Leather Revenue Growth 2019-2024 (\$ Millions)
- Figure 65. Middle East & Africa Microfiber Faux Leather Sales Market Share by Country in 2023
- Figure 66. Middle East & Africa Microfiber Faux Leather Revenue Market Share by Country in 2023
- Figure 67. Middle East & Africa Microfiber Faux Leather Sales Market Share by Type (2019-2024)
- Figure 68. Middle East & Africa Microfiber Faux Leather Sales Market Share by Application (2019-2024)
- Figure 69. Egypt Microfiber Faux Leather Revenue Growth 2019-2024 (\$ Millions)
- Figure 70. South Africa Microfiber Faux Leather Revenue Growth 2019-2024 (\$ Millions)
- Figure 71. Israel Microfiber Faux Leather Revenue Growth 2019-2024 (\$ Millions)
- Figure 72. Turkey Microfiber Faux Leather Revenue Growth 2019-2024 (\$ Millions)
- Figure 73. GCC Country Microfiber Faux Leather Revenue Growth 2019-2024 (\$ Millions)
- Figure 74. Manufacturing Cost Structure Analysis of Microfiber Faux Leather in 2023
- Figure 75. Manufacturing Process Analysis of Microfiber Faux Leather
- Figure 76. Industry Chain Structure of Microfiber Faux Leather
- Figure 77. Channels of Distribution
- Figure 78. Global Microfiber Faux Leather Sales Market Forecast by Region (2025-2030)
- Figure 79. Global Microfiber Faux Leather Revenue Market Share Forecast by Region (2025-2030)
- Figure 80. Global Microfiber Faux Leather Sales Market Share Forecast by Type (2025-2030)
- Figure 81. Global Microfiber Faux Leather Revenue Market Share Forecast by Type (2025-2030)
- Figure 82. Global Microfiber Faux Leather Sales Market Share Forecast by Application (2025-2030)
- Figure 83. Global Microfiber Faux Leather Revenue Market Share Forecast by Application (2025-2030)



#### I would like to order

Product name: Global Microfiber Faux Leather Market Growth 2024-2030

Product link: https://marketpublishers.com/r/GE43102F8D5AEN.html

Price: US\$ 3,660.00 (Single User License / Electronic Delivery)

If you want to order Corporate License or Hard Copy, please, contact our Customer

Service:

info@marketpublishers.com

# **Payment**

To pay by Credit Card (Visa, MasterCard, American Express, PayPal), please, click button on product page <a href="https://marketpublishers.com/r/GE43102F8D5AEN.html">https://marketpublishers.com/r/GE43102F8D5AEN.html</a>

To pay by Wire Transfer, please, fill in your contact details in the form below:

First name:	
Last name:	
Email:	
Company:	
Address:	
City:	
Zip code:	
Country:	
Tel:	
Fax:	
Your message:	
	**All fields are required
	Custumer signature

Please, note that by ordering from marketpublishers.com you are agreeing to our Terms & Conditions at <a href="https://marketpublishers.com/docs/terms.html">https://marketpublishers.com/docs/terms.html</a>

To place an order via fax simply print this form, fill in the information below and fax the completed form to +44 20 7900 3970