

Global Micro-Perforated House Wraps Market Growth 2024-2030

https://marketpublishers.com/r/G068E6E7F373EN.html

Date: June 2024

Pages: 112

Price: US\$ 3,660.00 (Single User License)

ID: G068E6E7F373EN

Abstracts

The report requires updating with new data and is sent in 48 hours after order is placed.

According to our LPI (LP Information) latest study, the global Micro-Perforated House Wraps market size was valued at US\$ million in 2023. With growing demand in downstream market, the Micro-Perforated House Wraps is forecast to a readjusted size of US\$ million by 2030 with a CAGR of % during review period.

The research report highlights the growth potential of the global Micro-Perforated House Wraps market. Micro-Perforated House Wraps are expected to show stable growth in the future market. However, product differentiation, reducing costs, and supply chain optimization remain crucial for the widespread adoption of Micro-Perforated House Wraps. Market players need to invest in research and development, forge strategic partnerships, and align their offerings with evolving consumer preferences to capitalize on the immense opportunities presented by the Micro-Perforated House Wraps market.

Key Features:

The report on Micro-Perforated House Wraps market reflects various aspects and provide valuable insights into the industry.

Market Size and Growth: The research report provide an overview of the current size and growth of the Micro-Perforated House Wraps market. It may include historical data, market segmentation by Type (e.g., External Wall, Internal Wall), and regional breakdowns.

Market Drivers and Challenges: The report can identify and analyse the factors driving



the growth of the Micro-Perforated House Wraps market, such as government regulations, environmental concerns, technological advancements, and changing consumer preferences. It can also highlight the challenges faced by the industry, including infrastructure limitations, range anxiety, and high upfront costs.

Competitive Landscape: The research report provides analysis of the competitive landscape within the Micro-Perforated House Wraps market. It includes profiles of key players, their market share, strategies, and product offerings. The report can also highlight emerging players and their potential impact on the market.

Technological Developments: The research report can delve into the latest technological developments in the Micro-Perforated House Wraps industry. This include advancements in Micro-Perforated House Wraps technology, Micro-Perforated House Wraps new entrants, Micro-Perforated House Wraps new investment, and other innovations that are shaping the future of Micro-Perforated House Wraps.

Downstream Procumbent Preference: The report can shed light on customer procumbent behaviour and adoption trends in the Micro-Perforated House Wraps market. It includes factors influencing customer ' purchasing decisions, preferences for Micro-Perforated House Wraps product.

Government Policies and Incentives: The research report analyse the impact of government policies and incentives on the Micro-Perforated House Wraps market. This may include an assessment of regulatory frameworks, subsidies, tax incentives, and other measures aimed at promoting Micro-Perforated House Wraps market. The report also evaluates the effectiveness of these policies in driving market growth.

Environmental Impact and Sustainability: The research report assess the environmental impact and sustainability aspects of the Micro-Perforated House Wraps market.

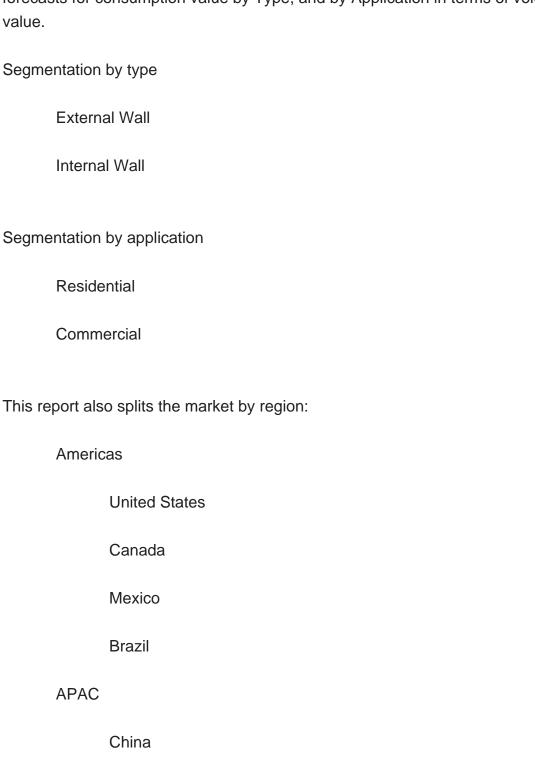
Market Forecasts and Future Outlook: Based on the analysis conducted, the research report provide market forecasts and outlook for the Micro-Perforated House Wraps industry. This includes projections of market size, growth rates, regional trends, and predictions on technological advancements and policy developments.

Recommendations and Opportunities: The report conclude with recommendations for industry stakeholders, policymakers, and investors. It highlights potential opportunities for market players to capitalize on emerging trends, overcome challenges, and contribute to the growth and development of the Micro-Perforated House Wraps market.



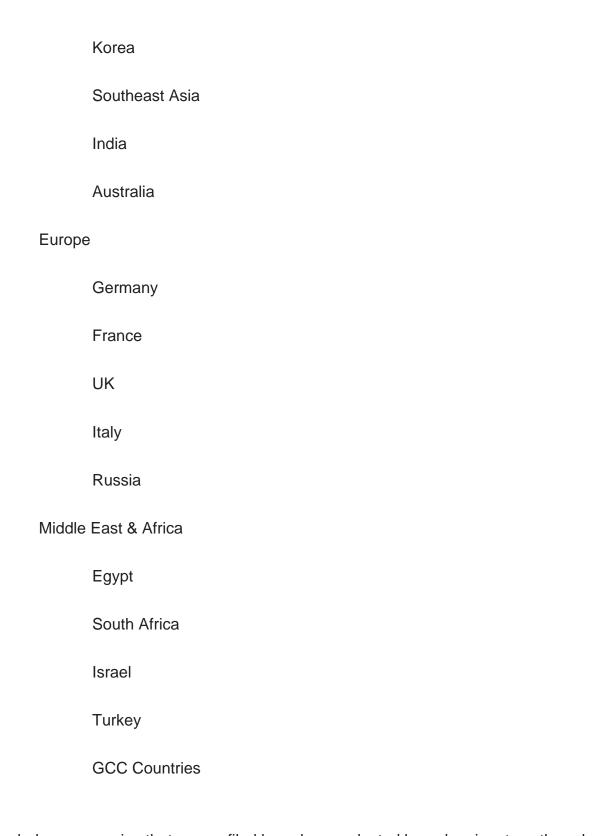
Market Segmentation:

Micro-Perforated House Wraps market is split by Type and by Application. For the period 2019-2030, the growth among segments provides accurate calculations and forecasts for consumption value by Type, and by Application in terms of volume and value



Japan

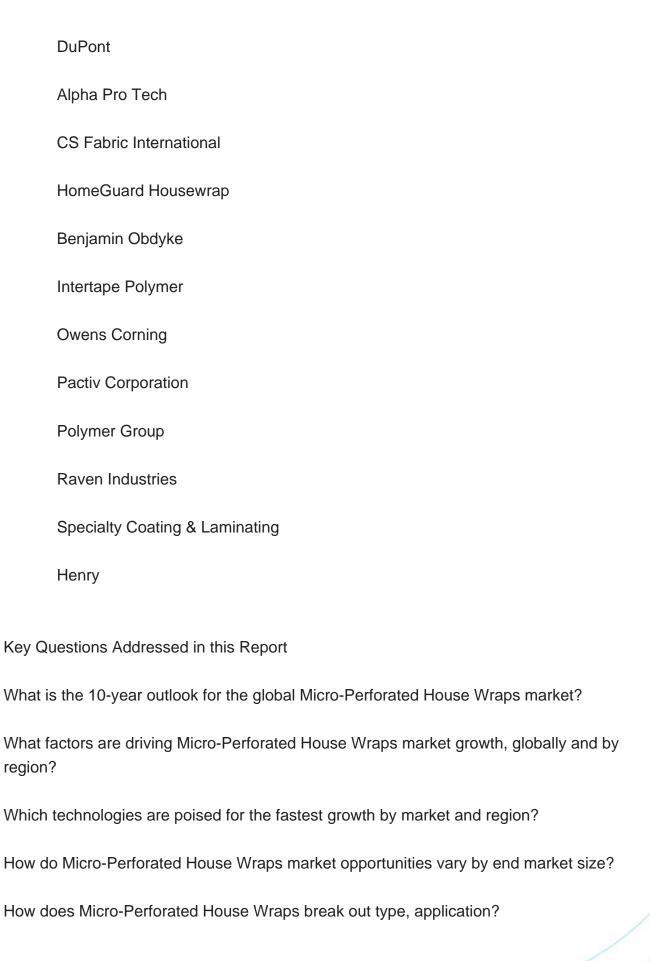




The below companies that are profiled have been selected based on inputs gathered from primary experts and analyzing the company's coverage, product portfolio, its market penetration.

Dow Building Solutions







Contents

1 SCOPE OF THE REPORT

- 1.1 Market Introduction
- 1.2 Years Considered
- 1.3 Research Objectives
- 1.4 Market Research Methodology
- 1.5 Research Process and Data Source
- 1.6 Economic Indicators
- 1.7 Currency Considered
- 1.8 Market Estimation Caveats

2 EXECUTIVE SUMMARY

- 2.1 World Market Overview
 - 2.1.1 Global Micro-Perforated House Wraps Annual Sales 2019-2030
- 2.1.2 World Current & Future Analysis for Micro-Perforated House Wraps by Geographic Region, 2019, 2023 & 2030
- 2.1.3 World Current & Future Analysis for Micro-Perforated House Wraps by Country/Region, 2019, 2023 & 2030
- 2.2 Micro-Perforated House Wraps Segment by Type
 - 2.2.1 External Wall
 - 2.2.2 Internal Wall
- 2.3 Micro-Perforated House Wraps Sales by Type
 - 2.3.1 Global Micro-Perforated House Wraps Sales Market Share by Type (2019-2024)
- 2.3.2 Global Micro-Perforated House Wraps Revenue and Market Share by Type (2019-2024)
- 2.3.3 Global Micro-Perforated House Wraps Sale Price by Type (2019-2024)
- 2.4 Micro-Perforated House Wraps Segment by Application
 - 2.4.1 Residential
 - 2.4.2 Commercial
- 2.5 Micro-Perforated House Wraps Sales by Application
- 2.5.1 Global Micro-Perforated House Wraps Sale Market Share by Application (2019-2024)
- 2.5.2 Global Micro-Perforated House Wraps Revenue and Market Share by Application (2019-2024)
 - 2.5.3 Global Micro-Perforated House Wraps Sale Price by Application (2019-2024)



3 GLOBAL MICRO-PERFORATED HOUSE WRAPS BY COMPANY

- 3.1 Global Micro-Perforated House Wraps Breakdown Data by Company
 - 3.1.1 Global Micro-Perforated House Wraps Annual Sales by Company (2019-2024)
- 3.1.2 Global Micro-Perforated House Wraps Sales Market Share by Company (2019-2024)
- 3.2 Global Micro-Perforated House Wraps Annual Revenue by Company (2019-2024)
- 3.2.1 Global Micro-Perforated House Wraps Revenue by Company (2019-2024)
- 3.2.2 Global Micro-Perforated House Wraps Revenue Market Share by Company (2019-2024)
- 3.3 Global Micro-Perforated House Wraps Sale Price by Company
- 3.4 Key Manufacturers Micro-Perforated House Wraps Producing Area Distribution, Sales Area, Product Type
 - 3.4.1 Key Manufacturers Micro-Perforated House Wraps Product Location Distribution
- 3.4.2 Players Micro-Perforated House Wraps Products Offered
- 3.5 Market Concentration Rate Analysis
 - 3.5.1 Competition Landscape Analysis
 - 3.5.2 Concentration Ratio (CR3, CR5 and CR10) & (2019-2024)
- 3.6 New Products and Potential Entrants
- 3.7 Mergers & Acquisitions, Expansion

4 WORLD HISTORIC REVIEW FOR MICRO-PERFORATED HOUSE WRAPS BY GEOGRAPHIC REGION

- 4.1 World Historic Micro-Perforated House Wraps Market Size by Geographic Region (2019-2024)
- 4.1.1 Global Micro-Perforated House Wraps Annual Sales by Geographic Region (2019-2024)
- 4.1.2 Global Micro-Perforated House Wraps Annual Revenue by Geographic Region (2019-2024)
- 4.2 World Historic Micro-Perforated House Wraps Market Size by Country/Region (2019-2024)
- 4.2.1 Global Micro-Perforated House Wraps Annual Sales by Country/Region (2019-2024)
- 4.2.2 Global Micro-Perforated House Wraps Annual Revenue by Country/Region (2019-2024)
- 4.3 Americas Micro-Perforated House Wraps Sales Growth
- 4.4 APAC Micro-Perforated House Wraps Sales Growth
- 4.5 Europe Micro-Perforated House Wraps Sales Growth



4.6 Middle East & Africa Micro-Perforated House Wraps Sales Growth

5 AMERICAS

- 5.1 Americas Micro-Perforated House Wraps Sales by Country
 - 5.1.1 Americas Micro-Perforated House Wraps Sales by Country (2019-2024)
- 5.1.2 Americas Micro-Perforated House Wraps Revenue by Country (2019-2024)
- 5.2 Americas Micro-Perforated House Wraps Sales by Type
- 5.3 Americas Micro-Perforated House Wraps Sales by Application
- 5.4 United States
- 5.5 Canada
- 5.6 Mexico
- 5.7 Brazil

6 APAC

- 6.1 APAC Micro-Perforated House Wraps Sales by Region
 - 6.1.1 APAC Micro-Perforated House Wraps Sales by Region (2019-2024)
 - 6.1.2 APAC Micro-Perforated House Wraps Revenue by Region (2019-2024)
- 6.2 APAC Micro-Perforated House Wraps Sales by Type
- 6.3 APAC Micro-Perforated House Wraps Sales by Application
- 6.4 China
- 6.5 Japan
- 6.6 South Korea
- 6.7 Southeast Asia
- 6.8 India
- 6.9 Australia
- 6.10 China Taiwan

7 EUROPE

- 7.1 Europe Micro-Perforated House Wraps by Country
 - 7.1.1 Europe Micro-Perforated House Wraps Sales by Country (2019-2024)
 - 7.1.2 Europe Micro-Perforated House Wraps Revenue by Country (2019-2024)
- 7.2 Europe Micro-Perforated House Wraps Sales by Type
- 7.3 Europe Micro-Perforated House Wraps Sales by Application
- 7.4 Germany
- 7.5 France
- 7.6 UK



- 7.7 Italy
- 7.8 Russia

8 MIDDLE EAST & AFRICA

- 8.1 Middle East & Africa Micro-Perforated House Wraps by Country
- 8.1.1 Middle East & Africa Micro-Perforated House Wraps Sales by Country (2019-2024)
- 8.1.2 Middle East & Africa Micro-Perforated House Wraps Revenue by Country (2019-2024)
- 8.2 Middle East & Africa Micro-Perforated House Wraps Sales by Type
- 8.3 Middle East & Africa Micro-Perforated House Wraps Sales by Application
- 8.4 Egypt
- 8.5 South Africa
- 8.6 Israel
- 8.7 Turkey
- 8.8 GCC Countries

9 MARKET DRIVERS, CHALLENGES AND TRENDS

- 9.1 Market Drivers & Growth Opportunities
- 9.2 Market Challenges & Risks
- 9.3 Industry Trends

10 MANUFACTURING COST STRUCTURE ANALYSIS

- 10.1 Raw Material and Suppliers
- 10.2 Manufacturing Cost Structure Analysis of Micro-Perforated House Wraps
- 10.3 Manufacturing Process Analysis of Micro-Perforated House Wraps
- 10.4 Industry Chain Structure of Micro-Perforated House Wraps

11 MARKETING, DISTRIBUTORS AND CUSTOMER

- 11.1 Sales Channel
 - 11.1.1 Direct Channels
 - 11.1.2 Indirect Channels
- 11.2 Micro-Perforated House Wraps Distributors
- 11.3 Micro-Perforated House Wraps Customer



12 WORLD FORECAST REVIEW FOR MICRO-PERFORATED HOUSE WRAPS BY GEOGRAPHIC REGION

- 12.1 Global Micro-Perforated House Wraps Market Size Forecast by Region
 - 12.1.1 Global Micro-Perforated House Wraps Forecast by Region (2025-2030)
- 12.1.2 Global Micro-Perforated House Wraps Annual Revenue Forecast by Region (2025-2030)
- 12.2 Americas Forecast by Country
- 12.3 APAC Forecast by Region
- 12.4 Europe Forecast by Country
- 12.5 Middle East & Africa Forecast by Country
- 12.6 Global Micro-Perforated House Wraps Forecast by Type
- 12.7 Global Micro-Perforated House Wraps Forecast by Application

13 KEY PLAYERS ANALYSIS

- 13.1 Dow Building Solutions
 - 13.1.1 Dow Building Solutions Company Information
- 13.1.2 Dow Building Solutions Micro-Perforated House Wraps Product Portfolios and Specifications
- 13.1.3 Dow Building Solutions Micro-Perforated House Wraps Sales, Revenue, Price and Gross Margin (2019-2024)
 - 13.1.4 Dow Building Solutions Main Business Overview
 - 13.1.5 Dow Building Solutions Latest Developments
- 13.2 DuPont
 - 13.2.1 DuPont Company Information
 - 13.2.2 DuPont Micro-Perforated House Wraps Product Portfolios and Specifications
- 13.2.3 DuPont Micro-Perforated House Wraps Sales, Revenue, Price and Gross Margin (2019-2024)
 - 13.2.4 DuPont Main Business Overview
 - 13.2.5 DuPont Latest Developments
- 13.3 Alpha Pro Tech
 - 13.3.1 Alpha Pro Tech Company Information
- 13.3.2 Alpha Pro Tech Micro-Perforated House Wraps Product Portfolios and Specifications
- 13.3.3 Alpha Pro Tech Micro-Perforated House Wraps Sales, Revenue, Price and Gross Margin (2019-2024)
 - 13.3.4 Alpha Pro Tech Main Business Overview
 - 13.3.5 Alpha Pro Tech Latest Developments



- 13.4 CS Fabric International
 - 13.4.1 CS Fabric International Company Information
- 13.4.2 CS Fabric International Micro-Perforated House Wraps Product Portfolios and Specifications
- 13.4.3 CS Fabric International Micro-Perforated House Wraps Sales, Revenue, Price and Gross Margin (2019-2024)
 - 13.4.4 CS Fabric International Main Business Overview
 - 13.4.5 CS Fabric International Latest Developments
- 13.5 HomeGuard Housewrap
 - 13.5.1 HomeGuard Housewrap Company Information
- 13.5.2 HomeGuard Housewrap Micro-Perforated House Wraps Product Portfolios and Specifications
- 13.5.3 HomeGuard Housewrap Micro-Perforated House Wraps Sales, Revenue, Price and Gross Margin (2019-2024)
 - 13.5.4 HomeGuard Housewrap Main Business Overview
 - 13.5.5 HomeGuard Housewrap Latest Developments
- 13.6 Benjamin Obdyke
 - 13.6.1 Benjamin Obdyke Company Information
- 13.6.2 Benjamin Obdyke Micro-Perforated House Wraps Product Portfolios and Specifications
- 13.6.3 Benjamin Obdyke Micro-Perforated House Wraps Sales, Revenue, Price and Gross Margin (2019-2024)
 - 13.6.4 Benjamin Obdyke Main Business Overview
 - 13.6.5 Benjamin Obdyke Latest Developments
- 13.7 Intertape Polymer
 - 13.7.1 Intertape Polymer Company Information
- 13.7.2 Intertape Polymer Micro-Perforated House Wraps Product Portfolios and Specifications
- 13.7.3 Intertape Polymer Micro-Perforated House Wraps Sales, Revenue, Price and Gross Margin (2019-2024)
 - 13.7.4 Intertape Polymer Main Business Overview
 - 13.7.5 Intertape Polymer Latest Developments
- 13.8 Owens Corning
 - 13.8.1 Owens Corning Company Information
- 13.8.2 Owens Corning Micro-Perforated House Wraps Product Portfolios and Specifications
- 13.8.3 Owens Corning Micro-Perforated House Wraps Sales, Revenue, Price and Gross Margin (2019-2024)
 - 13.8.4 Owens Corning Main Business Overview



- 13.8.5 Owens Corning Latest Developments
- 13.9 Pactiv Corporation
 - 13.9.1 Pactiv Corporation Company Information
- 13.9.2 Pactiv Corporation Micro-Perforated House Wraps Product Portfolios and Specifications
- 13.9.3 Pactiv Corporation Micro-Perforated House Wraps Sales, Revenue, Price and Gross Margin (2019-2024)
 - 13.9.4 Pactiv Corporation Main Business Overview
 - 13.9.5 Pactiv Corporation Latest Developments
- 13.10 Polymer Group
- 13.10.1 Polymer Group Company Information
- 13.10.2 Polymer Group Micro-Perforated House Wraps Product Portfolios and Specifications
- 13.10.3 Polymer Group Micro-Perforated House Wraps Sales, Revenue, Price and Gross Margin (2019-2024)
 - 13.10.4 Polymer Group Main Business Overview
 - 13.10.5 Polymer Group Latest Developments
- 13.11 Raven Industries
 - 13.11.1 Raven Industries Company Information
- 13.11.2 Raven Industries Micro-Perforated House Wraps Product Portfolios and Specifications
- 13.11.3 Raven Industries Micro-Perforated House Wraps Sales, Revenue, Price and Gross Margin (2019-2024)
 - 13.11.4 Raven Industries Main Business Overview
 - 13.11.5 Raven Industries Latest Developments
- 13.12 Specialty Coating & Laminating
 - 13.12.1 Specialty Coating & Laminating Company Information
- 13.12.2 Specialty Coating & Laminating Micro-Perforated House Wraps Product Portfolios and Specifications
- 13.12.3 Specialty Coating & Laminating Micro-Perforated House Wraps Sales,

Revenue, Price and Gross Margin (2019-2024)

- 13.12.4 Specialty Coating & Laminating Main Business Overview
- 13.12.5 Specialty Coating & Laminating Latest Developments
- 13.13 Henry
- 13.13.1 Henry Company Information
- 13.13.2 Henry Micro-Perforated House Wraps Product Portfolios and Specifications
- 13.13.3 Henry Micro-Perforated House Wraps Sales, Revenue, Price and Gross Margin (2019-2024)
- 13.13.4 Henry Main Business Overview



13.13.5 Henry Latest Developments

14 RESEARCH FINDINGS AND CONCLUSION



List Of Tables

LIST OF TABLES

- Table 1. Micro-Perforated House Wraps Annual Sales CAGR by Geographic Region (2019, 2023 & 2030) & (\$ millions)
- Table 2. Micro-Perforated House Wraps Annual Sales CAGR by Country/Region (2019, 2023 & 2030) & (\$ millions)
- Table 3. Major Players of External Wall
- Table 4. Major Players of Internal Wall
- Table 5. Global Micro-Perforated House Wraps Sales by Type (2019-2024) & (Kiloton)
- Table 6. Global Micro-Perforated House Wraps Sales Market Share by Type (2019-2024)
- Table 7. Global Micro-Perforated House Wraps Revenue by Type (2019-2024) & (\$ million)
- Table 8. Global Micro-Perforated House Wraps Revenue Market Share by Type (2019-2024)
- Table 9. Global Micro-Perforated House Wraps Sale Price by Type (2019-2024) & (US\$/Ton)
- Table 10. Global Micro-Perforated House Wraps Sales by Application (2019-2024) & (Kiloton)
- Table 11. Global Micro-Perforated House Wraps Sales Market Share by Application (2019-2024)
- Table 12. Global Micro-Perforated House Wraps Revenue by Application (2019-2024)
- Table 13. Global Micro-Perforated House Wraps Revenue Market Share by Application (2019-2024)
- Table 14. Global Micro-Perforated House Wraps Sale Price by Application (2019-2024) & (US\$/Ton)
- Table 15. Global Micro-Perforated House Wraps Sales by Company (2019-2024) & (Kiloton)
- Table 16. Global Micro-Perforated House Wraps Sales Market Share by Company (2019-2024)
- Table 17. Global Micro-Perforated House Wraps Revenue by Company (2019-2024) (\$ Millions)
- Table 18. Global Micro-Perforated House Wraps Revenue Market Share by Company (2019-2024)
- Table 19. Global Micro-Perforated House Wraps Sale Price by Company (2019-2024) & (US\$/Ton)
- Table 20. Key Manufacturers Micro-Perforated House Wraps Producing Area



Distribution and Sales Area

Table 21. Players Micro-Perforated House Wraps Products Offered

Table 22. Micro-Perforated House Wraps Concentration Ratio (CR3, CR5 and CR10) & (2019-2024)

Table 23. New Products and Potential Entrants

Table 24. Mergers & Acquisitions, Expansion

Table 25. Global Micro-Perforated House Wraps Sales by Geographic Region (2019-2024) & (Kiloton)

Table 26. Global Micro-Perforated House Wraps Sales Market Share Geographic Region (2019-2024)

Table 27. Global Micro-Perforated House Wraps Revenue by Geographic Region (2019-2024) & (\$ millions)

Table 28. Global Micro-Perforated House Wraps Revenue Market Share by Geographic Region (2019-2024)

Table 29. Global Micro-Perforated House Wraps Sales by Country/Region (2019-2024) & (Kiloton)

Table 30. Global Micro-Perforated House Wraps Sales Market Share by Country/Region (2019-2024)

Table 31. Global Micro-Perforated House Wraps Revenue by Country/Region (2019-2024) & (\$ millions)

Table 32. Global Micro-Perforated House Wraps Revenue Market Share by Country/Region (2019-2024)

Table 33. Americas Micro-Perforated House Wraps Sales by Country (2019-2024) & (Kiloton)

Table 34. Americas Micro-Perforated House Wraps Sales Market Share by Country (2019-2024)

Table 35. Americas Micro-Perforated House Wraps Revenue by Country (2019-2024) & (\$ Millions)

Table 36. Americas Micro-Perforated House Wraps Revenue Market Share by Country (2019-2024)

Table 37. Americas Micro-Perforated House Wraps Sales by Type (2019-2024) & (Kiloton)

Table 38. Americas Micro-Perforated House Wraps Sales by Application (2019-2024) & (Kiloton)

Table 39. APAC Micro-Perforated House Wraps Sales by Region (2019-2024) & (Kiloton)

Table 40. APAC Micro-Perforated House Wraps Sales Market Share by Region (2019-2024)

Table 41. APAC Micro-Perforated House Wraps Revenue by Region (2019-2024) & (\$



Millions)

- Table 42. APAC Micro-Perforated House Wraps Revenue Market Share by Region (2019-2024)
- Table 43. APAC Micro-Perforated House Wraps Sales by Type (2019-2024) & (Kiloton)
- Table 44. APAC Micro-Perforated House Wraps Sales by Application (2019-2024) & (Kiloton)
- Table 45. Europe Micro-Perforated House Wraps Sales by Country (2019-2024) & (Kiloton)
- Table 46. Europe Micro-Perforated House Wraps Sales Market Share by Country (2019-2024)
- Table 47. Europe Micro-Perforated House Wraps Revenue by Country (2019-2024) & (\$ Millions)
- Table 48. Europe Micro-Perforated House Wraps Revenue Market Share by Country (2019-2024)
- Table 49. Europe Micro-Perforated House Wraps Sales by Type (2019-2024) & (Kiloton)
- Table 50. Europe Micro-Perforated House Wraps Sales by Application (2019-2024) & (Kiloton)
- Table 51. Middle East & Africa Micro-Perforated House Wraps Sales by Country (2019-2024) & (Kiloton)
- Table 52. Middle East & Africa Micro-Perforated House Wraps Sales Market Share by Country (2019-2024)
- Table 53. Middle East & Africa Micro-Perforated House Wraps Revenue by Country (2019-2024) & (\$ Millions)
- Table 54. Middle East & Africa Micro-Perforated House Wraps Revenue Market Share by Country (2019-2024)
- Table 55. Middle East & Africa Micro-Perforated House Wraps Sales by Type (2019-2024) & (Kiloton)
- Table 56. Middle East & Africa Micro-Perforated House Wraps Sales by Application (2019-2024) & (Kiloton)
- Table 57. Key Market Drivers & Growth Opportunities of Micro-Perforated House Wraps
- Table 58. Key Market Challenges & Risks of Micro-Perforated House Wraps
- Table 59. Key Industry Trends of Micro-Perforated House Wraps
- Table 60. Micro-Perforated House Wraps Raw Material
- Table 61. Key Suppliers of Raw Materials
- Table 62. Micro-Perforated House Wraps Distributors List
- Table 63. Micro-Perforated House Wraps Customer List
- Table 64. Global Micro-Perforated House Wraps Sales Forecast by Region (2025-2030) & (Kiloton)



Table 65. Global Micro-Perforated House Wraps Revenue Forecast by Region (2025-2030) & (\$ millions)

Table 66. Americas Micro-Perforated House Wraps Sales Forecast by Country (2025-2030) & (Kiloton)

Table 67. Americas Micro-Perforated House Wraps Revenue Forecast by Country (2025-2030) & (\$ millions)

Table 68. APAC Micro-Perforated House Wraps Sales Forecast by Region (2025-2030) & (Kiloton)

Table 69. APAC Micro-Perforated House Wraps Revenue Forecast by Region (2025-2030) & (\$ millions)

Table 70. Europe Micro-Perforated House Wraps Sales Forecast by Country (2025-2030) & (Kiloton)

Table 71. Europe Micro-Perforated House Wraps Revenue Forecast by Country (2025-2030) & (\$ millions)

Table 72. Middle East & Africa Micro-Perforated House Wraps Sales Forecast by Country (2025-2030) & (Kiloton)

Table 73. Middle East & Africa Micro-Perforated House Wraps Revenue Forecast by Country (2025-2030) & (\$ millions)

Table 74. Global Micro-Perforated House Wraps Sales Forecast by Type (2025-2030) & (Kiloton)

Table 75. Global Micro-Perforated House Wraps Revenue Forecast by Type (2025-2030) & (\$ Millions)

Table 76. Global Micro-Perforated House Wraps Sales Forecast by Application (2025-2030) & (Kiloton)

Table 77. Global Micro-Perforated House Wraps Revenue Forecast by Application (2025-2030) & (\$ Millions)

Table 78. Dow Building Solutions Basic Information, Micro-Perforated House Wraps Manufacturing Base, Sales Area and Its Competitors

Table 79. Dow Building Solutions Micro-Perforated House Wraps Product Portfolios and Specifications

Table 80. Dow Building Solutions Micro-Perforated House Wraps Sales (Kiloton),

Revenue (\$ Million), Price (US\$/Ton) and Gross Margin (2019-2024)

Table 81. Dow Building Solutions Main Business

Table 82. Dow Building Solutions Latest Developments

Table 83. DuPont Basic Information, Micro-Perforated House Wraps Manufacturing Base, Sales Area and Its Competitors

Table 84. DuPont Micro-Perforated House Wraps Product Portfolios and Specifications

Table 85. DuPont Micro-Perforated House Wraps Sales (Kiloton), Revenue (\$ Million),

Price (US\$/Ton) and Gross Margin (2019-2024)



Table 86. DuPont Main Business

Table 87. DuPont Latest Developments

Table 88. Alpha Pro Tech Basic Information, Micro-Perforated House Wraps

Manufacturing Base, Sales Area and Its Competitors

Table 89. Alpha Pro Tech Micro-Perforated House Wraps Product Portfolios and Specifications

Table 90. Alpha Pro Tech Micro-Perforated House Wraps Sales (Kiloton), Revenue (\$ Million), Price (US\$/Ton) and Gross Margin (2019-2024)

Table 91. Alpha Pro Tech Main Business

Table 92. Alpha Pro Tech Latest Developments

Table 93. CS Fabric International Basic Information, Micro-Perforated House Wraps

Manufacturing Base, Sales Area and Its Competitors

Table 94. CS Fabric International Micro-Perforated House Wraps Product Portfolios and Specifications

Table 95. CS Fabric International Micro-Perforated House Wraps Sales (Kiloton),

Revenue (\$ Million), Price (US\$/Ton) and Gross Margin (2019-2024)

Table 96. CS Fabric International Main Business

Table 97. CS Fabric International Latest Developments

Table 98. HomeGuard Housewrap Basic Information, Micro-Perforated House Wraps Manufacturing Base, Sales Area and Its Competitors

Table 99. HomeGuard Housewrap Micro-Perforated House Wraps Product Portfolios and Specifications

Table 100. HomeGuard Housewrap Micro-Perforated House Wraps Sales (Kiloton),

Revenue (\$ Million), Price (US\$/Ton) and Gross Margin (2019-2024)

Table 101. HomeGuard Housewrap Main Business

Table 102. HomeGuard Housewrap Latest Developments

Table 103. Benjamin Obdyke Basic Information, Micro-Perforated House Wraps

Manufacturing Base, Sales Area and Its Competitors

Table 104. Benjamin Obdyke Micro-Perforated House Wraps Product Portfolios and Specifications

Table 105. Benjamin Obdyke Micro-Perforated House Wraps Sales (Kiloton), Revenue

(\$ Million), Price (US\$/Ton) and Gross Margin (2019-2024)

Table 106. Benjamin Obdyke Main Business

Table 107. Benjamin Obdyke Latest Developments

Table 108. Intertape Polymer Basic Information, Micro-Perforated House Wraps

Manufacturing Base, Sales Area and Its Competitors

Table 109. Intertape Polymer Micro-Perforated House Wraps Product Portfolios and Specifications

Table 110. Intertape Polymer Micro-Perforated House Wraps Sales (Kiloton), Revenue



(\$ Million), Price (US\$/Ton) and Gross Margin (2019-2024)

Table 111. Intertape Polymer Main Business

Table 112. Intertape Polymer Latest Developments

Table 113. Owens Corning Basic Information, Micro-Perforated House Wraps

Manufacturing Base, Sales Area and Its Competitors

Table 114. Owens Corning Micro-Perforated House Wraps Product Portfolios and Specifications

Table 115. Owens Corning Micro-Perforated House Wraps Sales (Kiloton), Revenue (\$

Million), Price (US\$/Ton) and Gross Margin (2019-2024)

Table 116. Owens Corning Main Business

Table 117. Owens Corning Latest Developments

Table 118. Pactiv Corporation Basic Information, Micro-Perforated House Wraps

Manufacturing Base, Sales Area and Its Competitors

Table 119. Pactiv Corporation Micro-Perforated House Wraps Product Portfolios and Specifications

Table 120. Pactiv Corporation Micro-Perforated House Wraps Sales (Kiloton), Revenue

(\$ Million), Price (US\$/Ton) and Gross Margin (2019-2024)

Table 121. Pactiv Corporation Main Business

Table 122. Pactiv Corporation Latest Developments

Table 123. Polymer Group Basic Information, Micro-Perforated House Wraps

Manufacturing Base, Sales Area and Its Competitors

Table 124. Polymer Group Micro-Perforated House Wraps Product Portfolios and Specifications

Table 125. Polymer Group Micro-Perforated House Wraps Sales (Kiloton), Revenue (\$

Million), Price (US\$/Ton) and Gross Margin (2019-2024)

Table 126. Polymer Group Main Business

Table 127. Polymer Group Latest Developments

Table 128. Raven Industries Basic Information, Micro-Perforated House Wraps

Manufacturing Base, Sales Area and Its Competitors

Table 129. Raven Industries Micro-Perforated House Wraps Product Portfolios and Specifications

Table 130. Raven Industries Micro-Perforated House Wraps Sales (Kiloton), Revenue

(\$ Million), Price (US\$/Ton) and Gross Margin (2019-2024)

Table 131. Raven Industries Main Business

Table 132. Raven Industries Latest Developments

Table 133. Specialty Coating & Laminating Basic Information, Micro-Perforated House

Wraps Manufacturing Base, Sales Area and Its Competitors

Table 134. Specialty Coating & Laminating Micro-Perforated House Wraps Product Portfolios and Specifications



Table 135. Specialty Coating & Laminating Micro-Perforated House Wraps Sales

(Kiloton), Revenue (\$ Million), Price (US\$/Ton) and Gross Margin (2019-2024)

Table 136. Specialty Coating & Laminating Main Business

Table 137. Specialty Coating & Laminating Latest Developments

Table 138. Henry Basic Information, Micro-Perforated House Wraps Manufacturing

Base, Sales Area and Its Competitors

Table 139. Henry Micro-Perforated House Wraps Product Portfolios and Specifications

Table 140. Henry Micro-Perforated House Wraps Sales (Kiloton), Revenue (\$ Million),

Price (US\$/Ton) and Gross Margin (2019-2024)

Table 141. Henry Main Business

Table 142. Henry Latest Developments



List Of Figures

LIST OF FIGURES

- Figure 1. Picture of Micro-Perforated House Wraps
- Figure 2. Micro-Perforated House Wraps Report Years Considered
- Figure 3. Research Objectives
- Figure 4. Research Methodology
- Figure 5. Research Process and Data Source
- Figure 6. Global Micro-Perforated House Wraps Sales Growth Rate 2019-2030 (Kiloton)
- Figure 7. Global Micro-Perforated House Wraps Revenue Growth Rate 2019-2030 (\$ Millions)
- Figure 8. Micro-Perforated House Wraps Sales by Region (2019, 2023 & 2030) & (\$ Millions)
- Figure 9. Product Picture of External Wall
- Figure 10. Product Picture of Internal Wall
- Figure 11. Global Micro-Perforated House Wraps Sales Market Share by Type in 2023
- Figure 12. Global Micro-Perforated House Wraps Revenue Market Share by Type (2019-2024)
- Figure 13. Micro-Perforated House Wraps Consumed in Residential
- Figure 14. Global Micro-Perforated House Wraps Market: Residential (2019-2024) & (Kiloton)
- Figure 15. Micro-Perforated House Wraps Consumed in Commercial
- Figure 16. Global Micro-Perforated House Wraps Market: Commercial (2019-2024) & (Kiloton)
- Figure 17. Global Micro-Perforated House Wraps Sales Market Share by Application (2023)
- Figure 18. Global Micro-Perforated House Wraps Revenue Market Share by Application in 2023
- Figure 19. Micro-Perforated House Wraps Sales Market by Company in 2023 (Kiloton)
- Figure 20. Global Micro-Perforated House Wraps Sales Market Share by Company in 2023
- Figure 21. Micro-Perforated House Wraps Revenue Market by Company in 2023 (\$ Million)
- Figure 22. Global Micro-Perforated House Wraps Revenue Market Share by Company in 2023
- Figure 23. Global Micro-Perforated House Wraps Sales Market Share by Geographic Region (2019-2024)
- Figure 24. Global Micro-Perforated House Wraps Revenue Market Share by



- Geographic Region in 2023
- Figure 25. Americas Micro-Perforated House Wraps Sales 2019-2024 (Kiloton)
- Figure 26. Americas Micro-Perforated House Wraps Revenue 2019-2024 (\$ Millions)
- Figure 27. APAC Micro-Perforated House Wraps Sales 2019-2024 (Kiloton)
- Figure 28. APAC Micro-Perforated House Wraps Revenue 2019-2024 (\$ Millions)
- Figure 29. Europe Micro-Perforated House Wraps Sales 2019-2024 (Kiloton)
- Figure 30. Europe Micro-Perforated House Wraps Revenue 2019-2024 (\$ Millions)
- Figure 31. Middle East & Africa Micro-Perforated House Wraps Sales 2019-2024 (Kiloton)
- Figure 32. Middle East & Africa Micro-Perforated House Wraps Revenue 2019-2024 (\$ Millions)
- Figure 33. Americas Micro-Perforated House Wraps Sales Market Share by Country in 2023
- Figure 34. Americas Micro-Perforated House Wraps Revenue Market Share by Country in 2023
- Figure 35. Americas Micro-Perforated House Wraps Sales Market Share by Type (2019-2024)
- Figure 36. Americas Micro-Perforated House Wraps Sales Market Share by Application (2019-2024)
- Figure 37. United States Micro-Perforated House Wraps Revenue Growth 2019-2024 (\$ Millions)
- Figure 38. Canada Micro-Perforated House Wraps Revenue Growth 2019-2024 (\$ Millions)
- Figure 39. Mexico Micro-Perforated House Wraps Revenue Growth 2019-2024 (\$ Millions)
- Figure 40. Brazil Micro-Perforated House Wraps Revenue Growth 2019-2024 (\$ Millions)
- Figure 41. APAC Micro-Perforated House Wraps Sales Market Share by Region in 2023
- Figure 42. APAC Micro-Perforated House Wraps Revenue Market Share by Regions in 2023
- Figure 43. APAC Micro-Perforated House Wraps Sales Market Share by Type (2019-2024)
- Figure 44. APAC Micro-Perforated House Wraps Sales Market Share by Application (2019-2024)
- Figure 45. China Micro-Perforated House Wraps Revenue Growth 2019-2024 (\$ Millions)
- Figure 46. Japan Micro-Perforated House Wraps Revenue Growth 2019-2024 (\$ Millions)
- Figure 47. South Korea Micro-Perforated House Wraps Revenue Growth 2019-2024 (\$



Millions)

- Figure 48. Southeast Asia Micro-Perforated House Wraps Revenue Growth 2019-2024 (\$ Millions)
- Figure 49. India Micro-Perforated House Wraps Revenue Growth 2019-2024 (\$ Millions)
- Figure 50. Australia Micro-Perforated House Wraps Revenue Growth 2019-2024 (\$ Millions)
- Figure 51. China Taiwan Micro-Perforated House Wraps Revenue Growth 2019-2024 (\$ Millions)
- Figure 52. Europe Micro-Perforated House Wraps Sales Market Share by Country in 2023
- Figure 53. Europe Micro-Perforated House Wraps Revenue Market Share by Country in 2023
- Figure 54. Europe Micro-Perforated House Wraps Sales Market Share by Type (2019-2024)
- Figure 55. Europe Micro-Perforated House Wraps Sales Market Share by Application (2019-2024)
- Figure 56. Germany Micro-Perforated House Wraps Revenue Growth 2019-2024 (\$ Millions)
- Figure 57. France Micro-Perforated House Wraps Revenue Growth 2019-2024 (\$ Millions)
- Figure 58. UK Micro-Perforated House Wraps Revenue Growth 2019-2024 (\$ Millions)
- Figure 59. Italy Micro-Perforated House Wraps Revenue Growth 2019-2024 (\$ Millions)
- Figure 60. Russia Micro-Perforated House Wraps Revenue Growth 2019-2024 (\$ Millions)
- Figure 61. Middle East & Africa Micro-Perforated House Wraps Sales Market Share by Country in 2023
- Figure 62. Middle East & Africa Micro-Perforated House Wraps Revenue Market Share by Country in 2023
- Figure 63. Middle East & Africa Micro-Perforated House Wraps Sales Market Share by Type (2019-2024)
- Figure 64. Middle East & Africa Micro-Perforated House Wraps Sales Market Share by Application (2019-2024)
- Figure 65. Egypt Micro-Perforated House Wraps Revenue Growth 2019-2024 (\$ Millions)
- Figure 66. South Africa Micro-Perforated House Wraps Revenue Growth 2019-2024 (\$ Millions)
- Figure 67. Israel Micro-Perforated House Wraps Revenue Growth 2019-2024 (\$ Millions)
- Figure 68. Turkey Micro-Perforated House Wraps Revenue Growth 2019-2024 (\$



Millions)

Figure 69. GCC Country Micro-Perforated House Wraps Revenue Growth 2019-2024 (\$ Millions)

Figure 70. Manufacturing Cost Structure Analysis of Micro-Perforated House Wraps in 2023

Figure 71. Manufacturing Process Analysis of Micro-Perforated House Wraps

Figure 72. Industry Chain Structure of Micro-Perforated House Wraps

Figure 73. Channels of Distribution

Figure 74. Global Micro-Perforated House Wraps Sales Market Forecast by Region (2025-2030)

Figure 75. Global Micro-Perforated House Wraps Revenue Market Share Forecast by Region (2025-2030)

Figure 76. Global Micro-Perforated House Wraps Sales Market Share Forecast by Type (2025-2030)

Figure 77. Global Micro-Perforated House Wraps Revenue Market Share Forecast by Type (2025-2030)

Figure 78. Global Micro-Perforated House Wraps Sales Market Share Forecast by Application (2025-2030)

Figure 79. Global Micro-Perforated House Wraps Revenue Market Share Forecast by Application (2025-2030)



I would like to order

Product name: Global Micro-Perforated House Wraps Market Growth 2024-2030

Product link: https://marketpublishers.com/r/G068E6E7F373EN.html

Price: US\$ 3,660.00 (Single User License / Electronic Delivery)

If you want to order Corporate License or Hard Copy, please, contact our Customer

Service:

info@marketpublishers.com

Payment

First name: Last name:

To pay by Credit Card (Visa, MasterCard, American Express, PayPal), please, click button on product page https://marketpublishers.com/r/G068E6E7F373EN.html

To pay by Wire Transfer, please, fill in your contact details in the form below:

Email:	
Company:	
Address:	
City:	
Zip code:	
Country:	
Tel:	
Fax:	
Your message:	
	**All fields are required
	Custumer signature

Please, note that by ordering from marketpublishers.com you are agreeing to our Terms & Conditions at https://marketpublishers.com/docs/terms.html

To place an order via fax simply print this form, fill in the information below and fax the completed form to +44 20 7900 3970