

Global Micro Guide Catheters Market Growth 2024-2030

https://marketpublishers.com/r/G71E5167E5BEN.html

Date: March 2024

Pages: 113

Price: US\$ 3,660.00 (Single User License)

ID: G71E5167E5BEN

Abstracts

The report requires updating with new data and is sent in 48 hours after order is placed.

According to our LPI (LP Information) latest study, the global Micro Guide Catheters market size was valued at US\$ million in 2023. With growing demand in downstream market, the Micro Guide Catheters is forecast to a readjusted size of US\$ million by 2030 with a CAGR of % during review period.

The research report highlights the growth potential of the global Micro Guide Catheters market. Micro Guide Catheters are expected to show stable growth in the future market. However, product differentiation, reducing costs, and supply chain optimization remain crucial for the widespread adoption of Micro Guide Catheters. Market players need to invest in research and development, forge strategic partnerships, and align their offerings with evolving consumer preferences to capitalize on the immense opportunities presented by the Micro Guide Catheters market.

Key Features:

The report on Micro Guide Catheters market reflects various aspects and provide valuable insights into the industry.

Market Size and Growth: The research report provide an overview of the current size and growth of the Micro Guide Catheters market. It may include historical data, market segmentation by Type (e.g., Diversion Micro Guide Catheters, Wire Micro Guide Catheters), and regional breakdowns.

Market Drivers and Challenges: The report can identify and analyse the factors driving



the growth of the Micro Guide Catheters market, such as government regulations, environmental concerns, technological advancements, and changing consumer preferences. It can also highlight the challenges faced by the industry, including infrastructure limitations, range anxiety, and high upfront costs.

Competitive Landscape: The research report provides analysis of the competitive landscape within the Micro Guide Catheters market. It includes profiles of key players, their market share, strategies, and product offerings. The report can also highlight emerging players and their potential impact on the market.

Technological Developments: The research report can delve into the latest technological developments in the Micro Guide Catheters industry. This include advancements in Micro Guide Catheters technology, Micro Guide Catheters new entrants, Micro Guide Catheters new investment, and other innovations that are shaping the future of Micro Guide Catheters.

Downstream Procumbent Preference: The report can shed light on customer procumbent behaviour and adoption trends in the Micro Guide Catheters market. It includes factors influencing customer ' purchasing decisions, preferences for Micro Guide Catheters product.

Government Policies and Incentives: The research report analyse the impact of government policies and incentives on the Micro Guide Catheters market. This may include an assessment of regulatory frameworks, subsidies, tax incentives, and other measures aimed at promoting Micro Guide Catheters market. The report also evaluates the effectiveness of these policies in driving market growth.

Environmental Impact and Sustainability: The research report assess the environmental impact and sustainability aspects of the Micro Guide Catheters market.

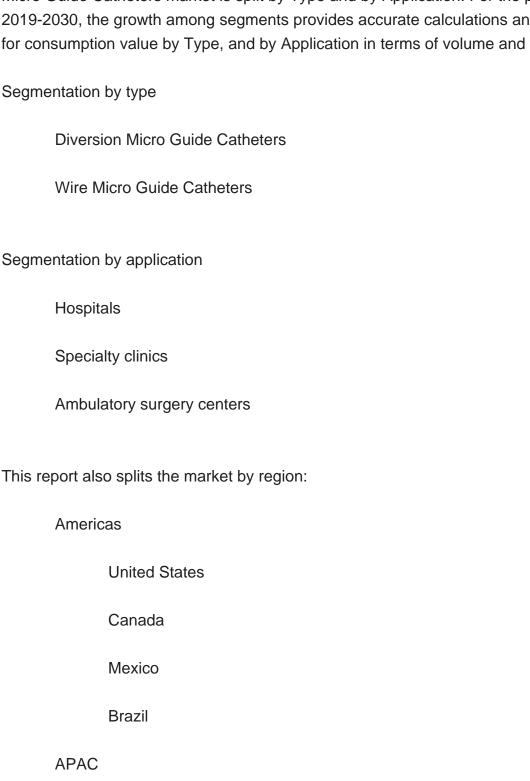
Market Forecasts and Future Outlook: Based on the analysis conducted, the research report provide market forecasts and outlook for the Micro Guide Catheters industry. This includes projections of market size, growth rates, regional trends, and predictions on technological advancements and policy developments.

Recommendations and Opportunities: The report conclude with recommendations for industry stakeholders, policymakers, and investors. It highlights potential opportunities for market players to capitalize on emerging trends, overcome challenges, and contribute to the growth and development of the Micro Guide Catheters market.



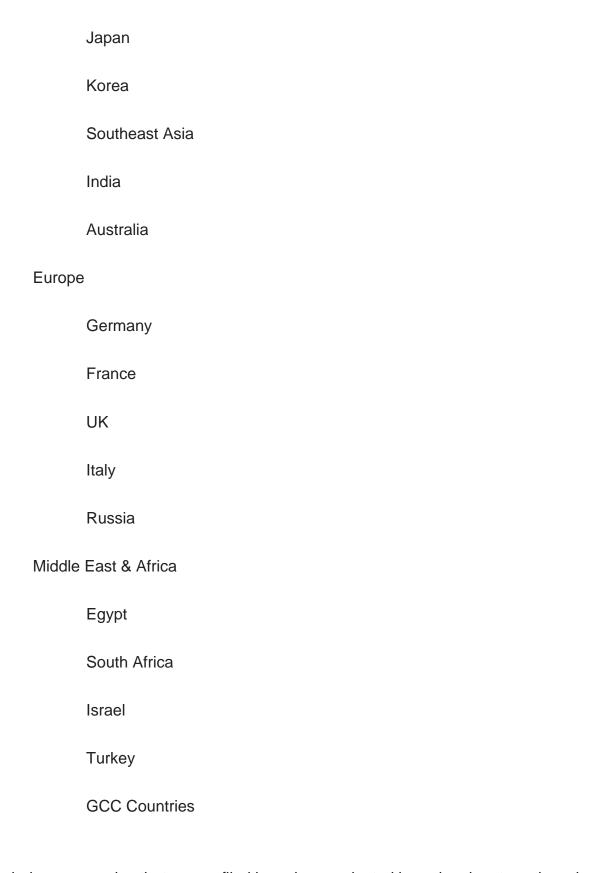
Market Segmentation:

Micro Guide Catheters market is split by Type and by Application. For the period 2019-2030, the growth among segments provides accurate calculations and forecasts for consumption value by Type, and by Application in terms of volume and value.



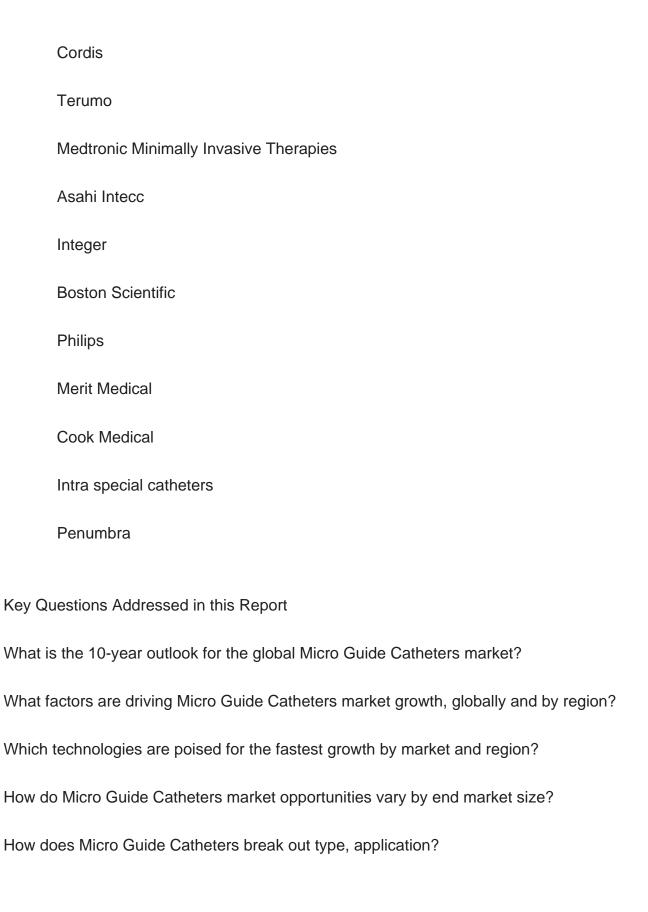
China





The below companies that are profiled have been selected based on inputs gathered from primary experts and analyzing the company's coverage, product portfolio, its market penetration.







Contents

1 SCOPE OF THE REPORT

- 1.1 Market Introduction
- 1.2 Years Considered
- 1.3 Research Objectives
- 1.4 Market Research Methodology
- 1.5 Research Process and Data Source
- 1.6 Economic Indicators
- 1.7 Currency Considered
- 1.8 Market Estimation Caveats

2 EXECUTIVE SUMMARY

- 2.1 World Market Overview
 - 2.1.1 Global Micro Guide Catheters Annual Sales 2019-2030
- 2.1.2 World Current & Future Analysis for Micro Guide Catheters by Geographic Region, 2019, 2023 & 2030
- 2.1.3 World Current & Future Analysis for Micro Guide Catheters by Country/Region, 2019, 2023 & 2030
- 2.2 Micro Guide Catheters Segment by Type
 - 2.2.1 Diversion Micro Guide Catheters
 - 2.2.2 Wire Micro Guide Catheters
- 2.3 Micro Guide Catheters Sales by Type
 - 2.3.1 Global Micro Guide Catheters Sales Market Share by Type (2019-2024)
 - 2.3.2 Global Micro Guide Catheters Revenue and Market Share by Type (2019-2024)
 - 2.3.3 Global Micro Guide Catheters Sale Price by Type (2019-2024)
- 2.4 Micro Guide Catheters Segment by Application
 - 2.4.1 Hospitals
 - 2.4.2 Specialty clinics
 - 2.4.3 Ambulatory surgery centers
- 2.5 Micro Guide Catheters Sales by Application
 - 2.5.1 Global Micro Guide Catheters Sale Market Share by Application (2019-2024)
- 2.5.2 Global Micro Guide Catheters Revenue and Market Share by Application (2019-2024)
 - 2.5.3 Global Micro Guide Catheters Sale Price by Application (2019-2024)

3 GLOBAL MICRO GUIDE CATHETERS BY COMPANY



- 3.1 Global Micro Guide Catheters Breakdown Data by Company
- 3.1.1 Global Micro Guide Catheters Annual Sales by Company (2019-2024)
- 3.1.2 Global Micro Guide Catheters Sales Market Share by Company (2019-2024)
- 3.2 Global Micro Guide Catheters Annual Revenue by Company (2019-2024)
- 3.2.1 Global Micro Guide Catheters Revenue by Company (2019-2024)
- 3.2.2 Global Micro Guide Catheters Revenue Market Share by Company (2019-2024)
- 3.3 Global Micro Guide Catheters Sale Price by Company
- 3.4 Key Manufacturers Micro Guide Catheters Producing Area Distribution, Sales Area, Product Type
 - 3.4.1 Key Manufacturers Micro Guide Catheters Product Location Distribution
 - 3.4.2 Players Micro Guide Catheters Products Offered
- 3.5 Market Concentration Rate Analysis
 - 3.5.1 Competition Landscape Analysis
 - 3.5.2 Concentration Ratio (CR3, CR5 and CR10) & (2019-2024)
- 3.6 New Products and Potential Entrants
- 3.7 Mergers & Acquisitions, Expansion

4 WORLD HISTORIC REVIEW FOR MICRO GUIDE CATHETERS BY GEOGRAPHIC REGION

- 4.1 World Historic Micro Guide Catheters Market Size by Geographic Region (2019-2024)
 - 4.1.1 Global Micro Guide Catheters Annual Sales by Geographic Region (2019-2024)
- 4.1.2 Global Micro Guide Catheters Annual Revenue by Geographic Region (2019-2024)
- 4.2 World Historic Micro Guide Catheters Market Size by Country/Region (2019-2024)
- 4.2.1 Global Micro Guide Catheters Annual Sales by Country/Region (2019-2024)
- 4.2.2 Global Micro Guide Catheters Annual Revenue by Country/Region (2019-2024)
- 4.3 Americas Micro Guide Catheters Sales Growth
- 4.4 APAC Micro Guide Catheters Sales Growth
- 4.5 Europe Micro Guide Catheters Sales Growth
- 4.6 Middle East & Africa Micro Guide Catheters Sales Growth

5 AMERICAS

- 5.1 Americas Micro Guide Catheters Sales by Country
 - 5.1.1 Americas Micro Guide Catheters Sales by Country (2019-2024)
 - 5.1.2 Americas Micro Guide Catheters Revenue by Country (2019-2024)



- 5.2 Americas Micro Guide Catheters Sales by Type
- 5.3 Americas Micro Guide Catheters Sales by Application
- 5.4 United States
- 5.5 Canada
- 5.6 Mexico
- 5.7 Brazil

6 APAC

- 6.1 APAC Micro Guide Catheters Sales by Region
 - 6.1.1 APAC Micro Guide Catheters Sales by Region (2019-2024)
 - 6.1.2 APAC Micro Guide Catheters Revenue by Region (2019-2024)
- 6.2 APAC Micro Guide Catheters Sales by Type
- 6.3 APAC Micro Guide Catheters Sales by Application
- 6.4 China
- 6.5 Japan
- 6.6 South Korea
- 6.7 Southeast Asia
- 6.8 India
- 6.9 Australia
- 6.10 China Taiwan

7 EUROPE

- 7.1 Europe Micro Guide Catheters by Country
 - 7.1.1 Europe Micro Guide Catheters Sales by Country (2019-2024)
 - 7.1.2 Europe Micro Guide Catheters Revenue by Country (2019-2024)
- 7.2 Europe Micro Guide Catheters Sales by Type
- 7.3 Europe Micro Guide Catheters Sales by Application
- 7.4 Germany
- 7.5 France
- 7.6 UK
- 7.7 Italy
- 7.8 Russia

8 MIDDLE EAST & AFRICA

- 8.1 Middle East & Africa Micro Guide Catheters by Country
 - 8.1.1 Middle East & Africa Micro Guide Catheters Sales by Country (2019-2024)



- 8.1.2 Middle East & Africa Micro Guide Catheters Revenue by Country (2019-2024)
- 8.2 Middle East & Africa Micro Guide Catheters Sales by Type
- 8.3 Middle East & Africa Micro Guide Catheters Sales by Application
- 8.4 Egypt
- 8.5 South Africa
- 8.6 Israel
- 8.7 Turkey
- 8.8 GCC Countries

9 MARKET DRIVERS, CHALLENGES AND TRENDS

- 9.1 Market Drivers & Growth Opportunities
- 9.2 Market Challenges & Risks
- 9.3 Industry Trends

10 MANUFACTURING COST STRUCTURE ANALYSIS

- 10.1 Raw Material and Suppliers
- 10.2 Manufacturing Cost Structure Analysis of Micro Guide Catheters
- 10.3 Manufacturing Process Analysis of Micro Guide Catheters
- 10.4 Industry Chain Structure of Micro Guide Catheters

11 MARKETING, DISTRIBUTORS AND CUSTOMER

- 11.1 Sales Channel
 - 11.1.1 Direct Channels
 - 11.1.2 Indirect Channels
- 11.2 Micro Guide Catheters Distributors
- 11.3 Micro Guide Catheters Customer

12 WORLD FORECAST REVIEW FOR MICRO GUIDE CATHETERS BY GEOGRAPHIC REGION

- 12.1 Global Micro Guide Catheters Market Size Forecast by Region
 - 12.1.1 Global Micro Guide Catheters Forecast by Region (2025-2030)
- 12.1.2 Global Micro Guide Catheters Annual Revenue Forecast by Region (2025-2030)
- 12.2 Americas Forecast by Country
- 12.3 APAC Forecast by Region



- 12.4 Europe Forecast by Country
- 12.5 Middle East & Africa Forecast by Country
- 12.6 Global Micro Guide Catheters Forecast by Type
- 12.7 Global Micro Guide Catheters Forecast by Application

13 KEY PLAYERS ANALYSIS

- 13.1 Cordis
 - 13.1.1 Cordis Company Information
 - 13.1.2 Cordis Micro Guide Catheters Product Portfolios and Specifications
- 13.1.3 Cordis Micro Guide Catheters Sales, Revenue, Price and Gross Margin (2019-2024)
 - 13.1.4 Cordis Main Business Overview
 - 13.1.5 Cordis Latest Developments
- 13.2 Terumo
 - 13.2.1 Terumo Company Information
 - 13.2.2 Terumo Micro Guide Catheters Product Portfolios and Specifications
- 13.2.3 Terumo Micro Guide Catheters Sales, Revenue, Price and Gross Margin (2019-2024)
 - 13.2.4 Terumo Main Business Overview
 - 13.2.5 Terumo Latest Developments
- 13.3 Medtronic Minimally Invasive Therapies
 - 13.3.1 Medtronic Minimally Invasive Therapies Company Information
- 13.3.2 Medtronic Minimally Invasive Therapies Micro Guide Catheters Product Portfolios and Specifications
- 13.3.3 Medtronic Minimally Invasive Therapies Micro Guide Catheters Sales, Revenue, Price and Gross Margin (2019-2024)
 - 13.3.4 Medtronic Minimally Invasive Therapies Main Business Overview
 - 13.3.5 Medtronic Minimally Invasive Therapies Latest Developments
- 13.4 Asahi Intecc
 - 13.4.1 Asahi Intecc Company Information
- 13.4.2 Asahi Intecc Micro Guide Catheters Product Portfolios and Specifications
- 13.4.3 Asahi Intecc Micro Guide Catheters Sales, Revenue, Price and Gross Margin (2019-2024)
 - 13.4.4 Asahi Intecc Main Business Overview
 - 13.4.5 Asahi Intecc Latest Developments
- 13.5 Integer
- 13.5.1 Integer Company Information
- 13.5.2 Integer Micro Guide Catheters Product Portfolios and Specifications



- 13.5.3 Integer Micro Guide Catheters Sales, Revenue, Price and Gross Margin (2019-2024)
 - 13.5.4 Integer Main Business Overview
 - 13.5.5 Integer Latest Developments
- 13.6 Boston Scientific
- 13.6.1 Boston Scientific Company Information
- 13.6.2 Boston Scientific Micro Guide Catheters Product Portfolios and Specifications
- 13.6.3 Boston Scientific Micro Guide Catheters Sales, Revenue, Price and Gross Margin (2019-2024)
 - 13.6.4 Boston Scientific Main Business Overview
 - 13.6.5 Boston Scientific Latest Developments
- 13.7 Philips
- 13.7.1 Philips Company Information
- 13.7.2 Philips Micro Guide Catheters Product Portfolios and Specifications
- 13.7.3 Philips Micro Guide Catheters Sales, Revenue, Price and Gross Margin (2019-2024)
 - 13.7.4 Philips Main Business Overview
 - 13.7.5 Philips Latest Developments
- 13.8 Merit Medical
 - 13.8.1 Merit Medical Company Information
 - 13.8.2 Merit Medical Micro Guide Catheters Product Portfolios and Specifications
- 13.8.3 Merit Medical Micro Guide Catheters Sales, Revenue, Price and Gross Margin (2019-2024)
 - 13.8.4 Merit Medical Main Business Overview
 - 13.8.5 Merit Medical Latest Developments
- 13.9 Cook Medical
 - 13.9.1 Cook Medical Company Information
 - 13.9.2 Cook Medical Micro Guide Catheters Product Portfolios and Specifications
- 13.9.3 Cook Medical Micro Guide Catheters Sales, Revenue, Price and Gross Margin (2019-2024)
 - 13.9.4 Cook Medical Main Business Overview
 - 13.9.5 Cook Medical Latest Developments
- 13.10 Intra special catheters
 - 13.10.1 Intra special catheters Company Information
- 13.10.2 Intra special catheters Micro Guide Catheters Product Portfolios and Specifications
- 13.10.3 Intra special catheters Micro Guide Catheters Sales, Revenue, Price and Gross Margin (2019-2024)
 - 13.10.4 Intra special catheters Main Business Overview



- 13.10.5 Intra special catheters Latest Developments
- 13.11 Penumbra
 - 13.11.1 Penumbra Company Information
 - 13.11.2 Penumbra Micro Guide Catheters Product Portfolios and Specifications
- 13.11.3 Penumbra Micro Guide Catheters Sales, Revenue, Price and Gross Margin (2019-2024)
 - 13.11.4 Penumbra Main Business Overview
 - 13.11.5 Penumbra Latest Developments

14 RESEARCH FINDINGS AND CONCLUSION



List Of Tables

LIST OF TABLES

- Table 1. Micro Guide Catheters Annual Sales CAGR by Geographic Region (2019, 2023 & 2030) & (\$ millions)
- Table 2. Micro Guide Catheters Annual Sales CAGR by Country/Region (2019, 2023 & 2030) & (\$ millions)
- Table 3. Major Players of Diversion Micro Guide Catheters
- Table 4. Major Players of Wire Micro Guide Catheters
- Table 5. Global Micro Guide Catheters Sales by Type (2019-2024) & (K MT)
- Table 6. Global Micro Guide Catheters Sales Market Share by Type (2019-2024)
- Table 7. Global Micro Guide Catheters Revenue by Type (2019-2024) & (\$ million)
- Table 8. Global Micro Guide Catheters Revenue Market Share by Type (2019-2024)
- Table 9. Global Micro Guide Catheters Sale Price by Type (2019-2024) & (USD/MT)
- Table 10. Global Micro Guide Catheters Sales by Application (2019-2024) & (K MT)
- Table 11. Global Micro Guide Catheters Sales Market Share by Application (2019-2024)
- Table 12. Global Micro Guide Catheters Revenue by Application (2019-2024)
- Table 13. Global Micro Guide Catheters Revenue Market Share by Application (2019-2024)
- Table 14. Global Micro Guide Catheters Sale Price by Application (2019-2024) & (USD/MT)
- Table 15. Global Micro Guide Catheters Sales by Company (2019-2024) & (K MT)
- Table 16. Global Micro Guide Catheters Sales Market Share by Company (2019-2024)
- Table 17. Global Micro Guide Catheters Revenue by Company (2019-2024) (\$ Millions)
- Table 18. Global Micro Guide Catheters Revenue Market Share by Company (2019-2024)
- Table 19. Global Micro Guide Catheters Sale Price by Company (2019-2024) & (USD/MT)
- Table 20. Key Manufacturers Micro Guide Catheters Producing Area Distribution and Sales Area
- Table 21. Players Micro Guide Catheters Products Offered
- Table 22. Micro Guide Catheters Concentration Ratio (CR3, CR5 and CR10) & (2019-2024)
- Table 23. New Products and Potential Entrants
- Table 24. Mergers & Acquisitions, Expansion
- Table 25. Global Micro Guide Catheters Sales by Geographic Region (2019-2024) & (K MT)
- Table 26. Global Micro Guide Catheters Sales Market Share Geographic Region



(2019-2024)

- Table 27. Global Micro Guide Catheters Revenue by Geographic Region (2019-2024) & (\$ millions)
- Table 28. Global Micro Guide Catheters Revenue Market Share by Geographic Region (2019-2024)
- Table 29. Global Micro Guide Catheters Sales by Country/Region (2019-2024) & (K MT)
- Table 30. Global Micro Guide Catheters Sales Market Share by Country/Region (2019-2024)
- Table 31. Global Micro Guide Catheters Revenue by Country/Region (2019-2024) & (\$ millions)
- Table 32. Global Micro Guide Catheters Revenue Market Share by Country/Region (2019-2024)
- Table 33. Americas Micro Guide Catheters Sales by Country (2019-2024) & (K MT)
- Table 34. Americas Micro Guide Catheters Sales Market Share by Country (2019-2024)
- Table 35. Americas Micro Guide Catheters Revenue by Country (2019-2024) & (\$ Millions)
- Table 36. Americas Micro Guide Catheters Revenue Market Share by Country (2019-2024)
- Table 37. Americas Micro Guide Catheters Sales by Type (2019-2024) & (K MT)
- Table 38. Americas Micro Guide Catheters Sales by Application (2019-2024) & (K MT)
- Table 39. APAC Micro Guide Catheters Sales by Region (2019-2024) & (K MT)
- Table 40. APAC Micro Guide Catheters Sales Market Share by Region (2019-2024)
- Table 41. APAC Micro Guide Catheters Revenue by Region (2019-2024) & (\$ Millions)
- Table 42. APAC Micro Guide Catheters Revenue Market Share by Region (2019-2024)
- Table 43. APAC Micro Guide Catheters Sales by Type (2019-2024) & (K MT)
- Table 44. APAC Micro Guide Catheters Sales by Application (2019-2024) & (K MT)
- Table 45. Europe Micro Guide Catheters Sales by Country (2019-2024) & (K MT)
- Table 46. Europe Micro Guide Catheters Sales Market Share by Country (2019-2024)
- Table 47. Europe Micro Guide Catheters Revenue by Country (2019-2024) & (\$ Millions)
- Table 48. Europe Micro Guide Catheters Revenue Market Share by Country (2019-2024)
- Table 49. Europe Micro Guide Catheters Sales by Type (2019-2024) & (K MT)
- Table 50. Europe Micro Guide Catheters Sales by Application (2019-2024) & (K MT)
- Table 51. Middle East & Africa Micro Guide Catheters Sales by Country (2019-2024) & (K MT)
- Table 52. Middle East & Africa Micro Guide Catheters Sales Market Share by Country (2019-2024)
- Table 53. Middle East & Africa Micro Guide Catheters Revenue by Country (2019-2024)



& (\$ Millions)

Table 54. Middle East & Africa Micro Guide Catheters Revenue Market Share by Country (2019-2024)

Table 55. Middle East & Africa Micro Guide Catheters Sales by Type (2019-2024) & (K MT)

Table 56. Middle East & Africa Micro Guide Catheters Sales by Application (2019-2024) & (K MT)

Table 57. Key Market Drivers & Growth Opportunities of Micro Guide Catheters

Table 58. Key Market Challenges & Risks of Micro Guide Catheters

Table 59. Key Industry Trends of Micro Guide Catheters

Table 60. Micro Guide Catheters Raw Material

Table 61. Key Suppliers of Raw Materials

Table 62. Micro Guide Catheters Distributors List

Table 63. Micro Guide Catheters Customer List

Table 64. Global Micro Guide Catheters Sales Forecast by Region (2025-2030) & (K MT)

Table 65. Global Micro Guide Catheters Revenue Forecast by Region (2025-2030) & (\$ millions)

Table 66. Americas Micro Guide Catheters Sales Forecast by Country (2025-2030) & (K MT)

Table 67. Americas Micro Guide Catheters Revenue Forecast by Country (2025-2030) & (\$ millions)

Table 68. APAC Micro Guide Catheters Sales Forecast by Region (2025-2030) & (K MT)

Table 69. APAC Micro Guide Catheters Revenue Forecast by Region (2025-2030) & (\$ millions)

Table 70. Europe Micro Guide Catheters Sales Forecast by Country (2025-2030) & (K MT)

Table 71. Europe Micro Guide Catheters Revenue Forecast by Country (2025-2030) & (\$ millions)

Table 72. Middle East & Africa Micro Guide Catheters Sales Forecast by Country (2025-2030) & (K MT)

Table 73. Middle East & Africa Micro Guide Catheters Revenue Forecast by Country (2025-2030) & (\$ millions)

Table 74. Global Micro Guide Catheters Sales Forecast by Type (2025-2030) & (K MT)

Table 75. Global Micro Guide Catheters Revenue Forecast by Type (2025-2030) & (\$ Millions)

Table 76. Global Micro Guide Catheters Sales Forecast by Application (2025-2030) & (K MT)



Table 77. Global Micro Guide Catheters Revenue Forecast by Application (2025-2030) & (\$ Millions)

Table 78. Cordis Basic Information, Micro Guide Catheters Manufacturing Base, Sales Area and Its Competitors

Table 79. Cordis Micro Guide Catheters Product Portfolios and Specifications

Table 80. Cordis Micro Guide Catheters Sales (K MT), Revenue (\$ Million), Price (USD/MT) and Gross Margin (2019-2024)

Table 81. Cordis Main Business

Table 82. Cordis Latest Developments

Table 83. Terumo Basic Information, Micro Guide Catheters Manufacturing Base, Sales Area and Its Competitors

Table 84. Terumo Micro Guide Catheters Product Portfolios and Specifications

Table 85. Terumo Micro Guide Catheters Sales (K MT), Revenue (\$ Million), Price (USD/MT) and Gross Margin (2019-2024)

Table 86. Terumo Main Business

Table 87. Terumo Latest Developments

Table 88. Medtronic Minimally Invasive Therapies Basic Information, Micro Guide

Catheters Manufacturing Base, Sales Area and Its Competitors

Table 89. Medtronic Minimally Invasive Therapies Micro Guide Catheters Product Portfolios and Specifications

Table 90. Medtronic Minimally Invasive Therapies Micro Guide Catheters Sales (K MT),

Revenue (\$ Million), Price (USD/MT) and Gross Margin (2019-2024)

Table 91. Medtronic Minimally Invasive Therapies Main Business

Table 92. Medtronic Minimally Invasive Therapies Latest Developments

Table 93. Asahi Intecc Basic Information, Micro Guide Catheters Manufacturing Base, Sales Area and Its Competitors

Table 94. Asahi Intecc Micro Guide Catheters Product Portfolios and Specifications

Table 95. Asahi Intecc Micro Guide Catheters Sales (K MT), Revenue (\$ Million), Price (USD/MT) and Gross Margin (2019-2024)

Table 96. Asahi Intecc Main Business

Table 97. Asahi Intecc Latest Developments

Table 98. Integer Basic Information, Micro Guide Catheters Manufacturing Base, Sales Area and Its Competitors

Table 99. Integer Micro Guide Catheters Product Portfolios and Specifications

Table 100. Integer Micro Guide Catheters Sales (K MT), Revenue (\$ Million), Price (USD/MT) and Gross Margin (2019-2024)

Table 101. Integer Main Business

Table 102. Integer Latest Developments

Table 103. Boston Scientific Basic Information, Micro Guide Catheters Manufacturing



Base, Sales Area and Its Competitors

Table 104. Boston Scientific Micro Guide Catheters Product Portfolios and Specifications

Table 105. Boston Scientific Micro Guide Catheters Sales (K MT), Revenue (\$ Million),

Price (USD/MT) and Gross Margin (2019-2024)

Table 106. Boston Scientific Main Business

Table 107. Boston Scientific Latest Developments

Table 108. Philips Basic Information, Micro Guide Catheters Manufacturing Base, Sales Area and Its Competitors

Table 109. Philips Micro Guide Catheters Product Portfolios and Specifications

Table 110. Philips Micro Guide Catheters Sales (K MT), Revenue (\$ Million), Price

(USD/MT) and Gross Margin (2019-2024)

Table 111. Philips Main Business

Table 112. Philips Latest Developments

Table 113. Merit Medical Basic Information, Micro Guide Catheters Manufacturing Base,

Sales Area and Its Competitors

Table 114. Merit Medical Micro Guide Catheters Product Portfolios and Specifications

Table 115. Merit Medical Micro Guide Catheters Sales (K MT), Revenue (\$ Million),

Price (USD/MT) and Gross Margin (2019-2024)

Table 116. Merit Medical Main Business

Table 117. Merit Medical Latest Developments

Table 118. Cook Medical Basic Information, Micro Guide Catheters Manufacturing

Base, Sales Area and Its Competitors

Table 119. Cook Medical Micro Guide Catheters Product Portfolios and Specifications

Table 120. Cook Medical Micro Guide Catheters Sales (K MT), Revenue (\$ Million),

Price (USD/MT) and Gross Margin (2019-2024)

Table 121. Cook Medical Main Business

Table 122. Cook Medical Latest Developments

Table 123. Intra special catheters Basic Information, Micro Guide Catheters

Manufacturing Base, Sales Area and Its Competitors

Table 124. Intra special catheters Micro Guide Catheters Product Portfolios and Specifications

Table 125. Intra special catheters Micro Guide Catheters Sales (K MT), Revenue (\$

Million), Price (USD/MT) and Gross Margin (2019-2024)

Table 126. Intra special catheters Main Business

Table 127. Intra special catheters Latest Developments

Table 128. Penumbra Basic Information, Micro Guide Catheters Manufacturing Base,

Sales Area and Its Competitors

Table 129. Penumbra Micro Guide Catheters Product Portfolios and Specifications



Table 130. Penumbra Micro Guide Catheters Sales (K MT), Revenue (\$ Million), Price (USD/MT) and Gross Margin (2019-2024)

Table 131. Penumbra Main Business

Table 132. Penumbra Latest Developments



List Of Figures

LIST OF FIGURES

- Figure 1. Picture of Micro Guide Catheters
- Figure 2. Micro Guide Catheters Report Years Considered
- Figure 3. Research Objectives
- Figure 4. Research Methodology
- Figure 5. Research Process and Data Source
- Figure 6. Global Micro Guide Catheters Sales Growth Rate 2019-2030 (K MT)
- Figure 7. Global Micro Guide Catheters Revenue Growth Rate 2019-2030 (\$ Millions)
- Figure 8. Micro Guide Catheters Sales by Region (2019, 2023 & 2030) & (\$ Millions)
- Figure 9. Product Picture of Diversion Micro Guide Catheters
- Figure 10. Product Picture of Wire Micro Guide Catheters
- Figure 11. Global Micro Guide Catheters Sales Market Share by Type in 2023
- Figure 12. Global Micro Guide Catheters Revenue Market Share by Type (2019-2024)
- Figure 13. Micro Guide Catheters Consumed in Hospitals
- Figure 14. Global Micro Guide Catheters Market: Hospitals (2019-2024) & (K MT)
- Figure 15. Micro Guide Catheters Consumed in Specialty clinics
- Figure 16. Global Micro Guide Catheters Market: Specialty clinics (2019-2024) & (K MT)
- Figure 17. Micro Guide Catheters Consumed in Ambulatory surgery centers
- Figure 18. Global Micro Guide Catheters Market: Ambulatory surgery centers (2019-2024) & (K MT)
- Figure 19. Global Micro Guide Catheters Sales Market Share by Application (2023)
- Figure 20. Global Micro Guide Catheters Revenue Market Share by Application in 2023
- Figure 21. Micro Guide Catheters Sales Market by Company in 2023 (K MT)
- Figure 22. Global Micro Guide Catheters Sales Market Share by Company in 2023
- Figure 23. Micro Guide Catheters Revenue Market by Company in 2023 (\$ Million)
- Figure 24. Global Micro Guide Catheters Revenue Market Share by Company in 2023
- Figure 25. Global Micro Guide Catheters Sales Market Share by Geographic Region (2019-2024)
- Figure 26. Global Micro Guide Catheters Revenue Market Share by Geographic Region in 2023
- Figure 27. Americas Micro Guide Catheters Sales 2019-2024 (K MT)
- Figure 28. Americas Micro Guide Catheters Revenue 2019-2024 (\$ Millions)
- Figure 29. APAC Micro Guide Catheters Sales 2019-2024 (K MT)
- Figure 30. APAC Micro Guide Catheters Revenue 2019-2024 (\$ Millions)
- Figure 31. Europe Micro Guide Catheters Sales 2019-2024 (K MT)
- Figure 32. Europe Micro Guide Catheters Revenue 2019-2024 (\$ Millions)



- Figure 33. Middle East & Africa Micro Guide Catheters Sales 2019-2024 (K MT)
- Figure 34. Middle East & Africa Micro Guide Catheters Revenue 2019-2024 (\$ Millions)
- Figure 35. Americas Micro Guide Catheters Sales Market Share by Country in 2023
- Figure 36. Americas Micro Guide Catheters Revenue Market Share by Country in 2023
- Figure 37. Americas Micro Guide Catheters Sales Market Share by Type (2019-2024)
- Figure 38. Americas Micro Guide Catheters Sales Market Share by Application (2019-2024)
- Figure 39. United States Micro Guide Catheters Revenue Growth 2019-2024 (\$ Millions)
- Figure 40. Canada Micro Guide Catheters Revenue Growth 2019-2024 (\$ Millions)
- Figure 41. Mexico Micro Guide Catheters Revenue Growth 2019-2024 (\$ Millions)
- Figure 42. Brazil Micro Guide Catheters Revenue Growth 2019-2024 (\$ Millions)
- Figure 43. APAC Micro Guide Catheters Sales Market Share by Region in 2023
- Figure 44. APAC Micro Guide Catheters Revenue Market Share by Regions in 2023
- Figure 45. APAC Micro Guide Catheters Sales Market Share by Type (2019-2024)
- Figure 46. APAC Micro Guide Catheters Sales Market Share by Application (2019-2024)
- Figure 47. China Micro Guide Catheters Revenue Growth 2019-2024 (\$ Millions)
- Figure 48. Japan Micro Guide Catheters Revenue Growth 2019-2024 (\$ Millions)
- Figure 49. South Korea Micro Guide Catheters Revenue Growth 2019-2024 (\$ Millions)
- Figure 50. Southeast Asia Micro Guide Catheters Revenue Growth 2019-2024 (\$ Millions)
- Figure 51. India Micro Guide Catheters Revenue Growth 2019-2024 (\$ Millions)
- Figure 52. Australia Micro Guide Catheters Revenue Growth 2019-2024 (\$ Millions)
- Figure 53. China Taiwan Micro Guide Catheters Revenue Growth 2019-2024 (\$ Millions)
- Figure 54. Europe Micro Guide Catheters Sales Market Share by Country in 2023
- Figure 55. Europe Micro Guide Catheters Revenue Market Share by Country in 2023
- Figure 56. Europe Micro Guide Catheters Sales Market Share by Type (2019-2024)
- Figure 57. Europe Micro Guide Catheters Sales Market Share by Application (2019-2024)
- Figure 58. Germany Micro Guide Catheters Revenue Growth 2019-2024 (\$ Millions)
- Figure 59. France Micro Guide Catheters Revenue Growth 2019-2024 (\$ Millions)
- Figure 60. UK Micro Guide Catheters Revenue Growth 2019-2024 (\$ Millions)
- Figure 61. Italy Micro Guide Catheters Revenue Growth 2019-2024 (\$ Millions)
- Figure 62. Russia Micro Guide Catheters Revenue Growth 2019-2024 (\$ Millions)
- Figure 63. Middle East & Africa Micro Guide Catheters Sales Market Share by Country in 2023
- Figure 64. Middle East & Africa Micro Guide Catheters Revenue Market Share by



Country in 2023

Figure 65. Middle East & Africa Micro Guide Catheters Sales Market Share by Type (2019-2024)

Figure 66. Middle East & Africa Micro Guide Catheters Sales Market Share by Application (2019-2024)

Figure 67. Egypt Micro Guide Catheters Revenue Growth 2019-2024 (\$ Millions)

Figure 68. South Africa Micro Guide Catheters Revenue Growth 2019-2024 (\$ Millions)

Figure 69. Israel Micro Guide Catheters Revenue Growth 2019-2024 (\$ Millions)

Figure 70. Turkey Micro Guide Catheters Revenue Growth 2019-2024 (\$ Millions)

Figure 71. GCC Country Micro Guide Catheters Revenue Growth 2019-2024 (\$ Millions)

Figure 72. Manufacturing Cost Structure Analysis of Micro Guide Catheters in 2023

Figure 73. Manufacturing Process Analysis of Micro Guide Catheters

Figure 74. Industry Chain Structure of Micro Guide Catheters

Figure 75. Channels of Distribution

Figure 76. Global Micro Guide Catheters Sales Market Forecast by Region (2025-2030)

Figure 77. Global Micro Guide Catheters Revenue Market Share Forecast by Region (2025-2030)

Figure 78. Global Micro Guide Catheters Sales Market Share Forecast by Type (2025-2030)

Figure 79. Global Micro Guide Catheters Revenue Market Share Forecast by Type (2025-2030)

Figure 80. Global Micro Guide Catheters Sales Market Share Forecast by Application (2025-2030)

Figure 81. Global Micro Guide Catheters Revenue Market Share Forecast by Application (2025-2030)



I would like to order

Product name: Global Micro Guide Catheters Market Growth 2024-2030
Product link: https://marketpublishers.com/r/G71E5167E5BEN.html

Price: US\$ 3,660.00 (Single User License / Electronic Delivery)

If you want to order Corporate License or Hard Copy, please, contact our Customer

Service:

info@marketpublishers.com

Payment

To pay by Credit Card (Visa, MasterCard, American Express, PayPal), please, click button on product page https://marketpublishers.com/r/G71E5167E5BEN.html

To pay by Wire Transfer, please, fill in your contact details in the form below:

First name:	
Last name:	
Email:	
Company:	
Address:	
City:	
Zip code:	
Country:	
Tel:	
Fax:	
Your message:	
	**All fields are required
	Custumer signature

Please, note that by ordering from marketpublishers.com you are agreeing to our Terms & Conditions at https://marketpublishers.com/docs/terms.html

To place an order via fax simply print this form, fill in the information below and fax the completed form to +44 20 7900 3970