

# Global Metallurgy Rotary Kiln Market Growth 2024-2030

https://marketpublishers.com/r/G0D3FBEBFF5FEN.html

Date: June 2024

Pages: 133

Price: US\$ 3,660.00 (Single User License)

ID: G0D3FBEBFF5FEN

# **Abstracts**

The report requires updating with new data and is sent in 48 hours after order is placed.

According to our LPI (LP Information) latest study, the global Metallurgy Rotary Kiln market size was valued at US\$ million in 2023. With growing demand in downstream market, the Metallurgy Rotary Kiln is forecast to a readjusted size of US\$ million by 2030 with a CAGR of % during review period.

The research report highlights the growth potential of the global Metallurgy Rotary Kiln market. Metallurgy Rotary Kiln are expected to show stable growth in the future market. However, product differentiation, reducing costs, and supply chain optimization remain crucial for the widespread adoption of Metallurgy Rotary Kiln. Market players need to invest in research and development, forge strategic partnerships, and align their offerings with evolving consumer preferences to capitalize on the immense opportunities presented by the Metallurgy Rotary Kiln market.

#### Key Features:

The report on Metallurgy Rotary Kiln market reflects various aspects and provide valuable insights into the industry.

Market Size and Growth: The research report provide an overview of the current size and growth of the Metallurgy Rotary Kiln market. It may include historical data, market segmentation by Type (e.g., Less than 2000ton/day, 2000-5000ton/day), and regional breakdowns.

Market Drivers and Challenges: The report can identify and analyse the factors driving



the growth of the Metallurgy Rotary Kiln market, such as government regulations, environmental concerns, technological advancements, and changing consumer preferences. It can also highlight the challenges faced by the industry, including infrastructure limitations, range anxiety, and high upfront costs.

Competitive Landscape: The research report provides analysis of the competitive landscape within the Metallurgy Rotary Kiln market. It includes profiles of key players, their market share, strategies, and product offerings. The report can also highlight emerging players and their potential impact on the market.

Technological Developments: The research report can delve into the latest technological developments in the Metallurgy Rotary Kiln industry. This include advancements in Metallurgy Rotary Kiln technology, Metallurgy Rotary Kiln new entrants, Metallurgy Rotary Kiln new investment, and other innovations that are shaping the future of Metallurgy Rotary Kiln.

Downstream Procumbent Preference: The report can shed light on customer procumbent behaviour and adoption trends in the Metallurgy Rotary Kiln market. It includes factors influencing customer 'purchasing decisions, preferences for Metallurgy Rotary Kiln product.

Government Policies and Incentives: The research report analyse the impact of government policies and incentives on the Metallurgy Rotary Kiln market. This may include an assessment of regulatory frameworks, subsidies, tax incentives, and other measures aimed at promoting Metallurgy Rotary Kiln market. The report also evaluates the effectiveness of these policies in driving market growth.

Environmental Impact and Sustainability: The research report assess the environmental impact and sustainability aspects of the Metallurgy Rotary Kiln market.

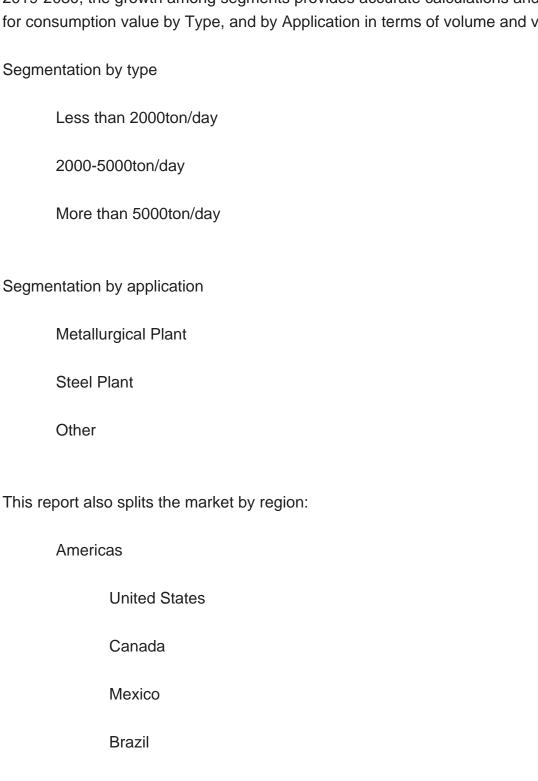
Market Forecasts and Future Outlook: Based on the analysis conducted, the research report provide market forecasts and outlook for the Metallurgy Rotary Kiln industry. This includes projections of market size, growth rates, regional trends, and predictions on technological advancements and policy developments.

Recommendations and Opportunities: The report conclude with recommendations for industry stakeholders, policymakers, and investors. It highlights potential opportunities for market players to capitalize on emerging trends, overcome challenges, and contribute to the growth and development of the Metallurgy Rotary Kiln market.



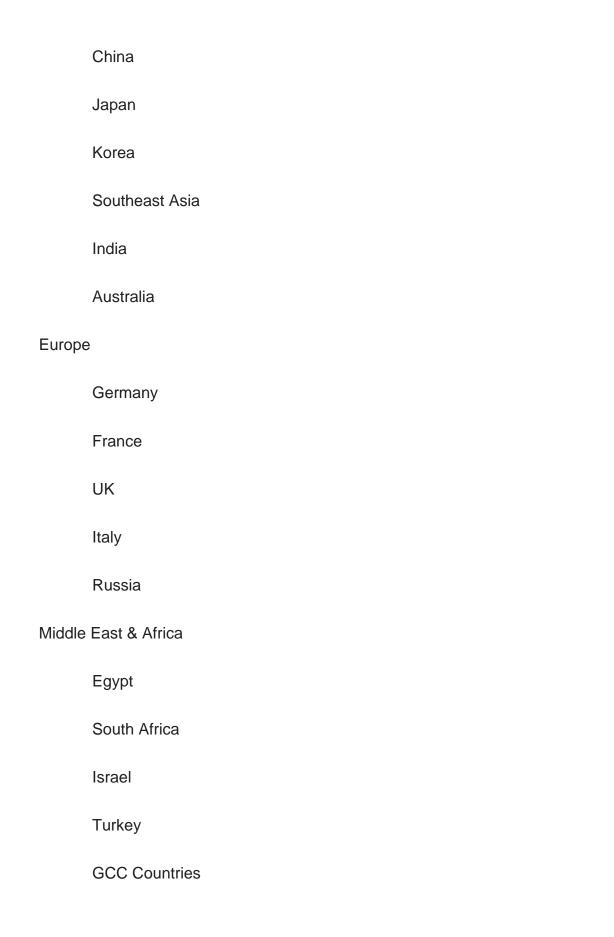
# Market Segmentation:

Metallurgy Rotary Kiln market is split by Type and by Application. For the period 2019-2030, the growth among segments provides accurate calculations and forecasts for consumption value by Type, and by Application in terms of volume and value.



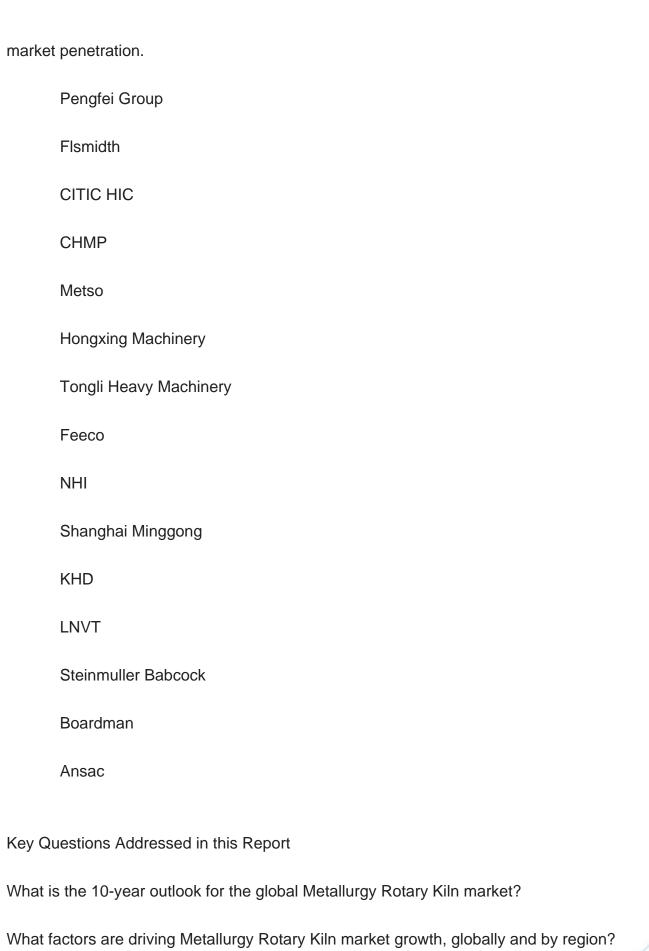
**APAC** 





The below companies that are profiled have been selected based on inputs gathered from primary experts and analyzing the company's coverage, product portfolio, its







Which technologies are poised for the fastest growth by market and region?

How do Metallurgy Rotary Kiln market opportunities vary by end market size?

How does Metallurgy Rotary Kiln break out type, application?



# **Contents**

#### 1 SCOPE OF THE REPORT

- 1.1 Market Introduction
- 1.2 Years Considered
- 1.3 Research Objectives
- 1.4 Market Research Methodology
- 1.5 Research Process and Data Source
- 1.6 Economic Indicators
- 1.7 Currency Considered
- 1.8 Market Estimation Caveats

#### **2 EXECUTIVE SUMMARY**

- 2.1 World Market Overview
  - 2.1.1 Global Metallurgy Rotary Kiln Annual Sales 2019-2030
- 2.1.2 World Current & Future Analysis for Metallurgy Rotary Kiln by Geographic Region, 2019, 2023 & 2030
- 2.1.3 World Current & Future Analysis for Metallurgy Rotary Kiln by Country/Region, 2019, 2023 & 2030
- 2.2 Metallurgy Rotary Kiln Segment by Type
  - 2.2.1 Less than 2000ton/day
  - 2.2.2 2000-5000ton/day
  - 2.2.3 More than 5000ton/day
- 2.3 Metallurgy Rotary Kiln Sales by Type
  - 2.3.1 Global Metallurgy Rotary Kiln Sales Market Share by Type (2019-2024)
  - 2.3.2 Global Metallurgy Rotary Kiln Revenue and Market Share by Type (2019-2024)
  - 2.3.3 Global Metallurgy Rotary Kiln Sale Price by Type (2019-2024)
- 2.4 Metallurgy Rotary Kiln Segment by Application
  - 2.4.1 Metallurgical Plant
  - 2.4.2 Steel Plant
  - 2.4.3 Other
- 2.5 Metallurgy Rotary Kiln Sales by Application
- 2.5.1 Global Metallurgy Rotary Kiln Sale Market Share by Application (2019-2024)
- 2.5.2 Global Metallurgy Rotary Kiln Revenue and Market Share by Application (2019-2024)
  - 2.5.3 Global Metallurgy Rotary Kiln Sale Price by Application (2019-2024)



#### 3 GLOBAL METALLURGY ROTARY KILN BY COMPANY

- 3.1 Global Metallurgy Rotary Kiln Breakdown Data by Company
  - 3.1.1 Global Metallurgy Rotary Kiln Annual Sales by Company (2019-2024)
  - 3.1.2 Global Metallurgy Rotary Kiln Sales Market Share by Company (2019-2024)
- 3.2 Global Metallurgy Rotary Kiln Annual Revenue by Company (2019-2024)
  - 3.2.1 Global Metallurgy Rotary Kiln Revenue by Company (2019-2024)
- 3.2.2 Global Metallurgy Rotary Kiln Revenue Market Share by Company (2019-2024)
- 3.3 Global Metallurgy Rotary Kiln Sale Price by Company
- 3.4 Key Manufacturers Metallurgy Rotary Kiln Producing Area Distribution, Sales Area, Product Type
  - 3.4.1 Key Manufacturers Metallurgy Rotary Kiln Product Location Distribution
  - 3.4.2 Players Metallurgy Rotary Kiln Products Offered
- 3.5 Market Concentration Rate Analysis
  - 3.5.1 Competition Landscape Analysis
  - 3.5.2 Concentration Ratio (CR3, CR5 and CR10) & (2019-2024)
- 3.6 New Products and Potential Entrants
- 3.7 Mergers & Acquisitions, Expansion

# 4 WORLD HISTORIC REVIEW FOR METALLURGY ROTARY KILN BY GEOGRAPHIC REGION

- 4.1 World Historic Metallurgy Rotary Kiln Market Size by Geographic Region (2019-2024)
- 4.1.1 Global Metallurgy Rotary Kiln Annual Sales by Geographic Region (2019-2024)
- 4.1.2 Global Metallurgy Rotary Kiln Annual Revenue by Geographic Region (2019-2024)
- 4.2 World Historic Metallurgy Rotary Kiln Market Size by Country/Region (2019-2024)
- 4.2.1 Global Metallurgy Rotary Kiln Annual Sales by Country/Region (2019-2024)
- 4.2.2 Global Metallurgy Rotary Kiln Annual Revenue by Country/Region (2019-2024)
- 4.3 Americas Metallurgy Rotary Kiln Sales Growth
- 4.4 APAC Metallurgy Rotary Kiln Sales Growth
- 4.5 Europe Metallurgy Rotary Kiln Sales Growth
- 4.6 Middle East & Africa Metallurgy Rotary Kiln Sales Growth

#### **5 AMERICAS**

- 5.1 Americas Metallurgy Rotary Kiln Sales by Country
  - 5.1.1 Americas Metallurgy Rotary Kiln Sales by Country (2019-2024)



- 5.1.2 Americas Metallurgy Rotary Kiln Revenue by Country (2019-2024)
- 5.2 Americas Metallurgy Rotary Kiln Sales by Type
- 5.3 Americas Metallurgy Rotary Kiln Sales by Application
- 5.4 United States
- 5.5 Canada
- 5.6 Mexico
- 5.7 Brazil

#### 6 APAC

- 6.1 APAC Metallurgy Rotary Kiln Sales by Region
- 6.1.1 APAC Metallurgy Rotary Kiln Sales by Region (2019-2024)
- 6.1.2 APAC Metallurgy Rotary Kiln Revenue by Region (2019-2024)
- 6.2 APAC Metallurgy Rotary Kiln Sales by Type
- 6.3 APAC Metallurgy Rotary Kiln Sales by Application
- 6.4 China
- 6.5 Japan
- 6.6 South Korea
- 6.7 Southeast Asia
- 6.8 India
- 6.9 Australia
- 6.10 China Taiwan

#### **7 EUROPE**

- 7.1 Europe Metallurgy Rotary Kiln by Country
  - 7.1.1 Europe Metallurgy Rotary Kiln Sales by Country (2019-2024)
  - 7.1.2 Europe Metallurgy Rotary Kiln Revenue by Country (2019-2024)
- 7.2 Europe Metallurgy Rotary Kiln Sales by Type
- 7.3 Europe Metallurgy Rotary Kiln Sales by Application
- 7.4 Germany
- 7.5 France
- 7.6 UK
- 7.7 Italy
- 7.8 Russia

#### **8 MIDDLE EAST & AFRICA**

8.1 Middle East & Africa Metallurgy Rotary Kiln by Country



- 8.1.1 Middle East & Africa Metallurgy Rotary Kiln Sales by Country (2019-2024)
- 8.1.2 Middle East & Africa Metallurgy Rotary Kiln Revenue by Country (2019-2024)
- 8.2 Middle East & Africa Metallurgy Rotary Kiln Sales by Type
- 8.3 Middle East & Africa Metallurgy Rotary Kiln Sales by Application
- 8.4 Egypt
- 8.5 South Africa
- 8.6 Israel
- 8.7 Turkey
- 8.8 GCC Countries

### 9 MARKET DRIVERS, CHALLENGES AND TRENDS

- 9.1 Market Drivers & Growth Opportunities
- 9.2 Market Challenges & Risks
- 9.3 Industry Trends

#### 10 MANUFACTURING COST STRUCTURE ANALYSIS

- 10.1 Raw Material and Suppliers
- 10.2 Manufacturing Cost Structure Analysis of Metallurgy Rotary Kiln
- 10.3 Manufacturing Process Analysis of Metallurgy Rotary Kiln
- 10.4 Industry Chain Structure of Metallurgy Rotary Kiln

#### 11 MARKETING, DISTRIBUTORS AND CUSTOMER

- 11.1 Sales Channel
  - 11.1.1 Direct Channels
  - 11.1.2 Indirect Channels
- 11.2 Metallurgy Rotary Kiln Distributors
- 11.3 Metallurgy Rotary Kiln Customer

# 12 WORLD FORECAST REVIEW FOR METALLURGY ROTARY KILN BY GEOGRAPHIC REGION

- 12.1 Global Metallurgy Rotary Kiln Market Size Forecast by Region
  - 12.1.1 Global Metallurgy Rotary Kiln Forecast by Region (2025-2030)
  - 12.1.2 Global Metallurgy Rotary Kiln Annual Revenue Forecast by Region (2025-2030)
- 12.2 Americas Forecast by Country
- 12.3 APAC Forecast by Region



- 12.4 Europe Forecast by Country
- 12.5 Middle East & Africa Forecast by Country
- 12.6 Global Metallurgy Rotary Kiln Forecast by Type
- 12.7 Global Metallurgy Rotary Kiln Forecast by Application

#### 13 KEY PLAYERS ANALYSIS

- 13.1 Pengfei Group
  - 13.1.1 Pengfei Group Company Information
  - 13.1.2 Pengfei Group Metallurgy Rotary Kiln Product Portfolios and Specifications
- 13.1.3 Pengfei Group Metallurgy Rotary Kiln Sales, Revenue, Price and Gross Margin (2019-2024)
  - 13.1.4 Pengfei Group Main Business Overview
  - 13.1.5 Pengfei Group Latest Developments
- 13.2 Flsmidth
  - 13.2.1 Flsmidth Company Information
  - 13.2.2 Flsmidth Metallurgy Rotary Kiln Product Portfolios and Specifications
- 13.2.3 Flsmidth Metallurgy Rotary Kiln Sales, Revenue, Price and Gross Margin (2019-2024)
  - 13.2.4 Flsmidth Main Business Overview
  - 13.2.5 Flsmidth Latest Developments
- 13.3 CITIC HIC
  - 13.3.1 CITIC HIC Company Information
  - 13.3.2 CITIC HIC Metallurgy Rotary Kiln Product Portfolios and Specifications
- 13.3.3 CITIC HIC Metallurgy Rotary Kiln Sales, Revenue, Price and Gross Margin (2019-2024)
  - 13.3.4 CITIC HIC Main Business Overview
  - 13.3.5 CITIC HIC Latest Developments
- 13.4 CHMP
  - 13.4.1 CHMP Company Information
  - 13.4.2 CHMP Metallurgy Rotary Kiln Product Portfolios and Specifications
- 13.4.3 CHMP Metallurgy Rotary Kiln Sales, Revenue, Price and Gross Margin (2019-2024)
  - 13.4.4 CHMP Main Business Overview
  - 13.4.5 CHMP Latest Developments
- 13.5 Metso
  - 13.5.1 Metso Company Information
  - 13.5.2 Metso Metallurgy Rotary Kiln Product Portfolios and Specifications
  - 13.5.3 Metso Metallurgy Rotary Kiln Sales, Revenue, Price and Gross Margin



#### (2019-2024)

- 13.5.4 Metso Main Business Overview
- 13.5.5 Metso Latest Developments
- 13.6 Hongxing Machinery
- 13.6.1 Hongxing Machinery Company Information
- 13.6.2 Hongxing Machinery Metallurgy Rotary Kiln Product Portfolios and Specifications
- 13.6.3 Hongxing Machinery Metallurgy Rotary Kiln Sales, Revenue, Price and Gross Margin (2019-2024)
  - 13.6.4 Hongxing Machinery Main Business Overview
  - 13.6.5 Hongxing Machinery Latest Developments
- 13.7 Tongli Heavy Machinery
  - 13.7.1 Tongli Heavy Machinery Company Information
- 13.7.2 Tongli Heavy Machinery Metallurgy Rotary Kiln Product Portfolios and Specifications
- 13.7.3 Tongli Heavy Machinery Metallurgy Rotary Kiln Sales, Revenue, Price and Gross Margin (2019-2024)
  - 13.7.4 Tongli Heavy Machinery Main Business Overview
  - 13.7.5 Tongli Heavy Machinery Latest Developments
- 13.8 Feeco
  - 13.8.1 Feeco Company Information
  - 13.8.2 Feeco Metallurgy Rotary Kiln Product Portfolios and Specifications
- 13.8.3 Feeco Metallurgy Rotary Kiln Sales, Revenue, Price and Gross Margin (2019-2024)
  - 13.8.4 Feeco Main Business Overview
  - 13.8.5 Feeco Latest Developments
- 13.9 NHI
  - 13.9.1 NHI Company Information
  - 13.9.2 NHI Metallurgy Rotary Kiln Product Portfolios and Specifications
- 13.9.3 NHI Metallurgy Rotary Kiln Sales, Revenue, Price and Gross Margin (2019-2024)
  - 13.9.4 NHI Main Business Overview
  - 13.9.5 NHI Latest Developments
- 13.10 Shanghai Minggong
  - 13.10.1 Shanghai Minggong Company Information
- 13.10.2 Shanghai Minggong Metallurgy Rotary Kiln Product Portfolios and Specifications
- 13.10.3 Shanghai Minggong Metallurgy Rotary Kiln Sales, Revenue, Price and Gross Margin (2019-2024)



- 13.10.4 Shanghai Minggong Main Business Overview
- 13.10.5 Shanghai Minggong Latest Developments
- 13.11 KHD
  - 13.11.1 KHD Company Information
  - 13.11.2 KHD Metallurgy Rotary Kiln Product Portfolios and Specifications
- 13.11.3 KHD Metallurgy Rotary Kiln Sales, Revenue, Price and Gross Margin (2019-2024)
  - 13.11.4 KHD Main Business Overview
- 13.11.5 KHD Latest Developments
- 13.12 LNVT
- 13.12.1 LNVT Company Information
- 13.12.2 LNVT Metallurgy Rotary Kiln Product Portfolios and Specifications
- 13.12.3 LNVT Metallurgy Rotary Kiln Sales, Revenue, Price and Gross Margin (2019-2024)
  - 13.12.4 LNVT Main Business Overview
  - 13.12.5 LNVT Latest Developments
- 13.13 Steinmuller Babcock
  - 13.13.1 Steinmuller Babcock Company Information
- 13.13.2 Steinmuller Babcock Metallurgy Rotary Kiln Product Portfolios and Specifications
- 13.13.3 Steinmuller Babcock Metallurgy Rotary Kiln Sales, Revenue, Price and Gross Margin (2019-2024)
  - 13.13.4 Steinmuller Babcock Main Business Overview
  - 13.13.5 Steinmuller Babcock Latest Developments
- 13.14 Boardman
  - 13.14.1 Boardman Company Information
  - 13.14.2 Boardman Metallurgy Rotary Kiln Product Portfolios and Specifications
- 13.14.3 Boardman Metallurgy Rotary Kiln Sales, Revenue, Price and Gross Margin (2019-2024)
  - 13.14.4 Boardman Main Business Overview
  - 13.14.5 Boardman Latest Developments
- 13.15 Ansac
  - 13.15.1 Ansac Company Information
  - 13.15.2 Ansac Metallurgy Rotary Kiln Product Portfolios and Specifications
- 13.15.3 Ansac Metallurgy Rotary Kiln Sales, Revenue, Price and Gross Margin (2019-2024)
  - 13.15.4 Ansac Main Business Overview
  - 13.15.5 Ansac Latest Developments



# 14 RESEARCH FINDINGS AND CONCLUSION



# **List Of Tables**

#### LIST OF TABLES

- Table 1. Metallurgy Rotary Kiln Annual Sales CAGR by Geographic Region (2019, 2023
- & 2030) & (\$ millions)
- Table 2. Metallurgy Rotary Kiln Annual Sales CAGR by Country/Region (2019, 2023 &
- 2030) & (\$ millions)
- Table 3. Major Players of Less than 2000ton/day
- Table 4. Major Players of 2000-5000ton/day
- Table 5. Major Players of More than 5000ton/day
- Table 6. Global Metallurgy Rotary Kiln Sales by Type (2019-2024) & (Units)
- Table 7. Global Metallurgy Rotary Kiln Sales Market Share by Type (2019-2024)
- Table 8. Global Metallurgy Rotary Kiln Revenue by Type (2019-2024) & (\$ million)
- Table 9. Global Metallurgy Rotary Kiln Revenue Market Share by Type (2019-2024)
- Table 10. Global Metallurgy Rotary Kiln Sale Price by Type (2019-2024) & (US\$/Unit)
- Table 11. Global Metallurgy Rotary Kiln Sales by Application (2019-2024) & (Units)
- Table 12. Global Metallurgy Rotary Kiln Sales Market Share by Application (2019-2024)
- Table 13. Global Metallurgy Rotary Kiln Revenue by Application (2019-2024)
- Table 14. Global Metallurgy Rotary Kiln Revenue Market Share by Application (2019-2024)
- Table 15. Global Metallurgy Rotary Kiln Sale Price by Application (2019-2024) & (US\$/Unit)
- Table 16. Global Metallurgy Rotary Kiln Sales by Company (2019-2024) & (Units)
- Table 17. Global Metallurgy Rotary Kiln Sales Market Share by Company (2019-2024)
- Table 18. Global Metallurgy Rotary Kiln Revenue by Company (2019-2024) (\$ Millions)
- Table 19. Global Metallurgy Rotary Kiln Revenue Market Share by Company (2019-2024)
- Table 20. Global Metallurgy Rotary Kiln Sale Price by Company (2019-2024) & (US\$/Unit)
- Table 21. Key Manufacturers Metallurgy Rotary Kiln Producing Area Distribution and Sales Area
- Table 22. Players Metallurgy Rotary Kiln Products Offered
- Table 23. Metallurgy Rotary Kiln Concentration Ratio (CR3, CR5 and CR10) & (2019-2024)
- Table 24. New Products and Potential Entrants
- Table 25. Mergers & Acquisitions, Expansion
- Table 26. Global Metallurgy Rotary Kiln Sales by Geographic Region (2019-2024) & (Units)



- Table 27. Global Metallurgy Rotary Kiln Sales Market Share Geographic Region (2019-2024)
- Table 28. Global Metallurgy Rotary Kiln Revenue by Geographic Region (2019-2024) & (\$ millions)
- Table 29. Global Metallurgy Rotary Kiln Revenue Market Share by Geographic Region (2019-2024)
- Table 30. Global Metallurgy Rotary Kiln Sales by Country/Region (2019-2024) & (Units)
- Table 31. Global Metallurgy Rotary Kiln Sales Market Share by Country/Region (2019-2024)
- Table 32. Global Metallurgy Rotary Kiln Revenue by Country/Region (2019-2024) & (\$ millions)
- Table 33. Global Metallurgy Rotary Kiln Revenue Market Share by Country/Region (2019-2024)
- Table 34. Americas Metallurgy Rotary Kiln Sales by Country (2019-2024) & (Units)
- Table 35. Americas Metallurgy Rotary Kiln Sales Market Share by Country (2019-2024)
- Table 36. Americas Metallurgy Rotary Kiln Revenue by Country (2019-2024) & (\$ Millions)
- Table 37. Americas Metallurgy Rotary Kiln Revenue Market Share by Country (2019-2024)
- Table 38. Americas Metallurgy Rotary Kiln Sales by Type (2019-2024) & (Units)
- Table 39. Americas Metallurgy Rotary Kiln Sales by Application (2019-2024) & (Units)
- Table 40. APAC Metallurgy Rotary Kiln Sales by Region (2019-2024) & (Units)
- Table 41. APAC Metallurgy Rotary Kiln Sales Market Share by Region (2019-2024)
- Table 42. APAC Metallurgy Rotary Kiln Revenue by Region (2019-2024) & (\$ Millions)
- Table 43. APAC Metallurgy Rotary Kiln Revenue Market Share by Region (2019-2024)
- Table 44. APAC Metallurgy Rotary Kiln Sales by Type (2019-2024) & (Units)
- Table 45. APAC Metallurgy Rotary Kiln Sales by Application (2019-2024) & (Units)
- Table 46. Europe Metallurgy Rotary Kiln Sales by Country (2019-2024) & (Units)
- Table 47. Europe Metallurgy Rotary Kiln Sales Market Share by Country (2019-2024)
- Table 48. Europe Metallurgy Rotary Kiln Revenue by Country (2019-2024) & (\$ Millions)
- Table 49. Europe Metallurgy Rotary Kiln Revenue Market Share by Country (2019-2024)
- Table 50. Europe Metallurgy Rotary Kiln Sales by Type (2019-2024) & (Units)
- Table 51. Europe Metallurgy Rotary Kiln Sales by Application (2019-2024) & (Units)
- Table 52. Middle East & Africa Metallurgy Rotary Kiln Sales by Country (2019-2024) & (Units)
- Table 53. Middle East & Africa Metallurgy Rotary Kiln Sales Market Share by Country (2019-2024)
- Table 54. Middle East & Africa Metallurgy Rotary Kiln Revenue by Country (2019-2024)



- & (\$ Millions)
- Table 55. Middle East & Africa Metallurgy Rotary Kiln Revenue Market Share by Country (2019-2024)
- Table 56. Middle East & Africa Metallurgy Rotary Kiln Sales by Type (2019-2024) & (Units)
- Table 57. Middle East & Africa Metallurgy Rotary Kiln Sales by Application (2019-2024) & (Units)
- Table 58. Key Market Drivers & Growth Opportunities of Metallurgy Rotary Kiln
- Table 59. Key Market Challenges & Risks of Metallurgy Rotary Kiln
- Table 60. Key Industry Trends of Metallurgy Rotary Kiln
- Table 61. Metallurgy Rotary Kiln Raw Material
- Table 62. Key Suppliers of Raw Materials
- Table 63. Metallurgy Rotary Kiln Distributors List
- Table 64. Metallurgy Rotary Kiln Customer List
- Table 65. Global Metallurgy Rotary Kiln Sales Forecast by Region (2025-2030) & (Units)
- Table 66. Global Metallurgy Rotary Kiln Revenue Forecast by Region (2025-2030) & (\$ millions)
- Table 67. Americas Metallurgy Rotary Kiln Sales Forecast by Country (2025-2030) & (Units)
- Table 68. Americas Metallurgy Rotary Kiln Revenue Forecast by Country (2025-2030) & (\$ millions)
- Table 69. APAC Metallurgy Rotary Kiln Sales Forecast by Region (2025-2030) & (Units)
- Table 70. APAC Metallurgy Rotary Kiln Revenue Forecast by Region (2025-2030) & (\$ millions)
- Table 71. Europe Metallurgy Rotary Kiln Sales Forecast by Country (2025-2030) & (Units)
- Table 72. Europe Metallurgy Rotary Kiln Revenue Forecast by Country (2025-2030) & (\$ millions)
- Table 73. Middle East & Africa Metallurgy Rotary Kiln Sales Forecast by Country (2025-2030) & (Units)
- Table 74. Middle East & Africa Metallurgy Rotary Kiln Revenue Forecast by Country (2025-2030) & (\$ millions)
- Table 75. Global Metallurgy Rotary Kiln Sales Forecast by Type (2025-2030) & (Units)
- Table 76. Global Metallurgy Rotary Kiln Revenue Forecast by Type (2025-2030) & (\$ Millions)
- Table 77. Global Metallurgy Rotary Kiln Sales Forecast by Application (2025-2030) & (Units)
- Table 78. Global Metallurgy Rotary Kiln Revenue Forecast by Application (2025-2030)



& (\$ Millions)

Table 79. Pengfei Group Basic Information, Metallurgy Rotary Kiln Manufacturing Base, Sales Area and Its Competitors

Table 80. Pengfei Group Metallurgy Rotary Kiln Product Portfolios and Specifications

Table 81. Pengfei Group Metallurgy Rotary Kiln Sales (Units), Revenue (\$ Million), Price (US\$/Unit) and Gross Margin (2019-2024)

Table 82. Pengfei Group Main Business

Table 83. Pengfei Group Latest Developments

Table 84. Flsmidth Basic Information, Metallurgy Rotary Kiln Manufacturing Base, Sales Area and Its Competitors

Table 85. Flsmidth Metallurgy Rotary Kiln Product Portfolios and Specifications

Table 86. Flsmidth Metallurgy Rotary Kiln Sales (Units), Revenue (\$ Million), Price (US\$/Unit) and Gross Margin (2019-2024)

Table 87. Flsmidth Main Business

Table 88. Flsmidth Latest Developments

Table 89. CITIC HIC Basic Information, Metallurgy Rotary Kiln Manufacturing Base,

Sales Area and Its Competitors

Table 90. CITIC HIC Metallurgy Rotary Kiln Product Portfolios and Specifications

Table 91. CITIC HIC Metallurgy Rotary Kiln Sales (Units), Revenue (\$ Million), Price (US\$/Unit) and Gross Margin (2019-2024)

Table 92. CITIC HIC Main Business

Table 93. CITIC HIC Latest Developments

Table 94. CHMP Basic Information, Metallurgy Rotary Kiln Manufacturing Base, Sales Area and Its Competitors

Table 95. CHMP Metallurgy Rotary Kiln Product Portfolios and Specifications

Table 96. CHMP Metallurgy Rotary Kiln Sales (Units), Revenue (\$ Million), Price (US\$/Unit) and Gross Margin (2019-2024)

Table 97. CHMP Main Business

Table 98. CHMP Latest Developments

Table 99. Metso Basic Information, Metallurgy Rotary Kiln Manufacturing Base, Sales Area and Its Competitors

Table 100. Metso Metallurgy Rotary Kiln Product Portfolios and Specifications

Table 101. Metso Metallurgy Rotary Kiln Sales (Units), Revenue (\$ Million), Price (US\$/Unit) and Gross Margin (2019-2024)

Table 102. Metso Main Business

Table 103. Metso Latest Developments

Table 104. Hongxing Machinery Basic Information, Metallurgy Rotary Kiln

Manufacturing Base, Sales Area and Its Competitors

Table 105. Hongxing Machinery Metallurgy Rotary Kiln Product Portfolios and



# Specifications

Table 106. Hongxing Machinery Metallurgy Rotary Kiln Sales (Units), Revenue (\$

Million), Price (US\$/Unit) and Gross Margin (2019-2024)

Table 107. Hongxing Machinery Main Business

Table 108. Hongxing Machinery Latest Developments

Table 109. Tongli Heavy Machinery Basic Information, Metallurgy Rotary Kiln

Manufacturing Base, Sales Area and Its Competitors

Table 110. Tongli Heavy Machinery Metallurgy Rotary Kiln Product Portfolios and Specifications

Table 111. Tongli Heavy Machinery Metallurgy Rotary Kiln Sales (Units), Revenue (\$

Million), Price (US\$/Unit) and Gross Margin (2019-2024)

Table 112. Tongli Heavy Machinery Main Business

Table 113. Tongli Heavy Machinery Latest Developments

Table 114. Feeco Basic Information, Metallurgy Rotary Kiln Manufacturing Base, Sales Area and Its Competitors

Table 115. Feeco Metallurgy Rotary Kiln Product Portfolios and Specifications

Table 116. Feeco Metallurgy Rotary Kiln Sales (Units), Revenue (\$ Million), Price

(US\$/Unit) and Gross Margin (2019-2024)

Table 117. Feeco Main Business

Table 118. Feeco Latest Developments

Table 119. NHI Basic Information, Metallurgy Rotary Kiln Manufacturing Base, Sales Area and Its Competitors

Table 120. NHI Metallurgy Rotary Kiln Product Portfolios and Specifications

Table 121. NHI Metallurgy Rotary Kiln Sales (Units), Revenue (\$ Million), Price

(US\$/Unit) and Gross Margin (2019-2024)

Table 122. NHI Main Business

Table 123. NHI Latest Developments

Table 124. Shanghai Minggong Basic Information, Metallurgy Rotary Kiln Manufacturing

Base, Sales Area and Its Competitors

Table 125. Shanghai Minggong Metallurgy Rotary Kiln Product Portfolios and

Specifications

Table 126. Shanghai Minggong Metallurgy Rotary Kiln Sales (Units), Revenue (\$

Million), Price (US\$/Unit) and Gross Margin (2019-2024)

Table 127. Shanghai Minggong Main Business

Table 128. Shanghai Minggong Latest Developments

Table 129. KHD Basic Information, Metallurgy Rotary Kiln Manufacturing Base, Sales

Area and Its Competitors

Table 130. KHD Metallurgy Rotary Kiln Product Portfolios and Specifications

Table 131. KHD Metallurgy Rotary Kiln Sales (Units), Revenue (\$ Million), Price



(US\$/Unit) and Gross Margin (2019-2024)

Table 132. KHD Main Business

Table 133. KHD Latest Developments

Table 134. LNVT Basic Information, Metallurgy Rotary Kiln Manufacturing Base, Sales Area and Its Competitors

Table 135. LNVT Metallurgy Rotary Kiln Product Portfolios and Specifications

Table 136. LNVT Metallurgy Rotary Kiln Sales (Units), Revenue (\$ Million), Price

(US\$/Unit) and Gross Margin (2019-2024)

Table 137, LNVT Main Business

Table 138. LNVT Latest Developments

Table 139. Steinmuller Babcock Basic Information, Metallurgy Rotary Kiln

Manufacturing Base, Sales Area and Its Competitors

Table 140. Steinmuller Babcock Metallurgy Rotary Kiln Product Portfolios and Specifications

Table 141. Steinmuller Babcock Metallurgy Rotary Kiln Sales (Units), Revenue (\$

Million), Price (US\$/Unit) and Gross Margin (2019-2024)

Table 142. Steinmuller Babcock Main Business

Table 143. Steinmuller Babcock Latest Developments

Table 144. Boardman Basic Information, Metallurgy Rotary Kiln Manufacturing Base,

Sales Area and Its Competitors

Table 145. Boardman Metallurgy Rotary Kiln Product Portfolios and Specifications

Table 146. Boardman Metallurgy Rotary Kiln Sales (Units), Revenue (\$ Million), Price

(US\$/Unit) and Gross Margin (2019-2024)

Table 147. Boardman Main Business

Table 148. Boardman Latest Developments

Table 149. Ansac Basic Information, Metallurgy Rotary Kiln Manufacturing Base, Sales Area and Its Competitors

Table 150. Ansac Metallurgy Rotary Kiln Product Portfolios and Specifications

Table 151. Ansac Metallurgy Rotary Kiln Sales (Units), Revenue (\$ Million), Price

(US\$/Unit) and Gross Margin (2019-2024)

Table 152. Ansac Main Business

Table 153. Ansac Latest Developments



# **List Of Figures**

#### LIST OF FIGURES

- Figure 1. Picture of Metallurgy Rotary Kiln
- Figure 2. Metallurgy Rotary Kiln Report Years Considered
- Figure 3. Research Objectives
- Figure 4. Research Methodology
- Figure 5. Research Process and Data Source
- Figure 6. Global Metallurgy Rotary Kiln Sales Growth Rate 2019-2030 (Units)
- Figure 7. Global Metallurgy Rotary Kiln Revenue Growth Rate 2019-2030 (\$ Millions)
- Figure 8. Metallurgy Rotary Kiln Sales by Region (2019, 2023 & 2030) & (\$ Millions)
- Figure 9. Product Picture of Less than 2000ton/day
- Figure 10. Product Picture of 2000-5000ton/day
- Figure 11. Product Picture of More than 5000ton/day
- Figure 12. Global Metallurgy Rotary Kiln Sales Market Share by Type in 2023
- Figure 13. Global Metallurgy Rotary Kiln Revenue Market Share by Type (2019-2024)
- Figure 14. Metallurgy Rotary Kiln Consumed in Metallurgical Plant
- Figure 15. Global Metallurgy Rotary Kiln Market: Metallurgical Plant (2019-2024) & (Units)
- Figure 16. Metallurgy Rotary Kiln Consumed in Steel Plant
- Figure 17. Global Metallurgy Rotary Kiln Market: Steel Plant (2019-2024) & (Units)
- Figure 18. Metallurgy Rotary Kiln Consumed in Other
- Figure 19. Global Metallurgy Rotary Kiln Market: Other (2019-2024) & (Units)
- Figure 20. Global Metallurgy Rotary Kiln Sales Market Share by Application (2023)
- Figure 21. Global Metallurgy Rotary Kiln Revenue Market Share by Application in 2023
- Figure 22. Metallurgy Rotary Kiln Sales Market by Company in 2023 (Units)
- Figure 23. Global Metallurgy Rotary Kiln Sales Market Share by Company in 2023
- Figure 24. Metallurgy Rotary Kiln Revenue Market by Company in 2023 (\$ Million)
- Figure 25. Global Metallurgy Rotary Kiln Revenue Market Share by Company in 2023
- Figure 26. Global Metallurgy Rotary Kiln Sales Market Share by Geographic Region (2019-2024)
- Figure 27. Global Metallurgy Rotary Kiln Revenue Market Share by Geographic Region in 2023
- Figure 28. Americas Metallurgy Rotary Kiln Sales 2019-2024 (Units)
- Figure 29. Americas Metallurgy Rotary Kiln Revenue 2019-2024 (\$ Millions)
- Figure 30. APAC Metallurgy Rotary Kiln Sales 2019-2024 (Units)
- Figure 31. APAC Metallurgy Rotary Kiln Revenue 2019-2024 (\$ Millions)
- Figure 32. Europe Metallurgy Rotary Kiln Sales 2019-2024 (Units)



- Figure 33. Europe Metallurgy Rotary Kiln Revenue 2019-2024 (\$ Millions)
- Figure 34. Middle East & Africa Metallurgy Rotary Kiln Sales 2019-2024 (Units)
- Figure 35. Middle East & Africa Metallurgy Rotary Kiln Revenue 2019-2024 (\$ Millions)
- Figure 36. Americas Metallurgy Rotary Kiln Sales Market Share by Country in 2023
- Figure 37. Americas Metallurgy Rotary Kiln Revenue Market Share by Country in 2023
- Figure 38. Americas Metallurgy Rotary Kiln Sales Market Share by Type (2019-2024)
- Figure 39. Americas Metallurgy Rotary Kiln Sales Market Share by Application (2019-2024)
- Figure 40. United States Metallurgy Rotary Kiln Revenue Growth 2019-2024 (\$ Millions)
- Figure 41. Canada Metallurgy Rotary Kiln Revenue Growth 2019-2024 (\$ Millions)
- Figure 42. Mexico Metallurgy Rotary Kiln Revenue Growth 2019-2024 (\$ Millions)
- Figure 43. Brazil Metallurgy Rotary Kiln Revenue Growth 2019-2024 (\$ Millions)
- Figure 44. APAC Metallurgy Rotary Kiln Sales Market Share by Region in 2023
- Figure 45. APAC Metallurgy Rotary Kiln Revenue Market Share by Regions in 2023
- Figure 46. APAC Metallurgy Rotary Kiln Sales Market Share by Type (2019-2024)
- Figure 47. APAC Metallurgy Rotary Kiln Sales Market Share by Application (2019-2024)
- Figure 48. China Metallurgy Rotary Kiln Revenue Growth 2019-2024 (\$ Millions)
- Figure 49. Japan Metallurgy Rotary Kiln Revenue Growth 2019-2024 (\$ Millions)
- Figure 50. South Korea Metallurgy Rotary Kiln Revenue Growth 2019-2024 (\$ Millions)
- Figure 51. Southeast Asia Metallurgy Rotary Kiln Revenue Growth 2019-2024 (\$ Millions)
- Figure 52. India Metallurgy Rotary Kiln Revenue Growth 2019-2024 (\$ Millions)
- Figure 53. Australia Metallurgy Rotary Kiln Revenue Growth 2019-2024 (\$ Millions)
- Figure 54. China Taiwan Metallurgy Rotary Kiln Revenue Growth 2019-2024 (\$ Millions)
- Figure 55. Europe Metallurgy Rotary Kiln Sales Market Share by Country in 2023
- Figure 56. Europe Metallurgy Rotary Kiln Revenue Market Share by Country in 2023
- Figure 57. Europe Metallurgy Rotary Kiln Sales Market Share by Type (2019-2024)
- Figure 58. Europe Metallurgy Rotary Kiln Sales Market Share by Application (2019-2024)
- Figure 59. Germany Metallurgy Rotary Kiln Revenue Growth 2019-2024 (\$ Millions)
- Figure 60. France Metallurgy Rotary Kiln Revenue Growth 2019-2024 (\$ Millions)
- Figure 61. UK Metallurgy Rotary Kiln Revenue Growth 2019-2024 (\$ Millions)
- Figure 62. Italy Metallurgy Rotary Kiln Revenue Growth 2019-2024 (\$ Millions)
- Figure 63. Russia Metallurgy Rotary Kiln Revenue Growth 2019-2024 (\$ Millions)
- Figure 64. Middle East & Africa Metallurgy Rotary Kiln Sales Market Share by Country in 2023
- Figure 65. Middle East & Africa Metallurgy Rotary Kiln Revenue Market Share by Country in 2023
- Figure 66. Middle East & Africa Metallurgy Rotary Kiln Sales Market Share by Type



(2019-2024)

Figure 67. Middle East & Africa Metallurgy Rotary Kiln Sales Market Share by Application (2019-2024)

Figure 68. Egypt Metallurgy Rotary Kiln Revenue Growth 2019-2024 (\$ Millions)

Figure 69. South Africa Metallurgy Rotary Kiln Revenue Growth 2019-2024 (\$ Millions)

Figure 70. Israel Metallurgy Rotary Kiln Revenue Growth 2019-2024 (\$ Millions)

Figure 71. Turkey Metallurgy Rotary Kiln Revenue Growth 2019-2024 (\$ Millions)

Figure 72. GCC Country Metallurgy Rotary Kiln Revenue Growth 2019-2024 (\$ Millions)

Figure 73. Manufacturing Cost Structure Analysis of Metallurgy Rotary Kiln in 2023

Figure 74. Manufacturing Process Analysis of Metallurgy Rotary Kiln

Figure 75. Industry Chain Structure of Metallurgy Rotary Kiln

Figure 76. Channels of Distribution

Figure 77. Global Metallurgy Rotary Kiln Sales Market Forecast by Region (2025-2030)

Figure 78. Global Metallurgy Rotary Kiln Revenue Market Share Forecast by Region (2025-2030)

Figure 79. Global Metallurgy Rotary Kiln Sales Market Share Forecast by Type (2025-2030)

Figure 80. Global Metallurgy Rotary Kiln Revenue Market Share Forecast by Type (2025-2030)

Figure 81. Global Metallurgy Rotary Kiln Sales Market Share Forecast by Application (2025-2030)

Figure 82. Global Metallurgy Rotary Kiln Revenue Market Share Forecast by Application (2025-2030)



#### I would like to order

Product name: Global Metallurgy Rotary Kiln Market Growth 2024-2030 Product link: <a href="https://marketpublishers.com/r/G0D3FBEBFF5FEN.html">https://marketpublishers.com/r/G0D3FBEBFF5FEN.html</a>

Price: US\$ 3,660.00 (Single User License / Electronic Delivery)

If you want to order Corporate License or Hard Copy, please, contact our Customer

Service:

info@marketpublishers.com

# **Payment**

To pay by Credit Card (Visa, MasterCard, American Express, PayPal), please, click button on product page <a href="https://marketpublishers.com/r/G0D3FBEBFF5FEN.html">https://marketpublishers.com/r/G0D3FBEBFF5FEN.html</a>

To pay by Wire Transfer, please, fill in your contact details in the form below:

First name:	
Last name:	
Email:	
Company:	
Address:	
City:	
Zip code:	
Country:	
Tel:	
Fax:	
Your message:	
	**All fields are required
	Custumer signature

Please, note that by ordering from marketpublishers.com you are agreeing to our Terms & Conditions at <a href="https://marketpublishers.com/docs/terms.html">https://marketpublishers.com/docs/terms.html</a>

To place an order via fax simply print this form, fill in the information below and fax the completed form to +44 20 7900 3970