

Global Metal Induction Hardening Systems Market Growth 2024-2030

https://marketpublishers.com/r/GB7AAB10AD61EN.html

Date: June 2024

Pages: 112

Price: US\$ 3,660.00 (Single User License)

ID: GB7AAB10AD61EN

Abstracts

The report requires updating with new data and is sent in 48 hours after order is placed.

The Hardening Machinery are device used for hardening that is a type of surface hardening in which a metal part is induction-heated and then quenched. The quenched metal undergoes a martensitic transformation, increasing the hardness and brittleness of the part. Hardening is used to selectively harden areas of a part or assembly without affecting the properties of the part as a whole. This report studies Metal Induction Hardening systems.

The global Metal Induction Hardening Systems market size is projected to grow from US\$ million in 2024 to US\$ million in 2030; it is expected to grow at a CAGR of %from 2024 to 2030.

LP Information, Inc. (LPI) 'newest research report, the "Metal Induction Hardening Systems Industry Forecast" looks at past sales and reviews total world Metal Induction Hardening Systems sales in 2023, providing a comprehensive analysis by region and market sector of projected Metal Induction Hardening Systems sales for 2024 through 2030. With Metal Induction Hardening Systems sales broken down by region, market sector and sub-sector, this report provides a detailed analysis in US\$ millions of the world Metal Induction Hardening Systems industry.

This Insight Report provides a comprehensive analysis of the global Metal Induction Hardening Systems landscape and highlights key trends related to product segmentation, company formation, revenue, and market share, latest development, and M&A activity. This report also analyzes the strategies of leading global companies with a focus on Metal Induction Hardening Systems portfolios and capabilities, market entry



strategies, market positions, and geographic footprints, to better understand these firms' unique position in an accelerating global Metal Induction Hardening Systems market.

This Insight Report evaluates the key market trends, drivers, and affecting factors shaping the global outlook for Metal Induction Hardening Systems and breaks down the forecast by Type, by Application, geography, and market size to highlight emerging pockets of opportunity. With a transparent methodology based on hundreds of bottom-up qualitative and quantitative market inputs, this study forecast offers a highly nuanced view of the current state and future trajectory in the global Metal Induction Hardening Systems.

United States market for Metal Induction Hardening Systems is estimated to increase from US\$ million in 2023 to US\$ million by 2030, at a CAGR of % from 2024 through 2030.

China market for Metal Induction Hardening Systems is estimated to increase from US\$ million in 2023 to US\$ million by 2030, at a CAGR of % from 2024 through 2030.

Europe market for Metal Induction Hardening Systems is estimated to increase from US\$ million in 2023 to US\$ million by 2030, at a CAGR of % from 2024 through 2030.

Global key Metal Induction Hardening Systems players cover EMA Indutec, Denki Kogyo, ENRX (EFD Induction), Inductotherm, Fuji Electronic, etc. In terms of revenue, the global two largest companies occupied for a share nearly

% in 2023.

This report presents a comprehensive overview, market shares, and growth opportunities of Metal Induction Hardening Systems market by product type, application, key manufacturers and key regions and countries.

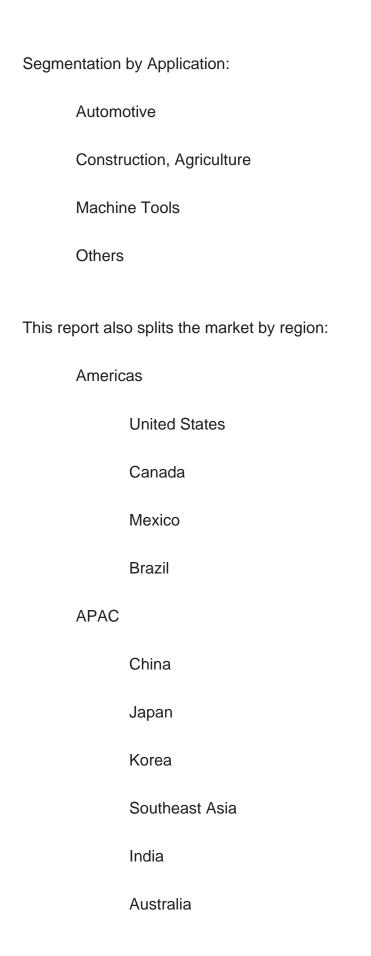
Segmentation by Type:

Horizontal

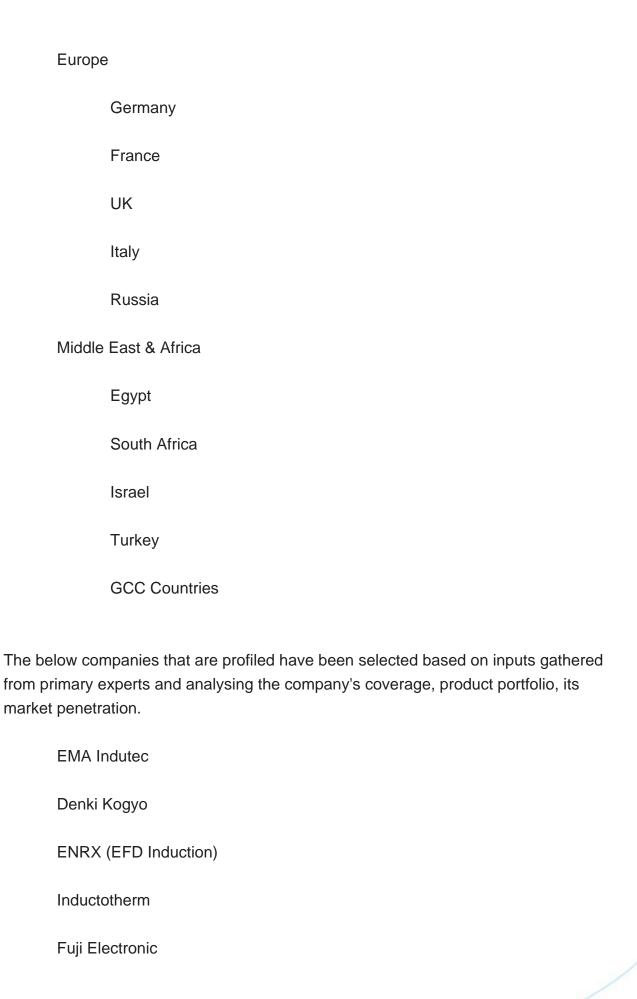
Vertical

Others

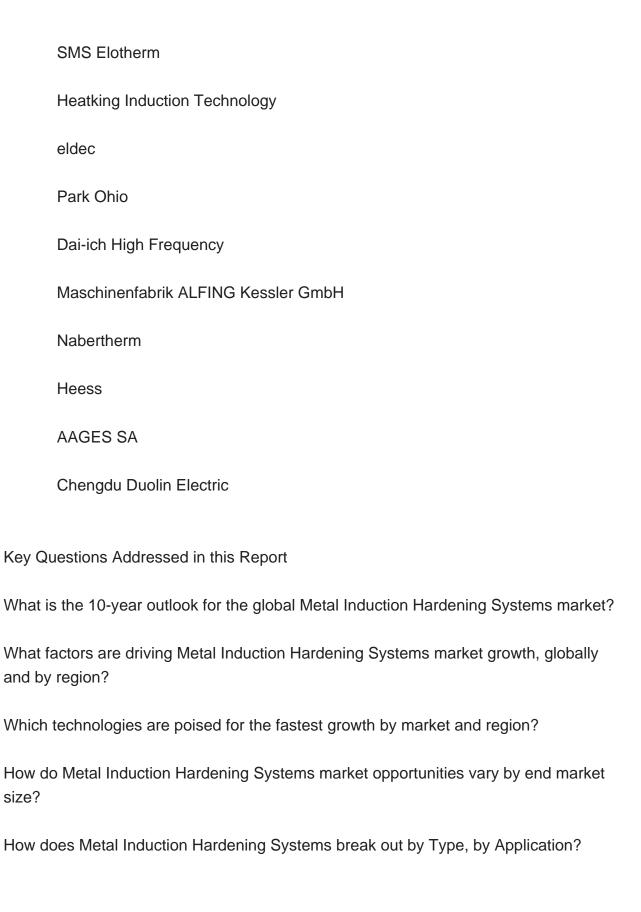














Contents

1 SCOPE OF THE REPORT

- 1.1 Market Introduction
- 1.2 Years Considered
- 1.3 Research Objectives
- 1.4 Market Research Methodology
- 1.5 Research Process and Data Source
- 1.6 Economic Indicators
- 1.7 Currency Considered
- 1.8 Market Estimation Caveats

2 EXECUTIVE SUMMARY

- 2.1 World Market Overview
 - 2.1.1 Global Metal Induction Hardening Systems Annual Sales 2019-2030
- 2.1.2 World Current & Future Analysis for Metal Induction Hardening Systems by Geographic Region, 2019, 2023 & 2030
- 2.1.3 World Current & Future Analysis for Metal Induction Hardening Systems by Country/Region, 2019, 2023 & 2030
- 2.2 Metal Induction Hardening Systems Segment by Type
 - 2.2.1 Horizontal
 - 2.2.2 Vertical
 - 2.2.3 Others
- 2.3 Metal Induction Hardening Systems Sales by Type
- 2.3.1 Global Metal Induction Hardening Systems Sales Market Share by Type (2019-2024)
- 2.3.2 Global Metal Induction Hardening Systems Revenue and Market Share by Type (2019-2024)
 - 2.3.3 Global Metal Induction Hardening Systems Sale Price by Type (2019-2024)
- 2.4 Metal Induction Hardening Systems Segment by Application
 - 2.4.1 Automotive
 - 2.4.2 Construction, Agriculture
 - 2.4.3 Machine Tools
 - 2.4.4 Others
- 2.5 Metal Induction Hardening Systems Sales by Application
- 2.5.1 Global Metal Induction Hardening Systems Sale Market Share by Application (2019-2024)



- 2.5.2 Global Metal Induction Hardening Systems Revenue and Market Share by Application (2019-2024)
- 2.5.3 Global Metal Induction Hardening Systems Sale Price by Application (2019-2024)

3 GLOBAL BY COMPANY

- 3.1 Global Metal Induction Hardening Systems Breakdown Data by Company
- 3.1.1 Global Metal Induction Hardening Systems Annual Sales by Company (2019-2024)
- 3.1.2 Global Metal Induction Hardening Systems Sales Market Share by Company (2019-2024)
- 3.2 Global Metal Induction Hardening Systems Annual Revenue by Company (2019-2024)
 - 3.2.1 Global Metal Induction Hardening Systems Revenue by Company (2019-2024)
- 3.2.2 Global Metal Induction Hardening Systems Revenue Market Share by Company (2019-2024)
- 3.3 Global Metal Induction Hardening Systems Sale Price by Company
- 3.4 Key Manufacturers Metal Induction Hardening Systems Producing Area Distribution, Sales Area, Product Type
- 3.4.1 Key Manufacturers Metal Induction Hardening Systems Product Location Distribution
- 3.4.2 Players Metal Induction Hardening Systems Products Offered
- 3.5 Market Concentration Rate Analysis
 - 3.5.1 Competition Landscape Analysis
 - 3.5.2 Concentration Ratio (CR3, CR5 and CR10) & (2019-2024)
- 3.6 New Products and Potential Entrants
- 3.7 Market M&A Activity & Strategy

4 WORLD HISTORIC REVIEW FOR METAL INDUCTION HARDENING SYSTEMS BY GEOGRAPHIC REGION

- 4.1 World Historic Metal Induction Hardening Systems Market Size by Geographic Region (2019-2024)
- 4.1.1 Global Metal Induction Hardening Systems Annual Sales by Geographic Region (2019-2024)
- 4.1.2 Global Metal Induction Hardening Systems Annual Revenue by Geographic Region (2019-2024)
- 4.2 World Historic Metal Induction Hardening Systems Market Size by Country/Region



(2019-2024)

- 4.2.1 Global Metal Induction Hardening Systems Annual Sales by Country/Region (2019-2024)
- 4.2.2 Global Metal Induction Hardening Systems Annual Revenue by Country/Region (2019-2024)
- 4.3 Americas Metal Induction Hardening Systems Sales Growth
- 4.4 APAC Metal Induction Hardening Systems Sales Growth
- 4.5 Europe Metal Induction Hardening Systems Sales Growth
- 4.6 Middle East & Africa Metal Induction Hardening Systems Sales Growth

5 AMERICAS

- 5.1 Americas Metal Induction Hardening Systems Sales by Country
 - 5.1.1 Americas Metal Induction Hardening Systems Sales by Country (2019-2024)
 - 5.1.2 Americas Metal Induction Hardening Systems Revenue by Country (2019-2024)
- 5.2 Americas Metal Induction Hardening Systems Sales by Type (2019-2024)
- 5.3 Americas Metal Induction Hardening Systems Sales by Application (2019-2024)
- 5.4 United States
- 5.5 Canada
- 5.6 Mexico
- 5.7 Brazil

6 APAC

- 6.1 APAC Metal Induction Hardening Systems Sales by Region
 - 6.1.1 APAC Metal Induction Hardening Systems Sales by Region (2019-2024)
 - 6.1.2 APAC Metal Induction Hardening Systems Revenue by Region (2019-2024)
- 6.2 APAC Metal Induction Hardening Systems Sales by Type (2019-2024)
- 6.3 APAC Metal Induction Hardening Systems Sales by Application (2019-2024)
- 6.4 China
- 6.5 Japan
- 6.6 South Korea
- 6.7 Southeast Asia
- 6.8 India
- 6.9 Australia
- 6.10 China Taiwan

7 EUROPE



- 7.1 Europe Metal Induction Hardening Systems by Country
 - 7.1.1 Europe Metal Induction Hardening Systems Sales by Country (2019-2024)
 - 7.1.2 Europe Metal Induction Hardening Systems Revenue by Country (2019-2024)
- 7.2 Europe Metal Induction Hardening Systems Sales by Type (2019-2024)
- 7.3 Europe Metal Induction Hardening Systems Sales by Application (2019-2024)
- 7.4 Germany
- 7.5 France
- 7.6 UK
- 7.7 Italy
- 7.8 Russia

8 MIDDLE EAST & AFRICA

- 8.1 Middle East & Africa Metal Induction Hardening Systems by Country
- 8.1.1 Middle East & Africa Metal Induction Hardening Systems Sales by Country (2019-2024)
- 8.1.2 Middle East & Africa Metal Induction Hardening Systems Revenue by Country (2019-2024)
- 8.2 Middle East & Africa Metal Induction Hardening Systems Sales by Type (2019-2024)
- 8.3 Middle East & Africa Metal Induction Hardening Systems Sales by Application (2019-2024)
- 8.4 Egypt
- 8.5 South Africa
- 8.6 Israel
- 8.7 Turkey
- 8.8 GCC Countries

9 MARKET DRIVERS, CHALLENGES AND TRENDS

- 9.1 Market Drivers & Growth Opportunities
- 9.2 Market Challenges & Risks
- 9.3 Industry Trends

10 MANUFACTURING COST STRUCTURE ANALYSIS

- 10.1 Raw Material and Suppliers
- 10.2 Manufacturing Cost Structure Analysis of Metal Induction Hardening Systems
- 10.3 Manufacturing Process Analysis of Metal Induction Hardening Systems



10.4 Industry Chain Structure of Metal Induction Hardening Systems

11 MARKETING, DISTRIBUTORS AND CUSTOMER

- 11.1 Sales Channel
 - 11.1.1 Direct Channels
 - 11.1.2 Indirect Channels
- 11.2 Metal Induction Hardening Systems Distributors
- 11.3 Metal Induction Hardening Systems Customer

12 WORLD FORECAST REVIEW FOR METAL INDUCTION HARDENING SYSTEMS BY GEOGRAPHIC REGION

- 12.1 Global Metal Induction Hardening Systems Market Size Forecast by Region
 - 12.1.1 Global Metal Induction Hardening Systems Forecast by Region (2025-2030)
- 12.1.2 Global Metal Induction Hardening Systems Annual Revenue Forecast by Region (2025-2030)
- 12.2 Americas Forecast by Country (2025-2030)
- 12.3 APAC Forecast by Region (2025-2030)
- 12.4 Europe Forecast by Country (2025-2030)
- 12.5 Middle East & Africa Forecast by Country (2025-2030)
- 12.6 Global Metal Induction Hardening Systems Forecast by Type (2025-2030)
- 12.7 Global Metal Induction Hardening Systems Forecast by Application (2025-2030)

13 KEY PLAYERS ANALYSIS

- 13.1 EMA Indutec
 - 13.1.1 EMA Indutec Company Information
- 13.1.2 EMA Indutec Metal Induction Hardening Systems Product Portfolios and Specifications
- 13.1.3 EMA Indutec Metal Induction Hardening Systems Sales, Revenue, Price and Gross Margin (2019-2024)
 - 13.1.4 EMA Indutec Main Business Overview
 - 13.1.5 EMA Indutec Latest Developments
- 13.2 Denki Kogyo
 - 13.2.1 Denki Kogyo Company Information
- 13.2.2 Denki Kogyo Metal Induction Hardening Systems Product Portfolios and Specifications
- 13.2.3 Denki Kogyo Metal Induction Hardening Systems Sales, Revenue, Price and



- Gross Margin (2019-2024)
 - 13.2.4 Denki Kogyo Main Business Overview
 - 13.2.5 Denki Kogyo Latest Developments
- 13.3 ENRX (EFD Induction)
- 13.3.1 ENRX (EFD Induction) Company Information
- 13.3.2 ENRX (EFD Induction) Metal Induction Hardening Systems Product Portfolios and Specifications
- 13.3.3 ENRX (EFD Induction) Metal Induction Hardening Systems Sales, Revenue, Price and Gross Margin (2019-2024)
 - 13.3.4 ENRX (EFD Induction) Main Business Overview
 - 13.3.5 ENRX (EFD Induction) Latest Developments
- 13.4 Inductotherm
 - 13.4.1 Inductotherm Company Information
- 13.4.2 Inductotherm Metal Induction Hardening Systems Product Portfolios and Specifications
- 13.4.3 Inductotherm Metal Induction Hardening Systems Sales, Revenue, Price and Gross Margin (2019-2024)
 - 13.4.4 Inductotherm Main Business Overview
 - 13.4.5 Inductotherm Latest Developments
- 13.5 Fuji Electronic
 - 13.5.1 Fuji Electronic Company Information
- 13.5.2 Fuji Electronic Metal Induction Hardening Systems Product Portfolios and Specifications
- 13.5.3 Fuji Electronic Metal Induction Hardening Systems Sales, Revenue, Price and Gross Margin (2019-2024)
 - 13.5.4 Fuji Electronic Main Business Overview
 - 13.5.5 Fuji Electronic Latest Developments
- 13.6 SMS Elotherm
 - 13.6.1 SMS Elotherm Company Information
- 13.6.2 SMS Elotherm Metal Induction Hardening Systems Product Portfolios and Specifications
- 13.6.3 SMS Elotherm Metal Induction Hardening Systems Sales, Revenue, Price and Gross Margin (2019-2024)
 - 13.6.4 SMS Elotherm Main Business Overview
 - 13.6.5 SMS Elotherm Latest Developments
- 13.7 Heatking Induction Technology
 - 13.7.1 Heatking Induction Technology Company Information
- 13.7.2 Heatking Induction Technology Metal Induction Hardening Systems Product Portfolios and Specifications



- 13.7.3 Heatking Induction Technology Metal Induction Hardening Systems Sales, Revenue, Price and Gross Margin (2019-2024)
 - 13.7.4 Heatking Induction Technology Main Business Overview
 - 13.7.5 Heatking Induction Technology Latest Developments
- 13.8 eldec
 - 13.8.1 eldec Company Information
- 13.8.2 eldec Metal Induction Hardening Systems Product Portfolios and Specifications
- 13.8.3 eldec Metal Induction Hardening Systems Sales, Revenue, Price and Gross Margin (2019-2024)
 - 13.8.4 eldec Main Business Overview
 - 13.8.5 eldec Latest Developments
- 13.9 Park Ohio
- 13.9.1 Park Ohio Company Information
- 13.9.2 Park Ohio Metal Induction Hardening Systems Product Portfolios and Specifications
- 13.9.3 Park Ohio Metal Induction Hardening Systems Sales, Revenue, Price and Gross Margin (2019-2024)
 - 13.9.4 Park Ohio Main Business Overview
 - 13.9.5 Park Ohio Latest Developments
- 13.10 Dai-ich High Frequency
 - 13.10.1 Dai-ich High Frequency Company Information
- 13.10.2 Dai-ich High Frequency Metal Induction Hardening Systems Product Portfolios and Specifications
- 13.10.3 Dai-ich High Frequency Metal Induction Hardening Systems Sales, Revenue, Price and Gross Margin (2019-2024)
 - 13.10.4 Dai-ich High Frequency Main Business Overview
 - 13.10.5 Dai-ich High Frequency Latest Developments
- 13.11 Maschinenfabrik ALFING Kessler GmbH
 - 13.11.1 Maschinenfabrik ALFING Kessler GmbH Company Information
- 13.11.2 Maschinenfabrik ALFING Kessler GmbH Metal Induction Hardening Systems Product Portfolios and Specifications
- 13.11.3 Maschinenfabrik ALFING Kessler GmbH Metal Induction Hardening Systems Sales, Revenue, Price and Gross Margin (2019-2024)
 - 13.11.4 Maschinenfabrik ALFING Kessler GmbH Main Business Overview
 - 13.11.5 Maschinenfabrik ALFING Kessler GmbH Latest Developments
- 13.12 Nabertherm
 - 13.12.1 Nabertherm Company Information
- 13.12.2 Nabertherm Metal Induction Hardening Systems Product Portfolios and Specifications



- 13.12.3 Nabertherm Metal Induction Hardening Systems Sales, Revenue, Price and Gross Margin (2019-2024)
 - 13.12.4 Nabertherm Main Business Overview
 - 13.12.5 Nabertherm Latest Developments
- 13.13 Heess
 - 13.13.1 Heess Company Information
- 13.13.2 Heess Metal Induction Hardening Systems Product Portfolios and Specifications
- 13.13.3 Heess Metal Induction Hardening Systems Sales, Revenue, Price and Gross Margin (2019-2024)
 - 13.13.4 Heess Main Business Overview
 - 13.13.5 Heess Latest Developments
- 13.14 AAGES SA
 - 13.14.1 AAGES SA Company Information
- 13.14.2 AAGES SA Metal Induction Hardening Systems Product Portfolios and Specifications
- 13.14.3 AAGES SA Metal Induction Hardening Systems Sales, Revenue, Price and Gross Margin (2019-2024)
 - 13.14.4 AAGES SA Main Business Overview
 - 13.14.5 AAGES SA Latest Developments
- 13.15 Chengdu Duolin Electric
- 13.15.1 Chengdu Duolin Electric Company Information
- 13.15.2 Chengdu Duolin Electric Metal Induction Hardening Systems Product
- Portfolios and Specifications
- 13.15.3 Chengdu Duolin Electric Metal Induction Hardening Systems Sales, Revenue, Price and Gross Margin (2019-2024)
 - 13.15.4 Chengdu Duolin Electric Main Business Overview
 - 13.15.5 Chengdu Duolin Electric Latest Developments

14 RESEARCH FINDINGS AND CONCLUSION



List Of Tables

LIST OF TABLES

Table 1. Metal Induction Hardening Systems Annual Sales CAGR by Geographic Region (2019, 2023 & 2030) & (\$ millions)

Table 2. Metal Induction Hardening Systems Annual Sales CAGR by Country/Region (2019, 2023 & 2030) & (\$ millions)

Table 3. Major Players of Horizontal

Table 4. Major Players of Vertical

Table 5. Major Players of Others

Table 6. Global Metal Induction Hardening Systems Sales by Type (2019-2024) & (Units)

Table 7. Global Metal Induction Hardening Systems Sales Market Share by Type (2019-2024)

Table 8. Global Metal Induction Hardening Systems Revenue by Type (2019-2024) & (\$ million)

Table 9. Global Metal Induction Hardening Systems Revenue Market Share by Type (2019-2024)

Table 10. Global Metal Induction Hardening Systems Sale Price by Type (2019-2024) & (K US\$/Unit)

Table 11. Global Metal Induction Hardening Systems Sale by Application (2019-2024) & (Units)

Table 12. Global Metal Induction Hardening Systems Sale Market Share by Application (2019-2024)

Table 13. Global Metal Induction Hardening Systems Revenue by Application (2019-2024) & (\$ million)

Table 14. Global Metal Induction Hardening Systems Revenue Market Share by Application (2019-2024)

Table 15. Global Metal Induction Hardening Systems Sale Price by Application (2019-2024) & (K US\$/Unit)

Table 16. Global Metal Induction Hardening Systems Sales by Company (2019-2024) & (Units)

Table 17. Global Metal Induction Hardening Systems Sales Market Share by Company (2019-2024)

Table 18. Global Metal Induction Hardening Systems Revenue by Company (2019-2024) & (\$ millions)

Table 19. Global Metal Induction Hardening Systems Revenue Market Share by Company (2019-2024)



- Table 20. Global Metal Induction Hardening Systems Sale Price by Company (2019-2024) & (K US\$/Unit)
- Table 21. Key Manufacturers Metal Induction Hardening Systems Producing Area Distribution and Sales Area
- Table 22. Players Metal Induction Hardening Systems Products Offered
- Table 23. Metal Induction Hardening Systems Concentration Ratio (CR3, CR5 and CR10) & (2019-2024)
- Table 24. New Products and Potential Entrants
- Table 25. Market M&A Activity & Strategy
- Table 26. Global Metal Induction Hardening Systems Sales by Geographic Region (2019-2024) & (Units)
- Table 27. Global Metal Induction Hardening Systems Sales Market Share Geographic Region (2019-2024)
- Table 28. Global Metal Induction Hardening Systems Revenue by Geographic Region (2019-2024) & (\$ millions)
- Table 29. Global Metal Induction Hardening Systems Revenue Market Share by Geographic Region (2019-2024)
- Table 30. Global Metal Induction Hardening Systems Sales by Country/Region (2019-2024) & (Units)
- Table 31. Global Metal Induction Hardening Systems Sales Market Share by Country/Region (2019-2024)
- Table 32. Global Metal Induction Hardening Systems Revenue by Country/Region (2019-2024) & (\$ millions)
- Table 33. Global Metal Induction Hardening Systems Revenue Market Share by Country/Region (2019-2024)
- Table 34. Americas Metal Induction Hardening Systems Sales by Country (2019-2024) & (Units)
- Table 35. Americas Metal Induction Hardening Systems Sales Market Share by Country (2019-2024)
- Table 36. Americas Metal Induction Hardening Systems Revenue by Country (2019-2024) & (\$ millions)
- Table 37. Americas Metal Induction Hardening Systems Sales by Type (2019-2024) & (Units)
- Table 38. Americas Metal Induction Hardening Systems Sales by Application (2019-2024) & (Units)
- Table 39. APAC Metal Induction Hardening Systems Sales by Region (2019-2024) & (Units)
- Table 40. APAC Metal Induction Hardening Systems Sales Market Share by Region (2019-2024)



- Table 41. APAC Metal Induction Hardening Systems Revenue by Region (2019-2024) & (\$ millions)
- Table 42. APAC Metal Induction Hardening Systems Sales by Type (2019-2024) & (Units)
- Table 43. APAC Metal Induction Hardening Systems Sales by Application (2019-2024) & (Units)
- Table 44. Europe Metal Induction Hardening Systems Sales by Country (2019-2024) & (Units)
- Table 45. Europe Metal Induction Hardening Systems Revenue by Country (2019-2024) & (\$ millions)
- Table 46. Europe Metal Induction Hardening Systems Sales by Type (2019-2024) & (Units)
- Table 47. Europe Metal Induction Hardening Systems Sales by Application (2019-2024) & (Units)
- Table 48. Middle East & Africa Metal Induction Hardening Systems Sales by Country (2019-2024) & (Units)
- Table 49. Middle East & Africa Metal Induction Hardening Systems Revenue Market Share by Country (2019-2024)
- Table 50. Middle East & Africa Metal Induction Hardening Systems Sales by Type (2019-2024) & (Units)
- Table 51. Middle East & Africa Metal Induction Hardening Systems Sales by Application (2019-2024) & (Units)
- Table 52. Key Market Drivers & Growth Opportunities of Metal Induction Hardening Systems
- Table 53. Key Market Challenges & Risks of Metal Induction Hardening Systems
- Table 54. Key Industry Trends of Metal Induction Hardening Systems
- Table 55. Metal Induction Hardening Systems Raw Material
- Table 56. Key Suppliers of Raw Materials
- Table 57. Metal Induction Hardening Systems Distributors List
- Table 58. Metal Induction Hardening Systems Customer List
- Table 59. Global Metal Induction Hardening Systems Sales Forecast by Region (2025-2030) & (Units)
- Table 60. Global Metal Induction Hardening Systems Revenue Forecast by Region (2025-2030) & (\$ millions)
- Table 61. Americas Metal Induction Hardening Systems Sales Forecast by Country (2025-2030) & (Units)
- Table 62. Americas Metal Induction Hardening Systems Annual Revenue Forecast by Country (2025-2030) & (\$ millions)
- Table 63. APAC Metal Induction Hardening Systems Sales Forecast by Region



(2025-2030) & (Units)

Table 64. APAC Metal Induction Hardening Systems Annual Revenue Forecast by Region (2025-2030) & (\$ millions)

Table 65. Europe Metal Induction Hardening Systems Sales Forecast by Country (2025-2030) & (Units)

Table 66. Europe Metal Induction Hardening Systems Revenue Forecast by Country (2025-2030) & (\$ millions)

Table 67. Middle East & Africa Metal Induction Hardening Systems Sales Forecast by Country (2025-2030) & (Units)

Table 68. Middle East & Africa Metal Induction Hardening Systems Revenue Forecast by Country (2025-2030) & (\$ millions)

Table 69. Global Metal Induction Hardening Systems Sales Forecast by Type (2025-2030) & (Units)

Table 70. Global Metal Induction Hardening Systems Revenue Forecast by Type (2025-2030) & (\$ millions)

Table 71. Global Metal Induction Hardening Systems Sales Forecast by Application (2025-2030) & (Units)

Table 72. Global Metal Induction Hardening Systems Revenue Forecast by Application (2025-2030) & (\$ millions)

Table 73. EMA Indutec Basic Information, Metal Induction Hardening Systems Manufacturing Base, Sales Area and Its Competitors

Table 74. EMA Indutec Metal Induction Hardening Systems Product Portfolios and Specifications

Table 75. EMA Indutec Metal Induction Hardening Systems Sales (Units), Revenue (\$ Million), Price (K US\$/Unit) and Gross Margin (2019-2024)

Table 76. EMA Indutec Main Business

Table 77. EMA Indutec Latest Developments

Table 78. Denki Kogyo Basic Information, Metal Induction Hardening Systems Manufacturing Base, Sales Area and Its Competitors

Table 79. Denki Kogyo Metal Induction Hardening Systems Product Portfolios and Specifications

Table 80. Denki Kogyo Metal Induction Hardening Systems Sales (Units), Revenue (\$ Million), Price (K US\$/Unit) and Gross Margin (2019-2024)

Table 81. Denki Kogyo Main Business

Table 82. Denki Kogyo Latest Developments

Table 83. ENRX (EFD Induction) Basic Information, Metal Induction Hardening Systems Manufacturing Base, Sales Area and Its Competitors

Table 84. ENRX (EFD Induction) Metal Induction Hardening Systems Product Portfolios and Specifications



Table 85. ENRX (EFD Induction) Metal Induction Hardening Systems Sales (Units),

Revenue (\$ Million), Price (K US\$/Unit) and Gross Margin (2019-2024)

Table 86. ENRX (EFD Induction) Main Business

Table 87. ENRX (EFD Induction) Latest Developments

Table 88. Inductotherm Basic Information, Metal Induction Hardening Systems

Manufacturing Base, Sales Area and Its Competitors

Table 89. Inductotherm Metal Induction Hardening Systems Product Portfolios and Specifications

Table 90. Inductotherm Metal Induction Hardening Systems Sales (Units), Revenue (\$ Million), Price (K US\$/Unit) and Gross Margin (2019-2024)

Table 91. Inductotherm Main Business

Table 92. Inductotherm Latest Developments

Table 93. Fuji Electronic Basic Information, Metal Induction Hardening Systems

Manufacturing Base, Sales Area and Its Competitors

Table 94. Fuji Electronic Metal Induction Hardening Systems Product Portfolios and Specifications

Table 95. Fuji Electronic Metal Induction Hardening Systems Sales (Units), Revenue (\$ Million), Price (K US\$/Unit) and Gross Margin (2019-2024)

Table 96. Fuji Electronic Main Business

Table 97. Fuji Electronic Latest Developments

Table 98. SMS Elotherm Basic Information, Metal Induction Hardening Systems

Manufacturing Base, Sales Area and Its Competitors

Table 99. SMS Elotherm Metal Induction Hardening Systems Product Portfolios and Specifications

Table 100. SMS Elotherm Metal Induction Hardening Systems Sales (Units), Revenue (\$ Million), Price (K US\$/Unit) and Gross Margin (2019-2024)

Table 101. SMS Elotherm Main Business

Table 102. SMS Elotherm Latest Developments

Table 103. Heatking Induction Technology Basic Information, Metal Induction Hardening Systems Manufacturing Base, Sales Area and Its Competitors

Table 104. Heatking Induction Technology Metal Induction Hardening Systems Product Portfolios and Specifications

Table 105. Heatking Induction Technology Metal Induction Hardening Systems Sales (Units), Revenue (\$ Million), Price (K US\$/Unit) and Gross Margin (2019-2024)

Table 106. Heatking Induction Technology Main Business

Table 107. Heatking Induction Technology Latest Developments

Table 108. eldec Basic Information, Metal Induction Hardening Systems Manufacturing Base, Sales Area and Its Competitors

Table 109. eldec Metal Induction Hardening Systems Product Portfolios and



Specifications

Table 110. eldec Metal Induction Hardening Systems Sales (Units), Revenue (\$ Million),

Price (K US\$/Unit) and Gross Margin (2019-2024)

Table 111. eldec Main Business

Table 112. eldec Latest Developments

Table 113. Park Ohio Basic Information, Metal Induction Hardening Systems

Manufacturing Base, Sales Area and Its Competitors

Table 114. Park Ohio Metal Induction Hardening Systems Product Portfolios and Specifications

Table 115. Park Ohio Metal Induction Hardening Systems Sales (Units), Revenue (\$

Million), Price (K US\$/Unit) and Gross Margin (2019-2024)

Table 116. Park Ohio Main Business

Table 117. Park Ohio Latest Developments

Table 118. Dai-ich High Frequency Basic Information, Metal Induction Hardening

Systems Manufacturing Base, Sales Area and Its Competitors

Table 119. Dai-ich High Frequency Metal Induction Hardening Systems Product

Portfolios and Specifications

Table 120. Dai-ich High Frequency Metal Induction Hardening Systems Sales (Units),

Revenue (\$ Million), Price (K US\$/Unit) and Gross Margin (2019-2024)

Table 121. Dai-ich High Frequency Main Business

Table 122. Dai-ich High Frequency Latest Developments

Table 123. Maschinenfabrik ALFING Kessler GmbH Basic Information, Metal Induction

Hardening Systems Manufacturing Base, Sales Area and Its Competitors

Table 124. Maschinenfabrik ALFING Kessler GmbH Metal Induction Hardening

Systems Product Portfolios and Specifications

Table 125. Maschinenfabrik ALFING Kessler GmbH Metal Induction Hardening

Systems Sales (Units), Revenue (\$ Million), Price (K US\$/Unit) and Gross Margin (2019-2024)

Table 126. Maschinenfabrik ALFING Kessler GmbH Main Business

Table 127. Maschinenfabrik ALFING Kessler GmbH Latest Developments

Table 128. Nabertherm Basic Information, Metal Induction Hardening Systems

Manufacturing Base, Sales Area and Its Competitors

Table 129. Nabertherm Metal Induction Hardening Systems Product Portfolios and Specifications

Table 130. Nabertherm Metal Induction Hardening Systems Sales (Units), Revenue (\$

Million), Price (K US\$/Unit) and Gross Margin (2019-2024)

Table 131. Nabertherm Main Business

Table 132. Nabertherm Latest Developments

Table 133. Heess Basic Information, Metal Induction Hardening Systems Manufacturing



Base, Sales Area and Its Competitors

Table 134. Heess Metal Induction Hardening Systems Product Portfolios and Specifications

Table 135. Heess Metal Induction Hardening Systems Sales (Units), Revenue (\$ Million), Price (K US\$/Unit) and Gross Margin (2019-2024)

Table 136. Heess Main Business

Table 137. Heess Latest Developments

Table 138. AAGES SA Basic Information, Metal Induction Hardening Systems Manufacturing Base, Sales Area and Its Competitors

Table 139. AAGES SA Metal Induction Hardening Systems Product Portfolios and Specifications

Table 140. AAGES SA Metal Induction Hardening Systems Sales (Units), Revenue (\$ Million), Price (K US\$/Unit) and Gross Margin (2019-2024)

Table 141. AAGES SA Main Business

Table 142. AAGES SA Latest Developments

Table 143. Chengdu Duolin Electric Basic Information, Metal Induction Hardening Systems Manufacturing Base, Sales Area and Its Competitors

Table 144. Chengdu Duolin Electric Metal Induction Hardening Systems Product Portfolios and Specifications

Table 145. Chengdu Duolin Electric Metal Induction Hardening Systems Sales (Units), Revenue (\$ Million), Price (K US\$/Unit) and Gross Margin (2019-2024)

Table 146. Chengdu Duolin Electric Main Business

Table 147. Chengdu Duolin Electric Latest Developments



List Of Figures

LIST OF FIGURES

- Figure 1. Picture of Metal Induction Hardening Systems
- Figure 2. Metal Induction Hardening Systems Report Years Considered
- Figure 3. Research Objectives
- Figure 4. Research Methodology
- Figure 5. Research Process and Data Source
- Figure 6. Global Metal Induction Hardening Systems Sales Growth Rate 2019-2030 (Units)
- Figure 7. Global Metal Induction Hardening Systems Revenue Growth Rate 2019-2030 (\$ millions)
- Figure 8. Metal Induction Hardening Systems Sales by Geographic Region (2019, 2023 & 2030) & (\$ millions)
- Figure 9. Metal Induction Hardening Systems Sales Market Share by Country/Region (2023)
- Figure 10. Metal Induction Hardening Systems Sales Market Share by Country/Region (2019, 2023 & 2030)
- Figure 11. Product Picture of Horizontal
- Figure 12. Product Picture of Vertical
- Figure 13. Product Picture of Others
- Figure 14. Global Metal Induction Hardening Systems Sales Market Share by Type in 2023
- Figure 15. Global Metal Induction Hardening Systems Revenue Market Share by Type (2019-2024)
- Figure 16. Metal Induction Hardening Systems Consumed in Automotive
- Figure 17. Global Metal Induction Hardening Systems Market: Automotive (2019-2024) & (Units)
- Figure 18. Metal Induction Hardening Systems Consumed in Construction, Agriculture
- Figure 19. Global Metal Induction Hardening Systems Market: Construction, Agriculture (2019-2024) & (Units)
- Figure 20. Metal Induction Hardening Systems Consumed in Machine Tools
- Figure 21. Global Metal Induction Hardening Systems Market: Machine Tools (2019-2024) & (Units)
- Figure 22. Metal Induction Hardening Systems Consumed in Others
- Figure 23. Global Metal Induction Hardening Systems Market: Others (2019-2024) & (Units)
- Figure 24. Global Metal Induction Hardening Systems Sale Market Share by Application



(2023)

- Figure 25. Global Metal Induction Hardening Systems Revenue Market Share by Application in 2023
- Figure 26. Metal Induction Hardening Systems Sales by Company in 2023 (Units)
- Figure 27. Global Metal Induction Hardening Systems Sales Market Share by Company in 2023
- Figure 28. Metal Induction Hardening Systems Revenue by Company in 2023 (\$ millions)
- Figure 29. Global Metal Induction Hardening Systems Revenue Market Share by Company in 2023
- Figure 30. Global Metal Induction Hardening Systems Sales Market Share by Geographic Region (2019-2024)
- Figure 31. Global Metal Induction Hardening Systems Revenue Market Share by Geographic Region in 2023
- Figure 32. Americas Metal Induction Hardening Systems Sales 2019-2024 (Units)
- Figure 33. Americas Metal Induction Hardening Systems Revenue 2019-2024 (\$ millions)
- Figure 34. APAC Metal Induction Hardening Systems Sales 2019-2024 (Units)
- Figure 35. APAC Metal Induction Hardening Systems Revenue 2019-2024 (\$ millions)
- Figure 36. Europe Metal Induction Hardening Systems Sales 2019-2024 (Units)
- Figure 37. Europe Metal Induction Hardening Systems Revenue 2019-2024 (\$ millions)
- Figure 38. Middle East & Africa Metal Induction Hardening Systems Sales 2019-2024 (Units)
- Figure 39. Middle East & Africa Metal Induction Hardening Systems Revenue 2019-2024 (\$ millions)
- Figure 40. Americas Metal Induction Hardening Systems Sales Market Share by Country in 2023
- Figure 41. Americas Metal Induction Hardening Systems Revenue Market Share by Country (2019-2024)
- Figure 42. Americas Metal Induction Hardening Systems Sales Market Share by Type (2019-2024)
- Figure 43. Americas Metal Induction Hardening Systems Sales Market Share by Application (2019-2024)
- Figure 44. United States Metal Induction Hardening Systems Revenue Growth 2019-2024 (\$ millions)
- Figure 45. Canada Metal Induction Hardening Systems Revenue Growth 2019-2024 (\$ millions)
- Figure 46. Mexico Metal Induction Hardening Systems Revenue Growth 2019-2024 (\$ millions)



- Figure 47. Brazil Metal Induction Hardening Systems Revenue Growth 2019-2024 (\$ millions)
- Figure 48. APAC Metal Induction Hardening Systems Sales Market Share by Region in 2023
- Figure 49. APAC Metal Induction Hardening Systems Revenue Market Share by Region (2019-2024)
- Figure 50. APAC Metal Induction Hardening Systems Sales Market Share by Type (2019-2024)
- Figure 51. APAC Metal Induction Hardening Systems Sales Market Share by Application (2019-2024)
- Figure 52. China Metal Induction Hardening Systems Revenue Growth 2019-2024 (\$ millions)
- Figure 53. Japan Metal Induction Hardening Systems Revenue Growth 2019-2024 (\$ millions)
- Figure 54. South Korea Metal Induction Hardening Systems Revenue Growth 2019-2024 (\$ millions)
- Figure 55. Southeast Asia Metal Induction Hardening Systems Revenue Growth 2019-2024 (\$ millions)
- Figure 56. India Metal Induction Hardening Systems Revenue Growth 2019-2024 (\$ millions)
- Figure 57. Australia Metal Induction Hardening Systems Revenue Growth 2019-2024 (\$ millions)
- Figure 58. China Taiwan Metal Induction Hardening Systems Revenue Growth 2019-2024 (\$ millions)
- Figure 59. Europe Metal Induction Hardening Systems Sales Market Share by Country in 2023
- Figure 60. Europe Metal Induction Hardening Systems Revenue Market Share by Country (2019-2024)
- Figure 61. Europe Metal Induction Hardening Systems Sales Market Share by Type (2019-2024)
- Figure 62. Europe Metal Induction Hardening Systems Sales Market Share by Application (2019-2024)
- Figure 63. Germany Metal Induction Hardening Systems Revenue Growth 2019-2024 (\$ millions)
- Figure 64. France Metal Induction Hardening Systems Revenue Growth 2019-2024 (\$ millions)
- Figure 65. UK Metal Induction Hardening Systems Revenue Growth 2019-2024 (\$ millions)
- Figure 66. Italy Metal Induction Hardening Systems Revenue Growth 2019-2024 (\$



millions)

Figure 67. Russia Metal Induction Hardening Systems Revenue Growth 2019-2024 (\$ millions)

Figure 68. Middle East & Africa Metal Induction Hardening Systems Sales Market Share by Country (2019-2024)

Figure 69. Middle East & Africa Metal Induction Hardening Systems Sales Market Share by Type (2019-2024)

Figure 70. Middle East & Africa Metal Induction Hardening Systems Sales Market Share by Application (2019-2024)

Figure 71. Egypt Metal Induction Hardening Systems Revenue Growth 2019-2024 (\$ millions)

Figure 72. South Africa Metal Induction Hardening Systems Revenue Growth 2019-2024 (\$ millions)

Figure 73. Israel Metal Induction Hardening Systems Revenue Growth 2019-2024 (\$ millions)

Figure 74. Turkey Metal Induction Hardening Systems Revenue Growth 2019-2024 (\$ millions)

Figure 75. GCC Countries Metal Induction Hardening Systems Revenue Growth 2019-2024 (\$ millions)

Figure 76. Manufacturing Cost Structure Analysis of Metal Induction Hardening Systems in 2023

Figure 77. Manufacturing Process Analysis of Metal Induction Hardening Systems

Figure 78. Industry Chain Structure of Metal Induction Hardening Systems

Figure 79. Channels of Distribution

Figure 80. Global Metal Induction Hardening Systems Sales Market Forecast by Region (2025-2030)

Figure 81. Global Metal Induction Hardening Systems Revenue Market Share Forecast by Region (2025-2030)

Figure 82. Global Metal Induction Hardening Systems Sales Market Share Forecast by Type (2025-2030)

Figure 83. Global Metal Induction Hardening Systems Revenue Market Share Forecast by Type (2025-2030)

Figure 84. Global Metal Induction Hardening Systems Sales Market Share Forecast by Application (2025-2030)

Figure 85. Global Metal Induction Hardening Systems Revenue Market Share Forecast by Application (2025-2030)



I would like to order

Product name: Global Metal Induction Hardening Systems Market Growth 2024-2030

Product link: https://marketpublishers.com/r/GB7AAB10AD61EN.html

Price: US\$ 3,660.00 (Single User License / Electronic Delivery)

If you want to order Corporate License or Hard Copy, please, contact our Customer

Service:

info@marketpublishers.com

Payment

First name: Last name:

Email:

To pay by Credit Card (Visa, MasterCard, American Express, PayPal), please, click button on product page https://marketpublishers.com/r/GB7AAB10AD61EN.html

To pay by Wire Transfer, please, fill in your contact details in the form below:

Company:	
Address:	
City:	
Zip code:	
Country:	
Tel:	
Fax:	
Your message:	
	**All fields are required
	Custumer signature

To place an order via fax simply print this form, fill in the information below and fax the completed form to +44 20 7900 3970

& Conditions at https://marketpublishers.com/docs/terms.html

Please, note that by ordering from marketpublishers.com you are agreeing to our Terms