

Global Meta Amino Acetanilide Hydrochloride Market Growth 2024-2030

https://marketpublishers.com/r/G44DC07F1311EN.html

Date: June 2024

Pages: 118

Price: US\$ 3,660.00 (Single User License)

ID: G44DC07F1311EN

Abstracts

The report requires updating with new data and is sent in 48 hours after order is placed.

According to our LPI (LP Information) latest study, the global Meta Amino Acetanilide Hydrochloride market size was valued at US\$ 61 million in 2023. With growing demand in downstream market, the Meta Amino Acetanilide Hydrochloride is forecast to a readjusted size of US\$ 106 million by 2030 with a CAGR of 8.3% during review period.

The research report highlights the growth potential of the global Meta Amino Acetanilide Hydrochloride market. Meta Amino Acetanilide Hydrochloride are expected to show stable growth in the future market. However, product differentiation, reducing costs, and supply chain optimization remain crucial for the widespread adoption of Meta Amino Acetanilide Hydrochloride. Market players need to invest in research and development, forge strategic partnerships, and align their offerings with evolving consumer preferences to capitalize on the immense opportunities presented by the Meta Amino Acetanilide Hydrochloride market.

Meta Amino Acetanilide Hydrochloride (Macas) chemical formula is C8H11CIN2O, gray crystalline powder. Avoid contact with incompatible materials, react with strong oxidants. Synonyms have TIMTEC-BB SBB003698; N-ACETYL-M-PHENYLENEDIAMINE HYDROCHLORIDE;

Acetamide, N-(3-aminophenyl)-, monohydrochloride;

n-(3-aminophenyl)-acetamidmonohydrochloride; n-

acetyl-1,3-phenylenediamine,hydrochloride; N-

Acetyl-1,3-phenylenediaminehydrochloride; M-AMINOACETANI. It can be used for pharmaceutical intermediates and dye intermediates.



The Meta Amino Acetanilide Hydrochloride market is a niche segment within the chemical and pharmaceutical industries. This specialized compound, also known as MAAH, is used as an intermediate in the synthesis of various pharmaceuticals and dyes. It serves as a crucial building block in the production of certain medications, particularly those with analgesic and anti-inflammatory properties. Additionally, Meta Amino Acetanilide Hydrochloride finds application in the dye industry, where it is used as a precursor to create specific colorants. Although it may not be as well-known as some other chemical compounds, the Meta Amino Acetanilide Hydrochloride market plays a vital role in pharmaceutical and dye manufacturing processes. As the demand for pharmaceuticals and dyes continues to evolve, this market is expected to grow steadily, driven by the need for a reliable and high-quality source of this essential intermediate compound.

Key Features:

The report on Meta Amino Acetanilide Hydrochloride market reflects various aspects and provide valuable insights into the industry.

Market Size and Growth: The research report provide an overview of the current size and growth of the Meta Amino Acetanilide Hydrochloride market. It may include historical data, market segmentation by Type (e.g., 95% Purity, 98% Purity), and regional breakdowns.

Market Drivers and Challenges: The report can identify and analyse the factors driving the growth of the Meta Amino Acetanilide Hydrochloride market, such as government regulations, environmental concerns, technological advancements, and changing consumer preferences. It can also highlight the challenges faced by the industry, including infrastructure limitations, range anxiety, and high upfront costs.

Competitive Landscape: The research report provides analysis of the competitive landscape within the Meta Amino Acetanilide Hydrochloride market. It includes profiles of key players, their market share, strategies, and product offerings. The report can also highlight emerging players and their potential impact on the market.

Technological Developments: The research report can delve into the latest technological developments in the Meta Amino Acetanilide Hydrochloride industry. This include advancements in Meta Amino Acetanilide Hydrochloride technology, Meta Amino Acetanilide Hydrochloride new entrants, Meta Amino Acetanilide Hydrochloride new investment, and other innovations that are shaping the future of Meta Amino



Acetanilide Hydrochloride.

Downstream Procumbent Preference: The report can shed light on customer procumbent behaviour and adoption trends in the Meta Amino Acetanilide Hydrochloride market. It includes factors influencing customer 'purchasing decisions, preferences for Meta Amino Acetanilide Hydrochloride product.

Government Policies and Incentives: The research report analyse the impact of government policies and incentives on the Meta Amino Acetanilide Hydrochloride market. This may include an assessment of regulatory frameworks, subsidies, tax incentives, and other measures aimed at promoting Meta Amino Acetanilide Hydrochloride market. The report also evaluates the effectiveness of these policies in driving market growth.

Environmental Impact and Sustainability: The research report assess the environmental impact and sustainability aspects of the Meta Amino Acetanilide Hydrochloride market.

Market Forecasts and Future Outlook: Based on the analysis conducted, the research report provide market forecasts and outlook for the Meta Amino Acetanilide Hydrochloride industry. This includes projections of market size, growth rates, regional trends, and predictions on technological advancements and policy developments.

Recommendations and Opportunities: The report conclude with recommendations for industry stakeholders, policymakers, and investors. It highlights potential opportunities for market players to capitalize on emerging trends, overcome challenges, and contribute to the growth and development of the Meta Amino Acetanilide Hydrochloride market.

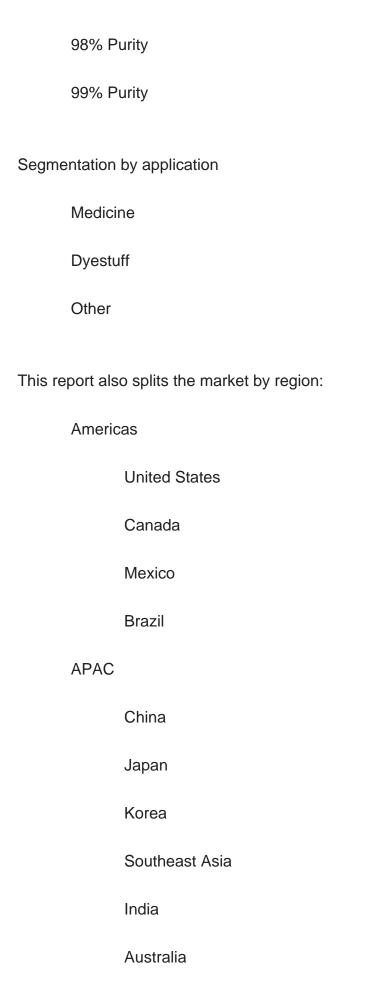
Market Segmentation:

Meta Amino Acetanilide Hydrochloride market is split by Type and by Application. For the period 2019-2030, the growth among segments provides accurate calculations and forecasts for consumption value by Type, and by Application in terms of volume and value.

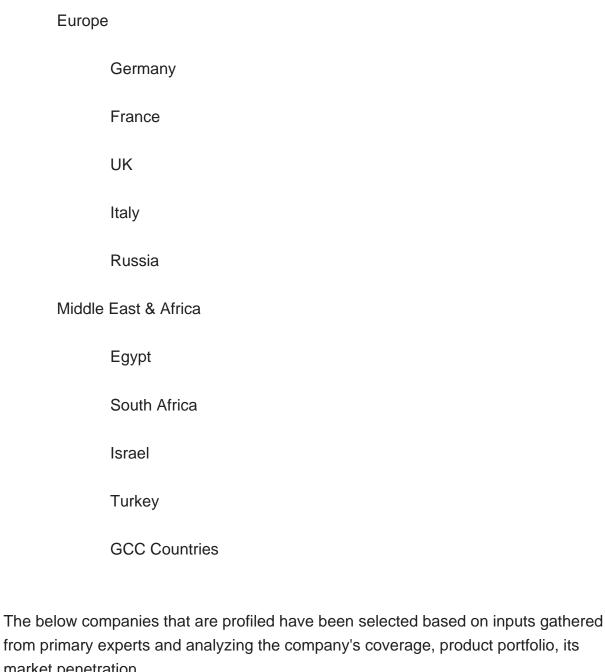
Segmentation by type

95% Purity









from primary experts and analyzing the company's coverage, product portfolio, its market penetration.

Ality Chemical

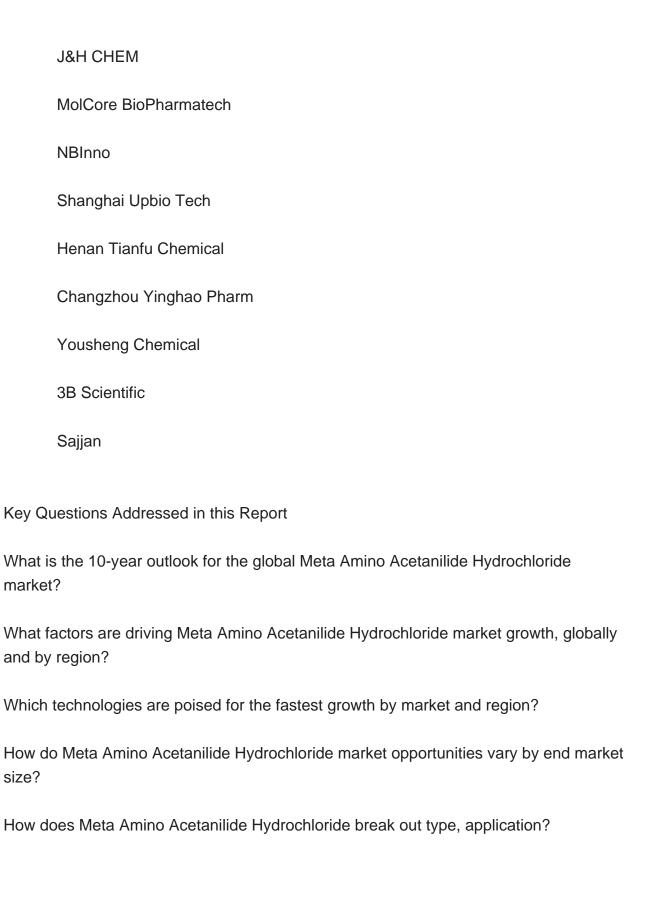
BOC Sciences

Chemwill Asia

DAYANG CHEM

Finetech Industry







Contents

1 SCOPE OF THE REPORT

- 1.1 Market Introduction
- 1.2 Years Considered
- 1.3 Research Objectives
- 1.4 Market Research Methodology
- 1.5 Research Process and Data Source
- 1.6 Economic Indicators
- 1.7 Currency Considered
- 1.8 Market Estimation Caveats

2 EXECUTIVE SUMMARY

- 2.1 World Market Overview
 - 2.1.1 Global Meta Amino Acetanilide Hydrochloride Annual Sales 2019-2030
- 2.1.2 World Current & Future Analysis for Meta Amino Acetanilide Hydrochloride by Geographic Region, 2019, 2023 & 2030
- 2.1.3 World Current & Future Analysis for Meta Amino Acetanilide Hydrochloride by Country/Region, 2019, 2023 & 2030
- 2.2 Meta Amino Acetanilide Hydrochloride Segment by Type
 - 2.2.1 95% Purity
 - 2.2.2 98% Purity
 - 2.2.3 99% Purity
- 2.3 Meta Amino Acetanilide Hydrochloride Sales by Type
- 2.3.1 Global Meta Amino Acetanilide Hydrochloride Sales Market Share by Type (2019-2024)
- 2.3.2 Global Meta Amino Acetanilide Hydrochloride Revenue and Market Share by Type (2019-2024)
 - 2.3.3 Global Meta Amino Acetanilide Hydrochloride Sale Price by Type (2019-2024)
- 2.4 Meta Amino Acetanilide Hydrochloride Segment by Application
 - 2.4.1 Medicine
 - 2.4.2 Dyestuff
 - 2.4.3 Other
- 2.5 Meta Amino Acetanilide Hydrochloride Sales by Application
- 2.5.1 Global Meta Amino Acetanilide Hydrochloride Sale Market Share by Application (2019-2024)
- 2.5.2 Global Meta Amino Acetanilide Hydrochloride Revenue and Market Share by



Application (2019-2024)

2.5.3 Global Meta Amino Acetanilide Hydrochloride Sale Price by Application (2019-2024)

3 GLOBAL META AMINO ACETANILIDE HYDROCHLORIDE BY COMPANY

- 3.1 Global Meta Amino Acetanilide Hydrochloride Breakdown Data by Company
- 3.1.1 Global Meta Amino Acetanilide Hydrochloride Annual Sales by Company (2019-2024)
- 3.1.2 Global Meta Amino Acetanilide Hydrochloride Sales Market Share by Company (2019-2024)
- 3.2 Global Meta Amino Acetanilide Hydrochloride Annual Revenue by Company (2019-2024)
- 3.2.1 Global Meta Amino Acetanilide Hydrochloride Revenue by Company (2019-2024)
- 3.2.2 Global Meta Amino Acetanilide Hydrochloride Revenue Market Share by Company (2019-2024)
- 3.3 Global Meta Amino Acetanilide Hydrochloride Sale Price by Company
- 3.4 Key Manufacturers Meta Amino Acetanilide Hydrochloride Producing Area Distribution, Sales Area, Product Type
- 3.4.1 Key Manufacturers Meta Amino Acetanilide Hydrochloride Product Location Distribution
- 3.4.2 Players Meta Amino Acetanilide Hydrochloride Products Offered
- 3.5 Market Concentration Rate Analysis
 - 3.5.1 Competition Landscape Analysis
 - 3.5.2 Concentration Ratio (CR3, CR5 and CR10) & (2019-2024)
- 3.6 New Products and Potential Entrants
- 3.7 Mergers & Acquisitions, Expansion

4 WORLD HISTORIC REVIEW FOR META AMINO ACETANILIDE HYDROCHLORIDE BY GEOGRAPHIC REGION

- 4.1 World Historic Meta Amino Acetanilide Hydrochloride Market Size by Geographic Region (2019-2024)
- 4.1.1 Global Meta Amino Acetanilide Hydrochloride Annual Sales by Geographic Region (2019-2024)
- 4.1.2 Global Meta Amino Acetanilide Hydrochloride Annual Revenue by Geographic Region (2019-2024)
- 4.2 World Historic Meta Amino Acetanilide Hydrochloride Market Size by



Country/Region (2019-2024)

- 4.2.1 Global Meta Amino Acetanilide Hydrochloride Annual Sales by Country/Region (2019-2024)
- 4.2.2 Global Meta Amino Acetanilide Hydrochloride Annual Revenue by Country/Region (2019-2024)
- 4.3 Americas Meta Amino Acetanilide Hydrochloride Sales Growth
- 4.4 APAC Meta Amino Acetanilide Hydrochloride Sales Growth
- 4.5 Europe Meta Amino Acetanilide Hydrochloride Sales Growth
- 4.6 Middle East & Africa Meta Amino Acetanilide Hydrochloride Sales Growth

5 AMERICAS

- 5.1 Americas Meta Amino Acetanilide Hydrochloride Sales by Country
- 5.1.1 Americas Meta Amino Acetanilide Hydrochloride Sales by Country (2019-2024)
- 5.1.2 Americas Meta Amino Acetanilide Hydrochloride Revenue by Country (2019-2024)
- 5.2 Americas Meta Amino Acetanilide Hydrochloride Sales by Type
- 5.3 Americas Meta Amino Acetanilide Hydrochloride Sales by Application
- 5.4 United States
- 5.5 Canada
- 5.6 Mexico
- 5.7 Brazil

6 APAC

- 6.1 APAC Meta Amino Acetanilide Hydrochloride Sales by Region
 - 6.1.1 APAC Meta Amino Acetanilide Hydrochloride Sales by Region (2019-2024)
 - 6.1.2 APAC Meta Amino Acetanilide Hydrochloride Revenue by Region (2019-2024)
- 6.2 APAC Meta Amino Acetanilide Hydrochloride Sales by Type
- 6.3 APAC Meta Amino Acetanilide Hydrochloride Sales by Application
- 6.4 China
- 6.5 Japan
- 6.6 South Korea
- 6.7 Southeast Asia
- 6.8 India
- 6.9 Australia
- 6.10 China Taiwan

7 EUROPE



- 7.1 Europe Meta Amino Acetanilide Hydrochloride by Country
 - 7.1.1 Europe Meta Amino Acetanilide Hydrochloride Sales by Country (2019-2024)
 - 7.1.2 Europe Meta Amino Acetanilide Hydrochloride Revenue by Country (2019-2024)
- 7.2 Europe Meta Amino Acetanilide Hydrochloride Sales by Type
- 7.3 Europe Meta Amino Acetanilide Hydrochloride Sales by Application
- 7.4 Germany
- 7.5 France
- 7.6 UK
- 7.7 Italy
- 7.8 Russia

8 MIDDLE EAST & AFRICA

- 8.1 Middle East & Africa Meta Amino Acetanilide Hydrochloride by Country
- 8.1.1 Middle East & Africa Meta Amino Acetanilide Hydrochloride Sales by Country (2019-2024)
- 8.1.2 Middle East & Africa Meta Amino Acetanilide Hydrochloride Revenue by Country (2019-2024)
- 8.2 Middle East & Africa Meta Amino Acetanilide Hydrochloride Sales by Type
- 8.3 Middle East & Africa Meta Amino Acetanilide Hydrochloride Sales by Application
- 8.4 Egypt
- 8.5 South Africa
- 8.6 Israel
- 8.7 Turkey
- 8.8 GCC Countries

9 MARKET DRIVERS, CHALLENGES AND TRENDS

- 9.1 Market Drivers & Growth Opportunities
- 9.2 Market Challenges & Risks
- 9.3 Industry Trends

10 MANUFACTURING COST STRUCTURE ANALYSIS

- 10.1 Raw Material and Suppliers
- 10.2 Manufacturing Cost Structure Analysis of Meta Amino Acetanilide Hydrochloride
- 10.3 Manufacturing Process Analysis of Meta Amino Acetanilide Hydrochloride
- 10.4 Industry Chain Structure of Meta Amino Acetanilide Hydrochloride



11 MARKETING, DISTRIBUTORS AND CUSTOMER

- 11.1 Sales Channel
 - 11.1.1 Direct Channels
 - 11.1.2 Indirect Channels
- 11.2 Meta Amino Acetanilide Hydrochloride Distributors
- 11.3 Meta Amino Acetanilide Hydrochloride Customer

12 WORLD FORECAST REVIEW FOR META AMINO ACETANILIDE HYDROCHLORIDE BY GEOGRAPHIC REGION

- 12.1 Global Meta Amino Acetanilide Hydrochloride Market Size Forecast by Region
 - 12.1.1 Global Meta Amino Acetanilide Hydrochloride Forecast by Region (2025-2030)
- 12.1.2 Global Meta Amino Acetanilide Hydrochloride Annual Revenue Forecast by Region (2025-2030)
- 12.2 Americas Forecast by Country
- 12.3 APAC Forecast by Region
- 12.4 Europe Forecast by Country
- 12.5 Middle East & Africa Forecast by Country
- 12.6 Global Meta Amino Acetanilide Hydrochloride Forecast by Type
- 12.7 Global Meta Amino Acetanilide Hydrochloride Forecast by Application

13 KEY PLAYERS ANALYSIS

- 13.1 Ality Chemical
 - 13.1.1 Ality Chemical Company Information
- 13.1.2 Ality Chemical Meta Amino Acetanilide Hydrochloride Product Portfolios and Specifications
- 13.1.3 Ality Chemical Meta Amino Acetanilide Hydrochloride Sales, Revenue, Price and Gross Margin (2019-2024)
 - 13.1.4 Ality Chemical Main Business Overview
 - 13.1.5 Ality Chemical Latest Developments
- 13.2 BOC Sciences
- 13.2.1 BOC Sciences Company Information
- 13.2.2 BOC Sciences Meta Amino Acetanilide Hydrochloride Product Portfolios and Specifications
- 13.2.3 BOC Sciences Meta Amino Acetanilide Hydrochloride Sales, Revenue, Price and Gross Margin (2019-2024)



- 13.2.4 BOC Sciences Main Business Overview
- 13.2.5 BOC Sciences Latest Developments
- 13.3 Chemwill Asia
 - 13.3.1 Chemwill Asia Company Information
- 13.3.2 Chemwill Asia Meta Amino Acetanilide Hydrochloride Product Portfolios and Specifications
- 13.3.3 Chemwill Asia Meta Amino Acetanilide Hydrochloride Sales, Revenue, Price and Gross Margin (2019-2024)
 - 13.3.4 Chemwill Asia Main Business Overview
 - 13.3.5 Chemwill Asia Latest Developments
- 13.4 DAYANG CHEM
 - 13.4.1 DAYANG CHEM Company Information
- 13.4.2 DAYANG CHEM Meta Amino Acetanilide Hydrochloride Product Portfolios and Specifications
- 13.4.3 DAYANG CHEM Meta Amino Acetanilide Hydrochloride Sales, Revenue, Price and Gross Margin (2019-2024)
 - 13.4.4 DAYANG CHEM Main Business Overview
 - 13.4.5 DAYANG CHEM Latest Developments
- 13.5 Finetech Industry
 - 13.5.1 Finetech Industry Company Information
- 13.5.2 Finetech Industry Meta Amino Acetanilide Hydrochloride Product Portfolios and Specifications
- 13.5.3 Finetech Industry Meta Amino Acetanilide Hydrochloride Sales, Revenue, Price and Gross Margin (2019-2024)
 - 13.5.4 Finetech Industry Main Business Overview
 - 13.5.5 Finetech Industry Latest Developments
- 13.6 J&H CHEM
 - 13.6.1 J&H CHEM Company Information
- 13.6.2 J&H CHEM Meta Amino Acetanilide Hydrochloride Product Portfolios and Specifications
- 13.6.3 J&H CHEM Meta Amino Acetanilide Hydrochloride Sales, Revenue, Price and Gross Margin (2019-2024)
 - 13.6.4 J&H CHEM Main Business Overview
 - 13.6.5 J&H CHEM Latest Developments
- 13.7 MolCore BioPharmatech
 - 13.7.1 MolCore BioPharmatech Company Information
- 13.7.2 MolCore BioPharmatech Meta Amino Acetanilide Hydrochloride Product Portfolios and Specifications
 - 13.7.3 MolCore BioPharmatech Meta Amino Acetanilide Hydrochloride Sales,



Revenue, Price and Gross Margin (2019-2024)

13.7.4 MolCore BioPharmatech Main Business Overview

13.7.5 MolCore BioPharmatech Latest Developments

13.8 NBInno

13.8.1 NBInno Company Information

13.8.2 NBInno Meta Amino Acetanilide Hydrochloride Product Portfolios and Specifications

13.8.3 NBInno Meta Amino Acetanilide Hydrochloride Sales, Revenue, Price and Gross Margin (2019-2024)

13.8.4 NBInno Main Business Overview

13.8.5 NBInno Latest Developments

13.9 Shanghai Upbio Tech

13.9.1 Shanghai Upbio Tech Company Information

13.9.2 Shanghai Upbio Tech Meta Amino Acetanilide Hydrochloride Product Portfolios and Specifications

13.9.3 Shanghai Upbio Tech Meta Amino Acetanilide Hydrochloride Sales, Revenue, Price and Gross Margin (2019-2024)

13.9.4 Shanghai Upbio Tech Main Business Overview

13.9.5 Shanghai Upbio Tech Latest Developments

13.10 Henan Tianfu Chemical

13.10.1 Henan Tianfu Chemical Company Information

13.10.2 Henan Tianfu Chemical Meta Amino Acetanilide Hydrochloride Product Portfolios and Specifications

13.10.3 Henan Tianfu Chemical Meta Amino Acetanilide Hydrochloride Sales,

Revenue, Price and Gross Margin (2019-2024)

13.10.4 Henan Tianfu Chemical Main Business Overview

13.10.5 Henan Tianfu Chemical Latest Developments

13.11 Changzhou Yinghao Pharm

13.11.1 Changzhou Yinghao Pharm Company Information

13.11.2 Changzhou Yinghao Pharm Meta Amino Acetanilide Hydrochloride Product Portfolios and Specifications

13.11.3 Changzhou Yinghao Pharm Meta Amino Acetanilide Hydrochloride Sales, Revenue, Price and Gross Margin (2019-2024)

13.11.4 Changzhou Yinghao Pharm Main Business Overview

13.11.5 Changzhou Yinghao Pharm Latest Developments

13.12 Yousheng Chemical

13.12.1 Yousheng Chemical Company Information

13.12.2 Yousheng Chemical Meta Amino Acetanilide Hydrochloride Product Portfolios and Specifications



- 13.12.3 Yousheng Chemical Meta Amino Acetanilide Hydrochloride Sales, Revenue, Price and Gross Margin (2019-2024)
 - 13.12.4 Yousheng Chemical Main Business Overview
 - 13.12.5 Yousheng Chemical Latest Developments
- 13.13 3B Scientific
 - 13.13.1 3B Scientific Company Information
- 13.13.2 3B Scientific Meta Amino Acetanilide Hydrochloride Product Portfolios and Specifications
- 13.13.3 3B Scientific Meta Amino Acetanilide Hydrochloride Sales, Revenue, Price and Gross Margin (2019-2024)
 - 13.13.4 3B Scientific Main Business Overview
 - 13.13.5 3B Scientific Latest Developments
- 13.14 Sajjan
 - 13.14.1 Sajjan Company Information
- 13.14.2 Sajjan Meta Amino Acetanilide Hydrochloride Product Portfolios and Specifications
- 13.14.3 Sajjan Meta Amino Acetanilide Hydrochloride Sales, Revenue, Price and Gross Margin (2019-2024)
 - 13.14.4 Sajjan Main Business Overview
 - 13.14.5 Sajjan Latest Developments

14 RESEARCH FINDINGS AND CONCLUSION



List Of Tables

LIST OF TABLES

Table 1. Meta Amino Acetanilide Hydrochloride Annual Sales CAGR by Geographic Region (2019, 2023 & 2030) & (\$ millions)

Table 2. Meta Amino Acetanilide Hydrochloride Annual Sales CAGR by Country/Region (2019, 2023 & 2030) & (\$ millions)

Table 3. Major Players of 95% Purity

Table 4. Major Players of 98% Purity

Table 5. Major Players of 99% Purity

Table 6. Global Meta Amino Acetanilide Hydrochloride Sales by Type (2019-2024) & (Kilogram)

Table 7. Global Meta Amino Acetanilide Hydrochloride Sales Market Share by Type (2019-2024)

Table 8. Global Meta Amino Acetanilide Hydrochloride Revenue by Type (2019-2024) & (\$ million)

Table 9. Global Meta Amino Acetanilide Hydrochloride Revenue Market Share by Type (2019-2024)

Table 10. Global Meta Amino Acetanilide Hydrochloride Sale Price by Type (2019-2024) & (US\$/Kilogram)

Table 11. Global Meta Amino Acetanilide Hydrochloride Sales by Application (2019-2024) & (Kilogram)

Table 12. Global Meta Amino Acetanilide Hydrochloride Sales Market Share by Application (2019-2024)

Table 13. Global Meta Amino Acetanilide Hydrochloride Revenue by Application (2019-2024)

Table 14. Global Meta Amino Acetanilide Hydrochloride Revenue Market Share by Application (2019-2024)

Table 15. Global Meta Amino Acetanilide Hydrochloride Sale Price by Application (2019-2024) & (US\$/Kilogram)

Table 16. Global Meta Amino Acetanilide Hydrochloride Sales by Company (2019-2024) & (Kilogram)

Table 17. Global Meta Amino Acetanilide Hydrochloride Sales Market Share by Company (2019-2024)

Table 18. Global Meta Amino Acetanilide Hydrochloride Revenue by Company (2019-2024) (\$ Millions)

Table 19. Global Meta Amino Acetanilide Hydrochloride Revenue Market Share by Company (2019-2024)



Table 20. Global Meta Amino Acetanilide Hydrochloride Sale Price by Company (2019-2024) & (US\$/Kilogram)

Table 21. Key Manufacturers Meta Amino Acetanilide Hydrochloride Producing Area Distribution and Sales Area

Table 22. Players Meta Amino Acetanilide Hydrochloride Products Offered

Table 23. Meta Amino Acetanilide Hydrochloride Concentration Ratio (CR3, CR5 and CR10) & (2019-2024)

Table 24. New Products and Potential Entrants

Table 25. Mergers & Acquisitions, Expansion

Table 26. Global Meta Amino Acetanilide Hydrochloride Sales by Geographic Region (2019-2024) & (Kilogram)

Table 27. Global Meta Amino Acetanilide Hydrochloride Sales Market Share Geographic Region (2019-2024)

Table 28. Global Meta Amino Acetanilide Hydrochloride Revenue by Geographic Region (2019-2024) & (\$ millions)

Table 29. Global Meta Amino Acetanilide Hydrochloride Revenue Market Share by Geographic Region (2019-2024)

Table 30. Global Meta Amino Acetanilide Hydrochloride Sales by Country/Region (2019-2024) & (Kilogram)

Table 31. Global Meta Amino Acetanilide Hydrochloride Sales Market Share by Country/Region (2019-2024)

Table 32. Global Meta Amino Acetanilide Hydrochloride Revenue by Country/Region (2019-2024) & (\$ millions)

Table 33. Global Meta Amino Acetanilide Hydrochloride Revenue Market Share by Country/Region (2019-2024)

Table 34. Americas Meta Amino Acetanilide Hydrochloride Sales by Country (2019-2024) & (Kilogram)

Table 35. Americas Meta Amino Acetanilide Hydrochloride Sales Market Share by Country (2019-2024)

Table 36. Americas Meta Amino Acetanilide Hydrochloride Revenue by Country (2019-2024) & (\$ Millions)

Table 37. Americas Meta Amino Acetanilide Hydrochloride Revenue Market Share by Country (2019-2024)

Table 38. Americas Meta Amino Acetanilide Hydrochloride Sales by Type (2019-2024) & (Kilogram)

Table 39. Americas Meta Amino Acetanilide Hydrochloride Sales by Application (2019-2024) & (Kilogram)

Table 40. APAC Meta Amino Acetanilide Hydrochloride Sales by Region (2019-2024) & (Kilogram)



Table 41. APAC Meta Amino Acetanilide Hydrochloride Sales Market Share by Region (2019-2024)

Table 42. APAC Meta Amino Acetanilide Hydrochloride Revenue by Region (2019-2024) & (\$ Millions)

Table 43. APAC Meta Amino Acetanilide Hydrochloride Revenue Market Share by Region (2019-2024)

Table 44. APAC Meta Amino Acetanilide Hydrochloride Sales by Type (2019-2024) & (Kilogram)

Table 45. APAC Meta Amino Acetanilide Hydrochloride Sales by Application (2019-2024) & (Kilogram)

Table 46. Europe Meta Amino Acetanilide Hydrochloride Sales by Country (2019-2024) & (Kilogram)

Table 47. Europe Meta Amino Acetanilide Hydrochloride Sales Market Share by Country (2019-2024)

Table 48. Europe Meta Amino Acetanilide Hydrochloride Revenue by Country (2019-2024) & (\$ Millions)

Table 49. Europe Meta Amino Acetanilide Hydrochloride Revenue Market Share by Country (2019-2024)

Table 50. Europe Meta Amino Acetanilide Hydrochloride Sales by Type (2019-2024) & (Kilogram)

Table 51. Europe Meta Amino Acetanilide Hydrochloride Sales by Application (2019-2024) & (Kilogram)

Table 52. Middle East & Africa Meta Amino Acetanilide Hydrochloride Sales by Country (2019-2024) & (Kilogram)

Table 53. Middle East & Africa Meta Amino Acetanilide Hydrochloride Sales Market Share by Country (2019-2024)

Table 54. Middle East & Africa Meta Amino Acetanilide Hydrochloride Revenue by Country (2019-2024) & (\$ Millions)

Table 55. Middle East & Africa Meta Amino Acetanilide Hydrochloride Revenue Market Share by Country (2019-2024)

Table 56. Middle East & Africa Meta Amino Acetanilide Hydrochloride Sales by Type (2019-2024) & (Kilogram)

Table 57. Middle East & Africa Meta Amino Acetanilide Hydrochloride Sales by Application (2019-2024) & (Kilogram)

Table 58. Key Market Drivers & Growth Opportunities of Meta Amino Acetanilide Hydrochloride

Table 59. Key Market Challenges & Risks of Meta Amino Acetanilide Hydrochloride

Table 60. Key Industry Trends of Meta Amino Acetanilide Hydrochloride

Table 61. Meta Amino Acetanilide Hydrochloride Raw Material



- Table 62. Key Suppliers of Raw Materials
- Table 63. Meta Amino Acetanilide Hydrochloride Distributors List
- Table 64. Meta Amino Acetanilide Hydrochloride Customer List
- Table 65. Global Meta Amino Acetanilide Hydrochloride Sales Forecast by Region (2025-2030) & (Kilogram)
- Table 66. Global Meta Amino Acetanilide Hydrochloride Revenue Forecast by Region (2025-2030) & (\$ millions)
- Table 67. Americas Meta Amino Acetanilide Hydrochloride Sales Forecast by Country (2025-2030) & (Kilogram)
- Table 68. Americas Meta Amino Acetanilide Hydrochloride Revenue Forecast by Country (2025-2030) & (\$ millions)
- Table 69. APAC Meta Amino Acetanilide Hydrochloride Sales Forecast by Region (2025-2030) & (Kilogram)
- Table 70. APAC Meta Amino Acetanilide Hydrochloride Revenue Forecast by Region (2025-2030) & (\$ millions)
- Table 71. Europe Meta Amino Acetanilide Hydrochloride Sales Forecast by Country (2025-2030) & (Kilogram)
- Table 72. Europe Meta Amino Acetanilide Hydrochloride Revenue Forecast by Country (2025-2030) & (\$ millions)
- Table 73. Middle East & Africa Meta Amino Acetanilide Hydrochloride Sales Forecast by Country (2025-2030) & (Kilogram)
- Table 74. Middle East & Africa Meta Amino Acetanilide Hydrochloride Revenue Forecast by Country (2025-2030) & (\$ millions)
- Table 75. Global Meta Amino Acetanilide Hydrochloride Sales Forecast by Type (2025-2030) & (Kilogram)
- Table 76. Global Meta Amino Acetanilide Hydrochloride Revenue Forecast by Type (2025-2030) & (\$ Millions)
- Table 77. Global Meta Amino Acetanilide Hydrochloride Sales Forecast by Application (2025-2030) & (Kilogram)
- Table 78. Global Meta Amino Acetanilide Hydrochloride Revenue Forecast by Application (2025-2030) & (\$ Millions)
- Table 79. Ality Chemical Basic Information, Meta Amino Acetanilide Hydrochloride Manufacturing Base, Sales Area and Its Competitors
- Table 80. Ality Chemical Meta Amino Acetanilide Hydrochloride Product Portfolios and Specifications
- Table 81. Ality Chemical Meta Amino Acetanilide Hydrochloride Sales (Kilogram),
- Revenue (\$ Million), Price (US\$/Kilogram) and Gross Margin (2019-2024)
- Table 82. Ality Chemical Main Business
- Table 83. Ality Chemical Latest Developments



Table 84. BOC Sciences Basic Information, Meta Amino Acetanilide Hydrochloride Manufacturing Base, Sales Area and Its Competitors

Table 85. BOC Sciences Meta Amino Acetanilide Hydrochloride Product Portfolios and Specifications

Table 86. BOC Sciences Meta Amino Acetanilide Hydrochloride Sales (Kilogram),

Revenue (\$ Million), Price (US\$/Kilogram) and Gross Margin (2019-2024)

Table 87. BOC Sciences Main Business

Table 88. BOC Sciences Latest Developments

Table 89. Chemwill Asia Basic Information, Meta Amino Acetanilide Hydrochloride Manufacturing Base, Sales Area and Its Competitors

Table 90. Chemwill Asia Meta Amino Acetanilide Hydrochloride Product Portfolios and Specifications

Table 91. Chemwill Asia Meta Amino Acetanilide Hydrochloride Sales (Kilogram),

Revenue (\$ Million), Price (US\$/Kilogram) and Gross Margin (2019-2024)

Table 92. Chemwill Asia Main Business

Table 93. Chemwill Asia Latest Developments

Table 94. DAYANG CHEM Basic Information, Meta Amino Acetanilide Hydrochloride Manufacturing Base, Sales Area and Its Competitors

Table 95. DAYANG CHEM Meta Amino Acetanilide Hydrochloride Product Portfolios and Specifications

Table 96. DAYANG CHEM Meta Amino Acetanilide Hydrochloride Sales (Kilogram),

Revenue (\$ Million), Price (US\$/Kilogram) and Gross Margin (2019-2024)

Table 97. DAYANG CHEM Main Business

Table 98. DAYANG CHEM Latest Developments

Table 99. Finetech Industry Basic Information, Meta Amino Acetanilide Hydrochloride Manufacturing Base, Sales Area and Its Competitors

Table 100. Finetech Industry Meta Amino Acetanilide Hydrochloride Product Portfolios and Specifications

Table 101. Finetech Industry Meta Amino Acetanilide Hydrochloride Sales (Kilogram),

Revenue (\$ Million), Price (US\$/Kilogram) and Gross Margin (2019-2024)

Table 102. Finetech Industry Main Business

Table 103. Finetech Industry Latest Developments

Table 104. J&H CHEM Basic Information, Meta Amino Acetanilide Hydrochloride Manufacturing Base, Sales Area and Its Competitors

Table 105. J&H CHEM Meta Amino Acetanilide Hydrochloride Product Portfolios and Specifications

Table 106. J&H CHEM Meta Amino Acetanilide Hydrochloride Sales (Kilogram),

Revenue (\$ Million), Price (US\$/Kilogram) and Gross Margin (2019-2024)

Table 107. J&H CHEM Main Business



Table 108. J&H CHEM Latest Developments

Table 109. MolCore BioPharmatech Basic Information, Meta Amino Acetanilide

Hydrochloride Manufacturing Base, Sales Area and Its Competitors

Table 110. MolCore BioPharmatech Meta Amino Acetanilide Hydrochloride Product Portfolios and Specifications

Table 111. MolCore BioPharmatech Meta Amino Acetanilide Hydrochloride Sales

(Kilogram), Revenue (\$ Million), Price (US\$/Kilogram) and Gross Margin (2019-2024)

Table 112. MolCore BioPharmatech Main Business

Table 113. MolCore BioPharmatech Latest Developments

Table 114. NBInno Basic Information, Meta Amino Acetanilide Hydrochloride

Manufacturing Base, Sales Area and Its Competitors

Table 115. NBInno Meta Amino Acetanilide Hydrochloride Product Portfolios and Specifications

Table 116. NBInno Meta Amino Acetanilide Hydrochloride Sales (Kilogram), Revenue (\$

Million), Price (US\$/Kilogram) and Gross Margin (2019-2024)

Table 117. NBInno Main Business

Table 118. NBInno Latest Developments

Table 119. Shanghai Upbio Tech Basic Information, Meta Amino Acetanilide

Hydrochloride Manufacturing Base, Sales Area and Its Competitors

Table 120. Shanghai Upbio Tech Meta Amino Acetanilide Hydrochloride Product

Portfolios and Specifications

Table 121. Shanghai Upbio Tech Meta Amino Acetanilide Hydrochloride Sales

(Kilogram), Revenue (\$ Million), Price (US\$/Kilogram) and Gross Margin (2019-2024)

Table 122. Shanghai Upbio Tech Main Business

Table 123. Shanghai Upbio Tech Latest Developments

Table 124. Henan Tianfu Chemical Basic Information, Meta Amino Acetanilide

Hydrochloride Manufacturing Base, Sales Area and Its Competitors

Table 125. Henan Tianfu Chemical Meta Amino Acetanilide Hydrochloride Product

Portfolios and Specifications

Table 126. Henan Tianfu Chemical Meta Amino Acetanilide Hydrochloride Sales

(Kilogram), Revenue (\$ Million), Price (US\$/Kilogram) and Gross Margin (2019-2024)

Table 127. Henan Tianfu Chemical Main Business

Table 128. Henan Tianfu Chemical Latest Developments

Table 129. Changzhou Yinghao Pharm Basic Information, Meta Amino Acetanilide

Hydrochloride Manufacturing Base, Sales Area and Its Competitors

Table 130. Changzhou Yinghao Pharm Meta Amino Acetanilide Hydrochloride Product

Portfolios and Specifications

Table 131. Changzhou Yinghao Pharm Meta Amino Acetanilide Hydrochloride Sales

(Kilogram), Revenue (\$ Million), Price (US\$/Kilogram) and Gross Margin (2019-2024)



Table 132. Changzhou Yinghao Pharm Main Business

Table 133. Changzhou Yinghao Pharm Latest Developments

Table 134. Yousheng Chemical Basic Information, Meta Amino Acetanilide

Hydrochloride Manufacturing Base, Sales Area and Its Competitors

Table 135. Yousheng Chemical Meta Amino Acetanilide Hydrochloride Product Portfolios and Specifications

Table 136. Yousheng Chemical Meta Amino Acetanilide Hydrochloride Sales

(Kilogram), Revenue (\$ Million), Price (US\$/Kilogram) and Gross Margin (2019-2024)

Table 137. Yousheng Chemical Main Business

Table 138. Yousheng Chemical Latest Developments

Table 139. 3B Scientific Basic Information, Meta Amino Acetanilide Hydrochloride

Manufacturing Base, Sales Area and Its Competitors

Table 140. 3B Scientific Meta Amino Acetanilide Hydrochloride Product Portfolios and Specifications

Table 141. 3B Scientific Meta Amino Acetanilide Hydrochloride Sales (Kilogram),

Revenue (\$ Million), Price (US\$/Kilogram) and Gross Margin (2019-2024)

Table 142. 3B Scientific Main Business

Table 143. 3B Scientific Latest Developments

Table 144. Sajjan Basic Information, Meta Amino Acetanilide Hydrochloride

Manufacturing Base, Sales Area and Its Competitors

Table 145. Sajjan Meta Amino Acetanilide Hydrochloride Product Portfolios and Specifications

Table 146. Sajjan Meta Amino Acetanilide Hydrochloride Sales (Kilogram), Revenue (\$

Million), Price (US\$/Kilogram) and Gross Margin (2019-2024)

Table 147. Sajjan Main Business

Table 148. Sajjan Latest Developments



List Of Figures

LIST OF FIGURES

- Figure 1. Picture of Meta Amino Acetanilide Hydrochloride
- Figure 2. Meta Amino Acetanilide Hydrochloride Report Years Considered
- Figure 3. Research Objectives
- Figure 4. Research Methodology
- Figure 5. Research Process and Data Source
- Figure 6. Global Meta Amino Acetanilide Hydrochloride Sales Growth Rate 2019-2030 (Kilogram)
- Figure 7. Global Meta Amino Acetanilide Hydrochloride Revenue Growth Rate 2019-2030 (\$ Millions)
- Figure 8. Meta Amino Acetanilide Hydrochloride Sales by Region (2019, 2023 & 2030) & (\$ Millions)
- Figure 9. Product Picture of 95% Purity
- Figure 10. Product Picture of 98% Purity
- Figure 11. Product Picture of 99% Purity
- Figure 12. Global Meta Amino Acetanilide Hydrochloride Sales Market Share by Type in 2023
- Figure 13. Global Meta Amino Acetanilide Hydrochloride Revenue Market Share by Type (2019-2024)
- Figure 14. Meta Amino Acetanilide Hydrochloride Consumed in Medicine
- Figure 15. Global Meta Amino Acetanilide Hydrochloride Market: Medicine (2019-2024) & (Kilogram)
- Figure 16. Meta Amino Acetanilide Hydrochloride Consumed in Dyestuff
- Figure 17. Global Meta Amino Acetanilide Hydrochloride Market: Dyestuff (2019-2024) & (Kilogram)
- Figure 18. Meta Amino Acetanilide Hydrochloride Consumed in Other
- Figure 19. Global Meta Amino Acetanilide Hydrochloride Market: Other (2019-2024) & (Kilogram)
- Figure 20. Global Meta Amino Acetanilide Hydrochloride Sales Market Share by Application (2023)
- Figure 21. Global Meta Amino Acetanilide Hydrochloride Revenue Market Share by Application in 2023
- Figure 22. Meta Amino Acetanilide Hydrochloride Sales Market by Company in 2023 (Kilogram)
- Figure 23. Global Meta Amino Acetanilide Hydrochloride Sales Market Share by Company in 2023



- Figure 24. Meta Amino Acetanilide Hydrochloride Revenue Market by Company in 2023 (\$ Million)
- Figure 25. Global Meta Amino Acetanilide Hydrochloride Revenue Market Share by Company in 2023
- Figure 26. Global Meta Amino Acetanilide Hydrochloride Sales Market Share by Geographic Region (2019-2024)
- Figure 27. Global Meta Amino Acetanilide Hydrochloride Revenue Market Share by Geographic Region in 2023
- Figure 28. Americas Meta Amino Acetanilide Hydrochloride Sales 2019-2024 (Kilogram)
- Figure 29. Americas Meta Amino Acetanilide Hydrochloride Revenue 2019-2024 (\$ Millions)
- Figure 30. APAC Meta Amino Acetanilide Hydrochloride Sales 2019-2024 (Kilogram)
- Figure 31. APAC Meta Amino Acetanilide Hydrochloride Revenue 2019-2024 (\$ Millions)
- Figure 32. Europe Meta Amino Acetanilide Hydrochloride Sales 2019-2024 (Kilogram)
- Figure 33. Europe Meta Amino Acetanilide Hydrochloride Revenue 2019-2024 (\$ Millions)
- Figure 34. Middle East & Africa Meta Amino Acetanilide Hydrochloride Sales 2019-2024 (Kilogram)
- Figure 35. Middle East & Africa Meta Amino Acetanilide Hydrochloride Revenue 2019-2024 (\$ Millions)
- Figure 36. Americas Meta Amino Acetanilide Hydrochloride Sales Market Share by Country in 2023
- Figure 37. Americas Meta Amino Acetanilide Hydrochloride Revenue Market Share by Country in 2023
- Figure 38. Americas Meta Amino Acetanilide Hydrochloride Sales Market Share by Type (2019-2024)
- Figure 39. Americas Meta Amino Acetanilide Hydrochloride Sales Market Share by Application (2019-2024)
- Figure 40. United States Meta Amino Acetanilide Hydrochloride Revenue Growth 2019-2024 (\$ Millions)
- Figure 41. Canada Meta Amino Acetanilide Hydrochloride Revenue Growth 2019-2024 (\$ Millions)
- Figure 42. Mexico Meta Amino Acetanilide Hydrochloride Revenue Growth 2019-2024 (\$ Millions)
- Figure 43. Brazil Meta Amino Acetanilide Hydrochloride Revenue Growth 2019-2024 (\$ Millions)
- Figure 44. APAC Meta Amino Acetanilide Hydrochloride Sales Market Share by Region in 2023



Figure 45. APAC Meta Amino Acetanilide Hydrochloride Revenue Market Share by Regions in 2023

Figure 46. APAC Meta Amino Acetanilide Hydrochloride Sales Market Share by Type (2019-2024)

Figure 47. APAC Meta Amino Acetanilide Hydrochloride Sales Market Share by Application (2019-2024)

Figure 48. China Meta Amino Acetanilide Hydrochloride Revenue Growth 2019-2024 (\$ Millions)

Figure 49. Japan Meta Amino Acetanilide Hydrochloride Revenue Growth 2019-2024 (\$ Millions)

Figure 50. South Korea Meta Amino Acetanilide Hydrochloride Revenue Growth 2019-2024 (\$ Millions)

Figure 51. Southeast Asia Meta Amino Acetanilide Hydrochloride Revenue Growth 2019-2024 (\$ Millions)

Figure 52. India Meta Amino Acetanilide Hydrochloride Revenue Growth 2019-2024 (\$ Millions)

Figure 53. Australia Meta Amino Acetanilide Hydrochloride Revenue Growth 2019-2024 (\$ Millions)

Figure 54. China Taiwan Meta Amino Acetanilide Hydrochloride Revenue Growth 2019-2024 (\$ Millions)

Figure 55. Europe Meta Amino Acetanilide Hydrochloride Sales Market Share by Country in 2023

Figure 56. Europe Meta Amino Acetanilide Hydrochloride Revenue Market Share by Country in 2023

Figure 57. Europe Meta Amino Acetanilide Hydrochloride Sales Market Share by Type (2019-2024)

Figure 58. Europe Meta Amino Acetanilide Hydrochloride Sales Market Share by Application (2019-2024)

Figure 59. Germany Meta Amino Acetanilide Hydrochloride Revenue Growth 2019-2024 (\$ Millions)

Figure 60. France Meta Amino Acetanilide Hydrochloride Revenue Growth 2019-2024 (\$ Millions)

Figure 61. UK Meta Amino Acetanilide Hydrochloride Revenue Growth 2019-2024 (\$ Millions)

Figure 62. Italy Meta Amino Acetanilide Hydrochloride Revenue Growth 2019-2024 (\$ Millions)

Figure 63. Russia Meta Amino Acetanilide Hydrochloride Revenue Growth 2019-2024 (\$ Millions)

Figure 64. Middle East & Africa Meta Amino Acetanilide Hydrochloride Sales Market



Share by Country in 2023

Figure 65. Middle East & Africa Meta Amino Acetanilide Hydrochloride Revenue Market Share by Country in 2023

Figure 66. Middle East & Africa Meta Amino Acetanilide Hydrochloride Sales Market Share by Type (2019-2024)

Figure 67. Middle East & Africa Meta Amino Acetanilide Hydrochloride Sales Market Share by Application (2019-2024)

Figure 68. Egypt Meta Amino Acetanilide Hydrochloride Revenue Growth 2019-2024 (\$ Millions)

Figure 69. South Africa Meta Amino Acetanilide Hydrochloride Revenue Growth 2019-2024 (\$ Millions)

Figure 70. Israel Meta Amino Acetanilide Hydrochloride Revenue Growth 2019-2024 (\$ Millions)

Figure 71. Turkey Meta Amino Acetanilide Hydrochloride Revenue Growth 2019-2024 (\$ Millions)

Figure 72. GCC Country Meta Amino Acetanilide Hydrochloride Revenue Growth 2019-2024 (\$ Millions)

Figure 73. Manufacturing Cost Structure Analysis of Meta Amino Acetanilide Hydrochloride in 2023

Figure 74. Manufacturing Process Analysis of Meta Amino Acetanilide Hydrochloride

Figure 75. Industry Chain Structure of Meta Amino Acetanilide Hydrochloride

Figure 76. Channels of Distribution

Figure 77. Global Meta Amino Acetanilide Hydrochloride Sales Market Forecast by Region (2025-2030)

Figure 78. Global Meta Amino Acetanilide Hydrochloride Revenue Market Share Forecast by Region (2025-2030)

Figure 79. Global Meta Amino Acetanilide Hydrochloride Sales Market Share Forecast by Type (2025-2030)

Figure 80. Global Meta Amino Acetanilide Hydrochloride Revenue Market Share Forecast by Type (2025-2030)

Figure 81. Global Meta Amino Acetanilide Hydrochloride Sales Market Share Forecast by Application (2025-2030)

Figure 82. Global Meta Amino Acetanilide Hydrochloride Revenue Market Share Forecast by Application (2025-2030)



I would like to order

Product name: Global Meta Amino Acetanilide Hydrochloride Market Growth 2024-2030

Product link: https://marketpublishers.com/r/G44DC07F1311EN.html

Price: US\$ 3,660.00 (Single User License / Electronic Delivery)

If you want to order Corporate License or Hard Copy, please, contact our Customer

Service:

info@marketpublishers.com

Payment

First name:

To pay by Credit Card (Visa, MasterCard, American Express, PayPal), please, click button on product page https://marketpublishers.com/r/G44DC07F1311EN.html

To pay by Wire Transfer, please, fill in your contact details in the form below:

Last name:	
Email:	
Company:	
Address:	
City:	
Zip code:	
Country:	
Tel:	
Fax:	
Your message:	
	**All fields are required
	Custumer signature

To place an order via fax simply print this form, fill in the information below and fax the completed form to +44 20 7900 3970

& Conditions at https://marketpublishers.com/docs/terms.html

Please, note that by ordering from marketpublishers.com you are agreeing to our Terms