

Global Medical Grade Bioactive Glass Market Growth 2023-2029

https://marketpublishers.com/r/G7E0B9A8E70DEN.html

Date: December 2023

Pages: 132

Price: US\$ 3,660.00 (Single User License)

ID: G7E0B9A8E70DEN

Abstracts

The report requires updating with new data and is sent in 48 hours after order is placed.

According to our LPI (LP Information) latest study, the global Medical Grade Bioactive Glass market size was valued at US\$ million in 2022. With growing demand in downstream market, the Medical Grade Bioactive Glass is forecast to a readjusted size of US\$ million by 2029 with a CAGR of % during review period.

The research report highlights the growth potential of the global Medical Grade Bioactive Glass market. Medical Grade Bioactive Glass are expected to show stable growth in the future market. However, product differentiation, reducing costs, and supply chain optimization remain crucial for the widespread adoption of Medical Grade Bioactive Glass. Market players need to invest in research and development, forge strategic partnerships, and align their offerings with evolving consumer preferences to capitalize on the immense opportunities presented by the Medical Grade Bioactive Glass market.

Key Features:

The report on Medical Grade Bioactive Glass market reflects various aspects and provide valuable insights into the industry.

Market Size and Growth: The research report provide an overview of the current size and growth of the Medical Grade Bioactive Glass market. It may include historical data, market segmentation by Type (e.g., 45S5, S53P4), and regional breakdowns.

Market Drivers and Challenges: The report can identify and analyse the factors driving



the growth of the Medical Grade Bioactive Glass market, such as government regulations, environmental concerns, technological advancements, and changing consumer preferences. It can also highlight the challenges faced by the industry, including infrastructure limitations, range anxiety, and high upfront costs.

Competitive Landscape: The research report provides analysis of the competitive landscape within the Medical Grade Bioactive Glass market. It includes profiles of key players, their market share, strategies, and product offerings. The report can also highlight emerging players and their potential impact on the market.

Technological Developments: The research report can delve into the latest technological developments in the Medical Grade Bioactive Glass industry. This include advancements in Medical Grade Bioactive Glass technology, Medical Grade Bioactive Glass new entrants, Medical Grade Bioactive Glass new investment, and other innovations that are shaping the future of Medical Grade Bioactive Glass.

Downstream Procumbent Preference: The report can shed light on customer procumbent behaviour and adoption trends in the Medical Grade Bioactive Glass market. It includes factors influencing customer ' purchasing decisions, preferences for Medical Grade Bioactive Glass product.

Government Policies and Incentives: The research report analyse the impact of government policies and incentives on the Medical Grade Bioactive Glass market. This may include an assessment of regulatory frameworks, subsidies, tax incentives, and other measures aimed at promoting Medical Grade Bioactive Glass market. The report also evaluates the effectiveness of these policies in driving market growth.

Environmental Impact and Sustainability: The research report assess the environmental impact and sustainability aspects of the Medical Grade Bioactive Glass market.

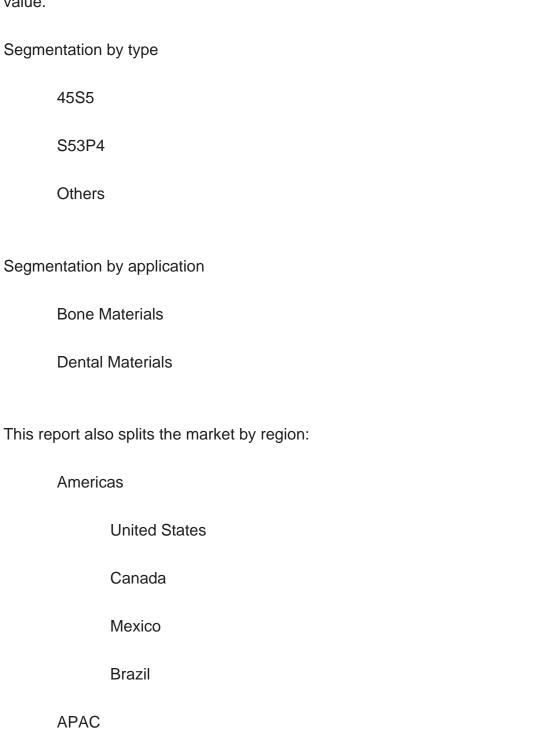
Market Forecasts and Future Outlook: Based on the analysis conducted, the research report provide market forecasts and outlook for the Medical Grade Bioactive Glass industry. This includes projections of market size, growth rates, regional trends, and predictions on technological advancements and policy developments.

Recommendations and Opportunities: The report conclude with recommendations for industry stakeholders, policymakers, and investors. It highlights potential opportunities for market players to capitalize on emerging trends, overcome challenges, and contribute to the growth and development of the Medical Grade Bioactive Glass market.



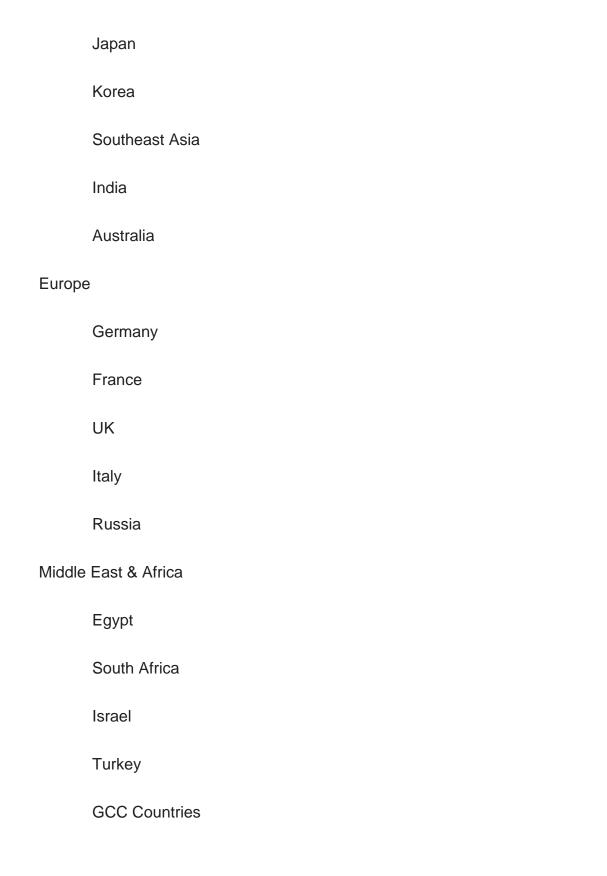
Market Segmentation:

Medical Grade Bioactive Glass market is split by Type and by Application. For the period 2018-2029, the growth among segments provides accurate calculations and forecasts for consumption value by Type, and by Application in terms of volume and value.



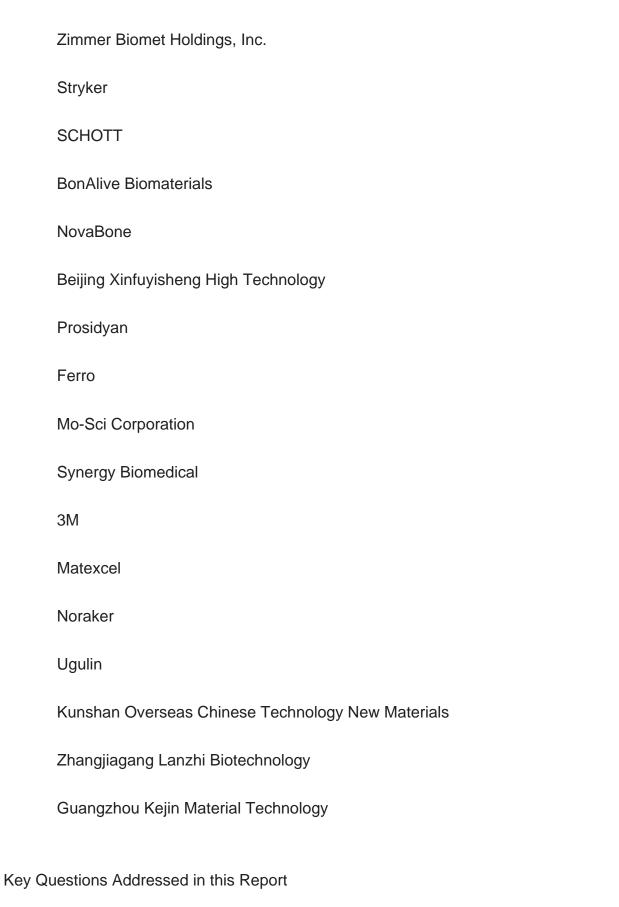
China





The below companies that are profiled have been selected based on inputs gathered from primary experts and analyzing the company's coverage, product portfolio, its market penetration.





What is the 10-year outlook for the global Medical Grade Bioactive Glass market?

Global Medical Grade Bioactive Glass Market Growth 2023-2029



What factors are driving Medical Grade Bioactive Glass market growth, globally and by region?

Which technologies are poised for the fastest growth by market and region?

How do Medical Grade Bioactive Glass market opportunities vary by end market size?

How does Medical Grade Bioactive Glass break out type, application?



Contents

1 SCOPE OF THE REPORT

- 1.1 Market Introduction
- 1.2 Years Considered
- 1.3 Research Objectives
- 1.4 Market Research Methodology
- 1.5 Research Process and Data Source
- 1.6 Economic Indicators
- 1.7 Currency Considered
- 1.8 Market Estimation Caveats

2 EXECUTIVE SUMMARY

- 2.1 World Market Overview
- 2.1.1 Global Medical Grade Bioactive Glass Annual Sales 2018-2029
- 2.1.2 World Current & Future Analysis for Medical Grade Bioactive Glass by Geographic Region, 2018, 2022 & 2029
- 2.1.3 World Current & Future Analysis for Medical Grade Bioactive Glass by Country/Region, 2018, 2022 & 2029
- 2.2 Medical Grade Bioactive Glass Segment by Type
 - 2.2.1 45S5
 - 2.2.2 S53P4
 - 2.2.3 Others
- 2.3 Medical Grade Bioactive Glass Sales by Type
 - 2.3.1 Global Medical Grade Bioactive Glass Sales Market Share by Type (2018-2023)
- 2.3.2 Global Medical Grade Bioactive Glass Revenue and Market Share by Type (2018-2023)
- 2.3.3 Global Medical Grade Bioactive Glass Sale Price by Type (2018-2023)
- 2.4 Medical Grade Bioactive Glass Segment by Application
 - 2.4.1 Bone Materials
 - 2.4.2 Dental Materials
- 2.5 Medical Grade Bioactive Glass Sales by Application
- 2.5.1 Global Medical Grade Bioactive Glass Sale Market Share by Application (2018-2023)
- 2.5.2 Global Medical Grade Bioactive Glass Revenue and Market Share by Application (2018-2023)
- 2.5.3 Global Medical Grade Bioactive Glass Sale Price by Application (2018-2023)



3 GLOBAL MEDICAL GRADE BIOACTIVE GLASS BY COMPANY

- 3.1 Global Medical Grade Bioactive Glass Breakdown Data by Company
 - 3.1.1 Global Medical Grade Bioactive Glass Annual Sales by Company (2018-2023)
- 3.1.2 Global Medical Grade Bioactive Glass Sales Market Share by Company (2018-2023)
- 3.2 Global Medical Grade Bioactive Glass Annual Revenue by Company (2018-2023)
 - 3.2.1 Global Medical Grade Bioactive Glass Revenue by Company (2018-2023)
- 3.2.2 Global Medical Grade Bioactive Glass Revenue Market Share by Company (2018-2023)
- 3.3 Global Medical Grade Bioactive Glass Sale Price by Company
- 3.4 Key Manufacturers Medical Grade Bioactive Glass Producing Area Distribution, Sales Area, Product Type
- 3.4.1 Key Manufacturers Medical Grade Bioactive Glass Product Location Distribution
- 3.4.2 Players Medical Grade Bioactive Glass Products Offered
- 3.5 Market Concentration Rate Analysis
 - 3.5.1 Competition Landscape Analysis
 - 3.5.2 Concentration Ratio (CR3, CR5 and CR10) & (2018-2023)
- 3.6 New Products and Potential Entrants
- 3.7 Mergers & Acquisitions, Expansion

4 WORLD HISTORIC REVIEW FOR MEDICAL GRADE BIOACTIVE GLASS BY GEOGRAPHIC REGION

- 4.1 World Historic Medical Grade Bioactive Glass Market Size by Geographic Region (2018-2023)
- 4.1.1 Global Medical Grade Bioactive Glass Annual Sales by Geographic Region (2018-2023)
- 4.1.2 Global Medical Grade Bioactive Glass Annual Revenue by Geographic Region (2018-2023)
- 4.2 World Historic Medical Grade Bioactive Glass Market Size by Country/Region (2018-2023)
- 4.2.1 Global Medical Grade Bioactive Glass Annual Sales by Country/Region (2018-2023)
- 4.2.2 Global Medical Grade Bioactive Glass Annual Revenue by Country/Region (2018-2023)
- 4.3 Americas Medical Grade Bioactive Glass Sales Growth
- 4.4 APAC Medical Grade Bioactive Glass Sales Growth



- 4.5 Europe Medical Grade Bioactive Glass Sales Growth
- 4.6 Middle East & Africa Medical Grade Bioactive Glass Sales Growth

5 AMERICAS

- 5.1 Americas Medical Grade Bioactive Glass Sales by Country
 - 5.1.1 Americas Medical Grade Bioactive Glass Sales by Country (2018-2023)
- 5.1.2 Americas Medical Grade Bioactive Glass Revenue by Country (2018-2023)
- 5.2 Americas Medical Grade Bioactive Glass Sales by Type
- 5.3 Americas Medical Grade Bioactive Glass Sales by Application
- 5.4 United States
- 5.5 Canada
- 5.6 Mexico
- 5.7 Brazil

6 APAC

- 6.1 APAC Medical Grade Bioactive Glass Sales by Region
 - 6.1.1 APAC Medical Grade Bioactive Glass Sales by Region (2018-2023)
- 6.1.2 APAC Medical Grade Bioactive Glass Revenue by Region (2018-2023)
- 6.2 APAC Medical Grade Bioactive Glass Sales by Type
- 6.3 APAC Medical Grade Bioactive Glass Sales by Application
- 6.4 China
- 6.5 Japan
- 6.6 South Korea
- 6.7 Southeast Asia
- 6.8 India
- 6.9 Australia
- 6.10 China Taiwan

7 EUROPE

- 7.1 Europe Medical Grade Bioactive Glass by Country
- 7.1.1 Europe Medical Grade Bioactive Glass Sales by Country (2018-2023)
- 7.1.2 Europe Medical Grade Bioactive Glass Revenue by Country (2018-2023)
- 7.2 Europe Medical Grade Bioactive Glass Sales by Type
- 7.3 Europe Medical Grade Bioactive Glass Sales by Application
- 7.4 Germany
- 7.5 France



- 7.6 UK
- 7.7 Italy
- 7.8 Russia

8 MIDDLE EAST & AFRICA

- 8.1 Middle East & Africa Medical Grade Bioactive Glass by Country
- 8.1.1 Middle East & Africa Medical Grade Bioactive Glass Sales by Country (2018-2023)
- 8.1.2 Middle East & Africa Medical Grade Bioactive Glass Revenue by Country (2018-2023)
- 8.2 Middle East & Africa Medical Grade Bioactive Glass Sales by Type
- 8.3 Middle East & Africa Medical Grade Bioactive Glass Sales by Application
- 8.4 Egypt
- 8.5 South Africa
- 8.6 Israel
- 8.7 Turkey
- 8.8 GCC Countries

9 MARKET DRIVERS, CHALLENGES AND TRENDS

- 9.1 Market Drivers & Growth Opportunities
- 9.2 Market Challenges & Risks
- 9.3 Industry Trends

10 MANUFACTURING COST STRUCTURE ANALYSIS

- 10.1 Raw Material and Suppliers
- 10.2 Manufacturing Cost Structure Analysis of Medical Grade Bioactive Glass
- 10.3 Manufacturing Process Analysis of Medical Grade Bioactive Glass
- 10.4 Industry Chain Structure of Medical Grade Bioactive Glass

11 MARKETING, DISTRIBUTORS AND CUSTOMER

- 11.1 Sales Channel
 - 11.1.1 Direct Channels
 - 11.1.2 Indirect Channels
- 11.2 Medical Grade Bioactive Glass Distributors
- 11.3 Medical Grade Bioactive Glass Customer



12 WORLD FORECAST REVIEW FOR MEDICAL GRADE BIOACTIVE GLASS BY GEOGRAPHIC REGION

- 12.1 Global Medical Grade Bioactive Glass Market Size Forecast by Region
 - 12.1.1 Global Medical Grade Bioactive Glass Forecast by Region (2024-2029)
- 12.1.2 Global Medical Grade Bioactive Glass Annual Revenue Forecast by Region (2024-2029)
- 12.2 Americas Forecast by Country
- 12.3 APAC Forecast by Region
- 12.4 Europe Forecast by Country
- 12.5 Middle East & Africa Forecast by Country
- 12.6 Global Medical Grade Bioactive Glass Forecast by Type
- 12.7 Global Medical Grade Bioactive Glass Forecast by Application

13 KEY PLAYERS ANALYSIS

- 13.1 Zimmer Biomet Holdings, Inc.
 - 13.1.1 Zimmer Biomet Holdings, Inc. Company Information
- 13.1.2 Zimmer Biomet Holdings, Inc. Medical Grade Bioactive Glass Product Portfolios and Specifications
- 13.1.3 Zimmer Biomet Holdings, Inc. Medical Grade Bioactive Glass Sales, Revenue, Price and Gross Margin (2018-2023)
 - 13.1.4 Zimmer Biomet Holdings, Inc. Main Business Overview
 - 13.1.5 Zimmer Biomet Holdings, Inc. Latest Developments
- 13.2 Stryker
 - 13.2.1 Stryker Company Information
 - 13.2.2 Stryker Medical Grade Bioactive Glass Product Portfolios and Specifications
- 13.2.3 Stryker Medical Grade Bioactive Glass Sales, Revenue, Price and Gross Margin (2018-2023)
 - 13.2.4 Stryker Main Business Overview
 - 13.2.5 Stryker Latest Developments
- 13.3 SCHOTT
 - 13.3.1 SCHOTT Company Information
 - 13.3.2 SCHOTT Medical Grade Bioactive Glass Product Portfolios and Specifications
- 13.3.3 SCHOTT Medical Grade Bioactive Glass Sales, Revenue, Price and Gross
- Margin (2018-2023)
 - 13.3.4 SCHOTT Main Business Overview
 - 13.3.5 SCHOTT Latest Developments



- 13.4 BonAlive Biomaterials
 - 13.4.1 BonAlive Biomaterials Company Information
- 13.4.2 BonAlive Biomaterials Medical Grade Bioactive Glass Product Portfolios and Specifications
- 13.4.3 BonAlive Biomaterials Medical Grade Bioactive Glass Sales, Revenue, Price and Gross Margin (2018-2023)
 - 13.4.4 BonAlive Biomaterials Main Business Overview
 - 13.4.5 BonAlive Biomaterials Latest Developments
- 13.5 NovaBone
 - 13.5.1 NovaBone Company Information
 - 13.5.2 NovaBone Medical Grade Bioactive Glass Product Portfolios and Specifications
- 13.5.3 NovaBone Medical Grade Bioactive Glass Sales, Revenue, Price and Gross Margin (2018-2023)
 - 13.5.4 NovaBone Main Business Overview
 - 13.5.5 NovaBone Latest Developments
- 13.6 Beijing Xinfuyisheng High Technology
 - 13.6.1 Beijing Xinfuyisheng High Technology Company Information
- 13.6.2 Beijing Xinfuyisheng High Technology Medical Grade Bioactive Glass Product Portfolios and Specifications
- 13.6.3 Beijing Xinfuyisheng High Technology Medical Grade Bioactive Glass Sales, Revenue, Price and Gross Margin (2018-2023)
- 13.6.4 Beijing Xinfuyisheng High Technology Main Business Overview
- 13.6.5 Beijing Xinfuyisheng High Technology Latest Developments
- 13.7 Prosidyan
 - 13.7.1 Prosidyan Company Information
 - 13.7.2 Prosidyan Medical Grade Bioactive Glass Product Portfolios and Specifications
- 13.7.3 Prosidyan Medical Grade Bioactive Glass Sales, Revenue, Price and Gross Margin (2018-2023)
 - 13.7.4 Prosidyan Main Business Overview
 - 13.7.5 Prosidyan Latest Developments
- 13.8 Ferro
 - 13.8.1 Ferro Company Information
 - 13.8.2 Ferro Medical Grade Bioactive Glass Product Portfolios and Specifications
- 13.8.3 Ferro Medical Grade Bioactive Glass Sales, Revenue, Price and Gross Margin (2018-2023)
 - 13.8.4 Ferro Main Business Overview
 - 13.8.5 Ferro Latest Developments
- 13.9 Mo-Sci Corporation
 - 13.9.1 Mo-Sci Corporation Company Information



- 13.9.2 Mo-Sci Corporation Medical Grade Bioactive Glass Product Portfolios and Specifications
- 13.9.3 Mo-Sci Corporation Medical Grade Bioactive Glass Sales, Revenue, Price and Gross Margin (2018-2023)
 - 13.9.4 Mo-Sci Corporation Main Business Overview
 - 13.9.5 Mo-Sci Corporation Latest Developments
- 13.10 Synergy Biomedical
 - 13.10.1 Synergy Biomedical Company Information
- 13.10.2 Synergy Biomedical Medical Grade Bioactive Glass Product Portfolios and Specifications
- 13.10.3 Synergy Biomedical Medical Grade Bioactive Glass Sales, Revenue, Price and Gross Margin (2018-2023)
 - 13.10.4 Synergy Biomedical Main Business Overview
 - 13.10.5 Synergy Biomedical Latest Developments
- 13.11 3M
 - 13.11.1 3M Company Information
 - 13.11.2 3M Medical Grade Bioactive Glass Product Portfolios and Specifications
- 13.11.3 3M Medical Grade Bioactive Glass Sales, Revenue, Price and Gross Margin (2018-2023)
 - 13.11.4 3M Main Business Overview
 - 13.11.5 3M Latest Developments
- 13.12 Matexcel
 - 13.12.1 Matexcel Company Information
- 13.12.2 Matexcel Medical Grade Bioactive Glass Product Portfolios and Specifications
- 13.12.3 Matexcel Medical Grade Bioactive Glass Sales, Revenue, Price and Gross Margin (2018-2023)
 - 13.12.4 Matexcel Main Business Overview
 - 13.12.5 Matexcel Latest Developments
- 13.13 Noraker
 - 13.13.1 Noraker Company Information
- 13.13.2 Noraker Medical Grade Bioactive Glass Product Portfolios and Specifications
- 13.13.3 Noraker Medical Grade Bioactive Glass Sales, Revenue, Price and Gross Margin (2018-2023)
 - 13.13.4 Noraker Main Business Overview
 - 13.13.5 Noraker Latest Developments
- 13.14 Ugulin
 - 13.14.1 Ugulin Company Information
- 13.14.2 Ugulin Medical Grade Bioactive Glass Product Portfolios and Specifications
- 13.14.3 Ugulin Medical Grade Bioactive Glass Sales, Revenue, Price and Gross



Margin (2018-2023)

- 13.14.4 Ugulin Main Business Overview
- 13.14.5 Ugulin Latest Developments
- 13.15 Kunshan Overseas Chinese Technology New Materials
 - 13.15.1 Kunshan Overseas Chinese Technology New Materials Company Information
- 13.15.2 Kunshan Overseas Chinese Technology New Materials Medical Grade

Bioactive Glass Product Portfolios and Specifications

- 13.15.3 Kunshan Overseas Chinese Technology New Materials Medical Grade Bioactive Glass Sales, Revenue, Price and Gross Margin (2018-2023)
- 13.15.4 Kunshan Overseas Chinese Technology New Materials Main Business Overview
 - 13.15.5 Kunshan Overseas Chinese Technology New Materials Latest Developments
- 13.16 Zhangjiagang Lanzhi Biotechnology
 - 13.16.1 Zhangjiagang Lanzhi Biotechnology Company Information
- 13.16.2 Zhangjiagang Lanzhi Biotechnology Medical Grade Bioactive Glass Product Portfolios and Specifications
- 13.16.3 Zhangjiagang Lanzhi Biotechnology Medical Grade Bioactive Glass Sales, Revenue, Price and Gross Margin (2018-2023)
 - 13.16.4 Zhangjiagang Lanzhi Biotechnology Main Business Overview
 - 13.16.5 Zhangjiagang Lanzhi Biotechnology Latest Developments
- 13.17 Guangzhou Kejin Material Technology
 - 13.17.1 Guangzhou Kejin Material Technology Company Information
- 13.17.2 Guangzhou Kejin Material Technology Medical Grade Bioactive Glass Product Portfolios and Specifications
- 13.17.3 Guangzhou Kejin Material Technology Medical Grade Bioactive Glass Sales, Revenue, Price and Gross Margin (2018-2023)
 - 13.17.4 Guangzhou Kejin Material Technology Main Business Overview
- 13.17.5 Guangzhou Kejin Material Technology Latest Developments

14 RESEARCH FINDINGS AND CONCLUSION



List Of Tables

LIST OF TABLES

- Table 1. Medical Grade Bioactive Glass Annual Sales CAGR by Geographic Region (2018, 2022 & 2029) & (\$ millions)
- Table 2. Medical Grade Bioactive Glass Annual Sales CAGR by Country/Region (2018, 2022 & 2029) & (\$ millions)
- Table 3. Major Players of 45S5
- Table 4. Major Players of S53P4
- Table 5. Major Players of Others
- Table 6. Global Medical Grade Bioactive Glass Sales by Type (2018-2023) & (Tons)
- Table 7. Global Medical Grade Bioactive Glass Sales Market Share by Type (2018-2023)
- Table 8. Global Medical Grade Bioactive Glass Revenue by Type (2018-2023) & (\$ million)
- Table 9. Global Medical Grade Bioactive Glass Revenue Market Share by Type (2018-2023)
- Table 10. Global Medical Grade Bioactive Glass Sale Price by Type (2018-2023) & (US\$/Ton)
- Table 11. Global Medical Grade Bioactive Glass Sales by Application (2018-2023) & (Tons)
- Table 12. Global Medical Grade Bioactive Glass Sales Market Share by Application (2018-2023)
- Table 13. Global Medical Grade Bioactive Glass Revenue by Application (2018-2023)
- Table 14. Global Medical Grade Bioactive Glass Revenue Market Share by Application (2018-2023)
- Table 15. Global Medical Grade Bioactive Glass Sale Price by Application (2018-2023) & (US\$/Ton)
- Table 16. Global Medical Grade Bioactive Glass Sales by Company (2018-2023) & (Tons)
- Table 17. Global Medical Grade Bioactive Glass Sales Market Share by Company (2018-2023)
- Table 18. Global Medical Grade Bioactive Glass Revenue by Company (2018-2023) (\$ Millions)
- Table 19. Global Medical Grade Bioactive Glass Revenue Market Share by Company (2018-2023)
- Table 20. Global Medical Grade Bioactive Glass Sale Price by Company (2018-2023) & (US\$/Ton)



- Table 21. Key Manufacturers Medical Grade Bioactive Glass Producing Area Distribution and Sales Area
- Table 22. Players Medical Grade Bioactive Glass Products Offered
- Table 23. Medical Grade Bioactive Glass Concentration Ratio (CR3, CR5 and CR10) & (2018-2023)
- Table 24. New Products and Potential Entrants
- Table 25. Mergers & Acquisitions, Expansion
- Table 26. Global Medical Grade Bioactive Glass Sales by Geographic Region (2018-2023) & (Tons)
- Table 27. Global Medical Grade Bioactive Glass Sales Market Share Geographic Region (2018-2023)
- Table 28. Global Medical Grade Bioactive Glass Revenue by Geographic Region (2018-2023) & (\$ millions)
- Table 29. Global Medical Grade Bioactive Glass Revenue Market Share by Geographic Region (2018-2023)
- Table 30. Global Medical Grade Bioactive Glass Sales by Country/Region (2018-2023) & (Tons)
- Table 31. Global Medical Grade Bioactive Glass Sales Market Share by Country/Region (2018-2023)
- Table 32. Global Medical Grade Bioactive Glass Revenue by Country/Region (2018-2023) & (\$ millions)
- Table 33. Global Medical Grade Bioactive Glass Revenue Market Share by Country/Region (2018-2023)
- Table 34. Americas Medical Grade Bioactive Glass Sales by Country (2018-2023) & (Tons)
- Table 35. Americas Medical Grade Bioactive Glass Sales Market Share by Country (2018-2023)
- Table 36. Americas Medical Grade Bioactive Glass Revenue by Country (2018-2023) & (\$ Millions)
- Table 37. Americas Medical Grade Bioactive Glass Revenue Market Share by Country (2018-2023)
- Table 38. Americas Medical Grade Bioactive Glass Sales by Type (2018-2023) & (Tons)
- Table 39. Americas Medical Grade Bioactive Glass Sales by Application (2018-2023) & (Tons)
- Table 40. APAC Medical Grade Bioactive Glass Sales by Region (2018-2023) & (Tons)
- Table 41. APAC Medical Grade Bioactive Glass Sales Market Share by Region (2018-2023)
- Table 42. APAC Medical Grade Bioactive Glass Revenue by Region (2018-2023) & (\$



Millions)

- Table 43. APAC Medical Grade Bioactive Glass Revenue Market Share by Region (2018-2023)
- Table 44. APAC Medical Grade Bioactive Glass Sales by Type (2018-2023) & (Tons)
- Table 45. APAC Medical Grade Bioactive Glass Sales by Application (2018-2023) & (Tons)
- Table 46. Europe Medical Grade Bioactive Glass Sales by Country (2018-2023) & (Tons)
- Table 47. Europe Medical Grade Bioactive Glass Sales Market Share by Country (2018-2023)
- Table 48. Europe Medical Grade Bioactive Glass Revenue by Country (2018-2023) & (\$ Millions)
- Table 49. Europe Medical Grade Bioactive Glass Revenue Market Share by Country (2018-2023)
- Table 50. Europe Medical Grade Bioactive Glass Sales by Type (2018-2023) & (Tons)
- Table 51. Europe Medical Grade Bioactive Glass Sales by Application (2018-2023) & (Tons)
- Table 52. Middle East & Africa Medical Grade Bioactive Glass Sales by Country (2018-2023) & (Tons)
- Table 53. Middle East & Africa Medical Grade Bioactive Glass Sales Market Share by Country (2018-2023)
- Table 54. Middle East & Africa Medical Grade Bioactive Glass Revenue by Country (2018-2023) & (\$ Millions)
- Table 55. Middle East & Africa Medical Grade Bioactive Glass Revenue Market Share by Country (2018-2023)
- Table 56. Middle East & Africa Medical Grade Bioactive Glass Sales by Type (2018-2023) & (Tons)
- Table 57. Middle East & Africa Medical Grade Bioactive Glass Sales by Application (2018-2023) & (Tons)
- Table 58. Key Market Drivers & Growth Opportunities of Medical Grade Bioactive Glass
- Table 59. Key Market Challenges & Risks of Medical Grade Bioactive Glass
- Table 60. Key Industry Trends of Medical Grade Bioactive Glass
- Table 61. Medical Grade Bioactive Glass Raw Material
- Table 62. Key Suppliers of Raw Materials
- Table 63. Medical Grade Bioactive Glass Distributors List
- Table 64. Medical Grade Bioactive Glass Customer List
- Table 65. Global Medical Grade Bioactive Glass Sales Forecast by Region (2024-2029) & (Tons)
- Table 66. Global Medical Grade Bioactive Glass Revenue Forecast by Region



(2024-2029) & (\$ millions)

Table 67. Americas Medical Grade Bioactive Glass Sales Forecast by Country (2024-2029) & (Tons)

Table 68. Americas Medical Grade Bioactive Glass Revenue Forecast by Country (2024-2029) & (\$ millions)

Table 69. APAC Medical Grade Bioactive Glass Sales Forecast by Region (2024-2029) & (Tons)

Table 70. APAC Medical Grade Bioactive Glass Revenue Forecast by Region (2024-2029) & (\$ millions)

Table 71. Europe Medical Grade Bioactive Glass Sales Forecast by Country (2024-2029) & (Tons)

Table 72. Europe Medical Grade Bioactive Glass Revenue Forecast by Country (2024-2029) & (\$ millions)

Table 73. Middle East & Africa Medical Grade Bioactive Glass Sales Forecast by Country (2024-2029) & (Tons)

Table 74. Middle East & Africa Medical Grade Bioactive Glass Revenue Forecast by Country (2024-2029) & (\$ millions)

Table 75. Global Medical Grade Bioactive Glass Sales Forecast by Type (2024-2029) & (Tons)

Table 76. Global Medical Grade Bioactive Glass Revenue Forecast by Type (2024-2029) & (\$ Millions)

Table 77. Global Medical Grade Bioactive Glass Sales Forecast by Application (2024-2029) & (Tons)

Table 78. Global Medical Grade Bioactive Glass Revenue Forecast by Application (2024-2029) & (\$ Millions)

Table 79. Zimmer Biomet Holdings, Inc. Basic Information, Medical Grade Bioactive Glass Manufacturing Base, Sales Area and Its Competitors

Table 80. Zimmer Biomet Holdings, Inc. Medical Grade Bioactive Glass Product Portfolios and Specifications

Table 81. Zimmer Biomet Holdings, Inc. Medical Grade Bioactive Glass Sales (Tons),

Revenue (\$ Million), Price (US\$/Ton) and Gross Margin (2018-2023)

Table 82. Zimmer Biomet Holdings, Inc. Main Business

Table 83. Zimmer Biomet Holdings, Inc. Latest Developments

Table 84. Stryker Basic Information, Medical Grade Bioactive Glass Manufacturing Base, Sales Area and Its Competitors

Table 85. Stryker Medical Grade Bioactive Glass Product Portfolios and Specifications

Table 86. Stryker Medical Grade Bioactive Glass Sales (Tons), Revenue (\$ Million),

Price (US\$/Ton) and Gross Margin (2018-2023)

Table 87. Stryker Main Business



Table 88. Stryker Latest Developments

Table 89. SCHOTT Basic Information, Medical Grade Bioactive Glass Manufacturing

Base, Sales Area and Its Competitors

Table 90. SCHOTT Medical Grade Bioactive Glass Product Portfolios and

Specifications

Table 91. SCHOTT Medical Grade Bioactive Glass Sales (Tons), Revenue (\$ Million),

Price (US\$/Ton) and Gross Margin (2018-2023)

Table 92. SCHOTT Main Business

Table 93. SCHOTT Latest Developments

Table 94. BonAlive Biomaterials Basic Information, Medical Grade Bioactive Glass

Manufacturing Base, Sales Area and Its Competitors

Table 95. BonAlive Biomaterials Medical Grade Bioactive Glass Product Portfolios and

Specifications

Table 96. BonAlive Biomaterials Medical Grade Bioactive Glass Sales (Tons), Revenue

(\$ Million), Price (US\$/Ton) and Gross Margin (2018-2023)

Table 97. BonAlive Biomaterials Main Business

Table 98. BonAlive Biomaterials Latest Developments

Table 99. NovaBone Basic Information, Medical Grade Bioactive Glass Manufacturing

Base, Sales Area and Its Competitors

Table 100. NovaBone Medical Grade Bioactive Glass Product Portfolios and

Specifications

Table 101. NovaBone Medical Grade Bioactive Glass Sales (Tons), Revenue (\$

Million), Price (US\$/Ton) and Gross Margin (2018-2023)

Table 102. NovaBone Main Business

Table 103. NovaBone Latest Developments

Table 104. Beijing Xinfuyisheng High Technology Basic Information, Medical Grade

Bioactive Glass Manufacturing Base, Sales Area and Its Competitors

Table 105. Beijing Xinfuyisheng High Technology Medical Grade Bioactive Glass

Product Portfolios and Specifications

Table 106. Beijing Xinfuyisheng High Technology Medical Grade Bioactive Glass Sales

(Tons), Revenue (\$ Million), Price (US\$/Ton) and Gross Margin (2018-2023)

Table 107. Beijing Xinfuyisheng High Technology Main Business

Table 108. Beijing Xinfuyisheng High Technology Latest Developments

Table 109. Prosidyan Basic Information, Medical Grade Bioactive Glass Manufacturing

Base, Sales Area and Its Competitors

Table 110. Prosidyan Medical Grade Bioactive Glass Product Portfolios and

Specifications

Table 111. Prosidyan Medical Grade Bioactive Glass Sales (Tons), Revenue (\$ Million),

Price (US\$/Ton) and Gross Margin (2018-2023)



Table 112. Prosidyan Main Business

Table 113. Prosidyan Latest Developments

Table 114. Ferro Basic Information, Medical Grade Bioactive Glass Manufacturing

Base, Sales Area and Its Competitors

Table 115. Ferro Medical Grade Bioactive Glass Product Portfolios and Specifications

Table 116. Ferro Medical Grade Bioactive Glass Sales (Tons), Revenue (\$ Million),

Price (US\$/Ton) and Gross Margin (2018-2023)

Table 117. Ferro Main Business

Table 118. Ferro Latest Developments

Table 119. Mo-Sci Corporation Basic Information, Medical Grade Bioactive Glass

Manufacturing Base, Sales Area and Its Competitors

Table 120. Mo-Sci Corporation Medical Grade Bioactive Glass Product Portfolios and Specifications

Table 121. Mo-Sci Corporation Medical Grade Bioactive Glass Sales (Tons), Revenue

(\$ Million), Price (US\$/Ton) and Gross Margin (2018-2023)

Table 122. Mo-Sci Corporation Main Business

Table 123. Mo-Sci Corporation Latest Developments

Table 124. Synergy Biomedical Basic Information, Medical Grade Bioactive Glass

Manufacturing Base, Sales Area and Its Competitors

Table 125. Synergy Biomedical Medical Grade Bioactive Glass Product Portfolios and Specifications

Table 126. Synergy Biomedical Medical Grade Bioactive Glass Sales (Tons), Revenue

(\$ Million), Price (US\$/Ton) and Gross Margin (2018-2023)

Table 127. Synergy Biomedical Main Business

Table 128. Synergy Biomedical Latest Developments

Table 129. 3M Basic Information, Medical Grade Bioactive Glass Manufacturing Base,

Sales Area and Its Competitors

Table 130. 3M Medical Grade Bioactive Glass Product Portfolios and Specifications

Table 131. 3M Medical Grade Bioactive Glass Sales (Tons), Revenue (\$ Million), Price

(US\$/Ton) and Gross Margin (2018-2023)

Table 132. 3M Main Business

Table 133. 3M Latest Developments

Table 134. Matexcel Basic Information, Medical Grade Bioactive Glass Manufacturing

Base, Sales Area and Its Competitors

Table 135. Matexcel Medical Grade Bioactive Glass Product Portfolios and

Specifications

Table 136. Matexcel Medical Grade Bioactive Glass Sales (Tons), Revenue (\$ Million),

Price (US\$/Ton) and Gross Margin (2018-2023)

Table 137. Matexcel Main Business



Table 138. Matexcel Latest Developments

Table 139. Noraker Basic Information, Medical Grade Bioactive Glass Manufacturing

Base, Sales Area and Its Competitors

Table 140. Noraker Medical Grade Bioactive Glass Product Portfolios and

Specifications

Table 141. Noraker Medical Grade Bioactive Glass Sales (Tons), Revenue (\$ Million),

Price (US\$/Ton) and Gross Margin (2018-2023)

Table 142. Noraker Main Business

Table 143. Noraker Latest Developments

Table 144. Ugulin Basic Information, Medical Grade Bioactive Glass Manufacturing

Base, Sales Area and Its Competitors

Table 145. Ugulin Medical Grade Bioactive Glass Product Portfolios and Specifications

Table 146. Ugulin Medical Grade Bioactive Glass Sales (Tons), Revenue (\$ Million),

Price (US\$/Ton) and Gross Margin (2018-2023)

Table 147. Ugulin Main Business

Table 148. Ugulin Latest Developments

Table 149. Kunshan Overseas Chinese Technology New Materials Basic Information,

Medical Grade Bioactive Glass Manufacturing Base, Sales Area and Its Competitors

Table 150. Kunshan Overseas Chinese Technology New Materials Medical Grade

Bioactive Glass Product Portfolios and Specifications

Table 151. Kunshan Overseas Chinese Technology New Materials Medical Grade

Bioactive Glass Sales (Tons), Revenue (\$ Million), Price (US\$/Ton) and Gross Margin (2018-2023)

Table 152. Kunshan Overseas Chinese Technology New Materials Main Business

Table 153. Kunshan Overseas Chinese Technology New Materials Latest

Developments

Table 154. Zhangjiagang Lanzhi Biotechnology Basic Information, Medical Grade

Bioactive Glass Manufacturing Base, Sales Area and Its Competitors

Table 155. Zhangjiagang Lanzhi Biotechnology Medical Grade Bioactive Glass Product

Portfolios and Specifications

Table 156. Zhangjiagang Lanzhi Biotechnology Medical Grade Bioactive Glass Sales

(Tons), Revenue (\$ Million), Price (US\$/Ton) and Gross Margin (2018-2023)

Table 157. Zhangjiagang Lanzhi Biotechnology Main Business

Table 158. Zhangjiagang Lanzhi Biotechnology Latest Developments

Table 159. Guangzhou Kejin Material Technology Basic Information, Medical Grade

Bioactive Glass Manufacturing Base, Sales Area and Its Competitors

Table 160. Guangzhou Kejin Material Technology Medical Grade Bioactive Glass

Product Portfolios and Specifications

Table 161. Guangzhou Kejin Material Technology Medical Grade Bioactive Glass Sales



(Tons), Revenue (\$ Million), Price (US\$/Ton) and Gross Margin (2018-2023)

Table 162. Guangzhou Kejin Material Technology Main Business

Table 163. Guangzhou Kejin Material Technology Latest Developments



List Of Figures

LIST OF FIGURES

- Figure 1. Picture of Medical Grade Bioactive Glass
- Figure 2. Medical Grade Bioactive Glass Report Years Considered
- Figure 3. Research Objectives
- Figure 4. Research Methodology
- Figure 5. Research Process and Data Source
- Figure 6. Global Medical Grade Bioactive Glass Sales Growth Rate 2018-2029 (Tons)
- Figure 7. Global Medical Grade Bioactive Glass Revenue Growth Rate 2018-2029 (\$ Millions)
- Figure 8. Medical Grade Bioactive Glass Sales by Region (2018, 2022 & 2029) & (\$ Millions)
- Figure 9. Product Picture of 45S5
- Figure 10. Product Picture of S53P4
- Figure 11. Product Picture of Others
- Figure 12. Global Medical Grade Bioactive Glass Sales Market Share by Type in 2022
- Figure 13. Global Medical Grade Bioactive Glass Revenue Market Share by Type (2018-2023)
- Figure 14. Medical Grade Bioactive Glass Consumed in Bone Materials
- Figure 15. Global Medical Grade Bioactive Glass Market: Bone Materials (2018-2023) & (Tons)
- Figure 16. Medical Grade Bioactive Glass Consumed in Dental Materials
- Figure 17. Global Medical Grade Bioactive Glass Market: Dental Materials (2018-2023) & (Tons)
- Figure 18. Global Medical Grade Bioactive Glass Sales Market Share by Application (2022)
- Figure 19. Global Medical Grade Bioactive Glass Revenue Market Share by Application in 2022
- Figure 20. Medical Grade Bioactive Glass Sales Market by Company in 2022 (Tons)
- Figure 21. Global Medical Grade Bioactive Glass Sales Market Share by Company in 2022
- Figure 22. Medical Grade Bioactive Glass Revenue Market by Company in 2022 (\$ Million)
- Figure 23. Global Medical Grade Bioactive Glass Revenue Market Share by Company in 2022
- Figure 24. Global Medical Grade Bioactive Glass Sales Market Share by Geographic Region (2018-2023)



- Figure 25. Global Medical Grade Bioactive Glass Revenue Market Share by Geographic Region in 2022
- Figure 26. Americas Medical Grade Bioactive Glass Sales 2018-2023 (Tons)
- Figure 27. Americas Medical Grade Bioactive Glass Revenue 2018-2023 (\$ Millions)
- Figure 28. APAC Medical Grade Bioactive Glass Sales 2018-2023 (Tons)
- Figure 29. APAC Medical Grade Bioactive Glass Revenue 2018-2023 (\$ Millions)
- Figure 30. Europe Medical Grade Bioactive Glass Sales 2018-2023 (Tons)
- Figure 31. Europe Medical Grade Bioactive Glass Revenue 2018-2023 (\$ Millions)
- Figure 32. Middle East & Africa Medical Grade Bioactive Glass Sales 2018-2023 (Tons)
- Figure 33. Middle East & Africa Medical Grade Bioactive Glass Revenue 2018-2023 (\$ Millions)
- Figure 34. Americas Medical Grade Bioactive Glass Sales Market Share by Country in 2022
- Figure 35. Americas Medical Grade Bioactive Glass Revenue Market Share by Country in 2022
- Figure 36. Americas Medical Grade Bioactive Glass Sales Market Share by Type (2018-2023)
- Figure 37. Americas Medical Grade Bioactive Glass Sales Market Share by Application (2018-2023)
- Figure 38. United States Medical Grade Bioactive Glass Revenue Growth 2018-2023 (\$ Millions)
- Figure 39. Canada Medical Grade Bioactive Glass Revenue Growth 2018-2023 (\$ Millions)
- Figure 40. Mexico Medical Grade Bioactive Glass Revenue Growth 2018-2023 (\$ Millions)
- Figure 41. Brazil Medical Grade Bioactive Glass Revenue Growth 2018-2023 (\$ Millions)
- Figure 42. APAC Medical Grade Bioactive Glass Sales Market Share by Region in 2022
- Figure 43. APAC Medical Grade Bioactive Glass Revenue Market Share by Regions in 2022
- Figure 44. APAC Medical Grade Bioactive Glass Sales Market Share by Type (2018-2023)
- Figure 45. APAC Medical Grade Bioactive Glass Sales Market Share by Application (2018-2023)
- Figure 46. China Medical Grade Bioactive Glass Revenue Growth 2018-2023 (\$ Millions)
- Figure 47. Japan Medical Grade Bioactive Glass Revenue Growth 2018-2023 (\$ Millions)
- Figure 48. South Korea Medical Grade Bioactive Glass Revenue Growth 2018-2023 (\$



Millions)

- Figure 49. Southeast Asia Medical Grade Bioactive Glass Revenue Growth 2018-2023 (\$ Millions)
- Figure 50. India Medical Grade Bioactive Glass Revenue Growth 2018-2023 (\$ Millions)
- Figure 51. Australia Medical Grade Bioactive Glass Revenue Growth 2018-2023 (\$ Millions)
- Figure 52. China Taiwan Medical Grade Bioactive Glass Revenue Growth 2018-2023 (\$ Millions)
- Figure 53. Europe Medical Grade Bioactive Glass Sales Market Share by Country in 2022
- Figure 54. Europe Medical Grade Bioactive Glass Revenue Market Share by Country in 2022
- Figure 55. Europe Medical Grade Bioactive Glass Sales Market Share by Type (2018-2023)
- Figure 56. Europe Medical Grade Bioactive Glass Sales Market Share by Application (2018-2023)
- Figure 57. Germany Medical Grade Bioactive Glass Revenue Growth 2018-2023 (\$ Millions)
- Figure 58. France Medical Grade Bioactive Glass Revenue Growth 2018-2023 (\$ Millions)
- Figure 59. UK Medical Grade Bioactive Glass Revenue Growth 2018-2023 (\$ Millions)
- Figure 60. Italy Medical Grade Bioactive Glass Revenue Growth 2018-2023 (\$ Millions)
- Figure 61. Russia Medical Grade Bioactive Glass Revenue Growth 2018-2023 (\$ Millions)
- Figure 62. Middle East & Africa Medical Grade Bioactive Glass Sales Market Share by Country in 2022
- Figure 63. Middle East & Africa Medical Grade Bioactive Glass Revenue Market Share by Country in 2022
- Figure 64. Middle East & Africa Medical Grade Bioactive Glass Sales Market Share by Type (2018-2023)
- Figure 65. Middle East & Africa Medical Grade Bioactive Glass Sales Market Share by Application (2018-2023)
- Figure 66. Egypt Medical Grade Bioactive Glass Revenue Growth 2018-2023 (\$ Millions)
- Figure 67. South Africa Medical Grade Bioactive Glass Revenue Growth 2018-2023 (\$ Millions)
- Figure 68. Israel Medical Grade Bioactive Glass Revenue Growth 2018-2023 (\$ Millions)
- Figure 69. Turkey Medical Grade Bioactive Glass Revenue Growth 2018-2023 (\$



Millions)

Figure 70. GCC Country Medical Grade Bioactive Glass Revenue Growth 2018-2023 (\$ Millions)

Figure 71. Manufacturing Cost Structure Analysis of Medical Grade Bioactive Glass in 2022

Figure 72. Manufacturing Process Analysis of Medical Grade Bioactive Glass

Figure 73. Industry Chain Structure of Medical Grade Bioactive Glass

Figure 74. Channels of Distribution

Figure 75. Global Medical Grade Bioactive Glass Sales Market Forecast by Region (2024-2029)

Figure 76. Global Medical Grade Bioactive Glass Revenue Market Share Forecast by Region (2024-2029)

Figure 77. Global Medical Grade Bioactive Glass Sales Market Share Forecast by Type (2024-2029)

Figure 78. Global Medical Grade Bioactive Glass Revenue Market Share Forecast by Type (2024-2029)

Figure 79. Global Medical Grade Bioactive Glass Sales Market Share Forecast by Application (2024-2029)

Figure 80. Global Medical Grade Bioactive Glass Revenue Market Share Forecast by Application (2024-2029)



I would like to order

Product name: Global Medical Grade Bioactive Glass Market Growth 2023-2029

Product link: https://marketpublishers.com/r/G7E0B9A8E70DEN.html

Price: US\$ 3,660.00 (Single User License / Electronic Delivery)

If you want to order Corporate License or Hard Copy, please, contact our Customer

Service:

info@marketpublishers.com

Payment

To pay by Credit Card (Visa, MasterCard, American Express, PayPal), please, click button on product page https://marketpublishers.com/r/G7E0B9A8E70DEN.html

To pay by Wire Transfer, please, fill in your contact details in the form below:

First name:	
Last name:	
Email:	
Company:	
Address:	
City:	
Zip code:	
Country:	
Tel:	
Fax:	
Your message:	
	**All fields are required
	Custumer signature

Please, note that by ordering from marketpublishers.com you are agreeing to our Terms & Conditions at https://marketpublishers.com/docs/terms.html

To place an order via fax simply print this form, fill in the information below and fax the completed form to +44 20 7900 3970