

# Global Medical Equipment Brushed DC Motors Market Growth 2024-2030

https://marketpublishers.com/r/GD9EF6DCDD60EN.html

Date: July 2024

Pages: 132

Price: US\$ 3,660.00 (Single User License)

ID: GD9EF6DCDD60EN

### **Abstracts**

The report requires updating with new data and is sent in 48 hours after order is placed.

Brushed DC motors are utilized in various medical equipment due to their specific characteristics and suitability for certain applications within the healthcare industry.

The global Medical Equipment Brushed DC Motors market size is projected to grow from US\$ million in 2024 to US\$ million in 2030; it is expected to grow at a CAGR of %from 2024 to 2030.

LP Information, Inc. (LPI) 'newest research report, the "Medical Equipment Brushed DC Motors Industry Forecast" looks at past sales and reviews total world Medical Equipment Brushed DC Motors sales in 2023, providing a comprehensive analysis by region and market sector of projected Medical Equipment Brushed DC Motors sales for 2024 through 2030. With Medical Equipment Brushed DC Motors sales broken down by region, market sector and sub-sector, this report provides a detailed analysis in US\$ millions of the world Medical Equipment Brushed DC Motors industry.

This Insight Report provides a comprehensive analysis of the global Medical Equipment Brushed DC Motors landscape and highlights key trends related to product segmentation, company formation, revenue, and market share, latest development, and M&A activity. This report also analyzes the strategies of leading global companies with a focus on Medical Equipment Brushed DC Motors portfolios and capabilities, market entry strategies, market positions, and geographic footprints, to better understand these firms' unique position in an accelerating global Medical Equipment Brushed DC Motors market.



This Insight Report evaluates the key market trends, drivers, and affecting factors shaping the global outlook for Medical Equipment Brushed DC Motors and breaks down the forecast by Type, by Application, geography, and market size to highlight emerging pockets of opportunity. With a transparent methodology based on hundreds of bottom-up qualitative and quantitative market inputs, this study forecast offers a highly nuanced view of the current state and future trajectory in the global Medical Equipment Brushed DC Motors.

United States market for Medical Equipment Brushed DC Motors is estimated to increase from US\$ million in 2023 to US\$ million by 2030, at a CAGR of % from 2024 through 2030.

China market for Medical Equipment Brushed DC Motors is estimated to increase from US\$ million in 2023 to US\$ million by 2030, at a CAGR of % from 2024 through 2030.

Europe market for Medical Equipment Brushed DC Motors is estimated to increase from US\$ million in 2023 to US\$ million by 2030, at a CAGR of % from 2024 through 2030.

Global key Medical Equipment Brushed DC Motors players cover Asmo (Denso), Johnson Electric, NIDEC, Mitsuba, Brose, etc. In terms of revenue, the global two largest companies occupied for a share nearly

% in 2023.

This report presents a comprehensive overview, market shares, and growth opportunities of Medical Equipment Brushed DC Motors market by product type, application, key manufacturers and key regions and countries.

Segmentation by Type:

Diameter 16-20 mm

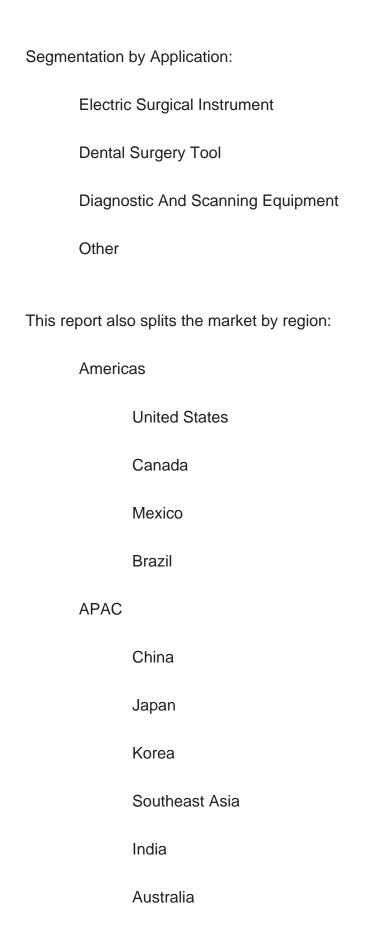
Diameter 20-24 mm

Diameter 24-28mm

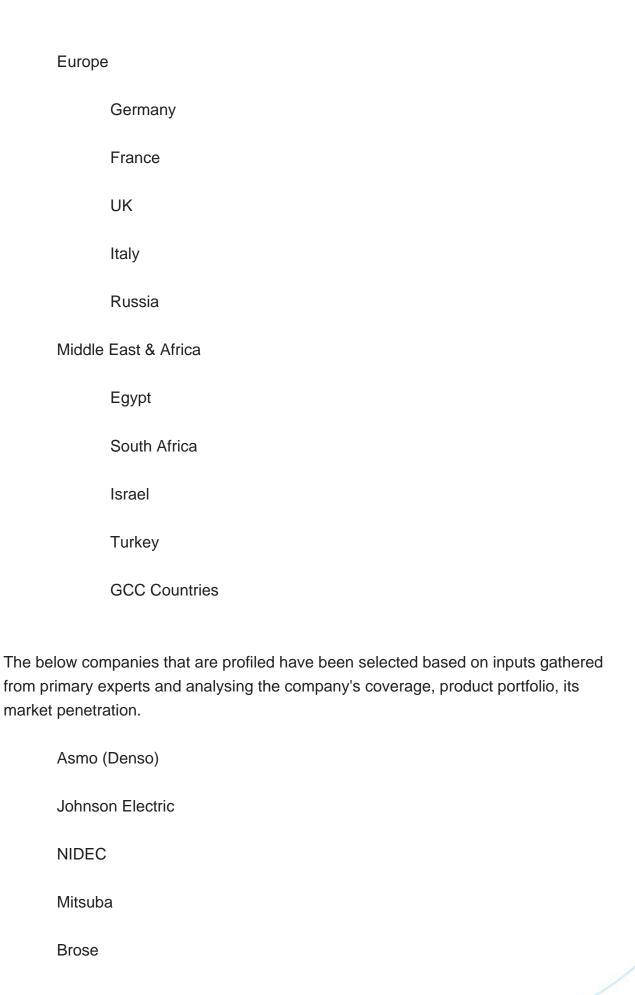
Diameter 28-32 mm

Others

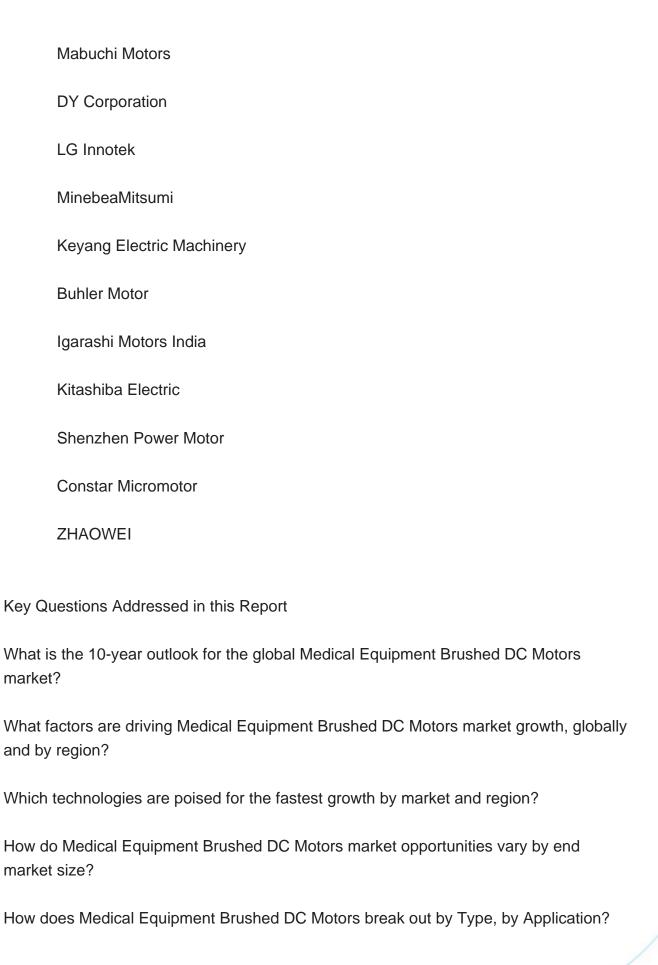














#### **Contents**

#### 1 SCOPE OF THE REPORT

- 1.1 Market Introduction
- 1.2 Years Considered
- 1.3 Research Objectives
- 1.4 Market Research Methodology
- 1.5 Research Process and Data Source
- 1.6 Economic Indicators
- 1.7 Currency Considered
- 1.8 Market Estimation Caveats

#### **2 EXECUTIVE SUMMARY**

- 2.1 World Market Overview
  - 2.1.1 Global Medical Equipment Brushed DC Motors Annual Sales 2019-2030
- 2.1.2 World Current & Future Analysis for Medical Equipment Brushed DC Motors by Geographic Region, 2019, 2023 & 2030
- 2.1.3 World Current & Future Analysis for Medical Equipment Brushed DC Motors by Country/Region, 2019, 2023 & 2030
- 2.2 Medical Equipment Brushed DC Motors Segment by Type
  - 2.2.1 Diameter 16-20 mm
  - 2.2.2 Diameter 20-24 mm
  - 2.2.3 Diameter 24-28mm
  - 2.2.4 Diameter 28-32 mm
  - 2.2.5 Others
- 2.3 Medical Equipment Brushed DC Motors Sales by Type
- 2.3.1 Global Medical Equipment Brushed DC Motors Sales Market Share by Type (2019-2024)
- 2.3.2 Global Medical Equipment Brushed DC Motors Revenue and Market Share by Type (2019-2024)
  - 2.3.3 Global Medical Equipment Brushed DC Motors Sale Price by Type (2019-2024)
- 2.4 Medical Equipment Brushed DC Motors Segment by Application
  - 2.4.1 Electric Surgical Instrument
  - 2.4.2 Dental Surgery Tool
  - 2.4.3 Diagnostic And Scanning Equipment
  - 2.4.4 Other
- 2.5 Medical Equipment Brushed DC Motors Sales by Application



- 2.5.1 Global Medical Equipment Brushed DC Motors Sale Market Share by Application (2019-2024)
- 2.5.2 Global Medical Equipment Brushed DC Motors Revenue and Market Share by Application (2019-2024)
- 2.5.3 Global Medical Equipment Brushed DC Motors Sale Price by Application (2019-2024)

#### **3 GLOBAL BY COMPANY**

- 3.1 Global Medical Equipment Brushed DC Motors Breakdown Data by Company
- 3.1.1 Global Medical Equipment Brushed DC Motors Annual Sales by Company (2019-2024)
- 3.1.2 Global Medical Equipment Brushed DC Motors Sales Market Share by Company (2019-2024)
- 3.2 Global Medical Equipment Brushed DC Motors Annual Revenue by Company (2019-2024)
- 3.2.1 Global Medical Equipment Brushed DC Motors Revenue by Company (2019-2024)
- 3.2.2 Global Medical Equipment Brushed DC Motors Revenue Market Share by Company (2019-2024)
- 3.3 Global Medical Equipment Brushed DC Motors Sale Price by Company
- 3.4 Key Manufacturers Medical Equipment Brushed DC Motors Producing Area Distribution, Sales Area, Product Type
- 3.4.1 Key Manufacturers Medical Equipment Brushed DC Motors Product Location Distribution
- 3.4.2 Players Medical Equipment Brushed DC Motors Products Offered
- 3.5 Market Concentration Rate Analysis
  - 3.5.1 Competition Landscape Analysis
  - 3.5.2 Concentration Ratio (CR3, CR5 and CR10) & (2019-2024)
- 3.6 New Products and Potential Entrants
- 3.7 Market M&A Activity & Strategy

# 4 WORLD HISTORIC REVIEW FOR MEDICAL EQUIPMENT BRUSHED DC MOTORS BY GEOGRAPHIC REGION

- 4.1 World Historic Medical Equipment Brushed DC Motors Market Size by Geographic Region (2019-2024)
- 4.1.1 Global Medical Equipment Brushed DC Motors Annual Sales by Geographic Region (2019-2024)



- 4.1.2 Global Medical Equipment Brushed DC Motors Annual Revenue by Geographic Region (2019-2024)
- 4.2 World Historic Medical Equipment Brushed DC Motors Market Size by Country/Region (2019-2024)
- 4.2.1 Global Medical Equipment Brushed DC Motors Annual Sales by Country/Region (2019-2024)
- 4.2.2 Global Medical Equipment Brushed DC Motors Annual Revenue by Country/Region (2019-2024)
- 4.3 Americas Medical Equipment Brushed DC Motors Sales Growth
- 4.4 APAC Medical Equipment Brushed DC Motors Sales Growth
- 4.5 Europe Medical Equipment Brushed DC Motors Sales Growth
- 4.6 Middle East & Africa Medical Equipment Brushed DC Motors Sales Growth

#### **5 AMERICAS**

- 5.1 Americas Medical Equipment Brushed DC Motors Sales by Country
  - 5.1.1 Americas Medical Equipment Brushed DC Motors Sales by Country (2019-2024)
- 5.1.2 Americas Medical Equipment Brushed DC Motors Revenue by Country (2019-2024)
- 5.2 Americas Medical Equipment Brushed DC Motors Sales by Type (2019-2024)
- 5.3 Americas Medical Equipment Brushed DC Motors Sales by Application (2019-2024)
- 5.4 United States
- 5.5 Canada
- 5.6 Mexico
- 5.7 Brazil

#### 6 APAC

- 6.1 APAC Medical Equipment Brushed DC Motors Sales by Region
- 6.1.1 APAC Medical Equipment Brushed DC Motors Sales by Region (2019-2024)
- 6.1.2 APAC Medical Equipment Brushed DC Motors Revenue by Region (2019-2024)
- 6.2 APAC Medical Equipment Brushed DC Motors Sales by Type (2019-2024)
- 6.3 APAC Medical Equipment Brushed DC Motors Sales by Application (2019-2024)
- 6.4 China
- 6.5 Japan
- 6.6 South Korea
- 6.7 Southeast Asia
- 6.8 India
- 6.9 Australia



#### 6.10 China Taiwan

#### **7 EUROPE**

- 7.1 Europe Medical Equipment Brushed DC Motors by Country
  - 7.1.1 Europe Medical Equipment Brushed DC Motors Sales by Country (2019-2024)
- 7.1.2 Europe Medical Equipment Brushed DC Motors Revenue by Country (2019-2024)
- 7.2 Europe Medical Equipment Brushed DC Motors Sales by Type (2019-2024)
- 7.3 Europe Medical Equipment Brushed DC Motors Sales by Application (2019-2024)
- 7.4 Germany
- 7.5 France
- 7.6 UK
- 7.7 Italy
- 7.8 Russia

#### **8 MIDDLE EAST & AFRICA**

- 8.1 Middle East & Africa Medical Equipment Brushed DC Motors by Country
- 8.1.1 Middle East & Africa Medical Equipment Brushed DC Motors Sales by Country (2019-2024)
- 8.1.2 Middle East & Africa Medical Equipment Brushed DC Motors Revenue by Country (2019-2024)
- 8.2 Middle East & Africa Medical Equipment Brushed DC Motors Sales by Type (2019-2024)
- 8.3 Middle East & Africa Medical Equipment Brushed DC Motors Sales by Application (2019-2024)
- 8.4 Egypt
- 8.5 South Africa
- 8.6 Israel
- 8.7 Turkey
- 8.8 GCC Countries

#### 9 MARKET DRIVERS, CHALLENGES AND TRENDS

- 9.1 Market Drivers & Growth Opportunities
- 9.2 Market Challenges & Risks
- 9.3 Industry Trends



#### 10 MANUFACTURING COST STRUCTURE ANALYSIS

- 10.1 Raw Material and Suppliers
- 10.2 Manufacturing Cost Structure Analysis of Medical Equipment Brushed DC Motors
- 10.3 Manufacturing Process Analysis of Medical Equipment Brushed DC Motors
- 10.4 Industry Chain Structure of Medical Equipment Brushed DC Motors

#### 11 MARKETING, DISTRIBUTORS AND CUSTOMER

- 11.1 Sales Channel
  - 11.1.1 Direct Channels
  - 11.1.2 Indirect Channels
- 11.2 Medical Equipment Brushed DC Motors Distributors
- 11.3 Medical Equipment Brushed DC Motors Customer

# 12 WORLD FORECAST REVIEW FOR MEDICAL EQUIPMENT BRUSHED DC MOTORS BY GEOGRAPHIC REGION

- 12.1 Global Medical Equipment Brushed DC Motors Market Size Forecast by Region
- 12.1.1 Global Medical Equipment Brushed DC Motors Forecast by Region (2025-2030)
- 12.1.2 Global Medical Equipment Brushed DC Motors Annual Revenue Forecast by Region (2025-2030)
- 12.2 Americas Forecast by Country (2025-2030)
- 12.3 APAC Forecast by Region (2025-2030)
- 12.4 Europe Forecast by Country (2025-2030)
- 12.5 Middle East & Africa Forecast by Country (2025-2030)
- 12.6 Global Medical Equipment Brushed DC Motors Forecast by Type (2025-2030)
- 12.7 Global Medical Equipment Brushed DC Motors Forecast by Application (2025-2030)

#### 13 KEY PLAYERS ANALYSIS

- 13.1 Asmo (Denso)
  - 13.1.1 Asmo (Denso) Company Information
- 13.1.2 Asmo (Denso) Medical Equipment Brushed DC Motors Product Portfolios and Specifications
- 13.1.3 Asmo (Denso) Medical Equipment Brushed DC Motors Sales, Revenue, Price and Gross Margin (2019-2024)



- 13.1.4 Asmo (Denso) Main Business Overview
- 13.1.5 Asmo (Denso) Latest Developments
- 13.2 Johnson Electric
- 13.2.1 Johnson Electric Company Information
- 13.2.2 Johnson Electric Medical Equipment Brushed DC Motors Product Portfolios and Specifications
- 13.2.3 Johnson Electric Medical Equipment Brushed DC Motors Sales, Revenue, Price and Gross Margin (2019-2024)
  - 13.2.4 Johnson Electric Main Business Overview
  - 13.2.5 Johnson Electric Latest Developments
- **13.3 NIDEC** 
  - 13.3.1 NIDEC Company Information
- 13.3.2 NIDEC Medical Equipment Brushed DC Motors Product Portfolios and Specifications
- 13.3.3 NIDEC Medical Equipment Brushed DC Motors Sales, Revenue, Price and Gross Margin (2019-2024)
  - 13.3.4 NIDEC Main Business Overview
  - 13.3.5 NIDEC Latest Developments
- 13.4 Mitsuba
  - 13.4.1 Mitsuba Company Information
- 13.4.2 Mitsuba Medical Equipment Brushed DC Motors Product Portfolios and Specifications
- 13.4.3 Mitsuba Medical Equipment Brushed DC Motors Sales, Revenue, Price and Gross Margin (2019-2024)
  - 13.4.4 Mitsuba Main Business Overview
  - 13.4.5 Mitsuba Latest Developments
- 13.5 Brose
  - 13.5.1 Brose Company Information
- 13.5.2 Brose Medical Equipment Brushed DC Motors Product Portfolios and Specifications
- 13.5.3 Brose Medical Equipment Brushed DC Motors Sales, Revenue, Price and Gross Margin (2019-2024)
  - 13.5.4 Brose Main Business Overview
  - 13.5.5 Brose Latest Developments
- 13.6 Mabuchi Motors
  - 13.6.1 Mabuchi Motors Company Information
- 13.6.2 Mabuchi Motors Medical Equipment Brushed DC Motors Product Portfolios and Specifications
- 13.6.3 Mabuchi Motors Medical Equipment Brushed DC Motors Sales, Revenue, Price



- and Gross Margin (2019-2024)
  - 13.6.4 Mabuchi Motors Main Business Overview
  - 13.6.5 Mabuchi Motors Latest Developments
- 13.7 DY Corporation
- 13.7.1 DY Corporation Company Information
- 13.7.2 DY Corporation Medical Equipment Brushed DC Motors Product Portfolios and Specifications
- 13.7.3 DY Corporation Medical Equipment Brushed DC Motors Sales, Revenue, Price and Gross Margin (2019-2024)
  - 13.7.4 DY Corporation Main Business Overview
  - 13.7.5 DY Corporation Latest Developments
- 13.8 LG Innotek
- 13.8.1 LG Innotek Company Information
- 13.8.2 LG Innotek Medical Equipment Brushed DC Motors Product Portfolios and Specifications
- 13.8.3 LG Innotek Medical Equipment Brushed DC Motors Sales, Revenue, Price and Gross Margin (2019-2024)
  - 13.8.4 LG Innotek Main Business Overview
  - 13.8.5 LG Innotek Latest Developments
- 13.9 MinebeaMitsumi
  - 13.9.1 MinebeaMitsumi Company Information
- 13.9.2 MinebeaMitsumi Medical Equipment Brushed DC Motors Product Portfolios and Specifications
- 13.9.3 MinebeaMitsumi Medical Equipment Brushed DC Motors Sales, Revenue, Price and Gross Margin (2019-2024)
  - 13.9.4 MinebeaMitsumi Main Business Overview
  - 13.9.5 MinebeaMitsumi Latest Developments
- 13.10 Keyang Electric Machinery
  - 13.10.1 Keyang Electric Machinery Company Information
- 13.10.2 Keyang Electric Machinery Medical Equipment Brushed DC Motors Product Portfolios and Specifications
- 13.10.3 Keyang Electric Machinery Medical Equipment Brushed DC Motors Sales, Revenue, Price and Gross Margin (2019-2024)
  - 13.10.4 Keyang Electric Machinery Main Business Overview
  - 13.10.5 Keyang Electric Machinery Latest Developments
- 13.11 Buhler Motor
  - 13.11.1 Buhler Motor Company Information
- 13.11.2 Buhler Motor Medical Equipment Brushed DC Motors Product Portfolios and Specifications



- 13.11.3 Buhler Motor Medical Equipment Brushed DC Motors Sales, Revenue, Price and Gross Margin (2019-2024)
  - 13.11.4 Buhler Motor Main Business Overview
  - 13.11.5 Buhler Motor Latest Developments
- 13.12 Igarashi Motors India
  - 13.12.1 Igarashi Motors India Company Information
- 13.12.2 Igarashi Motors India Medical Equipment Brushed DC Motors Product

#### Portfolios and Specifications

- 13.12.3 Igarashi Motors India Medical Equipment Brushed DC Motors Sales, Revenue, Price and Gross Margin (2019-2024)
  - 13.12.4 Igarashi Motors India Main Business Overview
  - 13.12.5 Igarashi Motors India Latest Developments
- 13.13 Kitashiba Electric
- 13.13.1 Kitashiba Electric Company Information
- 13.13.2 Kitashiba Electric Medical Equipment Brushed DC Motors Product Portfolios and Specifications
- 13.13.3 Kitashiba Electric Medical Equipment Brushed DC Motors Sales, Revenue, Price and Gross Margin (2019-2024)
  - 13.13.4 Kitashiba Electric Main Business Overview
  - 13.13.5 Kitashiba Electric Latest Developments
- 13.14 Shenzhen Power Motor
  - 13.14.1 Shenzhen Power Motor Company Information
- 13.14.2 Shenzhen Power Motor Medical Equipment Brushed DC Motors Product Portfolios and Specifications
- 13.14.3 Shenzhen Power Motor Medical Equipment Brushed DC Motors Sales,

Revenue, Price and Gross Margin (2019-2024)

- 13.14.4 Shenzhen Power Motor Main Business Overview
- 13.14.5 Shenzhen Power Motor Latest Developments
- 13.15 Constar Micromotor
  - 13.15.1 Constar Micromotor Company Information
- 13.15.2 Constar Micromotor Medical Equipment Brushed DC Motors Product Portfolios and Specifications
- 13.15.3 Constar Micromotor Medical Equipment Brushed DC Motors Sales, Revenue, Price and Gross Margin (2019-2024)
  - 13.15.4 Constar Micromotor Main Business Overview
  - 13.15.5 Constar Micromotor Latest Developments
- **13.16 ZHAOWEI** 
  - 13.16.1 ZHAOWEI Company Information
- 13.16.2 ZHAOWEI Medical Equipment Brushed DC Motors Product Portfolios and



# **Specifications**

13.16.3 ZHAOWEI Medical Equipment Brushed DC Motors Sales, Revenue, Price and Gross Margin (2019-2024)

13.16.4 ZHAOWEI Main Business Overview

13.16.5 ZHAOWEI Latest Developments

#### 14 RESEARCH FINDINGS AND CONCLUSION



#### **List Of Tables**

#### LIST OF TABLES

Table 1. Medical Equipment Brushed DC Motors Annual Sales CAGR by Geographic Region (2019, 2023 & 2030) & (\$ millions)

Table 2. Medical Equipment Brushed DC Motors Annual Sales CAGR by

Country/Region (2019, 2023 & 2030) & (\$ millions)

Table 3. Major Players of Diameter 16-20 mm

Table 4. Major Players of Diameter 20-24 mm

Table 5. Major Players of Diameter 24-28mm

Table 6. Major Players of Diameter 28-32 mm

Table 7. Major Players of Others

Table 8. Global Medical Equipment Brushed DC Motors Sales by Type (2019-2024) & (K Units)

Table 9. Global Medical Equipment Brushed DC Motors Sales Market Share by Type (2019-2024)

Table 10. Global Medical Equipment Brushed DC Motors Revenue by Type (2019-2024) & (\$ million)

Table 11. Global Medical Equipment Brushed DC Motors Revenue Market Share by Type (2019-2024)

Table 12. Global Medical Equipment Brushed DC Motors Sale Price by Type (2019-2024) & (US\$/Unit)

Table 13. Global Medical Equipment Brushed DC Motors Sale by Application (2019-2024) & (K Units)

Table 14. Global Medical Equipment Brushed DC Motors Sale Market Share by Application (2019-2024)

Table 15. Global Medical Equipment Brushed DC Motors Revenue by Application (2019-2024) & (\$ million)

Table 16. Global Medical Equipment Brushed DC Motors Revenue Market Share by Application (2019-2024)

Table 17. Global Medical Equipment Brushed DC Motors Sale Price by Application (2019-2024) & (US\$/Unit)

Table 18. Global Medical Equipment Brushed DC Motors Sales by Company (2019-2024) & (K Units)

Table 19. Global Medical Equipment Brushed DC Motors Sales Market Share by Company (2019-2024)

Table 20. Global Medical Equipment Brushed DC Motors Revenue by Company (2019-2024) & (\$ millions)



- Table 21. Global Medical Equipment Brushed DC Motors Revenue Market Share by Company (2019-2024)
- Table 22. Global Medical Equipment Brushed DC Motors Sale Price by Company (2019-2024) & (US\$/Unit)
- Table 23. Key Manufacturers Medical Equipment Brushed DC Motors Producing Area Distribution and Sales Area
- Table 24. Players Medical Equipment Brushed DC Motors Products Offered
- Table 25. Medical Equipment Brushed DC Motors Concentration Ratio (CR3, CR5 and CR10) & (2019-2024)
- Table 26. New Products and Potential Entrants
- Table 27. Market M&A Activity & Strategy
- Table 28. Global Medical Equipment Brushed DC Motors Sales by Geographic Region (2019-2024) & (K Units)
- Table 29. Global Medical Equipment Brushed DC Motors Sales Market Share Geographic Region (2019-2024)
- Table 30. Global Medical Equipment Brushed DC Motors Revenue by Geographic Region (2019-2024) & (\$ millions)
- Table 31. Global Medical Equipment Brushed DC Motors Revenue Market Share by Geographic Region (2019-2024)
- Table 32. Global Medical Equipment Brushed DC Motors Sales by Country/Region (2019-2024) & (K Units)
- Table 33. Global Medical Equipment Brushed DC Motors Sales Market Share by Country/Region (2019-2024)
- Table 34. Global Medical Equipment Brushed DC Motors Revenue by Country/Region (2019-2024) & (\$ millions)
- Table 35. Global Medical Equipment Brushed DC Motors Revenue Market Share by Country/Region (2019-2024)
- Table 36. Americas Medical Equipment Brushed DC Motors Sales by Country (2019-2024) & (K Units)
- Table 37. Americas Medical Equipment Brushed DC Motors Sales Market Share by Country (2019-2024)
- Table 38. Americas Medical Equipment Brushed DC Motors Revenue by Country (2019-2024) & (\$ millions)
- Table 39. Americas Medical Equipment Brushed DC Motors Sales by Type (2019-2024) & (K Units)
- Table 40. Americas Medical Equipment Brushed DC Motors Sales by Application (2019-2024) & (K Units)
- Table 41. APAC Medical Equipment Brushed DC Motors Sales by Region (2019-2024) & (K Units)



Table 42. APAC Medical Equipment Brushed DC Motors Sales Market Share by Region (2019-2024)

Table 43. APAC Medical Equipment Brushed DC Motors Revenue by Region (2019-2024) & (\$ millions)

Table 44. APAC Medical Equipment Brushed DC Motors Sales by Type (2019-2024) & (K Units)

Table 45. APAC Medical Equipment Brushed DC Motors Sales by Application (2019-2024) & (K Units)

Table 46. Europe Medical Equipment Brushed DC Motors Sales by Country (2019-2024) & (K Units)

Table 47. Europe Medical Equipment Brushed DC Motors Revenue by Country (2019-2024) & (\$ millions)

Table 48. Europe Medical Equipment Brushed DC Motors Sales by Type (2019-2024) & (K Units)

Table 49. Europe Medical Equipment Brushed DC Motors Sales by Application (2019-2024) & (K Units)

Table 50. Middle East & Africa Medical Equipment Brushed DC Motors Sales by Country (2019-2024) & (K Units)

Table 51. Middle East & Africa Medical Equipment Brushed DC Motors Revenue Market Share by Country (2019-2024)

Table 52. Middle East & Africa Medical Equipment Brushed DC Motors Sales by Type (2019-2024) & (K Units)

Table 53. Middle East & Africa Medical Equipment Brushed DC Motors Sales by Application (2019-2024) & (K Units)

Table 54. Key Market Drivers & Growth Opportunities of Medical Equipment Brushed DC Motors

Table 55. Key Market Challenges & Risks of Medical Equipment Brushed DC Motors

Table 56. Key Industry Trends of Medical Equipment Brushed DC Motors

Table 57. Medical Equipment Brushed DC Motors Raw Material

Table 58. Key Suppliers of Raw Materials

Table 59. Medical Equipment Brushed DC Motors Distributors List

Table 60. Medical Equipment Brushed DC Motors Customer List

Table 61. Global Medical Equipment Brushed DC Motors Sales Forecast by Region (2025-2030) & (K Units)

Table 62. Global Medical Equipment Brushed DC Motors Revenue Forecast by Region (2025-2030) & (\$ millions)

Table 63. Americas Medical Equipment Brushed DC Motors Sales Forecast by Country (2025-2030) & (K Units)

Table 64. Americas Medical Equipment Brushed DC Motors Annual Revenue Forecast



by Country (2025-2030) & (\$ millions)

Table 65. APAC Medical Equipment Brushed DC Motors Sales Forecast by Region (2025-2030) & (K Units)

Table 66. APAC Medical Equipment Brushed DC Motors Annual Revenue Forecast by Region (2025-2030) & (\$ millions)

Table 67. Europe Medical Equipment Brushed DC Motors Sales Forecast by Country (2025-2030) & (K Units)

Table 68. Europe Medical Equipment Brushed DC Motors Revenue Forecast by Country (2025-2030) & (\$ millions)

Table 69. Middle East & Africa Medical Equipment Brushed DC Motors Sales Forecast by Country (2025-2030) & (K Units)

Table 70. Middle East & Africa Medical Equipment Brushed DC Motors Revenue Forecast by Country (2025-2030) & (\$ millions)

Table 71. Global Medical Equipment Brushed DC Motors Sales Forecast by Type (2025-2030) & (K Units)

Table 72. Global Medical Equipment Brushed DC Motors Revenue Forecast by Type (2025-2030) & (\$ millions)

Table 73. Global Medical Equipment Brushed DC Motors Sales Forecast by Application (2025-2030) & (K Units)

Table 74. Global Medical Equipment Brushed DC Motors Revenue Forecast by Application (2025-2030) & (\$ millions)

Table 75. Asmo (Denso) Basic Information, Medical Equipment Brushed DC Motors Manufacturing Base, Sales Area and Its Competitors

Table 76. Asmo (Denso) Medical Equipment Brushed DC Motors Product Portfolios and Specifications

Table 77. Asmo (Denso) Medical Equipment Brushed DC Motors Sales (K Units),

Revenue (\$ Million), Price (US\$/Unit) and Gross Margin (2019-2024)

Table 78. Asmo (Denso) Main Business

Table 79. Asmo (Denso) Latest Developments

Table 80. Johnson Electric Basic Information, Medical Equipment Brushed DC Motors Manufacturing Base, Sales Area and Its Competitors

Table 81. Johnson Electric Medical Equipment Brushed DC Motors Product Portfolios and Specifications

Table 82. Johnson Electric Medical Equipment Brushed DC Motors Sales (K Units),

Revenue (\$ Million), Price (US\$/Unit) and Gross Margin (2019-2024)

Table 83. Johnson Electric Main Business

Table 84. Johnson Electric Latest Developments

Table 85. NIDEC Basic Information, Medical Equipment Brushed DC Motors Manufacturing Base, Sales Area and Its Competitors



Table 86. NIDEC Medical Equipment Brushed DC Motors Product Portfolios and Specifications

Table 87. NIDEC Medical Equipment Brushed DC Motors Sales (K Units), Revenue (\$ Million), Price (US\$/Unit) and Gross Margin (2019-2024)

Table 88. NIDEC Main Business

Table 89. NIDEC Latest Developments

Table 90. Mitsuba Basic Information, Medical Equipment Brushed DC Motors

Manufacturing Base, Sales Area and Its Competitors

Table 91. Mitsuba Medical Equipment Brushed DC Motors Product Portfolios and Specifications

Table 92. Mitsuba Medical Equipment Brushed DC Motors Sales (K Units), Revenue (\$ Million), Price (US\$/Unit) and Gross Margin (2019-2024)

Table 93. Mitsuba Main Business

Table 94. Mitsuba Latest Developments

Table 95. Brose Basic Information, Medical Equipment Brushed DC Motors

Manufacturing Base, Sales Area and Its Competitors

Table 96. Brose Medical Equipment Brushed DC Motors Product Portfolios and Specifications

Table 97. Brose Medical Equipment Brushed DC Motors Sales (K Units), Revenue (\$ Million), Price (US\$/Unit) and Gross Margin (2019-2024)

Table 98. Brose Main Business

Table 99. Brose Latest Developments

Table 100. Mabuchi Motors Basic Information, Medical Equipment Brushed DC Motors Manufacturing Base, Sales Area and Its Competitors

Table 101. Mabuchi Motors Medical Equipment Brushed DC Motors Product Portfolios and Specifications

Table 102. Mabuchi Motors Medical Equipment Brushed DC Motors Sales (K Units),

Revenue (\$ Million), Price (US\$/Unit) and Gross Margin (2019-2024)

Table 103. Mabuchi Motors Main Business

Table 104. Mabuchi Motors Latest Developments

Table 105. DY Corporation Basic Information, Medical Equipment Brushed DC Motors Manufacturing Base, Sales Area and Its Competitors

Table 106. DY Corporation Medical Equipment Brushed DC Motors Product Portfolios and Specifications

Table 107. DY Corporation Medical Equipment Brushed DC Motors Sales (K Units),

Revenue (\$ Million), Price (US\$/Unit) and Gross Margin (2019-2024)

Table 108. DY Corporation Main Business

Table 109. DY Corporation Latest Developments

Table 110. LG Innotek Basic Information, Medical Equipment Brushed DC Motors



Manufacturing Base, Sales Area and Its Competitors

Table 111. LG Innotek Medical Equipment Brushed DC Motors Product Portfolios and Specifications

Table 112. LG Innotek Medical Equipment Brushed DC Motors Sales (K Units),

Revenue (\$ Million), Price (US\$/Unit) and Gross Margin (2019-2024)

Table 113. LG Innotek Main Business

Table 114. LG Innotek Latest Developments

Table 115. MinebeaMitsumi Basic Information, Medical Equipment Brushed DC Motors Manufacturing Base, Sales Area and Its Competitors

Table 116. MinebeaMitsumi Medical Equipment Brushed DC Motors Product Portfolios and Specifications

Table 117. MinebeaMitsumi Medical Equipment Brushed DC Motors Sales (K Units),

Revenue (\$ Million), Price (US\$/Unit) and Gross Margin (2019-2024)

Table 118. MinebeaMitsumi Main Business

Table 119. MinebeaMitsumi Latest Developments

Table 120. Keyang Electric Machinery Basic Information, Medical Equipment Brushed

DC Motors Manufacturing Base, Sales Area and Its Competitors

Table 121. Keyang Electric Machinery Medical Equipment Brushed DC Motors Product Portfolios and Specifications

Table 122. Keyang Electric Machinery Medical Equipment Brushed DC Motors Sales (K

Units), Revenue (\$ Million), Price (US\$/Unit) and Gross Margin (2019-2024)

Table 123. Keyang Electric Machinery Main Business

Table 124. Keyang Electric Machinery Latest Developments

Table 125. Buhler Motor Basic Information, Medical Equipment Brushed DC Motors Manufacturing Base, Sales Area and Its Competitors

Table 126. Buhler Motor Medical Equipment Brushed DC Motors Product Portfolios and Specifications

Table 127. Buhler Motor Medical Equipment Brushed DC Motors Sales (K Units),

Revenue (\$ Million), Price (US\$/Unit) and Gross Margin (2019-2024)

Table 128. Buhler Motor Main Business

Table 129. Buhler Motor Latest Developments

Table 130. Igarashi Motors India Basic Information, Medical Equipment Brushed DC

Motors Manufacturing Base, Sales Area and Its Competitors

Table 131. Igarashi Motors India Medical Equipment Brushed DC Motors Product Portfolios and Specifications

Table 132. Igarashi Motors India Medical Equipment Brushed DC Motors Sales (K

Units), Revenue (\$ Million), Price (US\$/Unit) and Gross Margin (2019-2024)

Table 133. Igarashi Motors India Main Business

Table 134. Igarashi Motors India Latest Developments



Table 135. Kitashiba Electric Basic Information, Medical Equipment Brushed DC Motors Manufacturing Base, Sales Area and Its Competitors

Table 136. Kitashiba Electric Medical Equipment Brushed DC Motors Product Portfolios and Specifications

Table 137. Kitashiba Electric Medical Equipment Brushed DC Motors Sales (K Units),

Revenue (\$ Million), Price (US\$/Unit) and Gross Margin (2019-2024)

Table 138. Kitashiba Electric Main Business

Table 139. Kitashiba Electric Latest Developments

Table 140. Shenzhen Power Motor Basic Information, Medical Equipment Brushed DC Motors Manufacturing Base, Sales Area and Its Competitors

Table 141. Shenzhen Power Motor Medical Equipment Brushed DC Motors Product Portfolios and Specifications

Table 142. Shenzhen Power Motor Medical Equipment Brushed DC Motors Sales (K

Units), Revenue (\$ Million), Price (US\$/Unit) and Gross Margin (2019-2024)

Table 143. Shenzhen Power Motor Main Business

Table 144. Shenzhen Power Motor Latest Developments

Table 145. Constar Micromotor Basic Information, Medical Equipment Brushed DC

Motors Manufacturing Base, Sales Area and Its Competitors

Table 146. Constar Micromotor Medical Equipment Brushed DC Motors Product Portfolios and Specifications

Table 147. Constar Micromotor Medical Equipment Brushed DC Motors Sales (K Units),

Revenue (\$ Million), Price (US\$/Unit) and Gross Margin (2019-2024)

Table 148. Constar Micromotor Main Business

Table 149. Constar Micromotor Latest Developments

Table 150. ZHAOWEI Basic Information, Medical Equipment Brushed DC Motors Manufacturing Base, Sales Area and Its Competitors

Table 151. ZHAOWEI Medical Equipment Brushed DC Motors Product Portfolios and Specifications

Table 152. ZHAOWEI Medical Equipment Brushed DC Motors Sales (K Units),

Revenue (\$ Million), Price (US\$/Unit) and Gross Margin (2019-2024)

Table 153. ZHAOWEI Main Business

Table 154. ZHAOWEI Latest Developments



# **List Of Figures**

#### LIST OF FIGURES

- Figure 1. Picture of Medical Equipment Brushed DC Motors
- Figure 2. Medical Equipment Brushed DC Motors Report Years Considered
- Figure 3. Research Objectives
- Figure 4. Research Methodology
- Figure 5. Research Process and Data Source
- Figure 6. Global Medical Equipment Brushed DC Motors Sales Growth Rate 2019-2030 (K Units)
- Figure 7. Global Medical Equipment Brushed DC Motors Revenue Growth Rate 2019-2030 (\$ millions)
- Figure 8. Medical Equipment Brushed DC Motors Sales by Geographic Region (2019, 2023 & 2030) & (\$ millions)
- Figure 9. Medical Equipment Brushed DC Motors Sales Market Share by Country/Region (2023)
- Figure 10. Medical Equipment Brushed DC Motors Sales Market Share by Country/Region (2019, 2023 & 2030)
- Figure 11. Product Picture of Diameter 16-20 mm
- Figure 12. Product Picture of Diameter 20-24 mm
- Figure 13. Product Picture of Diameter 24-28mm
- Figure 14. Product Picture of Diameter 28-32 mm
- Figure 15. Product Picture of Others
- Figure 16. Global Medical Equipment Brushed DC Motors Sales Market Share by Type in 2023
- Figure 17. Global Medical Equipment Brushed DC Motors Revenue Market Share by Type (2019-2024)
- Figure 18. Medical Equipment Brushed DC Motors Consumed in Electric Surgical Instrument
- Figure 19. Global Medical Equipment Brushed DC Motors Market: Electric Surgical Instrument (2019-2024) & (K Units)
- Figure 20. Medical Equipment Brushed DC Motors Consumed in Dental Surgery Tool
- Figure 21. Global Medical Equipment Brushed DC Motors Market: Dental Surgery Tool (2019-2024) & (K Units)
- Figure 22. Medical Equipment Brushed DC Motors Consumed in Diagnostic And Scanning Equipment
- Figure 23. Global Medical Equipment Brushed DC Motors Market: Diagnostic And Scanning Equipment (2019-2024) & (K Units)



- Figure 24. Medical Equipment Brushed DC Motors Consumed in Other
- Figure 25. Global Medical Equipment Brushed DC Motors Market: Other (2019-2024) & (K Units)
- Figure 26. Global Medical Equipment Brushed DC Motors Sale Market Share by Application (2023)
- Figure 27. Global Medical Equipment Brushed DC Motors Revenue Market Share by Application in 2023
- Figure 28. Medical Equipment Brushed DC Motors Sales by Company in 2023 (K Units)
- Figure 29. Global Medical Equipment Brushed DC Motors Sales Market Share by Company in 2023
- Figure 30. Medical Equipment Brushed DC Motors Revenue by Company in 2023 (\$ millions)
- Figure 31. Global Medical Equipment Brushed DC Motors Revenue Market Share by Company in 2023
- Figure 32. Global Medical Equipment Brushed DC Motors Sales Market Share by Geographic Region (2019-2024)
- Figure 33. Global Medical Equipment Brushed DC Motors Revenue Market Share by Geographic Region in 2023
- Figure 34. Americas Medical Equipment Brushed DC Motors Sales 2019-2024 (K Units)
- Figure 35. Americas Medical Equipment Brushed DC Motors Revenue 2019-2024 (\$ millions)
- Figure 36. APAC Medical Equipment Brushed DC Motors Sales 2019-2024 (K Units)
- Figure 37. APAC Medical Equipment Brushed DC Motors Revenue 2019-2024 (\$ millions)
- Figure 38. Europe Medical Equipment Brushed DC Motors Sales 2019-2024 (K Units)
- Figure 39. Europe Medical Equipment Brushed DC Motors Revenue 2019-2024 (\$ millions)
- Figure 40. Middle East & Africa Medical Equipment Brushed DC Motors Sales 2019-2024 (K Units)
- Figure 41. Middle East & Africa Medical Equipment Brushed DC Motors Revenue 2019-2024 (\$ millions)
- Figure 42. Americas Medical Equipment Brushed DC Motors Sales Market Share by Country in 2023
- Figure 43. Americas Medical Equipment Brushed DC Motors Revenue Market Share by Country (2019-2024)
- Figure 44. Americas Medical Equipment Brushed DC Motors Sales Market Share by Type (2019-2024)
- Figure 45. Americas Medical Equipment Brushed DC Motors Sales Market Share by Application (2019-2024)



- Figure 46. United States Medical Equipment Brushed DC Motors Revenue Growth 2019-2024 (\$ millions)
- Figure 47. Canada Medical Equipment Brushed DC Motors Revenue Growth 2019-2024 (\$ millions)
- Figure 48. Mexico Medical Equipment Brushed DC Motors Revenue Growth 2019-2024 (\$ millions)
- Figure 49. Brazil Medical Equipment Brushed DC Motors Revenue Growth 2019-2024 (\$ millions)
- Figure 50. APAC Medical Equipment Brushed DC Motors Sales Market Share by Region in 2023
- Figure 51. APAC Medical Equipment Brushed DC Motors Revenue Market Share by Region (2019-2024)
- Figure 52. APAC Medical Equipment Brushed DC Motors Sales Market Share by Type (2019-2024)
- Figure 53. APAC Medical Equipment Brushed DC Motors Sales Market Share by Application (2019-2024)
- Figure 54. China Medical Equipment Brushed DC Motors Revenue Growth 2019-2024 (\$ millions)
- Figure 55. Japan Medical Equipment Brushed DC Motors Revenue Growth 2019-2024 (\$ millions)
- Figure 56. South Korea Medical Equipment Brushed DC Motors Revenue Growth 2019-2024 (\$ millions)
- Figure 57. Southeast Asia Medical Equipment Brushed DC Motors Revenue Growth 2019-2024 (\$ millions)
- Figure 58. India Medical Equipment Brushed DC Motors Revenue Growth 2019-2024 (\$ millions)
- Figure 59. Australia Medical Equipment Brushed DC Motors Revenue Growth 2019-2024 (\$ millions)
- Figure 60. China Taiwan Medical Equipment Brushed DC Motors Revenue Growth 2019-2024 (\$ millions)
- Figure 61. Europe Medical Equipment Brushed DC Motors Sales Market Share by Country in 2023
- Figure 62. Europe Medical Equipment Brushed DC Motors Revenue Market Share by Country (2019-2024)
- Figure 63. Europe Medical Equipment Brushed DC Motors Sales Market Share by Type (2019-2024)
- Figure 64. Europe Medical Equipment Brushed DC Motors Sales Market Share by Application (2019-2024)
- Figure 65. Germany Medical Equipment Brushed DC Motors Revenue Growth



2019-2024 (\$ millions)

Figure 66. France Medical Equipment Brushed DC Motors Revenue Growth 2019-2024 (\$ millions)

Figure 67. UK Medical Equipment Brushed DC Motors Revenue Growth 2019-2024 (\$ millions)

Figure 68. Italy Medical Equipment Brushed DC Motors Revenue Growth 2019-2024 (\$ millions)

Figure 69. Russia Medical Equipment Brushed DC Motors Revenue Growth 2019-2024 (\$ millions)

Figure 70. Middle East & Africa Medical Equipment Brushed DC Motors Sales Market Share by Country (2019-2024)

Figure 71. Middle East & Africa Medical Equipment Brushed DC Motors Sales Market Share by Type (2019-2024)

Figure 72. Middle East & Africa Medical Equipment Brushed DC Motors Sales Market Share by Application (2019-2024)

Figure 73. Egypt Medical Equipment Brushed DC Motors Revenue Growth 2019-2024 (\$ millions)

Figure 74. South Africa Medical Equipment Brushed DC Motors Revenue Growth 2019-2024 (\$ millions)

Figure 75. Israel Medical Equipment Brushed DC Motors Revenue Growth 2019-2024 (\$ millions)

Figure 76. Turkey Medical Equipment Brushed DC Motors Revenue Growth 2019-2024 (\$ millions)

Figure 77. GCC Countries Medical Equipment Brushed DC Motors Revenue Growth 2019-2024 (\$ millions)

Figure 78. Manufacturing Cost Structure Analysis of Medical Equipment Brushed DC Motors in 2023

Figure 79. Manufacturing Process Analysis of Medical Equipment Brushed DC Motors

Figure 80. Industry Chain Structure of Medical Equipment Brushed DC Motors

Figure 81. Channels of Distribution

Figure 82. Global Medical Equipment Brushed DC Motors Sales Market Forecast by Region (2025-2030)

Figure 83. Global Medical Equipment Brushed DC Motors Revenue Market Share Forecast by Region (2025-2030)

Figure 84. Global Medical Equipment Brushed DC Motors Sales Market Share Forecast by Type (2025-2030)

Figure 85. Global Medical Equipment Brushed DC Motors Revenue Market Share Forecast by Type (2025-2030)

Figure 86. Global Medical Equipment Brushed DC Motors Sales Market Share Forecast



by Application (2025-2030)

Figure 87. Global Medical Equipment Brushed DC Motors Revenue Market Share Forecast by Application (2025-2030)



#### I would like to order

Product name: Global Medical Equipment Brushed DC Motors Market Growth 2024-2030

Product link: https://marketpublishers.com/r/GD9EF6DCDD60EN.html

Price: US\$ 3,660.00 (Single User License / Electronic Delivery)

If you want to order Corporate License or Hard Copy, please, contact our Customer

Service:

info@marketpublishers.com

# **Payment**

To pay by Credit Card (Visa, MasterCard, American Express, PayPal), please, click button on product page <a href="https://marketpublishers.com/r/GD9EF6DCDD60EN.html">https://marketpublishers.com/r/GD9EF6DCDD60EN.html</a>

To pay by Wire Transfer, please, fill in your contact details in the form below:

First name:	
Last name:	
Email:	
Company:	
Address:	
City:	
Zip code:	
Country:	
Tel:	
Fax:	
Your message:	
	**All fields are required
	Custumer signature

Please, note that by ordering from marketpublishers.com you are agreeing to our Terms & Conditions at <a href="https://marketpublishers.com/docs/terms.html">https://marketpublishers.com/docs/terms.html</a>

To place an order via fax simply print this form, fill in the information below and fax the completed form to +44 20 7900 3970