

# Global Medical Cross-linked Hyaluronic Acid Gel Market Growth 2023-2029

https://marketpublishers.com/r/G8466ABFF18AEN.html

Date: January 2023

Pages: 117

Price: US\$ 3,660.00 (Single User License)

ID: G8466ABFF18AEN

#### **Abstracts**

The report requires updating with new data and is sent in 48 hours after order is placed.

Hyaluronic acid is a type of sugar (polysaccharide) that is present in body tissues, such as in skin and cartilage. It is able to combine with water and swell when in gel form, causing a smoothing/filling effect.

LPI (LP Information)' newest research report, the "Medical Cross-linked Hyaluronic Acid Gel Industry Forecast" looks at past sales and reviews total world Medical Cross-linked Hyaluronic Acid Gel sales in 2022, providing a comprehensive analysis by region and market sector of projected Medical Cross-linked Hyaluronic Acid Gel sales for 2023 through 2029. With Medical Cross-linked Hyaluronic Acid Gel sales broken down by region, market sector and sub-sector, this report provides a detailed analysis in US\$ millions of the world Medical Cross-linked Hyaluronic Acid Gel industry.

This Insight Report provides a comprehensive analysis of the global Medical Cross-linked Hyaluronic Acid Gel landscape and highlights key trends related to product segmentation, company formation, revenue, and market share, latest development, and M&A activity. This report also analyzes the strategies of leading global companies with a focus on Medical Cross-linked Hyaluronic Acid Gel portfolios and capabilities, market entry strategies, market positions, and geographic footprints, to better understand these firms' unique position in an accelerating global Medical Cross-linked Hyaluronic Acid Gel market.

This Insight Report evaluates the key market trends, drivers, and affecting factors shaping the global outlook for Medical Cross-linked Hyaluronic Acid Gel and breaks down the forecast by type, by application, geography, and market size to highlight



emerging pockets of opportunity. With a transparent methodology based on hundreds of bottom-up qualitative and quantitative market inputs, this study forecast offers a highly nuanced view of the current state and future trajectory in the global Medical Cross-linked Hyaluronic Acid Gel.

The global Medical Cross-linked Hyaluronic Acid Gel market size is projected to grow from US\$ million in 2022 to US\$ million in 2029; it is expected to grow at a CAGR of % from 2023 to 2029.

United States market for Medical Cross-linked Hyaluronic Acid Gel is estimated to increase from US\$ million in 2022 to US\$ million by 2029, at a CAGR of % from 2023 through 2029.

China market for Medical Cross-linked Hyaluronic Acid Gel is estimated to increase from US\$ million in 2022 to US\$ million by 2029, at a CAGR of % from 2023 through 2029.

Europe market for Medical Cross-linked Hyaluronic Acid Gel is estimated to increase from US\$ million in 2022 to US\$ million by 2029, at a CAGR of % from 2023 through 2029.

Global key Medical Cross-linked Hyaluronic Acid Gel players cover AbbVie, Galderma, LG Life Sciences, Merz, Medytox, HUGEL, Croma-Pharma, Beijing IMEIK and Bloomage Bio, etc. In terms of revenue, the global two largest companies occupied for a share nearly % in 2022.

This report presents a comprehensive overview, market shares, and growth opportunities of Medical Cross-linked Hyaluronic Acid Gel market by product type, application, key manufacturers and key regions and countries.

Market Segmentation:

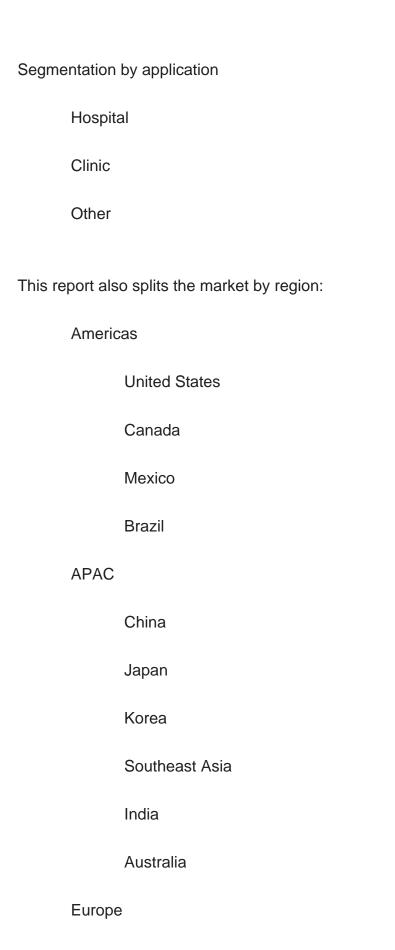
Segmentation by type

Aesthetic Filler

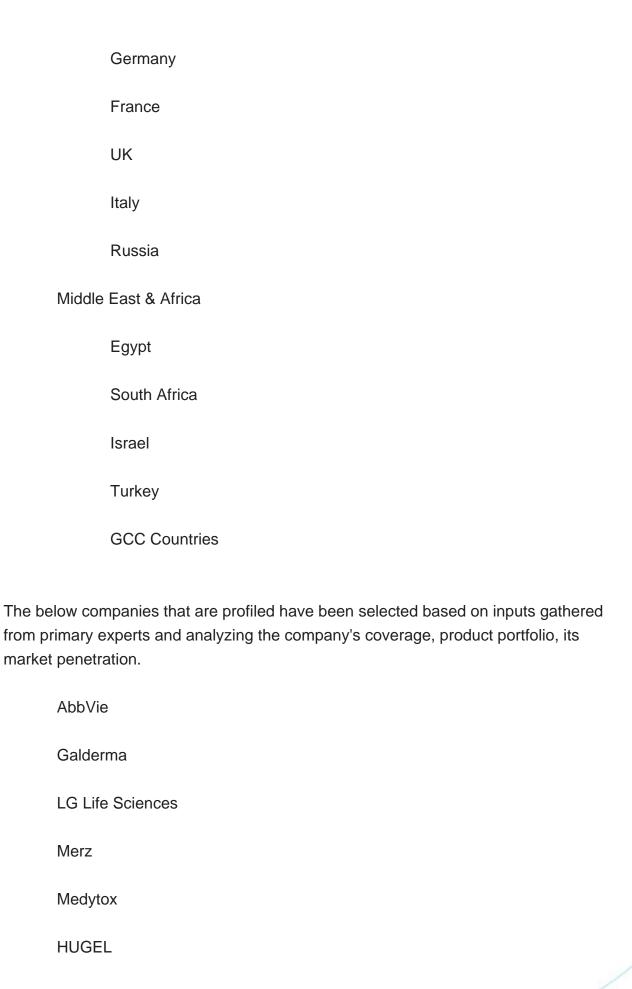
Bone Grade

Eye Grade

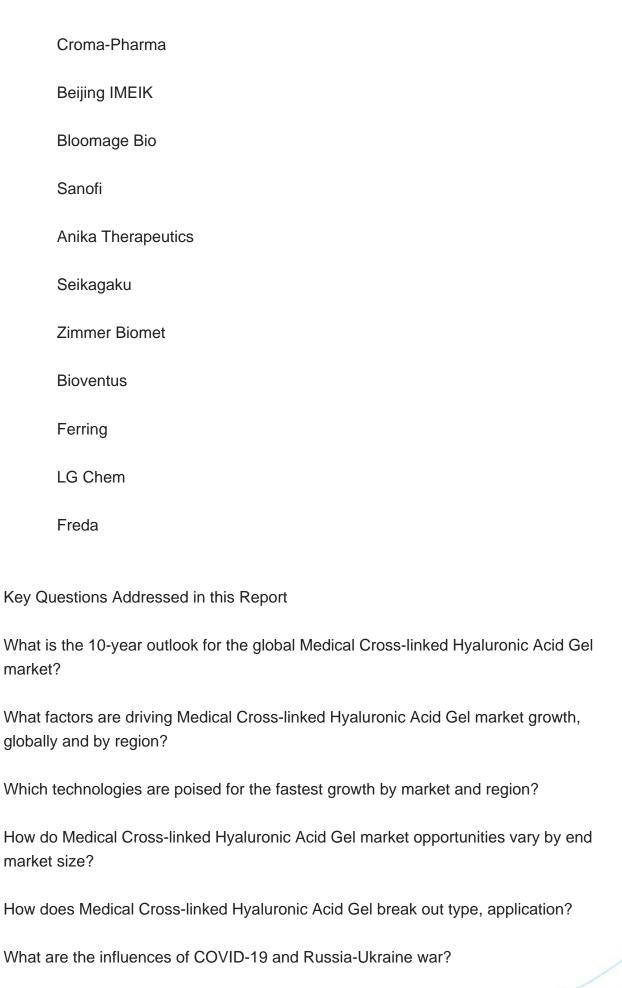














#### **Contents**

#### 1 SCOPE OF THE REPORT

- 1.1 Market Introduction
- 1.2 Years Considered
- 1.3 Research Objectives
- 1.4 Market Research Methodology
- 1.5 Research Process and Data Source
- 1.6 Economic Indicators
- 1.7 Currency Considered
- 1.8 Market Estimation Caveats

#### **2 EXECUTIVE SUMMARY**

- 2.1 World Market Overview
  - 2.1.1 Global Medical Cross-linked Hyaluronic Acid Gel Annual Sales 2018-2029
- 2.1.2 World Current & Future Analysis for Medical Cross-linked Hyaluronic Acid Gel by Geographic Region, 2018, 2022 & 2029
- 2.1.3 World Current & Future Analysis for Medical Cross-linked Hyaluronic Acid Gel by Country/Region, 2018, 2022 & 2029
- 2.2 Medical Cross-linked Hyaluronic Acid Gel Segment by Type
  - 2.2.1 Aesthetic Filler
  - 2.2.2 Bone Grade
  - 2.2.3 Eye Grade
- 2.3 Medical Cross-linked Hyaluronic Acid Gel Sales by Type
- 2.3.1 Global Medical Cross-linked Hyaluronic Acid Gel Sales Market Share by Type (2018-2023)
- 2.3.2 Global Medical Cross-linked Hyaluronic Acid Gel Revenue and Market Share by Type (2018-2023)
  - 2.3.3 Global Medical Cross-linked Hyaluronic Acid Gel Sale Price by Type (2018-2023)
- 2.4 Medical Cross-linked Hyaluronic Acid Gel Segment by Application
  - 2.4.1 Hospital
  - 2.4.2 Clinic
  - 2.4.3 Other
- 2.5 Medical Cross-linked Hyaluronic Acid Gel Sales by Application
- 2.5.1 Global Medical Cross-linked Hyaluronic Acid Gel Sale Market Share by Application (2018-2023)
  - 2.5.2 Global Medical Cross-linked Hyaluronic Acid Gel Revenue and Market Share by



Application (2018-2023)

2.5.3 Global Medical Cross-linked Hyaluronic Acid Gel Sale Price by Application (2018-2023)

#### 3 GLOBAL MEDICAL CROSS-LINKED HYALURONIC ACID GEL BY COMPANY

- 3.1 Global Medical Cross-linked Hyaluronic Acid Gel Breakdown Data by Company
- 3.1.1 Global Medical Cross-linked Hyaluronic Acid Gel Annual Sales by Company (2018-2023)
- 3.1.2 Global Medical Cross-linked Hyaluronic Acid Gel Sales Market Share by Company (2018-2023)
- 3.2 Global Medical Cross-linked Hyaluronic Acid Gel Annual Revenue by Company (2018-2023)
- 3.2.1 Global Medical Cross-linked Hyaluronic Acid Gel Revenue by Company (2018-2023)
- 3.2.2 Global Medical Cross-linked Hyaluronic Acid Gel Revenue Market Share by Company (2018-2023)
- 3.3 Global Medical Cross-linked Hyaluronic Acid Gel Sale Price by Company
- 3.4 Key Manufacturers Medical Cross-linked Hyaluronic Acid Gel Producing Area Distribution, Sales Area, Product Type
- 3.4.1 Key Manufacturers Medical Cross-linked Hyaluronic Acid Gel Product Location Distribution
- 3.4.2 Players Medical Cross-linked Hyaluronic Acid Gel Products Offered
- 3.5 Market Concentration Rate Analysis
  - 3.5.1 Competition Landscape Analysis
  - 3.5.2 Concentration Ratio (CR3, CR5 and CR10) & (2018-2023)
- 3.6 New Products and Potential Entrants
- 3.7 Mergers & Acquisitions, Expansion

# 4 WORLD HISTORIC REVIEW FOR MEDICAL CROSS-LINKED HYALURONIC ACID GEL BY GEOGRAPHIC REGION

- 4.1 World Historic Medical Cross-linked Hyaluronic Acid Gel Market Size by Geographic Region (2018-2023)
- 4.1.1 Global Medical Cross-linked Hyaluronic Acid Gel Annual Sales by Geographic Region (2018-2023)
- 4.1.2 Global Medical Cross-linked Hyaluronic Acid Gel Annual Revenue by Geographic Region (2018-2023)
- 4.2 World Historic Medical Cross-linked Hyaluronic Acid Gel Market Size by



#### Country/Region (2018-2023)

- 4.2.1 Global Medical Cross-linked Hyaluronic Acid Gel Annual Sales by Country/Region (2018-2023)
- 4.2.2 Global Medical Cross-linked Hyaluronic Acid Gel Annual Revenue by Country/Region (2018-2023)
- 4.3 Americas Medical Cross-linked Hyaluronic Acid Gel Sales Growth
- 4.4 APAC Medical Cross-linked Hyaluronic Acid Gel Sales Growth
- 4.5 Europe Medical Cross-linked Hyaluronic Acid Gel Sales Growth
- 4.6 Middle East & Africa Medical Cross-linked Hyaluronic Acid Gel Sales Growth

#### **5 AMERICAS**

- 5.1 Americas Medical Cross-linked Hyaluronic Acid Gel Sales by Country
- 5.1.1 Americas Medical Cross-linked Hyaluronic Acid Gel Sales by Country (2018-2023)
- 5.1.2 Americas Medical Cross-linked Hyaluronic Acid Gel Revenue by Country (2018-2023)
- 5.2 Americas Medical Cross-linked Hyaluronic Acid Gel Sales by Type
- 5.3 Americas Medical Cross-linked Hyaluronic Acid Gel Sales by Application
- 5.4 United States
- 5.5 Canada
- 5.6 Mexico
- 5.7 Brazil

#### 6 APAC

- 6.1 APAC Medical Cross-linked Hyaluronic Acid Gel Sales by Region
  - 6.1.1 APAC Medical Cross-linked Hyaluronic Acid Gel Sales by Region (2018-2023)
- 6.1.2 APAC Medical Cross-linked Hyaluronic Acid Gel Revenue by Region (2018-2023)
- 6.2 APAC Medical Cross-linked Hyaluronic Acid Gel Sales by Type
- 6.3 APAC Medical Cross-linked Hyaluronic Acid Gel Sales by Application
- 6.4 China
- 6.5 Japan
- 6.6 South Korea
- 6.7 Southeast Asia
- 6.8 India
- 6.9 Australia
- 6.10 China Taiwan



#### **7 EUROPE**

- 7.1 Europe Medical Cross-linked Hyaluronic Acid Gel by Country
  - 7.1.1 Europe Medical Cross-linked Hyaluronic Acid Gel Sales by Country (2018-2023)
- 7.1.2 Europe Medical Cross-linked Hyaluronic Acid Gel Revenue by Country (2018-2023)
- 7.2 Europe Medical Cross-linked Hyaluronic Acid Gel Sales by Type
- 7.3 Europe Medical Cross-linked Hyaluronic Acid Gel Sales by Application
- 7.4 Germany
- 7.5 France
- 7.6 UK
- 7.7 Italy
- 7.8 Russia

#### **8 MIDDLE EAST & AFRICA**

- 8.1 Middle East & Africa Medical Cross-linked Hyaluronic Acid Gel by Country
- 8.1.1 Middle East & Africa Medical Cross-linked Hyaluronic Acid Gel Sales by Country (2018-2023)
- 8.1.2 Middle East & Africa Medical Cross-linked Hyaluronic Acid Gel Revenue by Country (2018-2023)
- 8.2 Middle East & Africa Medical Cross-linked Hyaluronic Acid Gel Sales by Type
- 8.3 Middle East & Africa Medical Cross-linked Hyaluronic Acid Gel Sales by Application
- 8.4 Egypt
- 8.5 South Africa
- 8.6 Israel
- 8.7 Turkey
- 8.8 GCC Countries

#### 9 MARKET DRIVERS, CHALLENGES AND TRENDS

- 9.1 Market Drivers & Growth Opportunities
- 9.2 Market Challenges & Risks
- 9.3 Industry Trends

#### 10 MANUFACTURING COST STRUCTURE ANALYSIS

10.1 Raw Material and Suppliers



- 10.2 Manufacturing Cost Structure Analysis of Medical Cross-linked Hyaluronic Acid Gel
- 10.3 Manufacturing Process Analysis of Medical Cross-linked Hyaluronic Acid Gel
- 10.4 Industry Chain Structure of Medical Cross-linked Hyaluronic Acid Gel

#### 11 MARKETING, DISTRIBUTORS AND CUSTOMER

- 11.1 Sales Channel
- 11.1.1 Direct Channels
- 11.1.2 Indirect Channels
- 11.2 Medical Cross-linked Hyaluronic Acid Gel Distributors
- 11.3 Medical Cross-linked Hyaluronic Acid Gel Customer

# 12 WORLD FORECAST REVIEW FOR MEDICAL CROSS-LINKED HYALURONIC ACID GEL BY GEOGRAPHIC REGION

- 12.1 Global Medical Cross-linked Hyaluronic Acid Gel Market Size Forecast by Region
- 12.1.1 Global Medical Cross-linked Hyaluronic Acid Gel Forecast by Region (2024-2029)
- 12.1.2 Global Medical Cross-linked Hyaluronic Acid Gel Annual Revenue Forecast by Region (2024-2029)
- 12.2 Americas Forecast by Country
- 12.3 APAC Forecast by Region
- 12.4 Europe Forecast by Country
- 12.5 Middle East & Africa Forecast by Country
- 12.6 Global Medical Cross-linked Hyaluronic Acid Gel Forecast by Type
- 12.7 Global Medical Cross-linked Hyaluronic Acid Gel Forecast by Application

#### 13 KEY PLAYERS ANALYSIS

- 13.1 AbbVie
  - 13.1.1 AbbVie Company Information
- 13.1.2 AbbVie Medical Cross-linked Hyaluronic Acid Gel Product Portfolios and Specifications
- 13.1.3 AbbVie Medical Cross-linked Hyaluronic Acid Gel Sales, Revenue, Price and Gross Margin (2018-2023)
  - 13.1.4 AbbVie Main Business Overview
  - 13.1.5 AbbVie Latest Developments
- 13.2 Galderma
- 13.2.1 Galderma Company Information



- 13.2.2 Galderma Medical Cross-linked Hyaluronic Acid Gel Product Portfolios and Specifications
- 13.2.3 Galderma Medical Cross-linked Hyaluronic Acid Gel Sales, Revenue, Price and Gross Margin (2018-2023)
  - 13.2.4 Galderma Main Business Overview
  - 13.2.5 Galderma Latest Developments
- 13.3 LG Life Sciences
  - 13.3.1 LG Life Sciences Company Information
- 13.3.2 LG Life Sciences Medical Cross-linked Hyaluronic Acid Gel Product Portfolios and Specifications
- 13.3.3 LG Life Sciences Medical Cross-linked Hyaluronic Acid Gel Sales, Revenue, Price and Gross Margin (2018-2023)
- 13.3.4 LG Life Sciences Main Business Overview
- 13.3.5 LG Life Sciences Latest Developments
- 13.4 Merz
  - 13.4.1 Merz Company Information
- 13.4.2 Merz Medical Cross-linked Hyaluronic Acid Gel Product Portfolios and Specifications
- 13.4.3 Merz Medical Cross-linked Hyaluronic Acid Gel Sales, Revenue, Price and Gross Margin (2018-2023)
  - 13.4.4 Merz Main Business Overview
  - 13.4.5 Merz Latest Developments
- 13.5 Medytox
  - 13.5.1 Medytox Company Information
- 13.5.2 Medytox Medical Cross-linked Hyaluronic Acid Gel Product Portfolios and Specifications
- 13.5.3 Medytox Medical Cross-linked Hyaluronic Acid Gel Sales, Revenue, Price and Gross Margin (2018-2023)
  - 13.5.4 Medytox Main Business Overview
  - 13.5.5 Medytox Latest Developments
- **13.6 HUGEL** 
  - 13.6.1 HUGEL Company Information
- 13.6.2 HUGEL Medical Cross-linked Hyaluronic Acid Gel Product Portfolios and Specifications
- 13.6.3 HUGEL Medical Cross-linked Hyaluronic Acid Gel Sales, Revenue, Price and Gross Margin (2018-2023)
  - 13.6.4 HUGEL Main Business Overview
  - 13.6.5 HUGEL Latest Developments
- 13.7 Croma-Pharma



- 13.7.1 Croma-Pharma Company Information
- 13.7.2 Croma-Pharma Medical Cross-linked Hyaluronic Acid Gel Product Portfolios and Specifications
- 13.7.3 Croma-Pharma Medical Cross-linked Hyaluronic Acid Gel Sales, Revenue, Price and Gross Margin (2018-2023)
  - 13.7.4 Croma-Pharma Main Business Overview
  - 13.7.5 Croma-Pharma Latest Developments
- 13.8 Beijing IMEIK
  - 13.8.1 Beijing IMEIK Company Information
- 13.8.2 Beijing IMEIK Medical Cross-linked Hyaluronic Acid Gel Product Portfolios and Specifications
- 13.8.3 Beijing IMEIK Medical Cross-linked Hyaluronic Acid Gel Sales, Revenue, Price and Gross Margin (2018-2023)
  - 13.8.4 Beijing IMEIK Main Business Overview
  - 13.8.5 Beijing IMEIK Latest Developments
- 13.9 Bloomage Bio
  - 13.9.1 Bloomage Bio Company Information
- 13.9.2 Bloomage Bio Medical Cross-linked Hyaluronic Acid Gel Product Portfolios and Specifications
- 13.9.3 Bloomage Bio Medical Cross-linked Hyaluronic Acid Gel Sales, Revenue, Price and Gross Margin (2018-2023)
  - 13.9.4 Bloomage Bio Main Business Overview
  - 13.9.5 Bloomage Bio Latest Developments
- 13.10 Sanofi
  - 13.10.1 Sanofi Company Information
- 13.10.2 Sanofi Medical Cross-linked Hyaluronic Acid Gel Product Portfolios and Specifications
- 13.10.3 Sanofi Medical Cross-linked Hyaluronic Acid Gel Sales, Revenue, Price and Gross Margin (2018-2023)
  - 13.10.4 Sanofi Main Business Overview
  - 13.10.5 Sanofi Latest Developments
- 13.11 Anika Therapeutics
  - 13.11.1 Anika Therapeutics Company Information
- 13.11.2 Anika Therapeutics Medical Cross-linked Hyaluronic Acid Gel Product Portfolios and Specifications
- 13.11.3 Anika Therapeutics Medical Cross-linked Hyaluronic Acid Gel Sales, Revenue, Price and Gross Margin (2018-2023)
  - 13.11.4 Anika Therapeutics Main Business Overview
  - 13.11.5 Anika Therapeutics Latest Developments



- 13.12 Seikagaku
  - 13.12.1 Seikagaku Company Information
- 13.12.2 Seikagaku Medical Cross-linked Hyaluronic Acid Gel Product Portfolios and Specifications
- 13.12.3 Seikagaku Medical Cross-linked Hyaluronic Acid Gel Sales, Revenue, Price and Gross Margin (2018-2023)
  - 13.12.4 Seikagaku Main Business Overview
  - 13.12.5 Seikagaku Latest Developments
- 13.13 Zimmer Biomet
- 13.13.1 Zimmer Biomet Company Information
- 13.13.2 Zimmer Biomet Medical Cross-linked Hyaluronic Acid Gel Product Portfolios and Specifications
- 13.13.3 Zimmer Biomet Medical Cross-linked Hyaluronic Acid Gel Sales, Revenue, Price and Gross Margin (2018-2023)
  - 13.13.4 Zimmer Biomet Main Business Overview
- 13.13.5 Zimmer Biomet Latest Developments
- 13.14 Bioventus
  - 13.14.1 Bioventus Company Information
- 13.14.2 Bioventus Medical Cross-linked Hyaluronic Acid Gel Product Portfolios and Specifications
- 13.14.3 Bioventus Medical Cross-linked Hyaluronic Acid Gel Sales, Revenue, Price and Gross Margin (2018-2023)
  - 13.14.4 Bioventus Main Business Overview
  - 13.14.5 Bioventus Latest Developments
- 13.15 Ferring
  - 13.15.1 Ferring Company Information
- 13.15.2 Ferring Medical Cross-linked Hyaluronic Acid Gel Product Portfolios and Specifications
- 13.15.3 Ferring Medical Cross-linked Hyaluronic Acid Gel Sales, Revenue, Price and Gross Margin (2018-2023)
  - 13.15.4 Ferring Main Business Overview
  - 13.15.5 Ferring Latest Developments
- 13.16 LG Chem
- 13.16.1 LG Chem Company Information
- 13.16.2 LG Chem Medical Cross-linked Hyaluronic Acid Gel Product Portfolios and Specifications
- 13.16.3 LG Chem Medical Cross-linked Hyaluronic Acid Gel Sales, Revenue, Price and Gross Margin (2018-2023)
  - 13.16.4 LG Chem Main Business Overview



- 13.16.5 LG Chem Latest Developments
- 13.17 Freda
  - 13.17.1 Freda Company Information
- 13.17.2 Freda Medical Cross-linked Hyaluronic Acid Gel Product Portfolios and Specifications
- 13.17.3 Freda Medical Cross-linked Hyaluronic Acid Gel Sales, Revenue, Price and Gross Margin (2018-2023)
  - 13.17.4 Freda Main Business Overview
  - 13.17.5 Freda Latest Developments

#### 14 RESEARCH FINDINGS AND CONCLUSION



#### **List Of Tables**

#### LIST OF TABLES

Table 1. Medical Cross-linked Hyaluronic Acid Gel Annual Sales CAGR by Geographic Region (2018, 2022 & 2029) & (\$ millions)

Table 2. Medical Cross-linked Hyaluronic Acid Gel Annual Sales CAGR by Country/Region (2018, 2022 & 2029) & (\$ millions)

Table 3. Major Players of Aesthetic Filler

Table 4. Major Players of Bone Grade

Table 5. Major Players of Eye Grade

Table 6. Global Medical Cross-linked Hyaluronic Acid Gel Sales by Type (2018-2023) & (Units)

Table 7. Global Medical Cross-linked Hyaluronic Acid Gel Sales Market Share by Type (2018-2023)

Table 8. Global Medical Cross-linked Hyaluronic Acid Gel Revenue by Type (2018-2023) & (\$ million)

Table 9. Global Medical Cross-linked Hyaluronic Acid Gel Revenue Market Share by Type (2018-2023)

Table 10. Global Medical Cross-linked Hyaluronic Acid Gel Sale Price by Type (2018-2023) & (US\$/Unit)

Table 11. Global Medical Cross-linked Hyaluronic Acid Gel Sales by Application (2018-2023) & (Units)

Table 12. Global Medical Cross-linked Hyaluronic Acid Gel Sales Market Share by Application (2018-2023)

Table 13. Global Medical Cross-linked Hyaluronic Acid Gel Revenue by Application (2018-2023)

Table 14. Global Medical Cross-linked Hyaluronic Acid Gel Revenue Market Share by Application (2018-2023)

Table 15. Global Medical Cross-linked Hyaluronic Acid Gel Sale Price by Application (2018-2023) & (US\$/Unit)

Table 16. Global Medical Cross-linked Hyaluronic Acid Gel Sales by Company (2018-2023) & (Units)

Table 17. Global Medical Cross-linked Hyaluronic Acid Gel Sales Market Share by Company (2018-2023)

Table 18. Global Medical Cross-linked Hyaluronic Acid Gel Revenue by Company (2018-2023) (\$ Millions)

Table 19. Global Medical Cross-linked Hyaluronic Acid Gel Revenue Market Share by Company (2018-2023)



Table 20. Global Medical Cross-linked Hyaluronic Acid Gel Sale Price by Company (2018-2023) & (US\$/Unit)

Table 21. Key Manufacturers Medical Cross-linked Hyaluronic Acid Gel Producing Area Distribution and Sales Area

Table 22. Players Medical Cross-linked Hyaluronic Acid Gel Products Offered

Table 23. Medical Cross-linked Hyaluronic Acid Gel Concentration Ratio (CR3, CR5 and CR10) & (2018-2023)

Table 24. New Products and Potential Entrants

Table 25. Mergers & Acquisitions, Expansion

Table 26. Global Medical Cross-linked Hyaluronic Acid Gel Sales by Geographic Region (2018-2023) & (Units)

Table 27. Global Medical Cross-linked Hyaluronic Acid Gel Sales Market Share Geographic Region (2018-2023)

Table 28. Global Medical Cross-linked Hyaluronic Acid Gel Revenue by Geographic Region (2018-2023) & (\$ millions)

Table 29. Global Medical Cross-linked Hyaluronic Acid Gel Revenue Market Share by Geographic Region (2018-2023)

Table 30. Global Medical Cross-linked Hyaluronic Acid Gel Sales by Country/Region (2018-2023) & (Units)

Table 31. Global Medical Cross-linked Hyaluronic Acid Gel Sales Market Share by Country/Region (2018-2023)

Table 32. Global Medical Cross-linked Hyaluronic Acid Gel Revenue by Country/Region (2018-2023) & (\$ millions)

Table 33. Global Medical Cross-linked Hyaluronic Acid Gel Revenue Market Share by Country/Region (2018-2023)

Table 34. Americas Medical Cross-linked Hyaluronic Acid Gel Sales by Country (2018-2023) & (Units)

Table 35. Americas Medical Cross-linked Hyaluronic Acid Gel Sales Market Share by Country (2018-2023)

Table 36. Americas Medical Cross-linked Hyaluronic Acid Gel Revenue by Country (2018-2023) & (\$ Millions)

Table 37. Americas Medical Cross-linked Hyaluronic Acid Gel Revenue Market Share by Country (2018-2023)

Table 38. Americas Medical Cross-linked Hyaluronic Acid Gel Sales by Type (2018-2023) & (Units)

Table 39. Americas Medical Cross-linked Hyaluronic Acid Gel Sales by Application (2018-2023) & (Units)

Table 40. APAC Medical Cross-linked Hyaluronic Acid Gel Sales by Region (2018-2023) & (Units)



Table 41. APAC Medical Cross-linked Hyaluronic Acid Gel Sales Market Share by Region (2018-2023)

Table 42. APAC Medical Cross-linked Hyaluronic Acid Gel Revenue by Region (2018-2023) & (\$ Millions)

Table 43. APAC Medical Cross-linked Hyaluronic Acid Gel Revenue Market Share by Region (2018-2023)

Table 44. APAC Medical Cross-linked Hyaluronic Acid Gel Sales by Type (2018-2023) & (Units)

Table 45. APAC Medical Cross-linked Hyaluronic Acid Gel Sales by Application (2018-2023) & (Units)

Table 46. Europe Medical Cross-linked Hyaluronic Acid Gel Sales by Country (2018-2023) & (Units)

Table 47. Europe Medical Cross-linked Hyaluronic Acid Gel Sales Market Share by Country (2018-2023)

Table 48. Europe Medical Cross-linked Hyaluronic Acid Gel Revenue by Country (2018-2023) & (\$ Millions)

Table 49. Europe Medical Cross-linked Hyaluronic Acid Gel Revenue Market Share by Country (2018-2023)

Table 50. Europe Medical Cross-linked Hyaluronic Acid Gel Sales by Type (2018-2023) & (Units)

Table 51. Europe Medical Cross-linked Hyaluronic Acid Gel Sales by Application (2018-2023) & (Units)

Table 52. Middle East & Africa Medical Cross-linked Hyaluronic Acid Gel Sales by Country (2018-2023) & (Units)

Table 53. Middle East & Africa Medical Cross-linked Hyaluronic Acid Gel Sales Market Share by Country (2018-2023)

Table 54. Middle East & Africa Medical Cross-linked Hyaluronic Acid Gel Revenue by Country (2018-2023) & (\$ Millions)

Table 55. Middle East & Africa Medical Cross-linked Hyaluronic Acid Gel Revenue Market Share by Country (2018-2023)

Table 56. Middle East & Africa Medical Cross-linked Hyaluronic Acid Gel Sales by Type (2018-2023) & (Units)

Table 57. Middle East & Africa Medical Cross-linked Hyaluronic Acid Gel Sales by Application (2018-2023) & (Units)

Table 58. Key Market Drivers & Growth Opportunities of Medical Cross-linked Hyaluronic Acid Gel

Table 59. Key Market Challenges & Risks of Medical Cross-linked Hyaluronic Acid Gel

Table 60. Key Industry Trends of Medical Cross-linked Hyaluronic Acid Gel

Table 61. Medical Cross-linked Hyaluronic Acid Gel Raw Material



- Table 62. Key Suppliers of Raw Materials
- Table 63. Medical Cross-linked Hyaluronic Acid Gel Distributors List
- Table 64. Medical Cross-linked Hyaluronic Acid Gel Customer List
- Table 65. Global Medical Cross-linked Hyaluronic Acid Gel Sales Forecast by Region (2024-2029) & (Units)
- Table 66. Global Medical Cross-linked Hyaluronic Acid Gel Revenue Forecast by Region (2024-2029) & (\$ millions)
- Table 67. Americas Medical Cross-linked Hyaluronic Acid Gel Sales Forecast by Country (2024-2029) & (Units)
- Table 68. Americas Medical Cross-linked Hyaluronic Acid Gel Revenue Forecast by Country (2024-2029) & (\$ millions)
- Table 69. APAC Medical Cross-linked Hyaluronic Acid Gel Sales Forecast by Region (2024-2029) & (Units)
- Table 70. APAC Medical Cross-linked Hyaluronic Acid Gel Revenue Forecast by Region (2024-2029) & (\$ millions)
- Table 71. Europe Medical Cross-linked Hyaluronic Acid Gel Sales Forecast by Country (2024-2029) & (Units)
- Table 72. Europe Medical Cross-linked Hyaluronic Acid Gel Revenue Forecast by Country (2024-2029) & (\$ millions)
- Table 73. Middle East & Africa Medical Cross-linked Hyaluronic Acid Gel Sales Forecast by Country (2024-2029) & (Units)
- Table 74. Middle East & Africa Medical Cross-linked Hyaluronic Acid Gel Revenue Forecast by Country (2024-2029) & (\$ millions)
- Table 75. Global Medical Cross-linked Hyaluronic Acid Gel Sales Forecast by Type (2024-2029) & (Units)
- Table 76. Global Medical Cross-linked Hyaluronic Acid Gel Revenue Forecast by Type (2024-2029) & (\$ Millions)
- Table 77. Global Medical Cross-linked Hyaluronic Acid Gel Sales Forecast by Application (2024-2029) & (Units)
- Table 78. Global Medical Cross-linked Hyaluronic Acid Gel Revenue Forecast by Application (2024-2029) & (\$ Millions)
- Table 79. AbbVie Basic Information, Medical Cross-linked Hyaluronic Acid Gel Manufacturing Base, Sales Area and Its Competitors
- Table 80. AbbVie Medical Cross-linked Hyaluronic Acid Gel Product Portfolios and Specifications
- Table 81. AbbVie Medical Cross-linked Hyaluronic Acid Gel Sales (Units), Revenue (\$ Million), Price (US\$/Unit) and Gross Margin (2018-2023)
- Table 82. AbbVie Main Business
- Table 83. AbbVie Latest Developments



Table 84. Galderma Basic Information, Medical Cross-linked Hyaluronic Acid Gel Manufacturing Base, Sales Area and Its Competitors

Table 85. Galderma Medical Cross-linked Hyaluronic Acid Gel Product Portfolios and Specifications

Table 86. Galderma Medical Cross-linked Hyaluronic Acid Gel Sales (Units), Revenue (\$ Million), Price (US\$/Unit) and Gross Margin (2018-2023)

Table 87. Galderma Main Business

Table 88. Galderma Latest Developments

Table 89. LG Life Sciences Basic Information, Medical Cross-linked Hyaluronic Acid Gel Manufacturing Base, Sales Area and Its Competitors

Table 90. LG Life Sciences Medical Cross-linked Hyaluronic Acid Gel Product Portfolios and Specifications

Table 91. LG Life Sciences Medical Cross-linked Hyaluronic Acid Gel Sales (Units),

Revenue (\$ Million), Price (US\$/Unit) and Gross Margin (2018-2023)

Table 92. LG Life Sciences Main Business

Table 93. LG Life Sciences Latest Developments

Table 94. Merz Basic Information, Medical Cross-linked Hyaluronic Acid Gel

Manufacturing Base, Sales Area and Its Competitors

Table 95. Merz Medical Cross-linked Hyaluronic Acid Gel Product Portfolios and Specifications

Table 96. Merz Medical Cross-linked Hyaluronic Acid Gel Sales (Units), Revenue (\$ Million), Price (US\$/Unit) and Gross Margin (2018-2023)

Table 97. Merz Main Business

Table 98. Merz Latest Developments

Table 99. Medytox Basic Information, Medical Cross-linked Hyaluronic Acid Gel Manufacturing Base, Sales Area and Its Competitors

Table 100. Medytox Medical Cross-linked Hyaluronic Acid Gel Product Portfolios and Specifications

Table 101. Medytox Medical Cross-linked Hyaluronic Acid Gel Sales (Units), Revenue (\$ Million), Price (US\$/Unit) and Gross Margin (2018-2023)

Table 102. Medytox Main Business

Table 103. Medytox Latest Developments

Table 104. HUGEL Basic Information, Medical Cross-linked Hyaluronic Acid Gel Manufacturing Base, Sales Area and Its Competitors

Table 105. HUGEL Medical Cross-linked Hyaluronic Acid Gel Product Portfolios and Specifications

Table 106. HUGEL Medical Cross-linked Hyaluronic Acid Gel Sales (Units), Revenue (\$ Million), Price (US\$/Unit) and Gross Margin (2018-2023)

Table 107. HUGEL Main Business



Table 108. HUGEL Latest Developments

Table 109. Croma-Pharma Basic Information, Medical Cross-linked Hyaluronic Acid Gel Manufacturing Base, Sales Area and Its Competitors

Table 110. Croma-Pharma Medical Cross-linked Hyaluronic Acid Gel Product Portfolios and Specifications

Table 111. Croma-Pharma Medical Cross-linked Hyaluronic Acid Gel Sales (Units),

Revenue (\$ Million), Price (US\$/Unit) and Gross Margin (2018-2023)

Table 112. Croma-Pharma Main Business

Table 113. Croma-Pharma Latest Developments

Table 114. Beijing IMEIK Basic Information, Medical Cross-linked Hyaluronic Acid Gel Manufacturing Base, Sales Area and Its Competitors

Table 115. Beijing IMEIK Medical Cross-linked Hyaluronic Acid Gel Product Portfolios and Specifications

Table 116. Beijing IMEIK Medical Cross-linked Hyaluronic Acid Gel Sales (Units),

Revenue (\$ Million), Price (US\$/Unit) and Gross Margin (2018-2023)

Table 117. Beijing IMEIK Main Business

Table 118. Beijing IMEIK Latest Developments

Table 119. Bloomage Bio Basic Information, Medical Cross-linked Hyaluronic Acid Gel Manufacturing Base, Sales Area and Its Competitors

Table 120. Bloomage Bio Medical Cross-linked Hyaluronic Acid Gel Product Portfolios and Specifications

Table 121. Bloomage Bio Medical Cross-linked Hyaluronic Acid Gel Sales (Units),

Revenue (\$ Million), Price (US\$/Unit) and Gross Margin (2018-2023)

Table 122. Bloomage Bio Main Business

Table 123. Bloomage Bio Latest Developments

Table 124. Sanofi Basic Information, Medical Cross-linked Hyaluronic Acid Gel Manufacturing Base, Sales Area and Its Competitors

Table 125. Sanofi Medical Cross-linked Hyaluronic Acid Gel Product Portfolios and Specifications

Table 126. Sanofi Medical Cross-linked Hyaluronic Acid Gel Sales (Units), Revenue (\$ Million), Price (US\$/Unit) and Gross Margin (2018-2023)

Table 127. Sanofi Main Business

Table 128. Sanofi Latest Developments

Table 129. Anika Therapeutics Basic Information, Medical Cross-linked Hyaluronic Acid Gel Manufacturing Base, Sales Area and Its Competitors

Table 130. Anika Therapeutics Medical Cross-linked Hyaluronic Acid Gel Product Portfolios and Specifications

Table 131. Anika Therapeutics Medical Cross-linked Hyaluronic Acid Gel Sales (Units), Revenue (\$ Million), Price (US\$/Unit) and Gross Margin (2018-2023)



- Table 132. Anika Therapeutics Main Business
- Table 133. Anika Therapeutics Latest Developments
- Table 134. Seikagaku Basic Information, Medical Cross-linked Hyaluronic Acid Gel Manufacturing Base, Sales Area and Its Competitors
- Table 135. Seikagaku Medical Cross-linked Hyaluronic Acid Gel Product Portfolios and Specifications
- Table 136. Seikagaku Medical Cross-linked Hyaluronic Acid Gel Sales (Units), Revenue (\$ Million), Price (US\$/Unit) and Gross Margin (2018-2023)
- Table 137. Seikagaku Main Business
- Table 138. Seikagaku Latest Developments
- Table 139. Zimmer Biomet Basic Information, Medical Cross-linked Hyaluronic Acid Gel Manufacturing Base, Sales Area and Its Competitors
- Table 140. Zimmer Biomet Medical Cross-linked Hyaluronic Acid Gel Product Portfolios and Specifications
- Table 141. Zimmer Biomet Medical Cross-linked Hyaluronic Acid Gel Sales (Units),
- Revenue (\$ Million), Price (US\$/Unit) and Gross Margin (2018-2023)
- Table 142. Zimmer Biomet Main Business
- Table 143. Zimmer Biomet Latest Developments
- Table 144. Bioventus Basic Information, Medical Cross-linked Hyaluronic Acid Gel Manufacturing Base, Sales Area and Its Competitors
- Table 145. Bioventus Medical Cross-linked Hyaluronic Acid Gel Product Portfolios and Specifications
- Table 146. Bioventus Medical Cross-linked Hyaluronic Acid Gel Sales (Units), Revenue (\$ Million), Price (US\$/Unit) and Gross Margin (2018-2023)
- Table 147. Bioventus Main Business
- Table 148. Bioventus Latest Developments
- Table 149. Ferring Basic Information, Medical Cross-linked Hyaluronic Acid Gel Manufacturing Base, Sales Area and Its Competitors
- Table 150. Ferring Medical Cross-linked Hyaluronic Acid Gel Product Portfolios and Specifications
- Table 151. Ferring Medical Cross-linked Hyaluronic Acid Gel Sales (Units), Revenue (\$ Million), Price (US\$/Unit) and Gross Margin (2018-2023)
- Table 152. Ferring Main Business
- Table 153. Ferring Latest Developments
- Table 154. LG Chem Basic Information, Medical Cross-linked Hyaluronic Acid Gel Manufacturing Base, Sales Area and Its Competitors
- Table 155. LG Chem Medical Cross-linked Hyaluronic Acid Gel Product Portfolios and Specifications
- Table 156. LG Chem Medical Cross-linked Hyaluronic Acid Gel Sales (Units), Revenue



(\$ Million), Price (US\$/Unit) and Gross Margin (2018-2023)

Table 157. LG Chem Main Business

Table 158. LG Chem Latest Developments

Table 159. Freda Basic Information, Medical Cross-linked Hyaluronic Acid Gel

Manufacturing Base, Sales Area and Its Competitors

Table 160. Freda Medical Cross-linked Hyaluronic Acid Gel Product Portfolios and Specifications

Table 161. Freda Medical Cross-linked Hyaluronic Acid Gel Sales (Units), Revenue (\$

Million), Price (US\$/Unit) and Gross Margin (2018-2023)

Table 162. Freda Main Business

Table 163. Freda Latest Developments



## **List Of Figures**

#### LIST OF FIGURES

- Figure 1. Picture of Medical Cross-linked Hyaluronic Acid Gel
- Figure 2. Medical Cross-linked Hyaluronic Acid Gel Report Years Considered
- Figure 3. Research Objectives
- Figure 4. Research Methodology
- Figure 5. Research Process and Data Source
- Figure 6. Global Medical Cross-linked Hyaluronic Acid Gel Sales Growth Rate 2018-2029 (Units)
- Figure 7. Global Medical Cross-linked Hyaluronic Acid Gel Revenue Growth Rate 2018-2029 (\$ Millions)
- Figure 8. Medical Cross-linked Hyaluronic Acid Gel Sales by Region (2018, 2022 & 2029) & (\$ Millions)
- Figure 9. Product Picture of Aesthetic Filler
- Figure 10. Product Picture of Bone Grade
- Figure 11. Product Picture of Eye Grade
- Figure 12. Global Medical Cross-linked Hyaluronic Acid Gel Sales Market Share by Type in 2022
- Figure 13. Global Medical Cross-linked Hyaluronic Acid Gel Revenue Market Share by Type (2018-2023)
- Figure 14. Medical Cross-linked Hyaluronic Acid Gel Consumed in Hospital
- Figure 15. Global Medical Cross-linked Hyaluronic Acid Gel Market: Hospital (2018-2023) & (Units)
- Figure 16. Medical Cross-linked Hyaluronic Acid Gel Consumed in Clinic
- Figure 17. Global Medical Cross-linked Hyaluronic Acid Gel Market: Clinic (2018-2023) & (Units)
- Figure 18. Medical Cross-linked Hyaluronic Acid Gel Consumed in Other
- Figure 19. Global Medical Cross-linked Hyaluronic Acid Gel Market: Other (2018-2023) & (Units)
- Figure 20. Global Medical Cross-linked Hyaluronic Acid Gel Sales Market Share by Application (2022)
- Figure 21. Global Medical Cross-linked Hyaluronic Acid Gel Revenue Market Share by Application in 2022
- Figure 22. Medical Cross-linked Hyaluronic Acid Gel Sales Market by Company in 2022 (Units)
- Figure 23. Global Medical Cross-linked Hyaluronic Acid Gel Sales Market Share by Company in 2022



- Figure 24. Medical Cross-linked Hyaluronic Acid Gel Revenue Market by Company in 2022 (\$ Million)
- Figure 25. Global Medical Cross-linked Hyaluronic Acid Gel Revenue Market Share by Company in 2022
- Figure 26. Global Medical Cross-linked Hyaluronic Acid Gel Sales Market Share by Geographic Region (2018-2023)
- Figure 27. Global Medical Cross-linked Hyaluronic Acid Gel Revenue Market Share by Geographic Region in 2022
- Figure 28. Americas Medical Cross-linked Hyaluronic Acid Gel Sales 2018-2023 (Units)
- Figure 29. Americas Medical Cross-linked Hyaluronic Acid Gel Revenue 2018-2023 (\$ Millions)
- Figure 30. APAC Medical Cross-linked Hyaluronic Acid Gel Sales 2018-2023 (Units)
- Figure 31. APAC Medical Cross-linked Hyaluronic Acid Gel Revenue 2018-2023 (\$ Millions)
- Figure 32. Europe Medical Cross-linked Hyaluronic Acid Gel Sales 2018-2023 (Units)
- Figure 33. Europe Medical Cross-linked Hyaluronic Acid Gel Revenue 2018-2023 (\$ Millions)
- Figure 34. Middle East & Africa Medical Cross-linked Hyaluronic Acid Gel Sales 2018-2023 (Units)
- Figure 35. Middle East & Africa Medical Cross-linked Hyaluronic Acid Gel Revenue 2018-2023 (\$ Millions)
- Figure 36. Americas Medical Cross-linked Hyaluronic Acid Gel Sales Market Share by Country in 2022
- Figure 37. Americas Medical Cross-linked Hyaluronic Acid Gel Revenue Market Share by Country in 2022
- Figure 38. Americas Medical Cross-linked Hyaluronic Acid Gel Sales Market Share by Type (2018-2023)
- Figure 39. Americas Medical Cross-linked Hyaluronic Acid Gel Sales Market Share by Application (2018-2023)
- Figure 40. United States Medical Cross-linked Hyaluronic Acid Gel Revenue Growth 2018-2023 (\$ Millions)
- Figure 41. Canada Medical Cross-linked Hyaluronic Acid Gel Revenue Growth 2018-2023 (\$ Millions)
- Figure 42. Mexico Medical Cross-linked Hyaluronic Acid Gel Revenue Growth 2018-2023 (\$ Millions)
- Figure 43. Brazil Medical Cross-linked Hyaluronic Acid Gel Revenue Growth 2018-2023 (\$ Millions)
- Figure 44. APAC Medical Cross-linked Hyaluronic Acid Gel Sales Market Share by Region in 2022



Figure 45. APAC Medical Cross-linked Hyaluronic Acid Gel Revenue Market Share by Regions in 2022

Figure 46. APAC Medical Cross-linked Hyaluronic Acid Gel Sales Market Share by Type (2018-2023)

Figure 47. APAC Medical Cross-linked Hyaluronic Acid Gel Sales Market Share by Application (2018-2023)

Figure 48. China Medical Cross-linked Hyaluronic Acid Gel Revenue Growth 2018-2023 (\$ Millions)

Figure 49. Japan Medical Cross-linked Hyaluronic Acid Gel Revenue Growth 2018-2023 (\$ Millions)

Figure 50. South Korea Medical Cross-linked Hyaluronic Acid Gel Revenue Growth 2018-2023 (\$ Millions)

Figure 51. Southeast Asia Medical Cross-linked Hyaluronic Acid Gel Revenue Growth 2018-2023 (\$ Millions)

Figure 52. India Medical Cross-linked Hyaluronic Acid Gel Revenue Growth 2018-2023 (\$ Millions)

Figure 53. Australia Medical Cross-linked Hyaluronic Acid Gel Revenue Growth 2018-2023 (\$ Millions)

Figure 54. China Taiwan Medical Cross-linked Hyaluronic Acid Gel Revenue Growth 2018-2023 (\$ Millions)

Figure 55. Europe Medical Cross-linked Hyaluronic Acid Gel Sales Market Share by Country in 2022

Figure 56. Europe Medical Cross-linked Hyaluronic Acid Gel Revenue Market Share by Country in 2022

Figure 57. Europe Medical Cross-linked Hyaluronic Acid Gel Sales Market Share by Type (2018-2023)

Figure 58. Europe Medical Cross-linked Hyaluronic Acid Gel Sales Market Share by Application (2018-2023)

Figure 59. Germany Medical Cross-linked Hyaluronic Acid Gel Revenue Growth 2018-2023 (\$ Millions)

Figure 60. France Medical Cross-linked Hyaluronic Acid Gel Revenue Growth 2018-2023 (\$ Millions)

Figure 61. UK Medical Cross-linked Hyaluronic Acid Gel Revenue Growth 2018-2023 (\$ Millions)

Figure 62. Italy Medical Cross-linked Hyaluronic Acid Gel Revenue Growth 2018-2023 (\$ Millions)

Figure 63. Russia Medical Cross-linked Hyaluronic Acid Gel Revenue Growth 2018-2023 (\$ Millions)

Figure 64. Middle East & Africa Medical Cross-linked Hyaluronic Acid Gel Sales Market



Share by Country in 2022

Figure 65. Middle East & Africa Medical Cross-linked Hyaluronic Acid Gel Revenue Market Share by Country in 2022

Figure 66. Middle East & Africa Medical Cross-linked Hyaluronic Acid Gel Sales Market Share by Type (2018-2023)

Figure 67. Middle East & Africa Medical Cross-linked Hyaluronic Acid Gel Sales Market Share by Application (2018-2023)

Figure 68. Egypt Medical Cross-linked Hyaluronic Acid Gel Revenue Growth 2018-2023 (\$ Millions)

Figure 69. South Africa Medical Cross-linked Hyaluronic Acid Gel Revenue Growth 2018-2023 (\$ Millions)

Figure 70. Israel Medical Cross-linked Hyaluronic Acid Gel Revenue Growth 2018-2023 (\$ Millions)

Figure 71. Turkey Medical Cross-linked Hyaluronic Acid Gel Revenue Growth 2018-2023 (\$ Millions)

Figure 72. GCC Country Medical Cross-linked Hyaluronic Acid Gel Revenue Growth 2018-2023 (\$ Millions)

Figure 73. Manufacturing Cost Structure Analysis of Medical Cross-linked Hyaluronic Acid Gel in 2022

Figure 74. Manufacturing Process Analysis of Medical Cross-linked Hyaluronic Acid Gel

Figure 75. Industry Chain Structure of Medical Cross-linked Hyaluronic Acid Gel

Figure 76. Channels of Distribution

Figure 77. Global Medical Cross-linked Hyaluronic Acid Gel Sales Market Forecast by Region (2024-2029)

Figure 78. Global Medical Cross-linked Hyaluronic Acid Gel Revenue Market Share Forecast by Region (2024-2029)

Figure 79. Global Medical Cross-linked Hyaluronic Acid Gel Sales Market Share Forecast by Type (2024-2029)

Figure 80. Global Medical Cross-linked Hyaluronic Acid Gel Revenue Market Share Forecast by Type (2024-2029)

Figure 81. Global Medical Cross-linked Hyaluronic Acid Gel Sales Market Share Forecast by Application (2024-2029)

Figure 82. Global Medical Cross-linked Hyaluronic Acid Gel Revenue Market Share Forecast by Application (2024-2029)



### I would like to order

Product name: Global Medical Cross-linked Hyaluronic Acid Gel Market Growth 2023-2029

Product link: <a href="https://marketpublishers.com/r/G8466ABFF18AEN.html">https://marketpublishers.com/r/G8466ABFF18AEN.html</a>

Price: US\$ 3,660.00 (Single User License / Electronic Delivery)

If you want to order Corporate License or Hard Copy, please, contact our Customer

Service:

info@marketpublishers.com

### **Payment**

To pay by Credit Card (Visa, MasterCard, American Express, PayPal), please, click button on product page <a href="https://marketpublishers.com/r/G8466ABFF18AEN.html">https://marketpublishers.com/r/G8466ABFF18AEN.html</a>